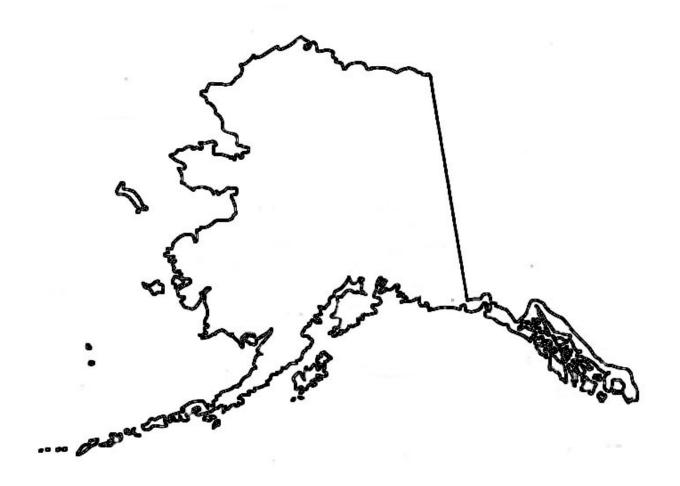
# CRIME REPORTED IN ALASKA 2010



# **UNIFORM CRIME REPORTING**



**Department of Public Safety** 

# **CRIME REPORTED IN ALASKA**

# 2010

# UNIFORM CRIME REPORTING PROGRAM

# **DEPARTMENT OF PUBLIC SAFETY**

Prepared By: Jennifer Hoage Statewide Services Division Criminal Records & Identification Bureau Kathy Monfreda, Bureau Chief

GENERAL INFORMATION	
Uniform Crime Reporting Program	17
Alaska Map	18
Contributing Agencies	19
Non Contributing Agencies	21
Previous Contributing Agencies	22
Reporting Agency Population	23
Law Enforcement Employee Count	24
Officers Killed in the Line of Duty	25
Reported Crime Frequency	28
UCR CRIME INDEX	
Definition	29
Summary	29
Crime Index and Rate Variance 2009 - 2010	30
Crime Index Offense Summary 2006 - 2010	31
Crime Rate Summary 2006 - 2010	32
Crime Index Offense Distribution	33
Violent Crime vs. Property Crime	33
Crime by Offense Category	33
Violent Crime by Offense Category	34
Property Crime by Offense Category	34
CRIME INDEX OFFENSES	
Murder	36
Definition	36
Summary	36
Index and Rate Variance 2006 - 2010	36
Variance 2006 - 2010	37
Summary by Calendar Month	37
Summary by Weapon Type	38
Relationship of Victim to Offender	39
Offender Distribution by Age, Sex, and Race	40
Victim Distribution by Age. Sex. and Race	41

TABLE OF CONTENTS

Rape	43
Definition	43
Summary	43
Index and Rate Variance 2006 - 2010	43
Variance 2006 - 2010	44
Summary by Calendar Month	44
Forcible Rape vs. Attempted Rape	45
Arrest Distribution by Age, Sex, and Race	46
Robbery	48
Definition	48
Summary	48
Index and Rate Variance 2006 - 2010	48
Variance 2006 - 2010	49
Summary by Calendar Month	49
Summary by Weapon Type	50
Summary by Place of Occurrence	51
Arrest Distribution by Age, Sex, and Race	52
Aggravated Assault	54
Definition	54
Summary	54
Index and Rate Variance 2006 - 2010	54
Variance 2006 - 2010	55
Summary by Calendar Month	55
Summary by Weapon Type	56
Arrest Distribution by Age, Sex, and Race	57

Burglary	59
Definition	59
Summary	59
Index and Rate Variance 2006 - 2010	59
Variance 2006 - 2010	60
Summary by Calendar Month	60
Summary by Type of Entry	61
Summary by Place and Time of Occurrence	62
Arrest Distribution by Age, Sex, and Race	63
Larceny-Theft	65
Definition	65
Summary	65
Index and Rate Variance 2006 - 2010	65
Variance 2006 - 2010	66
Summary by Calendar Month	66
Summary by Larceny-Theft Type	67
Arrest Distribution by Age, Sex, and Race	68
Motor Vehicle Theft	70
Definition	70
Summary	70
Index and Rate Variance 2006 - 2010	70
Variance 2006 - 2010	71
Summary by Calendar Month	71
Arrest Distribution by Age, Sex, and Race	72

# **TABLES FOR CONTRIBUTING AGENCIES**

Statewide Totals	74
Offenses Known to Law Enforcement	74
Property Stolen by Classification	75
Property Stolen by Type	76
Age, Sex, and Race of Persons Arrested 18 Years of Age and Over	77
Age, Sex, and Race of Persons Arrested Under 18 Years of Age	80
Arson Offenses Known to Law Enforcement	83
Law Enforcement Officers Killed or Assaulted	84
Alaska State Troopers	86
Offenses Known to Law Enforcement	86
Property Stolen by Classification	87
Property Stolen by Type	88
Age, Sex, and Race of Persons Arrested 18 Years of Age and Over	89
Age, Sex, and Race of Persons Arrested Under 18 Years of Age	92
Arson Offenses Known to Law Enforcement	95
Law Enforcement Officers Killed or Assaulted	96
Alcohol Beverage Control Board	98
Offenses Known to Law Enforcement	98
Property Stolen by Classification	99
Property Stolen by Type	100
Age, Sex, and Race of Persons Arrested 18 Years of Age and Over	101
Age, Sex, and Race of Persons Arrested Under 18 Years of Age	104
Arson Offenses Known to Law Enforcement	107
Law Enforcement Officers Killed or Assaulted	108
Anchorage Airport Police	110
Offenses Known to Law Enforcement	110
Property Stolen by Classification	111
Property Stolen by Type	112
Age, Sex, and Race of Persons Arrested 18 Years of Age and Over	113

Age, Sex, and Race of Persons Arrested Under 18 Years of Age	116
Arson Offenses Known to Law Enforcement	119
Law Enforcement Officers Killed or Assaulted	120
Anchorage Police Department	122
Offenses Known to Law Enforcement	122
Property Stolen by Classification	123
Property Stolen by Type	124
Age, Sex, and Race of Persons Arrested 18 Years of Age and Over	125
Age, Sex, and Race of Persons Arrested Under 18 Years of Age	128
Arson Offenses Known to Law Enforcement	131
Law Enforcement Officers Killed or Assaulted	132
Bethel Police Department	134
Offenses Known to Law Enforcement	134
Property Stolen by Classification	135
Property Stolen by Type	136
Age, Sex, and Race of Persons Arrested 18 Years of Age and Over	137
Age, Sex, and Race of Persons Arrested Under 18 Years of Age	140
Arson Offenses Known to Law Enforcement	143
Law Enforcement Officers Killed or Assaulted	144
Bristol Bay Police Department	146
Offenses Known to Law Enforcement	146
Property Stolen by Classification	147
Property Stolen by Type	148
Age, Sex, and Race of Persons Arrested 18 Years of Age and Over	149
Age, Sex, and Race of Persons Arrested Under 18 Years of Age	152
Arson Offenses Known to Law Enforcement	155
Law Enforcement Officers Killed or Assaulted	156
Cordova Police Department	158
Offenses Known to Law Enforcement	158

Property Stolen by Classification	159
Property Stolen by Type	160
Age, Sex, and Race of Persons Arrested 18 Years of Age and Over	161
Age, Sex, and Race of Persons Arrested Under 18 Years of Age	164
Arson Offenses Known to Law Enforcement	167
Law Enforcement Officers Killed or Assaulted	168
Craig Police Department	170
Offenses Known to Law Enforcement	170
Property Stolen by Classification	171
Property Stolen by Type	172
Age, Sex, and Race of Persons Arrested 18 Years of Age and Over	173
Age, Sex, and Race of Persons Arrested Under 18 Years of Age	176
Arson Offenses Known to Law Enforcement	179
Law Enforcement Officers Killed or Assaulted	180
Dillingham Police Department	182
Offenses Known to Law Enforcement	182
Property Stolen by Classification	183
Property Stolen by Type	184
Age, Sex, and Race of Persons Arrested 18 Years of Age and Over	185
Age, Sex, and Race of Persons Arrested Under 18 Years of Age	188
Arson Offenses Known to Law Enforcement	191
Law Enforcement Officers Killed or Assaulted	192
Fairbanks Airport Police	194
Offenses Known to Law Enforcement	194
Property Stolen by Classification	195
Property Stolen by Type	196
Age, Sex, and Race of Persons Arrested 18 Years of Age and Over	197
Age, Sex, and Race of Persons Arrested Under 18 Years of Age	200
Arson Offenses Known to Law Enforcement	203
Law Enforcement Officers Killed or Assaulted	204

Fairbanks Police Department	206
Offenses Known to Law Enforcement	206
Property Stolen by Classification	207
Property Stolen by Type	208
Age, Sex, and Race of Persons Arrested 18 Years of Age and Over	209
Age, Sex, and Race of Persons Arrested Under 18 Years of Age	212
Arson Offenses Known to Law Enforcement	215
Law Enforcement Officers Killed or Assaulted	216
Haines Police Department	218
Offenses Known to Law Enforcement	218
Property Stolen by Classification	219
Property Stolen by Type	220
Age, Sex, and Race of Persons Arrested 18 Years of Age and Over	221
Age, Sex, and Race of Persons Arrested Under 18 Years of Age	224
Arson Offenses Known to Law Enforcement	227
Law Enforcement Officers Killed or Assaulted	228
Homer Police Department	230
Offenses Known to Law Enforcement	230
Property Stolen by Classification	231
Property Stolen by Type	232
Age, Sex, and Race of Persons Arrested 18 Years of Age and Over	233
Age, Sex, and Race of Persons Arrested Under 18 Years of Age	236
Arson Offenses Known to Law Enforcement	239
Law Enforcement Officers Killed or Assaulted	240
Houston Police Department	242
Offenses Known to Law Enforcement	242
Property Stolen by Classification	243
Property Stolen by Type	244
Age, Sex, and Race of Persons Arrested 18 Years of Age and Over	245
Age, Sex, and Race of Persons Arrested Under 18 Years of Age	248
Arson Offenses Known to Law Enforcement	251

	Law Enforcement Officers Killed or Assaulted	252
Ju	neau Police Department	254
	Offenses Known to Law Enforcement	254
	Property Stolen by Classification	255
	Property Stolen by Type	256
	Age, Sex, and Race of Persons Arrested 18 Years of Age and Over	257
	Age, Sex, and Race of Persons Arrested Under 18 Years of Age	260
	Arson Offenses Known to Law Enforcement	263
	Law Enforcement Officers Killed or Assaulted	264
Κe	enai Police Department	266
	Offenses Known to Law Enforcement	266
	Property Stolen by Classification	267
	Property Stolen by Type	268
	Age, Sex, and Race of Persons Arrested 18 Years of Age and Over	269
	Age, Sex, and Race of Persons Arrested Under 18 Years of Age	272
	Arson Offenses Known to Law Enforcement	275
	Law Enforcement Officers Killed or Assaulted	276
Κe	etchikan Police Department	278
	Offenses Known to Law Enforcement	278
	Property Stolen by Classification	279
	Property Stolen by Type	280
	Age, Sex, and Race of Persons Arrested 18 Years of Age and Over	281
	Age, Sex, and Race of Persons Arrested Under 18 Years of Age	284
	Arson Offenses Known to Law Enforcement	287
	Law Enforcement Officers Killed or Assaulted	288
Kc	odiak Police Department	290
	Offenses Known to Law Enforcement	290
	Property Stolen by Classification	291
	Property Stolen by Type	292
	Age Sex and Race of Persons Arrested 18 Years of Age and Over	203

Age, Sex, and Race of Persons Arrested Under 18 Years of Age	296
Arson Offenses Known to Law Enforcement	299
Law Enforcement Officers Killed or Assaulted	300
Kotzebue Police Department	302
Offenses Known to Law Enforcement	302
Property Stolen by Classification	303
Property Stolen by Type	304
Age, Sex, and Race of Persons Arrested 18 Years of Age and Over	305
Age, Sex, and Race of Persons Arrested Under 18 Years of Age	308
Arson Offenses Known to Law Enforcement	311
Law Enforcement Officers Killed or Assaulted	312
Nome Police Department	314
Offenses Known to Law Enforcement	314
Property Stolen by Classification	315
Property Stolen by Type	316
Age, Sex, and Race of Persons Arrested 18 Years of Age and Over	317
Age, Sex, and Race of Persons Arrested Under 18 Years of Age	320
Arson Offenses Known to Law Enforcement	323
Law Enforcement Officers Killed or Assaulted	324
North Pole Police Department	326
Offenses Known to Law Enforcement	326
Property Stolen by Classification	327
Property Stolen by Type	328
Age, Sex, and Race of Persons Arrested 18 Years of Age and Over	329
Age, Sex, and Race of Persons Arrested Under 18 Years of Age	332
Arson Offenses Known to Law Enforcement	335
Law Enforcement Officers Killed or Assaulted	336
North Slope Borough Police Department	338
Offenses Known to Law Enforcement	338
Property Stolen by Classification	339

Property Stolen by Type	340
Age, Sex, and Race of Persons Arrested 18 Years of Age and Over	341
Age, Sex, and Race of Persons Arrested Under 18 Years of Age	344
Arson Offenses Known to Law Enforcement	347
Law Enforcement Officers Killed or Assaulted	348
Palmer Police Department	350
Offenses Known to Law Enforcement	350
Property Stolen by Classification	351
Property Stolen by Type	352
Age, Sex, and Race of Persons Arrested 18 Years of Age and Over	353
Age, Sex, and Race of Persons Arrested Under 18 Years of Age	356
Arson Offenses Known to Law Enforcement	359
Law Enforcement Officers Killed or Assaulted	360
Petersburg Police Department	362
Offenses Known to Law Enforcement	362
Property Stolen by Classification	363
Property Stolen by Type	364
Age, Sex, and Race of Persons Arrested 18 Years of Age and Over	365
Age, Sex, and Race of Persons Arrested Under 18 Years of Age	368
Arson Offenses Known to Law Enforcement	371
Law Enforcement Officers Killed or Assaulted	372
St. Paul Island Police Department	374
Offenses Known to Law Enforcement	374
Property Stolen by Classification	375
Property Stolen by Type	376
Age, Sex, and Race of Persons Arrested 18 Years of Age and Over	377
Age, Sex, and Race of Persons Arrested Under 18 Years of Age	380
Arson Offenses Known to Law Enforcement	383
Law Enforcement Officers Killed or Assaulted	384
Seward Police Department	386

	Offenses Known to Law Enforcement	386
	Property Stolen by Classification	387
	Property Stolen by Type	388
	Age, Sex, and Race of Persons Arrested 18 Years of Age and Over	389
	Age, Sex, and Race of Persons Arrested Under 18 Years of Age	392
	Arson Offenses Known to Law Enforcement	395
	Law Enforcement Officers Killed or Assaulted	396
Si	tka Police Department	398
	Offenses Known to Law Enforcement	398
	Property Stolen by Classification	399
	Property Stolen by Type	400
	Age, Sex, and Race of Persons Arrested 18 Years of Age and Over	401
	Age, Sex, and Race of Persons Arrested Under 18 Years of Age	404
	Arson Offenses Known to Law Enforcement	407
	Law Enforcement Officers Killed or Assaulted	408
SI	kagway Police Department	410
	Offenses Known to Law Enforcement	410
	Property Stolen by Classification	411
	Property Stolen by Type	412
	Age, Sex, and Race of Persons Arrested 18 Years of Age and Over	413
	Age, Sex, and Race of Persons Arrested Under 18 Years of Age	416
	Arson Offenses Known to Law Enforcement	419
	Arson Offenses Known to Law Enforcement  Law Enforcement Officers Killed or Assaulted	
S		420
S	Law Enforcement Officers Killed or Assaulted	420
S	Law Enforcement Officers Killed or Assaulted	420 422
S	Law Enforcement Officers Killed or Assaulted  oldotna Police Department  Offenses Known to Law Enforcement	420422423
S	Law Enforcement Officers Killed or Assaulted  oldotna Police Department  Offenses Known to Law Enforcement  Property Stolen by Classification	420422423424
S	Law Enforcement Officers Killed or Assaulted  Didotna Police Department  Offenses Known to Law Enforcement  Property Stolen by Classification  Property Stolen by Type	420422423424
S	Law Enforcement Officers Killed or Assaulted  Didotna Police Department  Offenses Known to Law Enforcement  Property Stolen by Classification  Property Stolen by Type  Age, Sex, and Race of Persons Arrested 18 Years of Age and Over	420422423424425

Unalaska Police Department	434
Offenses Known to Law Enforcement	434
Property Stolen by Classification	435
Property Stolen by Type	436
Age, Sex, and Race of Persons Arrested 18 Years of Age and Over	437
Age, Sex, and Race of Persons Arrested Under 18 Years of Age	440
Arson Offenses Known to Law Enforcement	443
Law Enforcement Officers Killed or Assaulted	444
University of Alaska - Anchorage	446
Offenses Known to Law Enforcement	446
Property Stolen by Classification	447
Property Stolen by Type	448
Age, Sex, and Race of Persons Arrested 18 Years of Age and Over	449
Age, Sex, and Race of Persons Arrested Under 18 Years of Age	452
Arson Offenses Known to Law Enforcement	455
Law Enforcement Officers Killed or Assaulted	456
University of Alaska - Fairbanks	458
Offenses Known to Law Enforcement	458
Property Stolen by Classification	459
Property Stolen by Type	460
Age, Sex, and Race of Persons Arrested 18 Years of Age and Over	461
Age, Sex, and Race of Persons Arrested Under 18 Years of Age	464
Arson Offenses Known to Law Enforcement	467
Law Enforcement Officers Killed or Assaulted	468
Valdez Police Department	470
Offenses Known to Law Enforcement	470
Property Stolen by Classification	471
Property Stolen by Type	472
Age, Sex, and Race of Persons Arrested 18 Years of Age and Over	473
Age, Sex, and Race of Persons Arrested Under 18 Years of Age	476

Arson Offenses Known to Law Enforcement	479
Law Enforcement Officers Killed or Assaulted	480
Wasilla Police Department	482
Offenses Known to Law Enforcement	482
Property Stolen by Classification	483
Property Stolen by Type	484
Age, Sex, and Race of Persons Arrested 18 Years of Age and Over	485
Age, Sex, and Race of Persons Arrested Under 18 Years of Age	488
Arson Offenses Known to Law Enforcement	491
Law Enforcement Officers Killed or Assaulted	492
Wrangell Police Department	494
Offenses Known to Law Enforcement	494
Property Stolen by Classification	495
Property Stolen by Type	496
Age, Sex, and Race of Persons Arrested 18 Years of Age and Over	497
Age, Sex, and Race of Persons Arrested Under 18 Years of Age	500
Arson Offenses Known to Law Enforcement	503
Law Enforcement Officers Killed or Assaulted	504
APPENDIX	
Offenses in Uniform Crime Reporting	506

THIS PAGE INTENTIONALLY LEFT BLANK

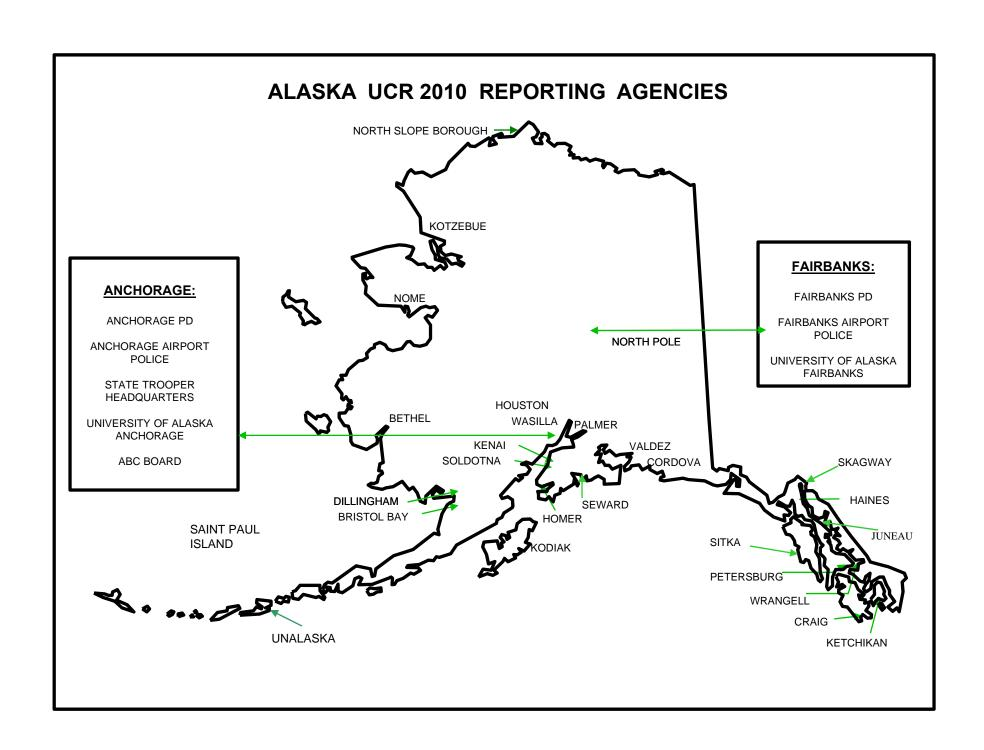
#### **UNIFORM CRIME REPORTING PROGRAM**

The Uniform Crime Reporting (UCR) Program is a nationwide cooperative effort by city, state, and county law enforcement agencies to report data on crimes brought to their attention. The International Association of Chiefs of Police (IACP) developed this methodology for crime reporting in response to the need for national crime statistics. The data provides the information necessary to gain a basic understanding of the nature and scope of the nation's crime problem.

The Federal Bureau of Investigation (FBI) identified eight offense categories, selected because of their seriousness and frequency, as crime index offenses. The crime index contains both violent crimes (crimes against people) and property crimes. The crime index includes murder, forcible rape, robbery, and aggravated assault in the violent crime group and burglary, larcenytheft, motor vehicle theft, and arson in the property crime category. The UCR Program also collects statistical data on officer assault, and persons arrested for Part I and Part II crimes. The FBI assumed administrative responsibility for the program in 1930. The FBI receives and tabulates nationwide data and annually publishes these statistics in *Crime in the United States*.

Since June of 1982, the Department of Public Safety (DPS) has administered the UCR Program for the State of Alaska. The Criminal Records and Identification Bureau, located within the Statewide Services Division, is responsible for collecting, tabulating, reporting, and publishing the UCR data provided by local law enforcement agencies participating in the program; however, the submitting agencies retain responsibility for the accuracy of their data. UCR is a voluntary program and the number of agencies reporting data to DPS varies from year to year.

In 2010, 35 agencies provided 12 months of crime information to the department. The reporting agencies represented 99.4 percent of the state's population. Monthly crime statistics, created from the Alaska Public Safety Information Network (APSIN) or locally generated reports, are forwarded to the FBI for inclusion in its annual report and are used to compile the annual *Crime Reported in Alaska* publication. This document is a major resource for measuring the trend and distribution of crime in Alaska.



# **2010 CONTRIBUTING AGENCIES**

SUMMARY BASED DATA	PARTICIPATION
Alaska State Troopers	1976 – 2010
Alcohol Beverage Control Board	2005 - 2010
Anchorage Airport Police	1989 – 2010
Anchorage Police Department	1976 – 2010
Bethel Police Department	1987 – 1995
	1999 – 2010
Bristol Bay Borough Police Department	1985 – 2010
Cordova Police Department	1978 – 1997
	1999 – 2010
Craig Police Department	1978 – 2010
Dillingham Police Department	1981 – 1987
	1994 – 2010
Fairbanks Airport Police	1998 – 2010
Fairbanks Police Department	1976 – 2010
Haines Police Department	1985 – 2010
Homer Police Department	1976 – 2010
Houston Police Department	2004 - 2010
Juneau Police Department	1976 – 1994
	2002 - 2010
Kenai Police Department	1976 – 2010
Ketchikan Police Department	1976 – 1987
	1989 – 2010
Kodiak Police Department	1980 – 2010
Kotzebue Police Department	1980 – 1983
	2000 – 2001
	2004 – 2006
	2008 – 2010
North Pole Police Department	1978 – 2010
North Slope Borough Department of Public Safety	1977 – 1996
	1999 – 2010
Nome Police Department	1978 – 1991
	2009 - 2010

Palmer Police Department	1977 – 2010
Petersburg Police Department	1976 – 2009
Saint Paul Police Department	1987 – 1989
	1997 – 2010
Seward Police Department	1978 – 2010
Sitka Police Department	1976 – 1988
	2000 - 2010
Skagway Police Department	1977 – 1997
	2000 – 2010
Soldotna Police Department	1977 – 2010
Unalaska Police Department	1980 – 1981
	1983
	2000 - 2010
University of Alaska Anchorage	1993 – 2010
University of Alaska Fairbanks	1993 – 2010
Valdez Police Department	1976 – 1983
	1999 – 2002
	2008 – 2010
Wasilla Police Department	1993 – 2005
	2006 (2+mo)
	2007 – 2010
Wrangell Police Department	1976 – 2010

#### 2010 NON-CONTRIBUTING MUNICIPAL AGENCIES\*

Galena Police Department

Hoonah Police Department

Hooper Bay Police Department

Kake Police Department

King Cove Police Department

Klawock Department of Public Safety

Metlakatla Police Department

Nenana Department of Public Safety

Sand Point Department of Public Safety

Seldovia Police Department

Tanana Department of Public Safety

Togiak Police Department

Unalakleet Department of Public Safety

Whittier Police Department

Yakutat Police Department

<sup>\*</sup>Non-contributing agencies are defined as those law enforcement agencies listed in the current year (2010) Journal of the Alaska Peace Officers and Associates, current members of the Alaska Police Standards Council, and/or those agencies that have previously contributed their Uniform Crime Reporting (UCR) statistics.

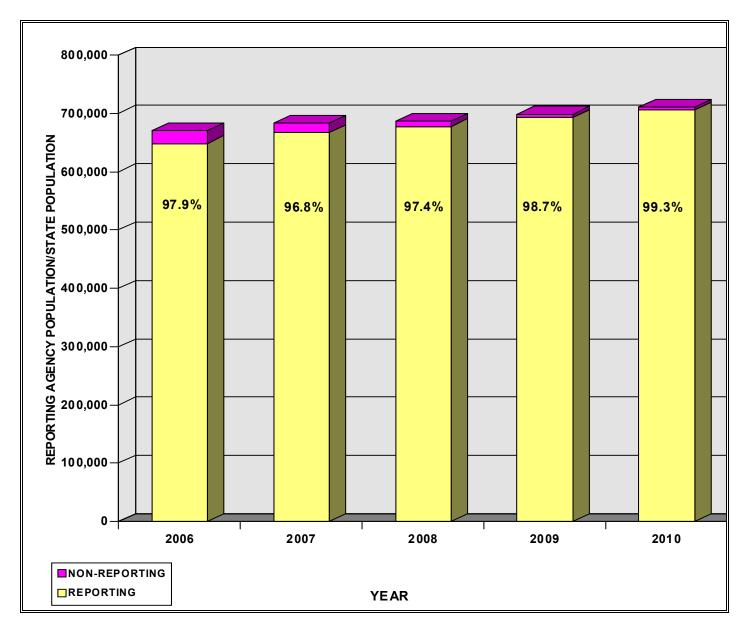
# PREVIOUS PARTICIPATION BY 2010 NON-CONTRIBUTING MUNICIPAL AGENCIES

# YEARS OF PARTICIPATION

Hoonah Police Department of Public Safety	1978
Kake Police Department	1999
King Cove Police Department	1999
Klawock Police Department	1987 – 1989
	1991 – 2000
Nenana Department of Public Safety	2000 - 2003
	2005 (8 mo
Sand Point Police Department	1989
Togiak Police Department	1994 – 1995
Whittier Police Department	1978

#### REPORTING AGENCY POPULATION

2006 - 2010



The FBI estimates population figures. They are calculated by using the state totals available to the Bureau of the Census and applying the state's rate of growth for the current year over the previous year to each agency.

# 2010 LAW ENFORCEMENT EMPLOYEE COUNT AS OF 10/31/2010

AGENCY	AGENCY HEAD	ENFOR	AW CEMENT CICERS		ILIAN OYEES	TOTAL
		MALE	FEMALE	MALE	FEMALE	
Alaska Department of Public Safety	Commissioner Joseph A. Masters	324	11	123	131	589
Alcohol Beverage Control Board	Director Shirley Gifford	5		1	5	11
Anchorage Airport Police	Chief Lauri Burkmire	51	5	5	3	64
Anchorage Police Department	Chief Mark T. Mew	318	55	28	125	526
Anvik Police Department	Chief of Police					
Bethel Police Department	Chief Larry Elarton	11	1	4	6	22
Bristol Bay Police Department	Chief Rodney E. Enevoldsen	3			5	8
Cordova Police Department	Chief Christopher Canaski	3	1	2	4	10
Craig Police Department	Chief Mark Habib	5		2	4	11
Dillingham Police Department	Acting Chief - Sgt Dan Pasquariello	5	1	8	3	17
Emmonak Police Department	Chief of Police					
Fairbanks Airport Police	Chief Moses Villalobos	23	2		5	30
Fairbanks Police Department	Chief Laren J. Zager	45	3		3	51
Fort Yukon Police Department	Chief of Police					
Galena Police Department	Chief of Police					
Haines Police Department	Chief Gary Lowe	4	1		5	10
Homer Police Department	Chief Mark Robl	11		2	7	20
Hoonah Police Department	Chief John A. Millan	2			3	5
Houston Police Department	Chief Charley McAnally	2		1		3
Juneau Police Department	Chief Greg Browning	45	4	9	27	85
Kake Police Department	Chief of Police					
Kenai Police Department	Chief Gus Sandahl	18	1	2	7	28
Ketchikan Police Department	Chief Ed Talik	20	1	1	11	33
King Cove Police Department	Chief of Police	20		•		55
Klawock Police Department	Chief Glenn Dahlen	4				4
Kodiak Police Department	Chief Charles Kamai	15	2	7	12	36
Kotzebue Police Department	Chief Craig B. Moates	9		7	3	19
Metlakatla Police Department	Chief of Police	3		,	3	13
Nome Police Department	Chief John J. Papasodora	9		3	4	16
North Pole Police Department	Chief Paul Lindhag	14		1	7	15
North Slope Borough DPS	Chief Kelly Alzaharna	32	4	12	13	61
Palmer Police Department	Chief George R. Boatright	14	1	2	13	30
Petersburg Police Department	Chief James Agner	6	1	3	3	13
Saint Paul Dept. of Public Safety	Chief Gerald Meece	3		1	2	6
Sand Point Police Department	Chief Joseph Shoemaker	4		'	4	8
Seldovia Police Department	Chief A. W. Anderson	1			4	1
Seward Police Department	Chief Thomas Clemons	9	1	7	7	24
Sitka Police Department	Chief Sheldon Schmitt	14	1	, 5	9	29
Skagway Police Department	Chief Ray Leggett	3	'	1	3	7
Soldotna Police Department	Chief John H. Lucking Jr.	13		'	2	, 15
Togiak Police Department	Chief William Ferris	2			2	
,			2	6	6	2 24
Unalaska Police Department	Director Jamie Sunderland	10	2	6	6	
University of Alaska Anchorage PD	Chief Scan McCoo	13	2	5	1	21
University of Alaska Fairbanks PD	Chief William Comor	9	1	3	4	17
Valdez Police Department	Chief William Comer	11		2	7	20
Wasilla Police Department	Chief Mike W. Hughes	20	2	4	20	46
Whittier Police Department	Chief David Schofield	4			7	4
Wrangell Police Department	Chief John Nichols	7			7	14
Yakutat Police Department	Chief John Nichols		455	45-	4= 1	
Total		1121	103	257	474	1955

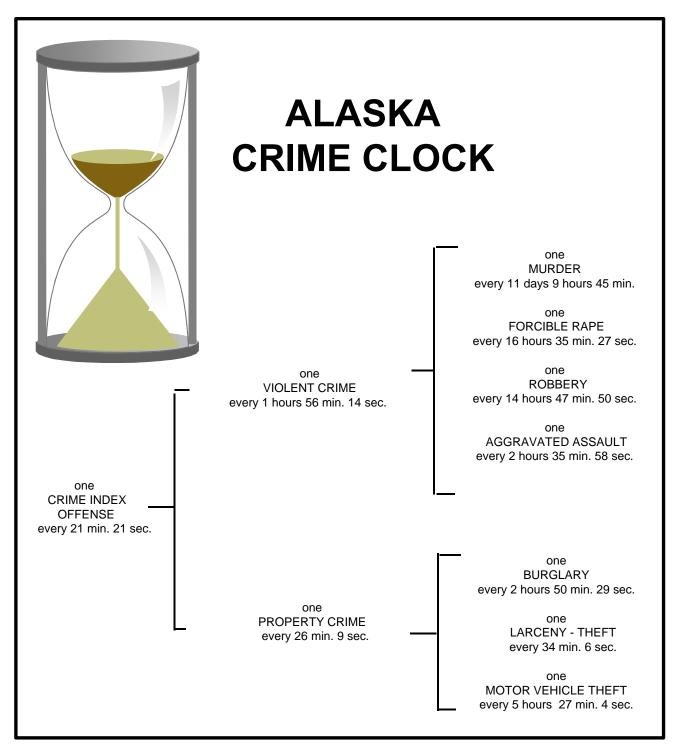
# OFFICERS KILLED IN THE LINE OF DUTY

DATE	NAME	AGENCY	LOCATION
July 28, 1960	Doris W. Barber	Sitka PD	Sitka
March 5, 1964	Gary G. Wohfeil	Fish & Game	Turnagain Pass
March 5, 1964	Leroy G. Bohuslov	Fish & Game	Turnagain Pass
October 19, 1964	Donald T. Dull	Juneau PD	Juneau
January 30, 1966	Kenneth G Nauska	Craig PD	Craig
January 4, 1968	Benjamin F. Strong	Anchorage PD	Anchorage
November 19, 1972	Thomas C. Dillon	Bethel PD	Bethel
February 18, 1974	Dennis F. Cronin	AST	Anchorage
March 30, 1974	Earl R. Hoggard	Ketchikan PD	Ketchikan
December 11, 1974	Larry R. Carr	AST	Kodiak
December 11, 1974	Frank S. Rodman	AST	Kodiak
September 8, 1975	Jonathon P. Flora	Anchorage PD	Anchorage
April 17, 1979	Richard J. Adair	Juneau PD	Juneau
April 17, 1979	Jimmy E. Kennedy	Juneau PD	Juneau
October 28, 1980	Harry E. Kier	Anchorage PD	Anchorage
April 4, 1982	Roland E. Chevalier, Jr.	AST	Fairbanks
January 14, 1983	John D. Stimson	FWP	Cordova
January 15, 1983	Gordon B. Bartel	Kodiak PD	Kodiak
May 19, 1984	Troy L. Duncan	AST	Fairbanks
July 23, 1984	David C. Harris	Ft. Rich. MP	Anchorage
May 10, 1985	Ignatius J. Charlie	Alakanuk PD	Alakanuk
July 17, 1986	Harry B. Hanson, Jr.	Anchorage PD	Anchorage
October 20, 1986	Ronald E. Zimin	VPSO	South Naknek
June 5, 1989	Louie G. Mizelle	Anchorage PD	Anchorage
February 12, 1992	Anthony C. Jones	Dillingham PD	Dillingham
May 4, 1992	Karl W. Reishus	Juneau PD	Juneau
October 11, 1994	C. E. Swackhammer	DPS	Yukon Territory
October 11, 1994	Robert L. Bittick	AST	Yukon Territory
October 26, 1996	Dan R. Seely	Anchorage PD	Anchorage

DATE	NAME	AGENCY	LOCATION
January 10, 1997	Bruce Heck	AST	Glennallen
January 1, 1998	John K. Lamm	Fairbanks PD	Fairbanks
September 16, 1998	David C. Churchill	AST	King Salmon
May 15, 1999	James A. Rowland, Jr.	Palmer PD	Palmer
June 25, 2001	James A. Moen	FWP	Iliamna
July 9, 2001	Justin T. Wollam	Anchorage PD	Anchorage
November 24, 2001	Hans-Peter L. Roelle	AST	Palmer
November 19, 2002	James Hesterberg	DOC	Anchorage
December 19, 2002	Thomas Patrick O'Hara	NPS	King Salmon
December 25, 2003	John Patrick Watson	Kenai PD	Kenai
August 28, 2010	Anthony Wallace	Hoonah PD	Hoonah
August 28, 2010	Matthew Tokuoka	Hoonah PD	Hoonah

THIS PAGE LEFT BLANK INTENTIONALLY

# 2010 REPORTED CRIME FREQUENCY



The Crime Clock should be viewed with care. Being the most aggregate representation of UCR data, it is designed to convey the annual reported crime experience by showing the relative frequency of occurrence of the Index Offenses. This mode of display should not be taken to imply a regularity in the commission of the Crime Index Offenses; rather, it represents the annual ratio of crime to fixed time intervals.

#### 2010 UCR CRIME INDEX

#### **DEFINITION**

The crime index is composed of selected offenses used to gauge fluctuations in the overall volume and rate of crime reported to law enforcement. The offenses included are the violent crimes of murder and non-negligent manslaughter, forcible rape, robbery, and aggravated assault and the property crimes of burglary, larceny-theft, and motor vehicle theft. All violent crime involves force or threat of force whereas the object of property crime is the taking of money or property without force or threat of force against the victim.

The FBI began collecting arson data in 1979. Because national population coverage for arson data is lower than for other Crime Index offenses, the FBI tabulates arson data separately from the other index offenses in *Crime in the United States*. To retain uniformity with federal reporting, Alaska excludes arson from the state crime index and rate calculations. The data is included at the agency level.

#### SUMMARY

The calculations represented in *Crime Reported in Alaska* are made utilizing the index offense totals for the current and previous year, as well as population estimates provided by the FBI. All of the violent crime index offense totals, with the exception of robbery, increased in 2010, while the property crime index offense totals decreased, except Larceny-Theft. The crime rate, which relates the incidence of crime to population, likewise experienced similar increases and decreases as the index offense totals. Caution should be exercised when comparing data from year to year and making conclusions.

In 2010, the percentage of the population represented by reporting agencies increased to 99.4 percent. The population represented by the 35, 12-month reporting agencies, experienced an estimated 1.8 percent increase. All facts are important to consider when reviewing the fluctuations in the crime index and rate variances between 2009 and 2010, as well as changes in the crime index offense totals and their distributions.

## **CRIME INDEX AND RATE VARIANCE 2009 - 2010**

	POPULATION	TOTAL OFFENSES	VIOLENT CRIMES	PROPERTY CRIMES	MURDER	FORCIBLE RAPE	ROBBERY	AGGRAVATED ASSAULT	BURGLARY	LARCENY- THEFT	MOTOR VEHICLE THEFT
CRIME INDEX	1.8%	-0.8%	-0.04%	-1.0%	52.4%	5.0%	-7.9%	0.4%	-12.0%	2.0%	-4.0%
CRIME RATE		-2.6%	-1.8%	-2.8%	50.0%	**	-9.6%	-1.4%	-13.4%	2.4%	-5.5%

<sup>\*\*</sup> Female population data not available

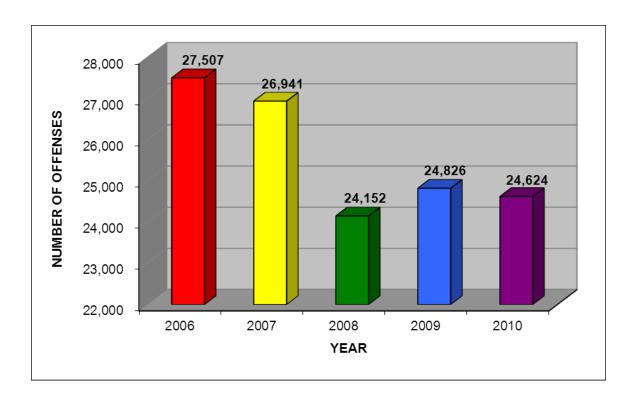
- The crime index is composed of selected offenses used to gauge fluctuations in the volume and rate of crime reported to law enforcement.
- The crime rate compares the incidence of crime to the total reporting agency population.

## **CRIME INDEX OFFENSE SUMMARY**

2006 - 2010

	TOTAL OFFENSES*	VIOLENT CRIMES	PROPERTY CRIMES	MURDER	FORCIBLE RAPE	ROBBERY	AGGRAVATED ASSAULT	BURGLARY	LARCENY -THEFT	MOTOR VEHICLE THEFT
2006	27,507	4,473	23,034	34	495	589	3,355	4,015	16,560	2,459
2007	26,941	4,427	22,514	42	514	577	3,294	3,606	16,533	2,375
2008	24,152	4,452	19,700	30	446	642	3,334	3,175	14,931	1,594
2009	24,826	4,524	20,302	21	503	643	3,357	3,498	15,133	1,671
2010	24,624	4,522	20,102	32	528	592	3,370	3,083	15,412	1,607

<sup>\*</sup>Negligent manslaughter and simple assault omitted from totals.



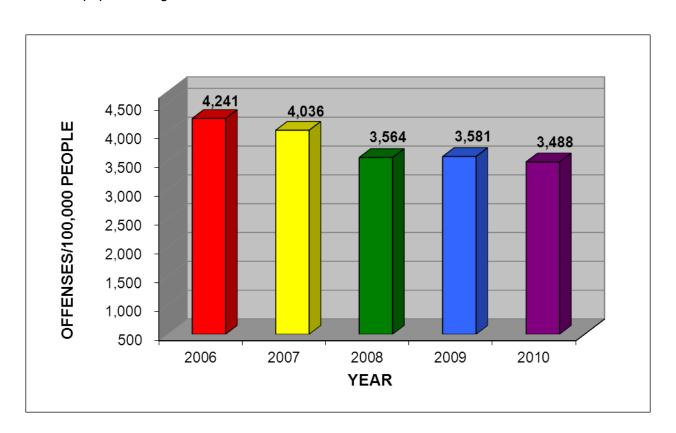
#### **CRIME RATE SUMMARY**

2006 - 2010

	POPULATION	TOTAL OFFENSES	VIOLENT CRIMES	PROPERTY CRIMES	MURDER	FORCIBLE RAPE*	ROBBERY	AGGRAVATED ASSAULT	BURGLARY	LARCENY- THEFT	MOTOR VEHICLE THEFT
2006	648,530	4,241	690 3,5	52	5.2	**	90.8	517.3	619.1	2,553.5	379.2
2007	667,568	4,036	663 3,3	73	6.3	**	86.4	493.4	540.2	2,476.6	355.8
2008	677,603	3,564	657	2,907	4.4	**	94.8	492.0	468.6	2,203.5	235.2
2009	693,296	3,581	653	2,928	3.0	**	92.8	484.2	504.6	2,182.8	241.0
2010	705,910	3,488	640	2,848	4.5	**	83.8	477.3	436.7	2,183.2	227.6

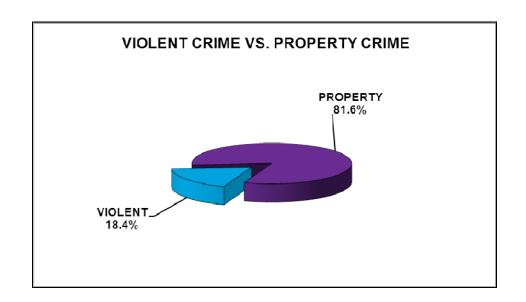
<sup>\*</sup> Based on Male population

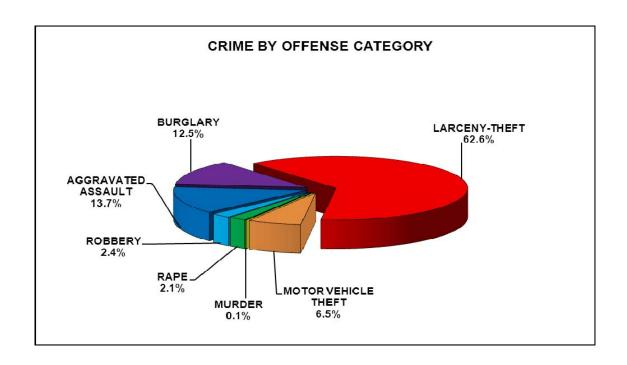
<sup>\*\*</sup> Female population figure not available



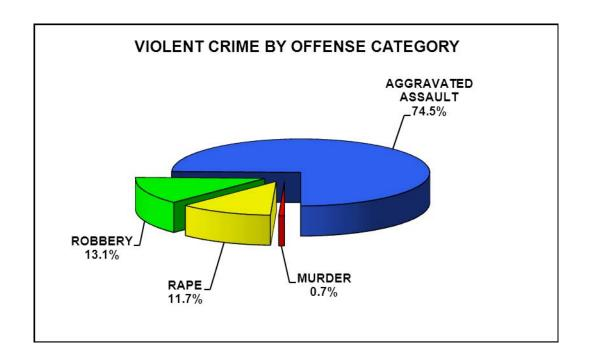
The crime rate relates the incidence of crime to population. It is commonly expressed as the number of crime index offenses for each 100,000 inhabitants.

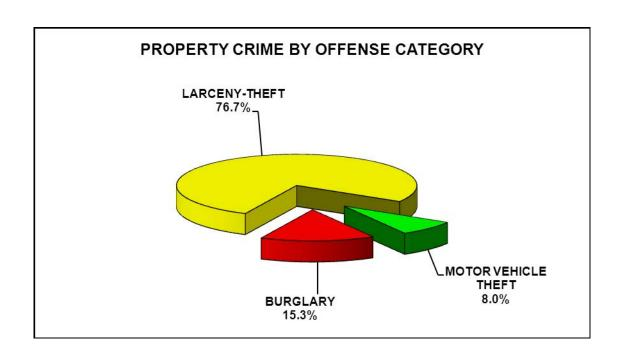
## 2010 CRIME INDEX OFFENSE DISTRIBUTION





## **2010 CRIME INDEX OFFENSE DISTRIBUTION**





THIS PAGE INTENTIONALLY LEFT BLANK

#### 2010 MURDER AND NON-NEGLIGENT MANSLAUGHTER

#### **DEFINITION**

The Uniform Crime Reporting (UCR) Program defines murder and non-negligent manslaughter as the willful (non-negligent) killing of one human being by another.

The classification of this offense is based solely on police investigation as opposed to the determination of a court, medical examiner, coroner, jury, or other judicial body. The UCR Program does not include the following situations in this offense classification: deaths caused by negligence, suicide, or accident; justifiable homicides; and attempts to murder or assaults to murder, which are scored as aggravated assaults.<sup>1</sup>

#### SUMMARY

A total of 32 murders were recorded in 2010. This represents 0.7 percent of the violent crimes and 0.1 percent of the total crime index offenses. The number of murders increased 52.4 percent between 2009 and 2010. Monthly figures show that more persons were murdered in August and November than any other month in 2010. A minimum of 1 homicide occurred every month in 2010. There were no identified offenders under 18 years of age and 85.3 percent were 18 and over, an additional 14.7 percent were unknown offenders. Eighteen point eight (18.8) percent of the victims were under 18 years of age and 81.2 percent were 18 and over. Seventy three point five (73.5) percent of the identified offenders and 81.2 percent of the victims were male. The weapon used in 56.3 percent of the homicides was some type of firearm.

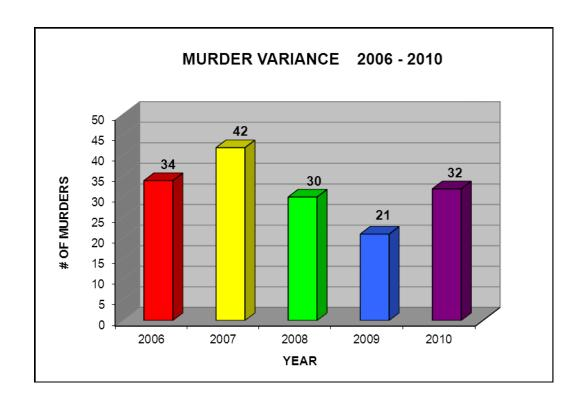
**MURDER INDEX AND RATE VARIANCE 2006 – 2010** 

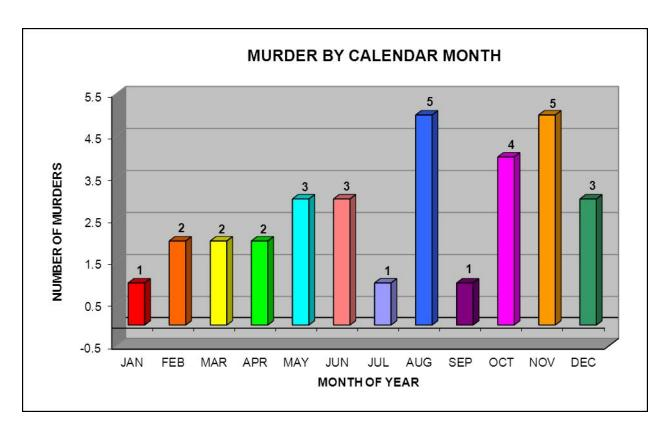
YEAR	NUMBER	INDEX % CHANGE	RATE % CHANGE
2006	34	+6.3	+6.1
2007	42	+23.5	+20.0
2008	30	-28.6	-30.2
2009	21	-30.0	-31.8
2010	32	+52.4	+50.0

36

<sup>&</sup>lt;sup>1</sup>U.S. Department of Justice, Federal Bureau of Investigation, *Crime in the United States 2009*, http://www2.fbi.gov/ucr/cius2009/offenses/violent\_crime/murder\_homicide.html

### 2010 MURDER AND NON-NEGLIGENT MANSLAUGHTER





### 2010 MURDER AND NON-NEGLIGENT MANSLAUGHER

### **SUMMARY BY WEAPON/CAUSE TYPE**

WEAPON/CAUSE	NUMBER	PERCENT
HANDGUN	3	9.4%
RIFLE	5	15.6%
SHOTGUN	1	3.1%
UNKNOWN FIREARM	9	28.1%
HANDS/FIST/FEET	4	12.5%
KNIFE/CUTTING INSTRUMENT	3	9.4%
OTHER DANGEROUS WEAPON	2	6.3%
UNKNOWN	5	15.6%

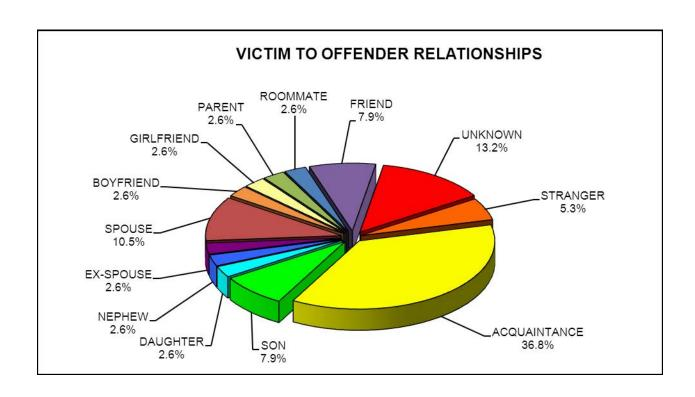


### 2010 MURDER AND NON-NEGLIGENT MANSLAUGHER

### **RELATIONSHIP OF VICTIM TO OFFENDER**

RELATIONSHIP	NUMBER	PERCENT
STRANGER	2	5.3%
ACQUAINTANCE	14	36.8%
SON	3	7.9%
DAUGHTER	1	2.6%
NEPHEW	1	2.6%
EX-SPOUSE	1	2.6%
SPOUSE	4	10.5%
BOYFRIEND	1	2.6%
GIRLFRIEND	1	2.6%
PARENT	1	2.6%
ROOMMATE	1	2.6%
FRIEND	3	7.9%
UNKNOWN	5	13.2%

The sum of all the relationship categories (38) may not equal the murder/victim total (32) or the offender total (34), as several incidents involved multiple offenders or multiple victims and each relationship is counted.



# OFFENDER DISTRIBUTION BY AGE, SEX, AND RACE

AGE	NUMBER	PERCENT	SEX			RACE				
			MALE	FEMALE	UNK	WHITE	BLACK	INDIAN	ASIAN	UNK
Under 12										
13-14										
15										
16										
17										
18										
19										
20										
21	2	5.9%	2			2				
22	1	2.9%	1			1				
23	2	5.9%	1	1		2				
24	2	5.9%	2			2				
25-29	6	17.6%	5	1		2	1	2	1	
30-34	3	8.8%	2	1				3		
35-39	2	5.9%	1	1		1	1			
40-44	5	14.7%	5			4			1	
45-49	4	11.8%	4	1		1		3		
50-54	1	2.9%	1					1		
55-59										
60-64	1	2.9%	1			1				
65+										
UNK	5	14.7%			5					5
TOTAL	34	100.0%	25	4	5	16	2	9	2	5

AGE	NUMBER	PERCENT	SEX		RACE					
			MALE	FEMALE	UNK	WHITE	BLACK	INDIAN	ASIAN	UNK
0-17										
18+	29	85.3%	25	4		16	2	9	2	
UNK	5	14.7%			5					5
TOTAL	34	100.0%	25	4	5	16	2	9	2	5

# VICTIM DISTRIBUTION BY AGE, SEX, AND RACE

AGE	NUMBER	PERCENT	SEX		RACE					
			MALE	FEMALE	UNK	WHITE	BLACK	INDIAN	ASIAN	UNK
Under 12	6	18.8%	4	2		2		1	3	
13-14										
15										
16										
17										
18										
19	2	6.3%	1	1		1		1		
20	1	3.1%	1			1				
21										
22	1	3.1%	1			1				
23	2	6.3%	1	1		1			1	
24	1	3.1%	1					1		
25-29	1	3.1%	1			1				
30-34	6	18.8%	6			1		3	2	
35-39	3	9.4%	3			1		2		
40-44	4	12.5%	2	2		2		1	1	
45-49										
50-54	2	6.3%	2			1		1		
55-59	1	3.1%	1					1		
60-64	1	3.1%	1					1		
65+	1	3.1%	1			1				
UNK										
TOTAL	32	100.0%	26	6	0	13	0	12	7	0

AGE	NUMBER	PERCENT	SEX		PERCENT SEX RACE					
			MALE	FEMALE	UNK	WHITE	BLACK	INDIAN	ASIAN	UNK
0-17	6	18.7%	4	2		2		1	3	
18+	26	81.3%	22	4		11		11	4	
TOTAL	32	100.0%	26	6	0	13	0	12	7	0

THIS PAGE INTENTIONALLY LEFT BLANK

### 2010 FORCIBLE RAPE

### **DEFINITION**

Forcible rape, as defined in the Uniform Crime Reporting (UCR) Program, is the carnal knowledge of a female forcibly and against her will. Assaults and attempts to commit rape by force or threat of force are also included; however, statutory rape (without force) and other sex offenses are excluded. <sup>2</sup> By Uniform Crime Reporting definition, the victims of forcible rape are always female.

### **SUMMARY**

A total of 528 rapes were reported in 2010, 56 of which were attempted rapes. The total represents 11.7 percent of the violent crimes and 2.1 percent of the total crime index offenses. There were 5.0 percent more reported rapes in 2010 than in 2009. Monthly figures indicate that the greatest number of rapes, including attempts, occurred in May and June while the fewest number occurred in October. Arrest data submitted by 35 agencies indicated 7.7 percent of the persons arrested for rape were under 18 years of age and 92.3 percent were 18 and over.

As is the case for all other Crime Index Offenses, complaints of forcible rape made to law enforcement agencies are sometimes found to be false or baseless. In such cases, law enforcement agencies report these instances as "unfounded" and exclude them from the crime counts. In 2010, 6.7 percent of forcible rape complaints were "unfounded".

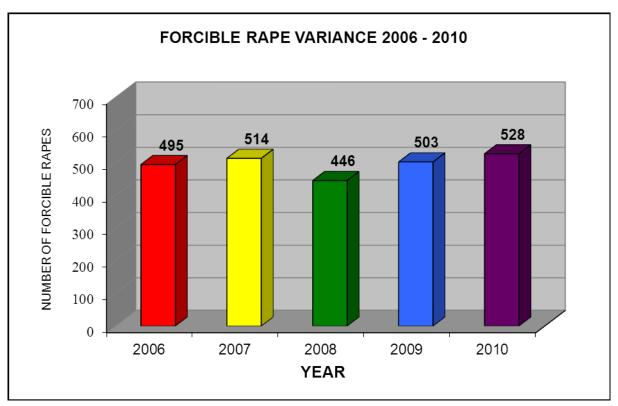
RAPE INDEX AND RATE VARIANCE 2006 - 2010

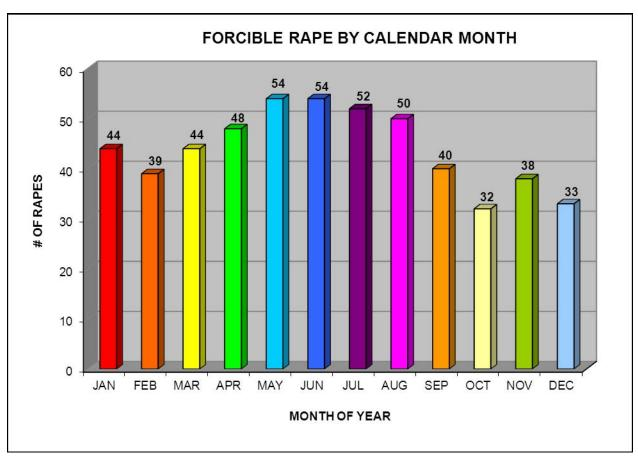
YEAR	NUMBER	INDEX	RATE
		% CHANGE	% CHANGE
2006	495	-5.5	*
2007	514	+3.8	*
2008	446	-13.2	*
2009	503	+12.8	*
2010	528	+5.0	*

<sup>\*</sup> Due to non-availability of female population data, the rate percent change cannot be calculated.

<sup>&</sup>lt;sup>2</sup> Crime in the United States 2009, http://www2.fbi.gov/ucr/cius2009/offenses/violent\_crime/forcible\_rape.html

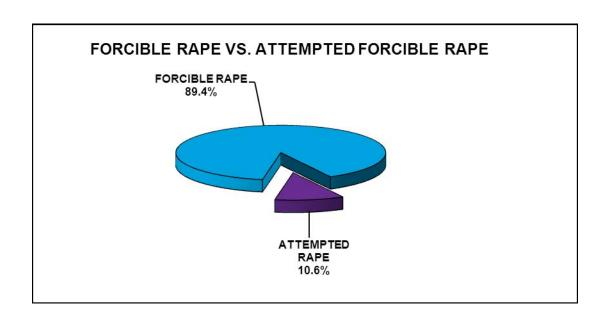
### **2010 FORCIBLE RAPE**





# **2010 FORCIBLE RAPE**

RAPE TYPE	NUMBER	PERCENT
FORCIBLE RAPE	472	89.4%
ATTEMPTED FORCIBLE RAPE	56	10.6%



# 2010 FORCIBLE RAPE ARREST DISTRIBUTION BY AGE, SEX, AND RACE

AGE				SEX
GROUP	NUMBER	PERCENT	MALE	FEMALE
12 AND UNDER	1	1.1%	1	
13 - 14	2	2.2%	1	1
15	3	3.3%	3	
16				
17	1	1.1%	1	
18	4	4.4%	4	
19	1	1.1%	1	
20	4	4.4%	4	
21	8	8.8%	8	
22	4	4.4%	4	
23	6	6.6%	6	
24	3	3.3%	3	
25 - 29	15	16.5%	15	
30 - 34	9	9.9%	9	
35 - 39	7	7.7%	7	
40 – 44	5	5.5%	5	
45 – 49	8	8.8%	8	
50 - 54	6	6.6%	6	
55 - 59	3	3.3%	3	
60 - 64	1	1.1%	1	
65 AND OVER				
TOTAL	91	100.0%	90	1

RACE	NUMBER	PERCENT
WHITE	25	27.5%
BLACK	9	9.9%
INDIAN	54	59.3%
ASIAN	3	3.3%

THS PAGE INTENTIONALLY LEFT BLANK

### **DEFINITION**

The Uniform Crime Reporting (UCR) Program defines robbery as the taking or attempting to take anything of value from the care, custody, or control of a person or persons by force or threat of force or violence and/or by putting the victim in fear. <sup>3</sup>

### **SUMMARY**

A total of 592 robberies were committed in 2010. This represents 13.1 percent of the violent crimes and 2.4 percent of the total crime index offenses. The number of robberies decreased 7.9 percent between 2009 and 2010. Monthly figures indicate that more persons were robbed during July than any other month, while the fewest number were robbed in February and March. Twenty-six point five (26.5) percent of the robberies were committed using a firearm while 55.1 percent were committed using strong-arm tactics. Arrest data submitted by 35 agencies indicated 15.5 percent of the persons arrested for robbery were under 18 years of age and 84.5 percent were 18 and over. Eighty three (83) percent of the persons arrested for robbery were male.

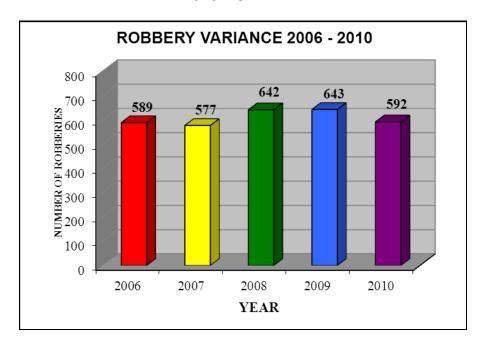
The estimated dollar value of associated property loss was \$534,461. Robberies reported to have occurred on streets or highways accounted for approximately 49.5 percent of the offense total and 33 percent of the property loss.

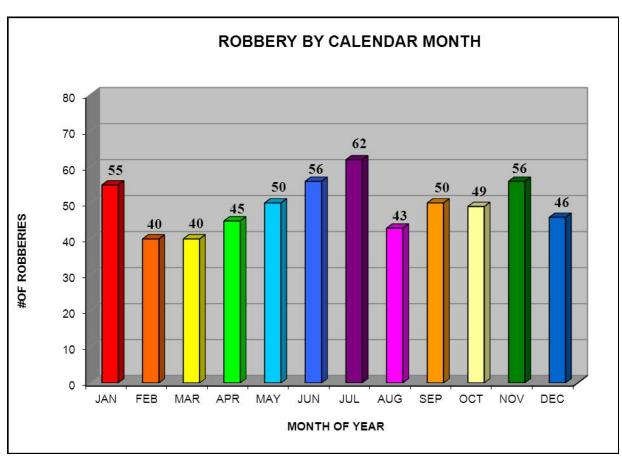
**ROBBERY INDEX AND RATE VARIANCE 2006 - 2010** 

YEAR	NUMBER	INDEX % CHANGE	RATE % CHANGE
2006	589	10.9	11.1
2007	577	-2.0	-4.8
2008	642	11.3	9.6
2009	643	0.2	-2.1
2010	592	-7.9	-9.6

\_

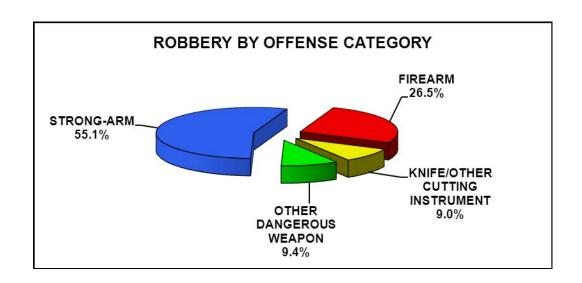
<sup>&</sup>lt;sup>3</sup> Crime in the United States 2009, http://www2.fbi.gov/ucr/cius2009/offenses/violent\_crime/robbery.html





### **SUMMARY BY WEAPON TYPE**

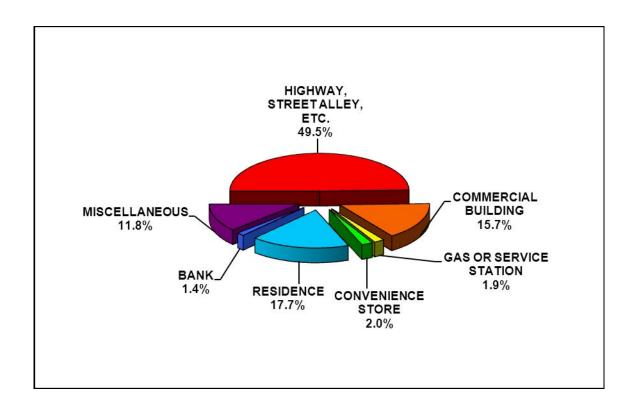
WEAPON	NUMBER	PERCENT
FIREARM	157	26.5%
KNIFE/OTHER CUTTING INSTRUMENT	53	9.0%
OTHER DANGEROUS WEAPON	56	9.4%
STRONG-ARM	326	55.1%



### **SUMMARY BY PLACE OF OCCURRENCE**

PLACE OF OCCURRENCE	NUMBER	PERCENT
HIGHWAY, STREET ALLEY, ETC.	293	49.5%
COMMERCIAL BUILDING	93	15.7%
GAS OR SERVICE STATION	11	1.9%
CONVENIENCE STORE	12	2.0%
RESIDENCE	105	17.7%
BANK	8	1.4%
MISCELLANEOUS	70	11.8%

The robbery miscellaneous category, encompassing those not classified in the first 6 categories, includes robberies occurring on or at waterways, houses of worship, union halls, school buildings, government buildings, subways, trains, airplanes, doctors' and lawyers' offices, wooded areas, etc.



# ARREST DISTRIBUTION BY AGE, SEX, AND RACE

AGE	NUMBER	PERCENT		SEX
GROUP			MALE	FEMALE
12 AND UNDER				
13 - 14	8	3.0%	8	
15	11	4.2%	8	3
16	6	2.3%	3	3
17	16	6.1%	14	2
18	15	5.7%	12	3
19	26	9.8%	21	5
20	17	6.4%	16	1
21	11	4.2%	10	1
22	16	6.1%	15	1
23	12	4.5%	11	1
24	10	3.8%	9	1
25 - 29	51	19.3%	42	9
30 - 34	20	7.6%	14	6
35 - 39	14	5.3%	11	3
40 - 44	12	4.5%	11	1
45 - 49	16	6.1%	12	4
50 - 54	1	0.4%	1	
55 - 59	1	0.4%		1
60 - 64				
65 AND OVER	1	0.4%	1	
TOTAL	264	100.0%	219	45

RACE	NUMBER	PERCENT
WHITE	124	47.0%
BLACK	51	19.3%
INDIAN	63	23.9%
ASIAN	26	9.8%

THIS PAGE INTENTIONALLY LEFT BLANK

### **DEFINITION**

Aggravated assault is an unlawful attack by one person upon another for the purpose of inflicting severe or aggravated bodily injury. The Program further specifies that this type of assault is usually accompanied by the use of a weapon or by other means likely to produce death or great bodily harm. Attempted aggravated assault that involves the display of—or threat to use—a gun, knife, or other weapon is included in this crime category because serious personal injury would likely result if the assault were completed. When aggravated assault and larceny-theft occur together, the offense falls under the category of robbery. 4

#### SUMMARY

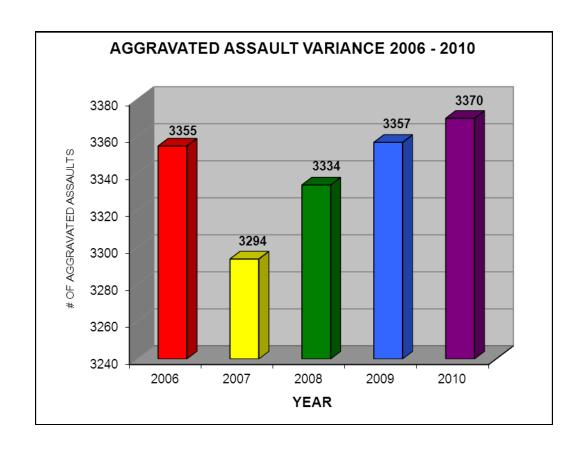
A total of 3,370 aggravated assaults occurred in 2010. This represents 74.5 percent of the violent crimes and 13.7 percent of the total crime index offenses. The number of aggravated assaults increased 0.4 percent between 2009 and 2010. Monthly figures indicate that more persons were assaulted in July than any other month in 2010 while the fewest number were assaulted in February. Arrest data submitted by 35 reporting agencies indicated 7.6 percent of the offenders were under 18 years of age and 92.4 percent were 18 and over. Seventy-nine (79) percent of the persons arrested for aggravated assault were male.

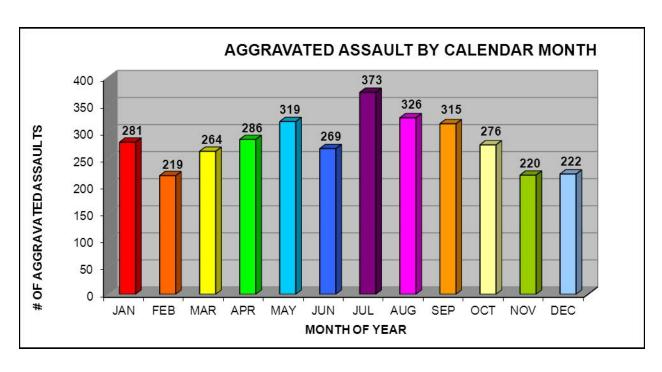
Strong-arm tactics, the use of personal weapons such as hands, fists, and feet, were used in committing 36.3 percent of the aggravated assaults. The use of firearms accounted for 16.4 percent of the aggravated assault offenses, a knife or other cutting instrument 23.2 percent and blunt objects or other dangerous weapons 24.1 percent.

AGGRAVATED ASSAULT INDEX AND RATE VARIANCE 2006 - 2010

YEAR	NUMBER	INDEX % CHANGE	RATE % CHANGE
2006	3355	10.4	10.6
2007	3294	-1.8	-4.6
2008	3334	1.2	-0.3
2009	3357	0.7	-1.6
2010	3370	0.4	-1.4

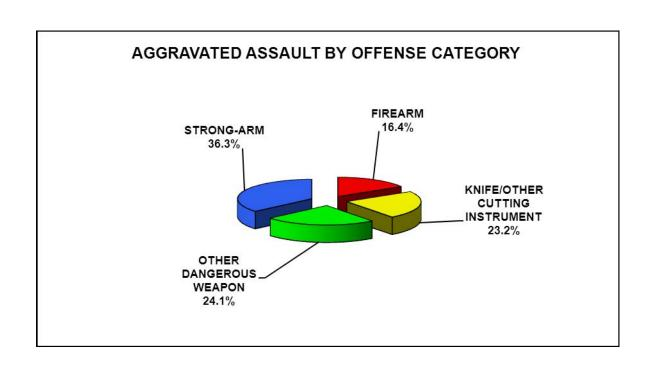
<sup>&</sup>lt;sup>4</sup> Crime in the United States 2009,





### **SUMMARY BY WEAPON TYPE**

WEAPON	NUMBER	PERCENT
FIREARM	551	16.4%
KNIFE/OTHER CUTTING INSTRUMENT	783	23.2%
OTHER DANGEROUS WEAPON	813	24.1%
STRONG-ARM	1223	36.3%



# ARREST DISTRIBUTION BY AGE, SEX, AND RACE

AGE	NUMBER	PERCENT		SEX
GROUP			MALE	FEMALE
12 AND UNDER	21	1.1%	13	8
13 – 14	24	1.2%	17	7
15	28	1.4%	18	10
16	30	1.5%	26	4
17	46	2.3%	31	15
18	68	3.5%	43	25
19	76	3.9%	55	21
20	75	3.8%	56	19
21	98	5.0%	69	29
22	94	4.8%	78	16
23	71	3.6%	60	11
24	70	3.6%	58	12
25 – 29	342	17.4%	283	59
30 – 34	261	13.2%	213	48
35 – 39	171	8.7%	129	42
40 – 44	178	9.0%	144	34
45 – 49	157	8.0%	126	31
50 – 54	81	4.1%	68	13
55 – 59	39	2.0%	34	5
60 – 64	29	1.5%	27	2
65 AND OVER	11	0.6%	9	2
TOTAL	1970	100.0%	1557	413

RACE	NUMBER	PERCENT
WHITE	956	48.5%
BLACK	223	11.3%
INDIAN	693	35.2%
ASIAN	98	5.0%

THIS PAGE INTENTIONALLY LEFT BLANK

### **DEFINITION**

Burglary is the unlawful entry of a structure to commit a felony or theft. To classify an offense as a burglary, the use of force to gain entry need not have occurred. The Program has three sub classifications for burglary: forcible entry, unlawful entry where no force is used, and attempted forcible entry. The UCR definition of "structure" includes, for example, apartment, barn, house trailer or houseboat when used as a permanent dwelling, office, railroad car (but not automobile), stable, and vessel (i.e., ship). <sup>5</sup>

### **SUMMARY**

A total of 3,083 burglaries were reported in 2010. This represents 15.3 percent of the property crimes and 12.5 percent of the total crime index offenses. The number of burglaries decreased 12 percent between 2009 and 2010. Monthly figures indicate that more burglaries occurred during the month of August than any other month in 2010 while the fewest number occurred in December. Arrest data submitted by 35 reporting agencies indicated 29 percent of the persons arrested for burglary were under 18 years of age and 71 were 18 and over. Males constituted 84.2 percent of the offenders.

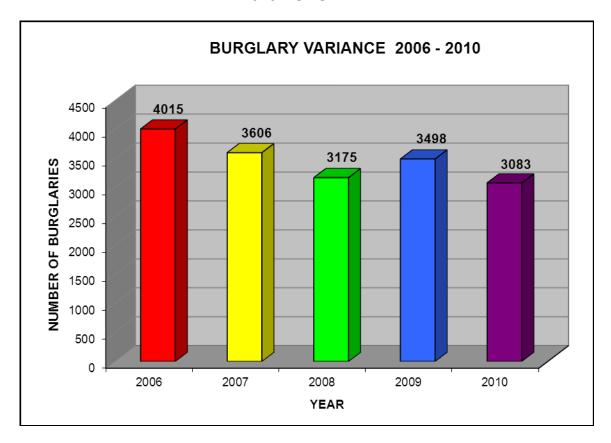
Thirty-two (32) of the 35 agencies reported an offense of burglary. Place and time of occurrence information was available regarding 3,083 of the burglaries, and 62.1 percent of these were residential in nature. The estimated value of property loss was \$5,276,585. Thirty-one point four (31.4) percent of the burglaries were known to have occurred at night. Nature of entry information was provided regarding all burglaries. Sixty-two (62) percent of the burglaries involved forcible entry, 32.5 percent were unlawful entries (without force) and 5.5 percent were forcible entry attempts.

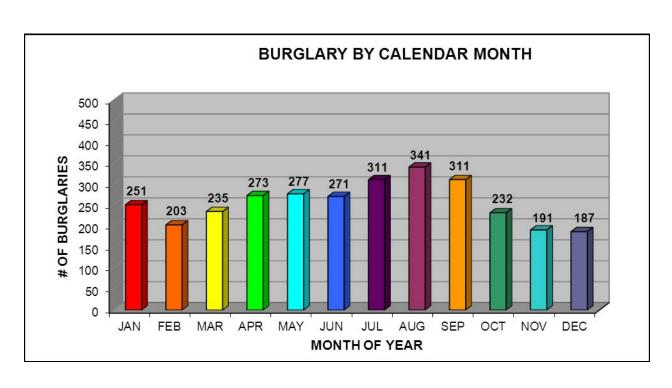
**BURGLARY INDEX AND RATE VARIANCE 2006 - 2010** 

YEAR	NUMBER	INDEX	RATE
		% CHANGE	% CHANGE
2006	4015	-1.0	-0.7
2007	3606	-10.2	-12.7
2008	3175	-11.9	-13.3
2009	3498	10.2	7.7
2010	3083	-12.0	-13.4

<sup>&</sup>lt;sup>5</sup> Crime in the United States 2009,

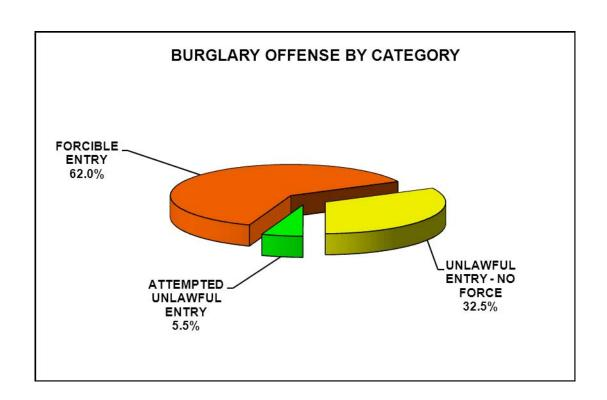
http://www2.fbi.gov/ucr/cius2009/offenses/property\_crime/burglary.html





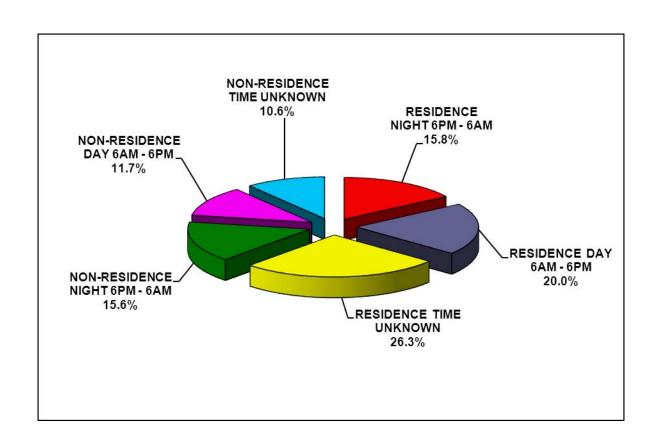
### **SUMMARY BY TYPE OF ENTRY**

ENTRY TYPE	NUMBER	PERCENT
FORCIBLE	1911	62.0%
UNLAWFUL ENTRY – NO FORCE	1001	32.5%
ATTEMPTED UNLAWFUL ENTRY	171	5.5%



### SUMMARY BY PLACE AND TIME OF OCCURRENCE

PLACE AND TIME OF ENTRY	NUMBER	PERCENT
RESIDENCE (NIGHT 6PM – 6AM)	487	15.8%
RESIDENCE (DAY 6AM - 6PM)	617	20.0%
RESIDENCE (TIME UNKNOWN)	811	26.3%
NON-RESIDENCE (NIGHT 6PM - 6AM)	482	15.6%
NON-RESIDENCE (DAY 6AM - 6PM)	360	11.7%
NON-RESIDENCE (TIME UNKNOWN)	326	10.6%



# ARREST DISTRIBUTION BY AGE, SEX, AND RACE

AGE	NUMBER	PERCENT		SEX
GROUP			MALE	FEMALE
12 AND UNDER	20	4.1%	17	3
13 – 14	32	6.6%	28	4
15	28	5.7%	25	3
16	17	3.5%	14	3
17	44	9.0%	35	9
18	29	6.0%	23	6
19	40	8.2%	36	4
20	34	7.0%	30	4
21	24	4.9%	20	4
22	23	4.7%	22	1
23	25	5.1%	17	8
24	18	3.7%	16	2
25 – 29	60	12.3%	54	6
30 – 34	29	6.0%	22	7
35 – 39	18	3.7%	12	6
40 – 44	24	4.9%	19	5
45 – 49	10	2.1%	10	
50 – 54	8	1.6%	6	2
55 – 59	1	0.2%	1	
60 – 64	2	0.4%	2	
65 AND OVER	1	0.2%	1	
TOTAL	487	100.0%	410	77

RACE	NUMBER	PERCENT
WHITE	304	62.4%
BLACK	30	6.2%
INDIAN	138	28.3%
ASIAN	15	3.1%

THIS PAGE INTENTIONALLY LEFT BLANK

### **DEFINITION**

Larceny-theft is the unlawful taking, carrying, leading, or riding away of property from the possession or constructive possession of another. Examples are thefts of bicycles, motor vehicle parts and accessories, shoplifting, pocket-picking, or the stealing of any property or article that is not taken by force, violence, or by fraud. Attempted larcenies are included. Embezzlement, confidence games, forgery, check fraud, etc., are excluded. <sup>6</sup>

#### SUMMARY

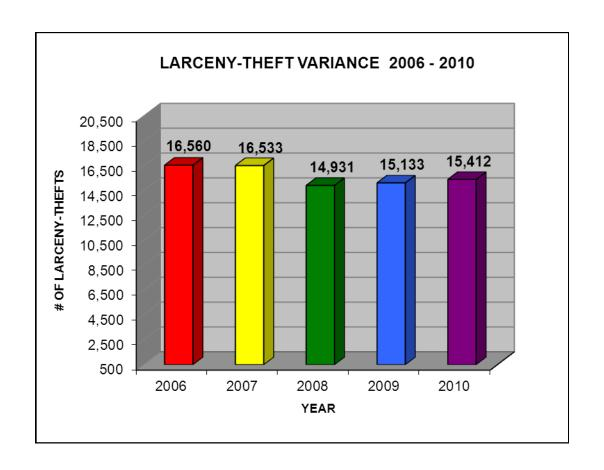
A total of 15,412 larceny-thefts were reported in 2010. This represents 76.7 percent of the property crimes and 62.6 percent of the total crime index offenses. The number of larceny-thefts increased 2 percent between 2009 and 2010. Larceny-theft was most prevalent during the month of July and least occurring in December. Arrest data submitted by 35 reporting agencies indicated 27.7 percent of the people arrested for larceny-theft were under 18 years of age and 72.3 percent were 18 and over. Sixty-three point four (63.4) percent of the offenders were male.

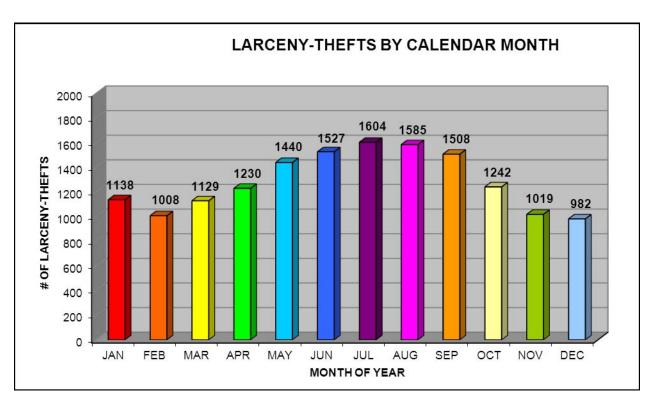
All 35 agencies reported the offense of larceny, and provided information regarding the type of larceny. The estimated property loss related to larceny-theft was \$10,111,923. Losses of goods and property reported stolen as a result of pocket-picking totaled \$42,375; purse-snatching, \$12,443; and shoplifting, \$445,579. The value of the property stolen from motor vehicles was \$1,951,685; from buildings, \$3,659,134; and from coin-operated machines, \$8,238. Thefts of motor vehicle accessories totaled \$295,021 and theft of bicycles totaled \$258,638. All other thefts totaled \$3,438,810.

**LARCENY-THEFT INDEX AND RATE VARIANCE 2006 – 2010** 

YEAR	NUMBER	INDEX % CHANGE	RATE % CHANGE
2006	16,560	-1.6	-1.4
2007	16,533	-0.2	-3.0
2008	14,931	-9.7	-11.0
2009	15,133	1.4	-0.9
2010	15,412	2.0	2.4

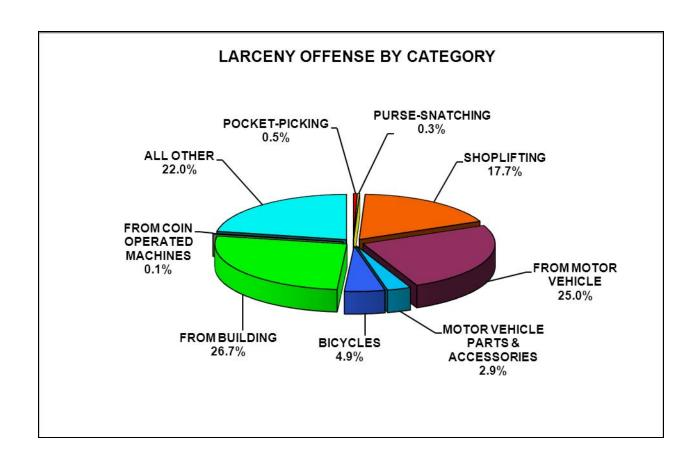
<sup>6</sup> Crime in the United States 2009, http://www2.fbi.gov/ucr/cius2009/offenses/property\_crime/larceny-theft.html





### **SUMMARY BY LARCENY-THEFT TYPE**

TYPE	NUMBER	PERCENT
POCKET-PICKING	71	0.5%
PURSE-SNATCHING	41	0.3%
SHOPLIFTING	2722	17.7%
FROM MOTOR VEHICLE	3846	25.0%
MOTOR VEHICLE PARTS & ACCESSORIES	448	2.9%
BICYCLES	761	4.9%
FROM BUILDING	4108	26.7%
FROM COIN OPERATED MACHINES	22	0.1%
ALL OTHER	3394	22.0%



# ARREST DISTRIBUTION BY AGE, SEX, AND RACE

AGE	NUMBER	PERCENT	SEX	
GROUP			MALE	FEMALE
12 AND UNDER	86	2.7%	48	38
13 - 14	242	7.7%	144	98
15	155	4.9%	95	60
16	184	5.9%	116	68
17	205	6.5%	120	85
18	176	5.6%	98	78
19	179	5.7%	115	64
20	139	4.4%	98	41
21	142	4.5%	103	39
22	130	4.1%	77	53
23	95	3.0%	58	37
24	80	2.5%	52	28
25 - 29	373	11.9%	247	126
30 - 34	213	6.8%	125	88
35 - 39	170	5.4%	105	65
40 - 44	167	5.3%	110	57
45 - 49	173	5.5%	119	54
50 - 54	137	4.4%	107	30
55 - 59	53	1.7%	30	23
60 - 64	29	0.9%	18	11
65 AND OVER	17	0.5%	8	9
TOTAL	3145	100.0%	1993	1152

RACE	NUMBER	PERCENT	
WHITE	2031	64.6%	
BLACK	266	8.5%	
INDIAN	702	22.3%	
ASIAN	146	4.6%	

THIS PAGE INTENTIONALLY LEFT BLANK

### 2010 MOTOR VEHICLE THEFT

### **DEFINITION**

Motor vehicle theft is the theft or attempted theft of a motor vehicle. In the UCR Program, a motor vehicle is a self-propelled vehicle which runs on land surfaces and not on rails. Examples of motor vehicles include sport utility vehicles, automobiles, trucks, buses, motorcycles, motor scooters, all-terrain vehicles, and snowmobiles. Motor vehicle theft does not include farm equipment, bulldozers, airplanes, construction equipment or water craft such as motorboats, sailboats, houseboats, or jet skis. The taking of a motor vehicle for temporary use by persons having lawful access is excluded from this definition. <sup>7</sup>

#### SUMMARY

A total of 1,607 motor vehicle thefts occurred during 2010. This represents 8 percent of the property crime and 6.5 percent of the total crime index offenses. There was a 4 percent decrease in the motor vehicle theft crime index between 2009 and 2010. Monthly figures indicate that more vehicles were stolen in May than any other month in 2010, while the fewest number were stolen in November. Arrest data submitted by 35 reporting agencies indicated 21.1 percent of the persons arrested for motor vehicle thefts were under 18 years of age and 78.9 percent were 18 and over. Eighty-three point five (83.5) percent of the arrested offenders were male.

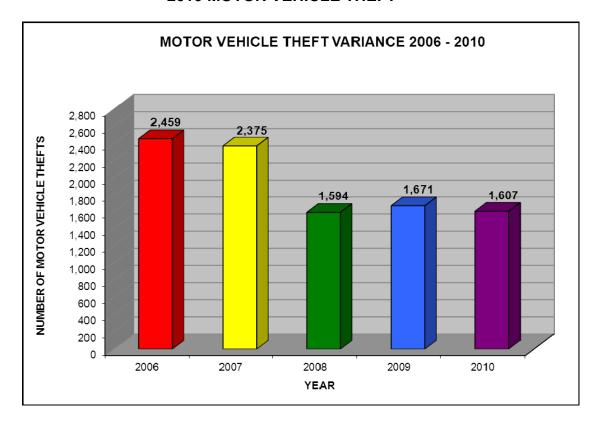
Thirty-one (31) of the 35 agencies reported the offense of motor vehicle theft and all 31 provided the value of the property loss. The estimated property loss related to motor vehicle theft was \$10,973,523.

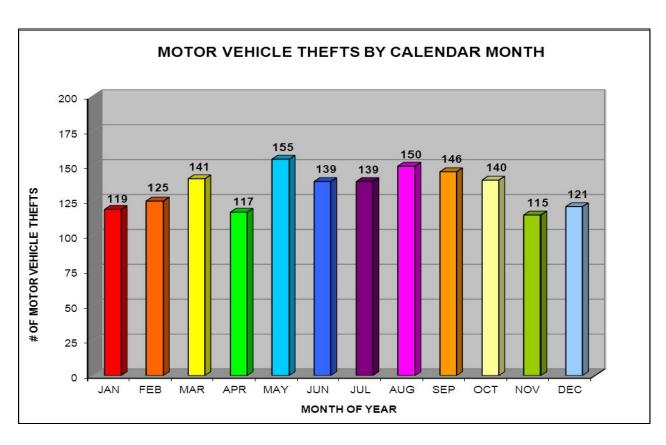
MOTOR VEHICLE THEFT INDEX AND RATE VARIANCE 2006 - 2010

YEAR	NUMBER	INDEX % CHANGE	RATE % CHANGE
2006	2459	-3.2	-3.0
2007	2375	-3.4	-3.0
2008	1594	-32.9	-33.9
2009	1671	4.8	2.5
2010	1607	-4.0	-5.5

<sup>&</sup>lt;sup>7</sup> Crime in the United States 2009, http://www2.fbi.gov/ucr/cius2009/offenses/property\_crime/motor\_vehicle\_theft.html

### **2010 MOTOR VEHICLE THEFT**





# **2010 MOTOR VEHICLE THEFT**

# ARREST DISTRIBUTION BY AGE, SEX, AND RACE

AGE	NUMBER	PERCENT SEX		SEX
GROUP			MALE	FEMALE
12 AND UNDER	3	1.1%	3	
13 – 14	13	4.7%	9	4
15	11	3.9%	11	
16	22	7.9%	17	5
17	10	3.6%	9	1
18	18	6.5%	11	7
19	24	8.6%	23	1
20	21	7.5%	16	5
21	19	6.8%	17	2
22	11	3.9%	10	1
23	16	5.7%	11	5
24	9	3.2%	8	1
25 - 29	40	14.3%	32	8
30 - 34	15	5.4%	13	2
35 - 39	17	6.1%	16	1
40 - 44	13	4.7%	11	2
45 - 49	10	3.6%	9	1
50 - 54	5	1.8%	5	
55 - 59	2	0.7%	2	
60 - 64				
65 AND OVER				
TOTAL	279	100.0%	233	46

RACE	NUMBER	PERCENT	
WHITE	137	49.1%	
BLACK	23	8.2%	
INDIAN	111	39.8%	
ASIAN	8	2.9%	

THIS PAGE INTENTIONALLY LEFT BLANK

### AGENCY: STATEWIDE CALENDAR YEAR 2010

#### OFFENSES KNOWN TO LAW ENFORCEMENT

(1)	(2)	(3)	(4)	(5)	(6)
Classification of Offense	Offenses Reported	Unfounded Offenses	Actual Offenses	Offenses Cleared	Juveniles Only
CRIMINAL HOMICIDE					
MURDER/NONNEG MANSLAUGHTER	39	7	32	26	
MANSLAUGHTER BY NEGLIGENCE	5		5	5	
TOTAL	44	7	37	31	
FORCIBLE RAPE					
RAPE BY FORCE	508	36	472	98	5
ATTEMPTED FORCIBLE RAPE	58	2	56	13	1
TOTAL	566	38	528	111	6
ROBBERY					
FIREARM	158	1	157	48	
KNIFE/CUTTING INSTRUMENT	54	1	53	13	
OTHER DANGEROUS WEAPON	56		56	23	2
STRONG-ARM (HANDS, FISTS)	334	8	326	133	20
TOTAL	602	10	592	217	22
ASSAULT					
FIREARM	560	9	551	380	9
KNIFE OR CUTTING INSTRUMENT	793	10	783	563	29
OTHER DANGEROUS WEAPON	828	15	813	522	41
HANDS, FIST, FEET, AGGRAVATED	1239	16	1223	821	62
OTHER ASSAULTS - SIMPLE	10099	260	9839	6209	457
TOTAL	13519	310	13209	8495	598
BURGLARY					
FORCIBLE ENTRY	1939	28	1911	253	27
UNLAWFUL ENTRY - NO FORCE	1030	29	1001	163	25
ATTEMPTED FORCIBLE ENTRY	172	1	171	12	1
TOTAL	3141	58	3083	428	53
LARCENY-THEFT					
THEFT (EX MOTOR VEHICLE)	15777	365	15412	3067	664
TOTAL	15777	365	15412	3067	664
MOTOR VEHICLE THEFT					
AUTOS	1250	179	1071	215	42
TRUCKS AND BUSES	312	24	288	64	8
OTHER VEHICLES	251	3	248	30	7
TOTAL	1813	206	1607	309	57
GRAND TOTAL	35462	994	34468	12658	1400

#### PROPERTY STOLEN BY CLASSIFICATION

Calendar Year: 2010

CLASSIFICATION OF OFFENSES	NUMBER OFFE		VALUE OF F	
MURDER/NONNEG MANSLAUGHTER	32			
FORCIBLE RAPE	528		\$ 470	
ROBBERY				
HIGHWAY (STREET, ALLEYS, ETC.)	293		\$ 176,159	
COMMERCIAL HOUSE	93		\$ 24,993	
GAS OR SERVICE STATION	11		\$ 211	
CONVENIENCE STORE	12		\$ 2,876	
RESIDENCE	105		\$ 234,843	
BANK	8		\$ 5,002	
MISCELLANEOUS	70		\$ 90,377	
TOTAL ROBBERY	592		\$ 534,461	
BURGLARY				
RESIDENCE (DWELLING)				
NIGHT (6PM-6AM)	487		\$ 665,041	
DAY (6AM-6PM)	617		\$ 953,417	
UNKNOWN	811		\$ 2,065,368	
NON-RESIDENCE (STORE ETC.)				
NIGHT (6PM-6AM)	482		\$ 559,309	
DAY (6AM-6PM)	360		\$ 355,711	
UNKNOWN	326		\$ 677,739	
TOTAL BURGLARY	3083		\$ 5,276,585	
LARCENY-THEFT				
\$200 AND OVER	6424		\$ 9,758,924	
\$50 TO \$200	2691		\$ 290,377	
UNDER \$50	6297		\$ 62,622	
TOTAL	15412		\$ 10,111,923	
6X. NATURE OF LARCENIES UNDER ITEM 6				
POCKET-PICKING		71		\$ 42,375
PURSE-SNATCHING		41		\$ 12,443
SHOPLIFTING		2722		\$ 445,579
FROM MOTOR VEHICLE		3846		\$ 1,951,685
MOTOR VEHICLE PARTS & ACCESSORIES		448		\$ 295,021
BICYCLES		761		\$ 258,638
FROM BUILDING(EX C&H)		4108		\$ 3,659,134
FROM COIN-OP MACHINES		22		\$ 8,238
ALL OTHER		3393		\$ 3,438,810
		15412		\$
TOTAL LARCENY			•	10,111,923
MOTOR VEHICLE THEFT	1607		\$ 10,973,523	
STOLEN & RECOVERED LOCALLY	975		\$ 712,285	
STOLEN LOCALLY & RECOVERED OTHER	68		\$ 120,699	
TOTAL STOLEN OTHER & RECOVERED LOCAL	1043		\$ 832,984	
STOLEN IN OTHER JURIS & RECOVERED LOCALLY	27		\$ 71,400	
TOTAL MOTOR VEHICLE THEFT	1607		\$ 10,973,523	
GRAND TOTAL	21257		\$ 26,896,962	

#### PROPERTY BY TYPE AND VALUE

Type of Property	Monetary Value of Property	Stolen in Your Jurisdiction
(1)	STOLEN (2)	RECOVERED (3)
CURRENCY, NOTES, ETC.	\$ 2,113,074	\$ 49,234
JEWELRY & PRECIOUS METALS	\$ 2,462,391	\$ 217,822
CLOTHING AND FURS	\$ 633,779	\$ 96,608
LOCALLY STOLEN MOTOR VEHICLE	\$ 11,885,956	\$ 9,302,032
OFFICE EQUIPMENT	\$ 961,473	\$ 83,139
TV, RADIOS, CAMERAS, ETC.	\$ 1,776,256	\$ 176,007
FIREARMS	\$ 431,953	\$ 97,335
HOUSEHOLD GOODS	\$ 308,838	\$ 24,521
CONSUMABLE GOODS	\$ 242,841	\$ 42,794
LIVESTOCK	\$ 1,025	\$ 10
MISCELLANEOUS	\$ 6,079,376	\$ 1,137,422
GRAND TOTAL	\$ 26,896,962	\$ 11,226,924

#### AGE, SEX AND RACE OF PERSONS ARRESTED 18 Years of age and over

									18 Yeaı		e and ov	/er										<u> </u>	
										AGE												CE	
CLASSIFICATIONS OF OFFENSES	UCR	SEX	18	19	20	21	22	23	24	25 29	30 34	35 39	40 44	45 49	50 54	55 59	60 64	65 OV	тот	WHT	BLK	IND	ASN
MURDER/NONNEG MANSLAUGHTER	01A	М				2	1	1	2	3	4		2	5	1		1		22	14	1	6	1
		F						1		1				1					3			1	2
MANSLAUGHTER BY NEGLIGENCE	01B	М															1		1	1			
		F																					
RAPE BY FORCE	02	М	4	1	4	8	4	6	3	15	9	7	5	8	6	3	1		84	22	8	51	3
		F																					
ROBBERY	03	М	12	21	16	10	15	11	9	42	14	11	11	12	1			1	186	91	31	43	21
		F	3	5	1	1	1	1	1	9	6	3	1	4		1			37	16	8	12	1
AGGRAVATED ASSAULT	04	М	43	55	56	69	78	60	58	283	213	129	144	126	68	34	27	9	1452	710	169	505	68
		F	25	21	19	29	16	11	12	59	48	42	34	31	13	5	2	2	369	161	32	154	22
BURGLARY	05	M	23	36	30	20	22	17	16	54	22	12	19	10	6	1	2	1	291	178	22	81	10
		F	6	4	4	4	1	8	2	6	7	6	5		2				55	36	2	14	3
LARCENY	06	М	98	115	98	103	77	58	52	247	125	105	110	119	107	30	18	8	1470	946	104	368	52
		F	78	64	41	39	53	37	28	126	88	65	57	54	30	23	11	9	803	532	46	183	42
MOTOR VEHICLE THEFT	07	М	11	23	16	17	10	11	8	32	13	16	11	9	5	2			184	91	17	70	6
		F	7	1	5	2	1	5	1	8	2	1	2	1					36	18		17	1
OTHER ASSAULTS	08	М	73	101	126	126	144	165	182	653	460	361	371	334	213	90	55	19	3473	1538	269	1541	125
		F	48	60	66	67	64	81	73	287	207	133	120	108	65	23	9	7	1418	552	70	745	51
ARSON	09	М		1	1					2	2		1	2	1				10	5		5	
		F				2				1									3	1	1	1	
FORGERY	10	М	2	4	2	3	4	3	4	18	5	10	3	5	2				65	47	3	9	6
		F		6		1	1	3	2	13	6	5	3	2	3	1	1		47	31	3	12	1
FRAUD	11	М	3	3	13	8	8	9	5	33	17	14	18	20	13	6	2	1	173	137	10	21	5
		F	2	3	2	4	2	3	11	23	12	8	11	7	6	4	1		99	59	9	28	3
EMBEZZLEMENT	12	М	3	5	3	3	6	4	3	6	4	4	2	2	1	2			48	31	9	2	6
		F	4	4		3	2	2		7	8	6	4	2	3				45	24	3	5	13
STOLEN PROPERTY	13	М		2	5	2	1	1		7	3	1	4		1		1		28	15	6	4	3
		F			3					2									5	3		2	
VANDALISM	14	М	34	39	34	57	29	35	23	114	71	45	29	41	24	15	5	5	600	324	40	213	23
		F	10	10	10	4	8	9	12	31	28	15	4	18	10	1	3		173	84	13	65	11
WEAPONS	15	М	14	15	21	9	18	25	16	74	45	29	24	12	29	17	7	5	360	272	32	48	8
		F		2	2		1	1	1	9	1	4	3	5	2	1			32	24		7	1
PROSTITUTION	16	М				1				8	3	9	7	5	6	7	3	3	52	35	7	4	6
		F	4	2	2	1	5	2	4	19	19	16	10	8	10	3			105	38	23	23	21

### AGE, SEX AND RACE OF PERSONS ARRESTED

							,				e and ov										RA	CE	
OL A COLFICATIONS	шор	CEV	40	40	00	04	00	Loo	Lau			25	1 40	45	50	Lee		Los	тот	WHT	BLK		A CN
CLASSIFICATIONS OF OFFENSES	UCR		18	19	20	21	22	23	24	25 29	30 34	35 39	40 44	45 49	50 54	55 59	60 64	65 OV	тот			IND	ASN
SEX OFFENSES	17	М	6	12	15	4	5	15	5	36	26	39	23	30	27	12	7	9	271	97	11	154	9
		F		1		2	1			1	1	1	1	1	1				10	3		6	1
DRUG/SALE/MAN	180	М	15	28	11	22	10	10	14	78	57	38	33	30	16	10	1	2	375	222	57	67	29
		F	2	14	10	5	6	7	9	33	16	8	20	9	8	3		1	151	101	8	33	9
NARCOTICS	180a	М	1	11	4	9	3	4	4	34	20	20	17	14	3	8			152	85	38	14	15
		F		9	5	3	3	4	2	11	11	5	4	3	7	3			70	49	7	10	4
MARIJUANA	180b	М	12	13	3	9	3	5	8	26	19	10	11	10	10	2	1	2	144	85	12	46	1
		F	1	2	4		2	1	4	8	2	2	7	3	1			1	38	22	1	15	
SYNTHETIC NARC	180c	M		2		2	3		2	15	13	5	2	6					50	28	4	7	11
		F	1	2	1	1		2	3	10	2		5	3					30	17		8	5
OTHER/NON- NARC	180d	М	2	2	4	2	1	1		3	5	3	3		3				29	24	3		2
		F		1		1	1			4	1	1	4						13	13			
DRUG/POSSESSIO	185	М	124	123	87	80	84	46	62	234	98	79	75	68	52	37	14	3	1266	852	136	235	43
		F	27	25	16	22	18	19	17	60	47	33	38	28	16	7	3	3	379	267	11	94	7
NARCOTICS	185e	М	8	7	7	5	12	2	6	41	15	12	13	9	6	8	1	1	153	82	40	20	11
		F	3	2		2	1	2	5	13	10	7	11	8	5				69	48	5	13	3
MARIJUANA	185f	М	113	106	76	67	64	38	51	166	72	53	51	52	39	25	12	2	987	676	90	200	21
		F	24	22	15	17	14	15	6	36	24	19	16	17	10	6	3	3	247	167	6	72	2
SYNTHETIC	185g	М		5	2	4	2	4	3	18	8	9	8	3	3	2			71	49	4	9	9
NARC		F				3	2		6	4	8	4	5	1					33	28		4	1
OTHER/NON-	185h	М	3	5	2	4	6	2	2	9	3	5	3	4	4	2	1		55	45	2	6	2
NARC		F		1	1		1	2		7	5	3	6	2	1	1			30	24		5	1
GAMBLING	19	М									1			1	4	2			8			1	7
		F											1	1					2				2
BOOKMAKING	19a	М									1			1	4	2			8			1	7
		F											1	1					2				2
NUMBERS	19b	М																					
		F																					
OTHER	19c	М																					
GAMBLING		F																					
FAMILY/CHILD	20	М		3	3	4		3	5	32	19	17	15	16	3	5		1	126	64	10	48	4
		F	5	5	1	5	4	10	9	47	32	30	20	7	5	2	2		184	57	8	113	6
DRIVING	21	M	70	89	96	172	180	181	157	618	451	323	320	341	282	170	87	53	3590	2699	187	590	114
INFLUENCE	-	 F	23	23	42	63	73	59	59	239	170	150	155	131	93	39	14	11	1344	876	48	378	42
			23	23	74	03	13	] ] ]	] ]9	239	170	130	133	131	93	Ja	14	<u> </u>	1044	070	70	310	72

# AGE, SEX AND RACE OF PERSONS ARRESTED 18 Years of age and over

										AGE											RA	CE	
CLASSIFICATIONS OF OFFENSES	UCR	SEX	18	19	20	21	22	23	24	25 29	30 34	35 39	40 44	45 49	50 54	55 59	60 64	65 OV	тот	WHT	BLK	IND	ASN
LIQUOR LAWS	22	М	252	285	348	42	19	20	16	65	41	35	25	31	38	7	8	4	1236	583	57	558	38
		F	164	208	168	14	11	7	11	30	18	16	19	17	21	9	5	6	724	288	27	369	40
DRUNKENNESS	23	М	14	14	29	10	4	6	5	42	21	31	36	58	44	30	11	5	360	39	11	309	1
		F	4	11	8	3	4	4	3	21	15	20	17	46	26	11	5	1	199	25	3	171	
DISORDERLY CONDUCT	24	М	23	17	20	40	42	36	41	125	97	79	84	91	47	20	9	5	776	358	53	349	16
		F	9	8	10	17	12	9	11	39	37	20	29	22	19	8	1		251	87	13	145	6
VAGRANCY	25	М				2				2			1		2	1			8	3	1	4	
		F							1					5					6	1		5	
ALL OTHER	26	М	346	458	555	553	535	496	484	2012	1311	1044	1008	948	725	341	182	158	11156	6619	1188	2873	476
		F	189	223	257	223	203	171	172	705	493	456	406	325	216	98	47	27	4211	2307	290	1433	181
SUSPICION	27	М							2	1	1	1	1		1				7	6		1	
		F								2		1							3	1		2	
CURFEW	28	М																					
		F																					
TOTAL BY SEX		М	1170	1450	1589	1367	1296	1219	1172	4836	3133	2439	2382	2324	1725	842	442	292	27678	15999	2439	8160	1080
		F	610	700	667	511	487	450	439	1778	1261	1039	960	833	549	239	104	67	10694	5592	618	4018	466
GRAND TOTAL			1780	2150	2256	1878	1783	1669	1611	6614	4394	3478	3342	3157	2274	108 1	546	359	38372	21591	3057	1217 8	1546

		-		ears or a	AC	3E					RA	CE	
CLASSIFICATIONS OF OFFENSES	UCR	SEX	Under 10	10-12	13-14	15	16	17	тот	WHT	BLK	IND	ASN
MURDER/NONNEG MANSLAUGHTER	01A	М											
		F											
MANSLAUGHTER BY NEGLIGENCE	01B	М											
		F											
RAPE BY FORCE	02	М	1		1	3		1	6	3	1	2	
		F			1				1			1	
ROBBERY	03	М			8	8	3	14	33	12	10	7	4
		F				3	3	2	8	5	2	1	
AGGRAVATED ASSAULT	04	М	2	11	17	18	26	31	105	64	13	24	4
		F	3	5	7	10	4	15	44	21	9	10	4
BURGLARY	05	М	2	15	28	25	14	35	119	69	6	42	2
		F	1	2	4	3	3	9	22	21		1	
LARCENY	06	М	8	40	144	95	116	120	523	339	67	86	31
		F	5	33	98	60	68	85	349	214	49	65	21
MOTOR VEHICLE THEFT	07	М		3	9	11	17	9	49	23	6	19	1
		F			4		5	1	10	5		5	
OTHER ASSAULTS	08	М	12	24	78	44	58	60	276	131	39	91	15
		F	7	9	43	36	45	46	186	82	28	70	6
ARSON	09	М		4	5	1		2	12	4	3	5	
		F		3	5				8	2	2	4	
FORGERY	10	М			1		1	1	3	1	1	1	
		F					1	2	3	2		1	
FRAUD	11	М					3	1	4	2	2		
		F			2	1	1	2	6	4		1	1
EMBEZZLEMENT	12	М					1	1	2	2			
		F						2	2	1	1		
STOLEN PROPERTY	13	М											
		F						1	1			1	
VANDALISM	14	М	1	10	34	17	19	16	97	46	10	38	3
		F		7	9	2	9	10	37	26	3	6	2
WEAPONS	15	М		1	6	9	2	7	25	15	1	2	7
		F			1			2	3	2			1
PROSTITUTION	16	М											
		F			1		1	1	3	1		2	

					AC	3E					RA	CE	
CLASSIFICATIONS OF OFFENSES	UCR	SEX	Under 10	10-12	13-14	15	16	17	тот	WHT	BLK	IND	ASN
SEX OFFENSES	17	М	2	3	16	5	6	9	41	18	7	14	2
		F	1	3				1	5	1		4	
DRUG/SALE/MAN	180	М			4	3	5	5	17	12	1	4	
		F											
NARCOTICS	180a	М			1	1	1	1	4	3	1		
		F											
MARIJUANA	180b	М			2	2	3	3	10	6		4	
		F											
SYNTHETIC NARC	180c	М						1	1	1			
		F											
OTHER/NON-NARC	180d	М			1		1		2	2			
		F											
DRUG/POSSESSION	185	М		9	41	46	78	61	235	165	23	39	8
		F		3	12	16	16	21	68	47	3	18	
NARCOTICS	185e	М		1	1	2	1	5	10	3	4	3	
		F					2	1	3	3			
MARIJUANA	185f	М		8	38	42	71	55	214	158	18	30	8
		F		3	12	13	13	20	61	40	3	18	
SYNTHETIC NARC	185g	М				2	5	1	8	3	1	4	
		F				2	1		3	3			
OTHER/NON-NARC	185h	М			2		1		3	1		2	
		F				1			1	1			
GAMBLING	19	М											
		F											
BOOKMAKING	19a	М											
		F											
NUMBERS	19b	М											
		F											
OTHER GAMBLING	19c	М											
		F											
FAMILY/CHILD	20	М	2	1		1		1	5			5	
		F	2	1	2			1	6		2	4	
DRIVING INFLUENCE	21	М			2	2	9	24	37	25	2	8	2
		F				1	4	20	25	17		8	

					AG	ŝΕ					RA	CE	
CLASSIFICATIONS OF OFFENSES	UCR	SEX	Under 10	10-12	13-14	15	16	17	тот	WHT	BLK	IND	ASN
LIQUOR LAWS	22	M			14	43	76	121	254	148	13	80	13
		F		1	31	55	82	118	287	125	9	144	9
DRUNKENNESS	23	M				1	3	2	6			6	
		F			2	3	1	4	10	1		9	
DISORDERLY CONDUCT	24	М		2	9	4	11	16	42	23	8	6	5
		F			3	6	5	3	17	10	5	1	1
VAGRANCY	25	М				1	1	3	5	4		1	
		F											
ALL OTHER	26	М	9	13	42	70	118	194	446	265	50	115	16
		F	4	6	19	28	55	119	231	116	28	72	15
SUSPICION	27	М						1	1				1
		F											
CURFEW	28	М		1	4	7	3	3	18	4		14	
		F				2	1		3			3	
RUN-AWAYS	29	М			8	6	11	11	36	16		20	
		F	1	1	15	12	9	5	43	16		27	
TOTAL BY SEX		М	39	137	471	420	581	749	2397	1391	263	629	114
		F	24	74	259	238	313	470	1378	719	141	458	60
GRAND TOTAL			63	211	730	658	894	1219	3775	2110	404	1087	174

#### ARSON OFFENSES KNOWN TO LAW ENFORCEMENT

1	2	3	4	5	6	7	8
Property Classification	Offenses Reported or Known to Police (Include Unfounded and attempts)	Unfounded, i.e. False or Baseless Complaints	Number of Actual Offenses (Column 2 Minus Column 3) (Include Attempts)	Total Offenses Cleared by Arrest or Exceptional Means (Include Column 6)	Number of Clearances Involving Only Persons Under 18 Years of Age	Offenses Where Structures Uninhabited, Abandoned, or not Normally in Use	Estimated Value of Property Damage
STRUCTURAL							
A. Single Occupancy Residential: Houses, Townhouses, Duplexes, etc.	40		40	8		9	\$466,265
B. Other Residential: Apartments, Tenements, Flats, Hotels, Motels, Inns, Dormitories, Boarding Houses, etc.	14		14	5	1	2	\$44,276
C. Storage: Barns, Garages, Warehouses, etc.	1		1				
D. Industrial/Manufacturing:							
E. Other Commercial: Stores, Restaurants, Offices, etc.	6		6	1		4	\$3,252
F. Community/Public: Churches, Jails, Schools, Colleges, Hosptials, etc.	18		18	5	5	2	\$12,931
G. All Other Structure: Out Buildings, Monuments, Buildings Under Constructions, etc.	12		12	2	1	10	\$246,770
TOTAL	91		91	21	7	27	\$773,494
MOBILE							
H. Motor Vehicles: Automoblies, Trucks, Buses, Motorcycles, etc. UCR Definition	48		48	4		33	\$275,026
I. Other Mobile Property: Trailers, Recreational Vehicles, Airplanes, Boats, etc.	3		3			3	\$21,100
TOTAL	51		51	4		36	\$296,126
OTHER							
J. TOTAL OTHER Crops, Timber, Fences, Signs, etc.	36		36	6	3	31	\$44,753
TOTAL	36		36	6	3	31	\$44,753
GRAND TOTAL	178		178	31	10	94	\$1,114,373

#### LAW ENFORCEMENT OFFICERS KILLED OR ASSAULTED

Type of Weapon

Type of Assignment

		,	pc or v	veapon				Турс	7 7 100 lg	iiiiioiii			
	Total		Knife or	Other	Hands, fists,	Two-	One-o		Detec special	tive or assgn.	Oti	her	Officer
	assaults by weapon	Firearm	other cutting instru- ment	danger -ous weapon	feet, etc.	officer vehicle	Alone	Asst	Alone	Ast	Alone	Asst	assaults cleared
Type of Activity	А	В	С	D	Е	F	G	Н	I	J	K	L	М
Responding to disturbance calls (family quarrels, person with firearm, etc.	200	10	5	10	175	12	30	151				7	196
2. Burglaries in progress or pursuing burglary suspects	5	4			1			5					5
3. Robberies in progress or pursuing robbery suspects	2				2		1	1					2
4. Attempting other arrests	45	1	1	6	37		11	32				2	44
5. Civil disorder (riot, mass disobedience, etc.)													
6. Handling, transporting, custody of prisoners	51				51		9	40				2	50
7. Investigating suspicious persons or circumstances	16	2		1	13		7	9					16
8. Ambush – no warning	1	1					1						
9. Mentally deranged	5	1	1		3		3	2					5
10. Traffic pursuits and stops	34	7		17	10	1	3	30					34
11. All other	27	1			26		7	17			2	1	26
12. TOTAL (1-11)	386	27	7	34	318	13	72	287			2	12	378
13. Number with person injury	54	2	2	2	48								
14. Number without personal injury	332	24	6	32	270								
		•				,							
15. TIME OF ASSAULTS	12 AM	2 AM	4 AM	6 AM	8 AM	10 AM	NOON	2 PM	4 PM	6 PM	8 PM	10 PM	UNK

15. TIME OF ASSAULTS	12 AM	2 AM	4 AM	6 AM	8 AM	10 AM	NOON	2 PM	4 PM	6 PM	8 PM	10 PM	UNK
	63	64	34	11	15	11	18	17	24	38	29	62	

THIS PAGE INTENTIONALLY LEFT BLANK

#### OFFENSES KNOWN TO LAW ENFORCEMENT

(1)	(2)	(3)	(4)	(5)	(6)
Classification of Offense	Offenses Reported	Unfounded Offenses	Actual Offenses	Offenses Cleared	Juveniles Only
CRIMINAL HOMICIDE					
MURDER/NONNEG MANSLAUGHTER	18	2	16	12	
MANSLAUGHTER BY NEGLIGENCE	3		3	3	
TOTAL	21	2	19	15	
FORCIBLE RAPE					
RAPE BY FORCE	59	3	56	10	2
ATTEMPTED FORCIBLE RAPE	5		5	1	
TOTAL	64	3	61	11	2
ROBBERY					
FIREARM	16		16	7	
KNIFE/CUTTING INSTRUMENT	2		2	2	
OTHER DANGEROUS WEAPON	3		3	1	
STRONG-ARM (HANDS, FISTS)	19		19	11	1
TOTAL	40		40	21	1
ASSAULT					
FIREARM	248	1	247	181	2
KNIFE OR CUTTING INSTRUMENT	287	1	286	193	7
OTHER DANGEROUS WEAPON	142		142	99	3
HANDS, FIST, FEET, AGGRAVATED	205	2	203	152	3
OTHER ASSAULTS - SIMPLE	2036	59	1977	1314	54
TOTAL	2918	63	2855	1939	69
BURGLARY					
FORCIBLE ENTRY	675	11	664	74	6
UNLAWFUL ENTRY - NO FORCE	377	13	364	33	6
ATTEMPTED FORCIBLE ENTRY	28		28	1	
TOTAL	1080	24	1056	108	12
LARCENY-THEFT					
THEFT (EX MOTOR VEHICLE)	2065	90	1975	128	13
TOTAL	2065	90	1975	128	13
MOTOR VEHICLE THEFT					
AUTOS	275	36	239	34	4
TRUCKS AND BUSES	28	2	26	4	
OTHER VEHICLES	65		65	12	1
TOTAL	368	38	330	50	5
GRAND TOTAL	6556	220	6336	2272	102

#### PROPERTY STOLEN BY CLASSIFICATION

CLASSIFICATION OF OFFENSES	NUMBER OFFE		VALUE OF F	
MURDER/NONNEG MANSLAUGHTER	16			
FORCIBLE RAPE	61			
ROBBERY				
HIGHWAY (STREET, ALLEYS, ETC.)	6		\$ 1,126	
COMMERCIAL HOUSE	1		\$ 800	
GAS OR SERVICE STATION	5		\$ 22	
CONVENIENCE STORE	5		\$ 2,069	
RESIDENCE	17		\$ 70,691	
BANK				
MISCELLANEOUS	6		\$ 5,121	
TOTAL ROBBERY	40		\$ 79,829	
BURGLARY				
RESIDENCE (DWELLING)				
NIGHT (6PM-6AM)	141		\$ 246,693	
DAY (6AM-6PM)	213		\$ 228,758	
UNKNOWN	377		\$ 656,141	
NON-RESIDENCE (STORE ETC.)				
NIGHT (6PM-6AM)	143		\$ 91,742	
DAY (6AM-6PM)	182		\$ 90,190	
UNKNOWN				
TOTAL BURGLARY	1056		\$ 1,313,524	
LARCENY-THEFT				
\$200 AND OVER	514		\$ 1,262,744	
\$50 TO \$200	143		\$ 15,595	
UNDER \$50	1318		\$ 2,112	
TOTAL	1975		\$ 1,280,451	
6X. NATURE OF LARCENIES UNDER ITEM 6				
POCKET-PICKING		2		
PURSE-SNATCHING		1		
SHOPLIFTING		61		\$ 3,851
FROM MOTOR VEHICLE		468		\$ 136,602
MOTOR VEHICLE PARTS & ACCESSORIES		14		\$ 1,085
BICYCLES		36		\$ 3,916
FROM BUILDING(EX C&H)		686		\$ 345,083
FROM COIN-OP MACHINES		7		\$ 550
ALL OTHER		700		\$ 789,364
TOTAL LARCENY		1975		\$ 1,280,451
MOTOR VEHICLE THEFT	330		\$ 1,105,702	
STOLEN & RECOVERED LOCALLY	105		\$ 562,498	
STOLEN LOCALLY & RECOVERED OTHER	10		\$ 92,100	
TOTAL STOLEN OTHER & RECOVERED LOCAL	115		\$ 654,598	
STOLEN IN OTHER JURIS & RECOVERED LOCALLY	10		\$ 71,400	
TOTAL MOTOR VEHICLE THEFT	330		\$ 1,105,702	
GRAND TOTAL	3478		\$ 3,779,506	

#### PROPERTY BY TYPE AND VALUE

Type of Property	Monetary Value of Property	Stolen in Your Jurisdiction
(1)	STOLEN (2)	RECOVERED (3)
CURRENCY, NOTES, ETC.	\$ 671,571	\$ 13,050
JEWELRY & PRECIOUS METALS	\$ 298,045	\$ 23,304
CLOTHING AND FURS	\$ 26,298	\$ 390
LOCALLY STOLEN MOTOR VEHICLE	\$ 1,387,706	\$ 1,049,650
OFFICE EQUIPMENT	\$ 14,568	\$ 850
TV, RADIOS, CAMERAS, ETC.	\$ 265,288	\$ 19,459
FIREARMS	\$ 143,418	\$ 51,376
HOUSEHOLD GOODS	\$ 52,542	\$ 100
CONSUMABLE GOODS	\$ 42,816	\$ 10,623
LIVESTOCK	\$ 1,025	\$ 10
MISCELLANEOUS	\$ 876,229	\$ 71,713
GRAND TOTAL	\$ 3,779,506	\$ 1,240,525

# AGE, SEX AND RACE OF PERSONS ARRESTED 18 Years of age and over

									10 TCal	AGE		CI									RA	CE	
CLASSIFICATIONS OF OFFENSES	UCR	SEX	18	19	20	21	22	23	24	25 29	30 34	35 39	40 44	45 49	50 54	55 59	60 64	65 OV	тот	WHT	BLK	IND	ASN
MURDER/NONNEG MANSLAUGHTER	01A	М				1			1	1	2		1	2					8	5		3	
		F								1									1			1	
MANSLAUGHTER BY NEGLIGENCE	01B	М															1		1	1			
		F																					
RAPE BY FORCE	02	М				1			1	1		2		1	2				8	4		4	
		F																					
ROBBERY	03	М	3	3	1		2	2	1	5	1	1	2	4					25	14	5	5	1
		F								1	2			1					4	4			
AGGRAVATED ASSAULT	04	М	10	10	17	16	16	11	12	66	52	31	40	27	21	8	5	3	345	161	10	172	2
		F	1	1	2	4	2	2	2	9	12	7	9	4	2	1	1		59	32	1	25	1
BURGLARY	05	М	7	12	10	4	6	4	4	14	3	2	5	1	3		1		76	49	1	25	1
		F	3	2	1					2	2	4	2						16	11		5	
LARCENY	06	М	6	12	8	3	7	5	3	14	4	7	2	14	6	1	2	1	95	73		22	
		F	2	2	4	3	2	2	2	4	2	2	5	2	2	1	1		36	22	1	13	
MOTOR VEHICLE THEFT	07	М	3	3	4	3	2	1		11	4	4	4	1	2	1			43	19	2	22	
		F	3			1				1	1		1						7	4		3	
OTHER ASSAULTS	08	М	20	28	35	26	44	36	41	169	136	88	93	81	59	28	24	9	917	439	25	444	9
		F	8	12	18	14	11	16	15	44	38	26	22	18	19	6	3		270	126	4	138	2
ARSON	09	M			1						1				1				3	1		2	
FORGERY	10	F		4	4							,								_			
FORGERY	10	M F		1	1				4	2	4	1			1				6	5		1	
FRAUD	11	М	1	1	6	2	2	1	1	9	6	6	7	7	1	2	2		4 54	3 49	1	3	1
ITRAOD	''	F	'	1	Ü	1	2	1	1	4	1	2	,	,	'	2	1		12	9	1	1	1
EMBEZZLEMENT	12	M		·		·		'	'	7	'						'		12	, , , , , , , , , , , , , , , , , , ,	<u>'</u>	·	•
		F													1				1			1	
STOLEN	13	М		1	1					3	1		3		1				10	8	1	1	
PROPERTY		F																					
VANDALISM	14	М	3	4	8	9	7	3	2	17	13	9	2	7	7	1	2	1	95	59	3	33	
		F		3	1	1	2	1	4	7	10	5	2	5	3		1		45	31	2	12	
WEAPONS	15	М	6	4	7	4	6	9	5	30	20	7	14	6	14	8	4	1	145	115	4	23	3
		F		1			1		1	5	1	1	3	3					16	12		4	
PROSTITUTION	16	М				1						1					2		4	3			1
		F																					
	<u> </u>	<u> </u>		<u> </u>	<u> </u>	L	L	L	L	<b>I</b>				<b>I</b>	<b>I</b>			<u> </u>		<b>I</b>	L	L	

#### AGE, SEX AND RACE OF PERSONS ARRESTED 18 Years of age and over

									18 Yeaı		e and ov	/er											
										AGE												CE	
CLASSIFICATIONS OF OFFENSES	UCR	SEX	18	19	20	21	22	23	24	25 29	30 34	35 39	40 44	45 49	50 54	55 59	60 64	65 OV	тот	WHT	BLK	IND	ASN
SEX OFFENSES	17	М	1	5	1		1	2	2	6	2	2	1	2	10	1	1	3	40	12		28	
		F		1															1			1	
DRUG/SALE/MAN	180	М	2	7	4	4	3	3	4	16	25	11	14	9	9	7			118	78	6	31	3
		F		4	2	2		1	2	12	7	2	7		3			1	43	33		10	
NARCOTICS	180a	М		2	1	1	1	1	1	1	7	7	4	3		6			35	27	5	3	
		F		3		1			1	1	5				2				13	10		3	
MARIJUANA	180b	М	1	4	1	3	1	2	3	10	13	2	7	6	6	1			60	32		27	1
		F		1	2			1		5	1	1	4		1			1	17	11		6	
SYNTHETIC NARC	180c	М		1			1			5	1								8	6		1	1
		F							1	3			1						5	4		1	
OTHER/NON- NARC	180d	М	1		2						4	2	3		3				15	13	1		1
		F				1				3	1	1	2						8	8			
DRUG/POSSESSIO N	185	М	20	24	19	22	25	13	17	61	22	16	17	20	14	18	7	1	316	250	12	51	3
		F	4	12	3	8	5	6	4	18	9	9	4	5	9	3	1	1	101	79		22	
NARCOTICS	185e	М	1	1	2				1	8	3	1	1	1		2	1		22	19	2	1	
		F		1		1			2	2	2	1			1				10	10			
MARIJUANA	185f	М	19	20	17	22	22	12	15	48	16	14	15	18	11	15	6	1	271	210	10	48	3
		F	4	10	3	7	4	5	2	12	4	7	3	4	8	2	1	1	77	58		19	
SYNTHETIC NARC	185g	М		1			1			1			1	1					5	5			
		F					1				1								2	2			
OTHER/NON- NARC	185h	М		2			2	1	1	4	3	1			3	1			18	16		2	
		F		1				1		4	2	1	1	1		1			12	9		3	
GAMBLING	19	М																					
		F																					
BOOKMAKING	19a	М																					
		F																					
NUMBERS	19b	М																					
		F																					
OTHER GAMBLING	19c	М																					
S		F																					
FAMILY/CHILD	20	М			1				1	7	3	7	3	5	2	2			31	18		13	
		F		2		2			2	7	7	6	4	2					32	19		13	
DRIVING	21	М	17	19	22	37	47	50	44	137	119	90	104	125	82	55	25	18	991	810	23	149	9
INFLUENCE	1																						

#### AGENCY: ALASKA STATE TROOPERS Calendar Year: 2010

#### AGE, SEX AND RACE OF PERSONS ARRESTED 18 Years of age and over

									18 Yea	rs of age		/er											
										AGE											RA	CE	
CLASSIFICATIONS OF OFFENSES	UCR	SEX	18	19	20	21	22	23	24	25 29	30 34	35 39	40 44	45 49	50 54	55 59	60 64	65 OV	тот	WHT	BLK	IND	ASN
LIQUOR LAWS	22	М	10	14	26	6	3	4	6	9	14	14	7	8	5	2			128	43	3	77	5
		F		6	9	1	1		3	2	3	5	1	1	1		1		34	7		27	
DRUNKENNESS	23	М							1					1	1				3	1		2	
		F																					
DISORDERLY CONDUCT	24	М	7	6	4	7	8	6	4	17	12	12	12	9	8	5	2		119	79	2	38	
		F	1	1	1	2		2	2	6	6	2	5	3	2	2			35	12		23	
VAGRANCY	25	М																					
		F																					
ALL OTHER	26	М	87	90	101	80	99	96	89	388	256	174	170	153	120	73	39	31	2046	1505	102	416	23
		F	38	42	57	38	31	27	28	123	82	76	57	47	41	15	12	9	723	503	22	193	5
SUSPICION	27	М																					
		F																					
CURFEW	28	М																					
		F																					
TOTAL BY SEX		М	203	244	277	226	278	246	239	983	696	485	501	483	369	212	117	68	5627	3801	200	1565	61
		F	65	97	106	92	65	74	80	300	222	184	172	139	117	39	23	15	1790	1154	38	584	14
GRAND TOTAL			268	341	383	318	343	320	319	1283	918	669	673	622	486	251	140	83	7417	4955	238	2149	75

		unae	er 18 Ye	ars or a	ge								
					AG	BE .					RA	CE	
CLASSIFICATIONS OF OFFENSES	UCR	SEX	Under 10	10-12	13-14	15	16	17	тот	WHT	BLK	IND	ASN
MURDER/NONNEG MANSLAUGHTER	01A	М											
		F											
MANSLAUGHTER BY NEGLIGENCE	01B	М											
		F											
RAPE BY FORCE	02	М				1			1			1	
DODDEDV	02	F M						1	4			1	
ROBBERY	03	F						1	1			1	
AGGRAVATED ASSAULT	04	M		1	1	2	5	3	12	6		6	
		F			2	1	2	2	7	4	1	2	
BURGLARY	05	М		4	14	15	9	14	56	36		20	
		F			3	3	1	7	14	13		1	
LARCENY	06	М			4	4	2	5	15	12	1	2	
		F				1	3		4	4			
MOTOR VEHICLE THEFT	07	М			2	3	3	2	10	5		5	
		F			1				1			1	
OTHER ASSAULTS	08	М		1	12	5	14	15	47	35		12	
		F		3	6	5	7	13	34	20		14	
ARSON	09	М											
		F											
FORGERY	10	М											
		F											
FRAUD	11	М					1		1	1			
		F											
EMBEZZLEMENT	12	М											
		F											
STOLEN PROPERTY	13	М											
		F											
VANDALISM	14	М		3	3	2	1	1	10	7	3		
		F		1				1	2	1		1	
WEAPONS	15	М											
		F											
PROSTITUTION	16	М											
		F											

		unde	er 18 Ye	ars or a		GE .					RA	CE	
CLASSIFICATIONS OF OFFENSES	UCR	SEX	Under 10	10-12	13-14	15	16	17	тот	WHT	BLK	IND	ASN
SEX OFFENSES	17	М	1	1	4		1	1	8	3		5	
		F											
DRUG/SALE/MAN	180	М				1	1	1	3	2		1	
		F											
NARCOTICS	180a	М											
		F											
MARIJUANA	180b	М				1	1	1	3	2		1	
		F											
SYNTHETIC NARC	180c	М											
		F											
OTHER/NON-NARC	180d	М											
		F											
DRUG/POSSESSION	185	М			2	1	10	11	24	20		4	
		F				1	3	4	8	7		1	
NARCOTICS	185e	М											
		F					1		1	1			
MARIJUANA	185f	М			2	1	10	11	24	20		4	
		F				1	2	4	7	6		1	
SYNTHETIC NARC	185g	М											
		F											
OTHER/NON-NARC	185h	М											
		F											
GAMBLING	19	М											
		F											
BOOKMAKING	19a	М											
		F											
NUMBERS	19b	М											
		F											
OTHER GAMBLING	19c	М											
		F											
FAMILY/CHILD	20	М											
		F											
DRIVING INFLUENCE	21	М					2	7	9	7	1	1	
		F						1	1	1			
				-			-			-		-	

				.013 01 0	AG	BE .					RA	CE	
CLASSIFICATIONS OF OFFENSES	UCR	SEX	Under 10	10-12	13-14	15	16	17	тот	WHT	BLK	IND	ASN
LIQUOR LAWS	22	М					2	4	6	3		3	
		F			1	1	4	3	9	3		6	
DRUNKENNESS	23	М											
		F											
DISORDERLY CONDUCT	24	М				1	1	3	5	4		1	
		F						1	1	1			
VAGRANCY	25	М											
		F											
ALL OTHER	26	М		1	5	12	35	43	96	74	4	17	1
		F			2	7	17	30	56	42	5	8	1
SUSPICION	27	М											
		F											
CURFEW	28	М											
		F											
RUN-AWAYS	29	М											
		F											
TOTAL BY SEX		М	1	11	47	47	87	111	304	215	9	79	1
		F		4	15	19	37	62	137	96	6	34	1
GRAND TOTAL			1	15	62	66	124	173	441	311	15	113	2

#### ARSON OFFENSES KNOWN TO LAW ENFORCEMENT

1	2	3	4	5	6	7	8
Property Classification	Offenses Reported or Known to Police (Include Unfounded and attempts)	Unfounded, i.e. False or Baseless Complaints	Number of Actual Offenses (Column 2 Minus Column 3) (Include Attempts)	Total Offenses Cleared by Arrest or Exceptional Means (Include Column 6)	Number of Clearances Involving Only Persons Under 18 Years of Age	Offenses Where Structures Uninhabited, Abandoned, or not Normally in Use	Estimated Value of Property Damage
STRUCTURAL							
A. Single Occupancy Residential: Houses, Townhouses, Duplexes, etc.	27		27	7		4	\$434,828
B. Other Residential: Apartments, Tenements, Flats, Hotels, Motels, Inns, Dormitories, Boarding Houses, etc.	1		1				
C. Storage: Barns, Garages, Warehouses, etc.							
D. Industrial/Manufacturing:							
E. Other Commercial: Stores, Restaurants, Offices, etc.							
F. Community/Public: Churches, Jails, Schools, Colleges, Hosptials, etc.	2		2				
G. All Other Structure: Out Buildings, Monuments, Buildings Under Constructions, etc.	1		1			1	\$20,000
TOTAL	31		31	7		5	\$454,828
MOBILE							
H. Motor Vehicles: Automoblies, Trucks, Buses, Motorcycles, etc. UCR Definition	13		13			9	\$74,001
Other Mobile Property:     Trailers, Recreational Vehicles,     Airplanes, Boats, etc.							
TOTAL	13		13			9	\$74,001
OTHER							
J. TOTAL OTHER Crops, Timber, Fences, Signs, etc.	5		5			1	\$1
TOTAL	5		5			1	\$1
GRAND TOTAL	49		49	7		15	\$528,830

#### Calendar Year: 2010

#### LAW ENFORCEMENT OFFICERS KILLED OR ASSAULTED

		Ту	pe of V	Veapon	ı			Туре	of Assig	nment			
	Total		Knife or	Other	Hands, fists,	Two-	One-o			tive or assgn.	Otl	her	Officer
	assaults by weapon	Firearm	other cutting instru- ment	danger -ous weapon	feet, etc.	officer vehicle	Alone	Asst	Alone	Ast	Alone	Asst	assaults cleared
Type of Activity	А	В	С	D	Е	F	G	Н	I	J	K	L	M
Responding to disturbance calls (family quarrels, person with firearm, etc.	11	2			9	2		5				4	11
2. Burglaries in progress or pursuing burglary suspects													
3. Robberies in progress or pursuing robbery suspects													
4. Attempting other arrests	2				2		1	1					2
5. Civil disorder (riot, mass disobedience, etc.)													
6. Handling, transporting, custody of prisoners													
7. Investigating suspicious persons or circumstances	2	1			1		2						2
8. Ambush – no warning													
9. Mentally deranged	1	1					1						1
10. Traffic pursuits and stops	8	5		3			1	7					8
11. All other	2				2			1			1		2
12. TOTAL (1-11)	26	9		3	14	2	5	14			1	4	26
13. Number with person injury	2			1	1								
14. Number without personal injury	24	9		2	13								
						•							
15. TIME OF ASSAULTS	12 AM	2 AM	4 AM	6 AM	8 AM	10 AM	NOON	2 PM	4 PM	6 PM	8 PM	10 PM	UNK

15. TIME OF ASSAULTS	12 AM	2 AM	4 AM	6 AM	8 AM	10 AM	NOON	2 PM	4 PM	6 PM	8 PM	10 PM	UNK
	2	3	1				2		2		2	14	

THIS PAGE INTENTIONALLY LEFT BLANK

#### OFFENSES KNOWN TO LAW ENFORCEMENT

(1)	(2)	(3)	(4)	(5)	(6)
Classification of Offense	Offenses Reported	Unfounded Offenses	Actual Offenses	Offenses Cleared	Juveniles Only
CRIMINAL HOMICIDE					
MURDER/NONNEG MANSLAUGHTER					
MANSLAUGHTER BY NEGLIGENCE					
TOTAL					
FORCIBLE RAPE					
RAPE BY FORCE					
ATTEMPTED FORCIBLE RAPE					
TOTAL					
ROBBERY					
FIREARM					
KNIFE/CUTTING INSTRUMENT					
OTHER DANGEROUS WEAPON					
STRONG-ARM (HANDS, FISTS)					
TOTAL					
ASSAULT					
FIREARM					
KNIFE OR CUTTING INSTRUMENT					
OTHER DANGEROUS WEAPON					
HANDS, FIST, FEET, AGGRAVATED					
OTHER ASSAULTS - SIMPLE					
TOTAL					
BURGLARY					
FORCIBLE ENTRY					
UNLAWFUL ENTRY - NO FORCE					
ATTEMPTED FORCIBLE ENTRY					
TOTAL					
LARCENY-THEFT					
THEFT (EX MOTOR VEHICLE)					
TOTAL					
MOTOR VEHICLE THEFT					
AUTOS					
TRUCKS AND BUSES					
OTHER VEHICLES					
TOTAL					
GRAND TOTAL					

# AGENCY: ALCOHOL BEVERAGE CONTROL BOARD PROPERTY STOLEN BY CLASSIFICATION

CLASSIFICATION OF OFFENSES	NUMBER ACTUAL OFFENSES	VALUE OF PROPERTY STOLEN
MURDER/NONNEG MANSLAUGHTER		
FORCIBLE RAPE		
ROBBERY		
HIGHWAY (STREET, ALLEYS, ETC.)		
COMMERCIAL HOUSE		
GAS OR SERVICE STATION		
CONVENIENCE STORE		
RESIDENCE		
BANK		
MISCELLANEOUS		
TOTAL ROBBERY		
BURGLARY		
RESIDENCE (DWELLING)		
NIGHT (6PM-6AM)		
DAY (6AM-6PM)		
UNKNOWN		
NON-RESIDENCE (STORE ETC.)		
NIGHT (6PM-6AM)		
DAY (6AM-6PM)		
UNKNOWN		
TOTAL BURGLARY		
LARCENY-THEFT		
\$200 AND OVER		
\$50 TO \$200		
UNDER \$50		
TOTAL		
6X. NATURE OF LARCENIES UNDER ITEM 6		
POCKET-PICKING		
PURSE-SNATCHING		
SHOPLIFTING		
FROM MOTOR VEHICLE		
MOTOR VEHICLE PARTS & ACCESSORIES		
BICYCLES		
FROM BUILDING(EX C&H)		
FROM COIN-OP MACHINES		
ALL OTHER		
TOTAL LARCENY		
MOTOR VEHICLE THEFT	+	
STOLEN & RECOVERED LOCALLY		
STOLEN LOCALLY & RECOVERED OTHER		
TOTAL STOLEN OTHER & RECOVERED LOCAL	+	+ +
STOLEN IN OTHER JURIS & RECOVERED LOCALLY	<u> </u>	
TOTAL MOTOR VEHICLE THEFT		
GRAND TOTAL		
ONARD TOTAL		

#### PROPERTY BY TYPE AND VALUE

Type of Property	Monetary Value of Property	Stolen in Your Jurisdiction
(1)	STOLEN (2)	RECOVERED (3)
CURRENCY, NOTES, ETC.		
JEWELRY & PRECIOUS METALS		
CLOTHING AND FURS		
LOCALLY STOLEN MOTOR VEHICLE		
OFFICE EQUIPMENT		
TV, RADIOS, CAMERAS, ETC.		
FIREARMS		
HOUSEHOLD GOODS		
CONSUMABLE GOODS		
LIVESTOCK		
MISCELLANEOUS		
GRAND TOTAL		

# AGE, SEX AND RACE OF PERSONS ARRESTED 18 Years of age and over

									18 Year	s of age	e and ov	/er									RA	CE	
CLASSIFICATIONS OF OFFENSES	UCR	SEX	18	19	20	21	22	23	24	25 29	30 34	35 39	40 44	45 49	50 54	55 59	60 64	65 OV	тот	WHT	BLK	IND	ASN
MURDER/NONNEG MANSLAUGHTER	01A	М								2.5	34	33	77	73	34	33	04	OV.					
MANGLAGGITER		F																					
MANSLAUGHTER BY NEGLIGENCE	01B	М																					
DI NECEIOENCE		F																					
RAPE BY FORCE	02	М																					
		F																					
ROBBERY	03	М																					
		F																					
AGGRAVATED ASSAULT	04	М																					
		F																					
BURGLARY	05	М																					
		F																					
LARCENY	06	М																					
		F																					
MOTOR VEHICLE THEFT	07	М																					
		F																					
OTHER ASSAULTS	08	М																					
		F																					
ARSON	09	М																					
		F																					
FORGERY	10	М																					
		F																					
FRAUD	11	М																					
EMBEZZLEMENT	12	F M																					
EMBEZZLEMENT	12	F																					
STOLEN	13	М																					
PROPERTY		F																					
VANDALISM	14	М																					
VAINDALIOIVI	'*	F																					
WEAPONS	15	М																					
		F																					
PROSTITUTION	16	М																					
	"	F																					
		<u> </u>							<u> </u>														<u> </u>

### AGE, SEX AND RACE OF PERSONS ARRESTED 18 Years of age and over

									18 Yea	rs of age		/er									RA	CE	
01.4001510.4510.10		05V	40	1 40	l		l	l	l 64				l 40	l 45		l	ا مم	Las		VACLET			401
CLASSIFICATIONS OF OFFENSES	UCR		18	19	20	21	22	23	24	25 29	30 34	35 39	40 44	45 49	50 54	55 59	60 64	65 OV	тот	WHT	BLK	IND	ASN
SEX OFFENSES	17	М																					
		F																					
DRUG/SALE/MAN	180	М																					
		F																					
NARCOTICS	180a	М																					
		F																					
MARIJUANA	180b	М																					
		F																					
SYNTHETIC NARC	180c	М																					
		F																					
OTHER/NON- NARC	180d	М																					
		F																					
DRUG/POSSESSIO	185	М																					
N		F																					
NARCOTICS	185e	М																					
		F																					
MARIJUANA	185f	М																					
		F																					
SYNTHETIC	185g	М																					
NARC		F																					
OTHER/NON-	185h	М																					
NARC		F																					
GAMBLING	19	М																					
		F																					
BOOKMAKING	19a	М																					
		F																					
NUMBERS	19b	М																					
		F																					
OTHER	19c	М																					
GAMBLING		F																					
FAMILY/CHILD	20	M																					
. / WILL I/OI IILD	20	F																					
DRIVING	21	М																					
INFLUENCE	41																						
		F																					

# AGE, SEX AND RACE OF PERSONS ARRESTED 18 Years of age and over

									10 TCai	s or age		r Ci											
										AGE											RA	CE	
CLASSIFICATIONS OF OFFENSES	UCR	SEX	18	19	20	21	22	23	24	25 29	30 34	35 39	40 44	45 49	50 54	55 59	60 64	65 OV	тот	WHT	BLK	IND	ASN
LIQUOR LAWS	22	М				1	1	4		9	6	7	5	5	5		2	1	46	39	2	2	3
		F				4	2	1	6	11	10	5	7	11	17	8	4	5	91	63	3	17	8
DRUNKENNESS	23	М																					
		F																					
DISORDERLY CONDUCT	24	М																					
		F																					
VAGRANCY	25	М																					
		F																					
ALL OTHER	26	М																					
		F											1						1				1
SUSPICION	27	М																					
		F																					
CURFEW	28	М																					
		F																					
TOTAL BY SEX		М				1	1	4		9	6	7	5	5	5		2	1	46	39	2	2	3
		F				4	2	1	6	11	10	5	8	11	17	8	4	5	92	63	3	17	9
GRAND TOTAL						5	3	5	6	20	16	12	13	16	22	8	6	6	138	102	5	19	12

F			unae	er 18 Ye	ars or a	AC	GE .					RA	CE	
F	CLASSIFICATIONS OF OFFENSES	UCR	SEX	Under 10	10-12	13-14	15	16	17	тот	WHT	BLK	IND	ASN
MANSLAUGHTER BY NEGLIGENCE  OIB  M  F  OID  RAPE BY FORCE  O2  M  F  O3  M  F  O4  ASGRAVATED ASSAULT  O4  M  F  O5  M  F  O6  M  F  O7  M  O7  M  O7  M  O7  M  O7  M  F  O7  M  O7  O7	MURDER/NONNEG MANSLAUGHTER	01A	М											
F			F											
RAPE BY FORCE  02	MANSLAUGHTER BY NEGLIGENCE	01B	М											
F			F											
ROBBERY  03	RAPE BY FORCE	02	М											
F			F											
AGGRAVATED ASSAULT  04	ROBBERY	03	М											
BURGLARY  05			F											
BURGLARY  05  M  F  06  M  F  07  M  MOTOR VEHICLE THEFT  07  M  F  08  M  F  09  M  F  00  F	AGGRAVATED ASSAULT	04	М											
F			F											
ARSON 09 M	BURGLARY	05	М											
F			F											
MOTOR VEHICLE THEFT  07  M  F  07  M  F  07  M  F  08  M  F  ARSON  09  M  F  07  M  09  M  07  08  M  08  M  08  09  M  08  09  08  08  08  08  08  08  08  08	LARCENY	06	М											
F			F											
OTHER ASSAULTS  08	MOTOR VEHICLE THEFT	07	М											
F			F											
ARSON 09 M	OTHER ASSAULTS	08	М											
FORGERY  10 M F F F F F F F F F F F F F F F F F F F			F											
FORGERY  10  M  F  F  11  M  F  11  M  F  12  M  F  13  M  F  STOLEN PROPERTY  13  M  F  VANDALISM  14  M  F  WEAPONS  15  M  F  PROSTITUTION  16  M  M  M  M  M  M  M  M  M  M  M  M  M	ARSON	09	М											
FRAUD  11			F											
FRAUD  11	FORGERY	10	М											
F			F											
EMBEZZLEMENT  12  M  F  STOLEN PROPERTY  13  M  F  VANDALISM  14  M  F  WEAPONS  15  M  F  PROSTITUTION  16  M  M  M  M  M  M  M  M  M  M  M  M  M	FRAUD	11	М											
F			F											
STOLEN PROPERTY	EMBEZZLEMENT	12	М											
F			F											
VANDALISM         14         M         F         IIIIIIIIIIIIIIIIIIIIIIIIIIIIIIIIIIII	STOLEN PROPERTY	13	М											
F			F											
WEAPONS 15 M F PROSTITUTION 16 M	VANDALISM	14	М											
PROSTITUTION 16 M			F											
PROSTITUTION 16 M	WEAPONS	15	М											
			F											
	PROSTITUTION	16	М											
			F											

		unde	er 18 Ye	ais oi a	AC	25					DΛ	CE	
				<b>.</b>				<u> </u>					
CLASSIFICATIONS OF OFFENSES	UCR	SEX	Under 10	10-12	13-14	15	16	17	TOT	WHT	BLK	IND	ASN
SEX OFFENSES	17	М											
		F											
DRUG/SALE/MAN	180	М											
		F											
NARCOTICS	180a	М											
		F											
MARIJUANA	180b	М											
		F											
SYNTHETIC NARC	180c	М											
		F											
OTHER/NON-NARC	180d	М											
		F											
DRUG/POSSESSION	185	М											
		F											
NARCOTICS	185e	М											
		F											
MARIJUANA	185f	М											
		F											
SYNTHETIC NARC	185g	М											
		F											
OTHER/NON-NARC	185h	М											
		F											
GAMBLING	19	М											
		F											
BOOKMAKING	19a	М											
		F											
NUMBERS	19b	М											
		F											
OTHER GAMBLING	19c	М											
		F											
FAMILY/CHILD	20	M											
		F											
DRIVING INFLUENCE	21	M											
DIAVINO INI EDENOE	21	F											

					AG	SE.					RA	CE	
CLASSIFICATIONS OF OFFENSES	UCR	SEX	Under 10	10-12	13-14	15	16	17	тот	WHT	BLK	IND	ASN
LIQUOR LAWS	22	М											
		F											
DRUNKENNESS	23	М											
		F											
DISORDERLY CONDUCT	24	М											
		F											
VAGRANCY	25	М											
		F											
ALL OTHER	26	М											
		F											
SUSPICION	27	М											
		F											
CURFEW	28	М											
		F											
RUN-AWAYS	29	М											
		F											
TOTAL BY SEX		М											
		F											
GRAND TOTAL													

#### ARSON OFFENSES KNOWN TO LAW ENFORCEMENT

or Known to Police i.e. Actual Cleared Clearances Where Value or (Include Unfounded False or Offenses by Arrest or Involving Structures Property	1	2	3	4	5	6	7	8
A. Single Occupancy Residential: Houses, Townhouses, Duplexes, etc.  B. Other Residential: Apartments, Tenements, Flats, Hotels, Motels, Inns, Dormitories, Boarding Houses, etc.  C. Storage: Barns, Garages, Warehouses, etc.  D. Industrial/Manufacturing:  E. Other Commercial: Stores, Restaurants, Offices, etc.  F. Community/Public: Churches, Jails, Schools, Colleges, Hospitals, etc.  G. All Other Structure: Out Buildings, Monuments, Buildings Under Constructions, etc.  TOTAL  MOBILE  H. Motor Vehicles: Automobiles, Trucks, Buses, Motorcycles, etc. UCR Definition I. Other Mobile Property: Trailers, Recreational Vehicles, Airplanes, Boats, etc.  TOTAL  OTHER  J. TOTAL OTHER Crops, Timber, Fences, Signs, etc.	Property Classification	or Known to Police (Include Unfounded	i.e. False or Baseless	Actual Offenses (Column 2 Minus Column 3) (Include	Cleared by Arrest or Exceptional Means (Include	Clearances Involving Only Persons Under 18 Years of	Where Structures Uninhabited, Abandoned, or not Normally in	Estimated Value of Property Damage
Houses, Townhouses, Duplexes, etc.  B. Other Residential: Apartments, Tenements, Flats, Hotels, Motels, Inns, Dormitories, Boarding Houses, etc.  C. Storage: Barns, Garages, Warehouses, etc.  D. Industrial/Manufacturing:  E. Other Commercial: Stores, Restaurants, Offices, etc.  F. Community/Public: Churches, Jails, Schools, Colleges, Hospitals, etc.  G. All Other Structure: Out Buildings, Monuments, Buildings Under Constructions, etc.  TOTAL  MOBILE  H. Motor Vehicles: Automobiles, Trucks, Buses, Motorcycles, etc. UCR Definition  I. Other Mobile Property: Trailers, Recreational Vehicles, Airplanes, Boats, etc.  TOTAL  OTHER  J. TOTAL OTHER Crops, Timber, Fences, Signs, etc.	STRUCTURAL							
Apartments, Tenements, Flats, Hotels, Motels, Inns, Dormitories, Boarding Houses, etc.  C. Storage: Barns, Garages, Warehouses, etc.  D. Industrial/Manufacturing:  E. Other Commercial: Stores, Restaurants, Offices, etc.  F. Community/Public: Churches, Jails, Schools, Colleges, Hospitals, etc.  G. All Other Structure: Out Buildings, Monuments, Buildings Under Constructions, etc.  TOTAL  MOBILE  H. Motor Vehicles: Automoblies, Trucks, Buses, Motorcycles, etc. UCR Definition  I. Other Mobile Property: Trailers, Recreational Vehicles, Airplanes, Boats, etc.  TOTAL  OTHER  J. TOTAL OTHER Crops, Timber, Fences, Signs, etc.	A. Single Occupancy Residential: Houses, Townhouses, Duplexes, etc.							
Barns, Garages, Warehouses, etc.  D. Industrial/Manufacturing:  E. Other Commercial: Stores, Restaurants, Offices, etc.  F. Community/Public: Churches, Jails, Schools, Colleges, Hospitals, etc.  G. All Other Structure: Out Buildings, Monuments, Buildings Under Constructions, etc.  TOTAL  MOBILE  H. Motor Vehicles: Automobiles, Trucks, Buses, Motorcycles, etc. UCR Definition  I. Other Mobile Property: Trailers, Recreational Vehicles, Airplanes, Boats, etc.  TOTAL  OTHER  J. TOTAL OTHER Crops, Timber, Fences, Signs, etc.	Apartments, Tenements, Flats, Hotels, Motels, Inns, Dormitories,							
E. Other Commercial: Stores, Restaurants, Offices, etc.  F. Community/Public: Churches, Jails, Schools, Colleges, Hosptials, etc.  G. All Other Structure: Out Buildings, Monuments, Buildings Under Constructions, etc.  TOTAL  MOBILE  H. Motor Vehicles: Automoblies, Trucks, Buses, Motorcycles, etc. UCR Definition  I. Other Mobile Property: Trailers, Recreational Vehicles, Airplanes, Boats, etc.  TOTAL  OTHER  J. TOTAL OTHER Crops, Timber, Fences, Signs, etc.								
Stores, Restaurants, Offices, etc.  F. Community/Public: Churches, Jails, Schools, Colleges, Hospitals, etc.  G. All Other Structure: Out Buildings, Monuments, Buildings Under Constructions, etc.  TOTAL  MOBILE  H. Motor Vehicles: Automobiles, Trucks, Buses, Motorcycles, etc. UCR Definition  I. Other Mobile Property: Trailers, Recreational Vehicles, Airplanes, Boats, etc.  TOTAL  OTHER  J. TOTAL OTHER Crops, Timber, Fences, Signs, etc.	D. Industrial/Manufacturing:							
Churches, Jails, Schools, Colleges, Hospitals, etc.  G. All Other Structure: Out Buildings, Monuments, Buildings Under Constructions, etc.  TOTAL  MOBILE  H. Motor Vehicles: Automobiles, Trucks, Buses, Motorcycles, etc. UCR Definition  I. Other Mobile Property: Trailers, Recreational Vehicles, Airplanes, Boats, etc.  TOTAL  OTHER  J. TOTAL OTHER Crops, Timber, Fences, Signs, etc.								
Out Buildings, Monuments, Buildings Under Constructions, etc.  TOTAL  MOBILE  H. Motor Vehicles: Automoblies, Trucks, Buses, Motorcycles, etc. UCR Definition  I. Other Mobile Property: Trailers, Recreational Vehicles, Airplanes, Boats, etc.  TOTAL  OTHER  J. TOTAL OTHER Crops, Timber, Fences, Signs, etc.	Churches, Jails, Schools, Colleges,							
MOBILE  H. Motor Vehicles: Automoblies, Trucks, Buses, Motorcycles, etc. UCR Definition  I. Other Mobile Property: Trailers, Recreational Vehicles, Airplanes, Boats, etc.  TOTAL  OTHER  J. TOTAL OTHER Crops, Timber, Fences, Signs, etc.	Out Buildings, Monuments, Buildings							
H. Motor Vehicles: Automoblies, Trucks, Buses, Motorcycles, etc. UCR Definition  I. Other Mobile Property: Trailers, Recreational Vehicles, Airplanes, Boats, etc.  TOTAL  OTHER  J. TOTAL OTHER Crops, Timber, Fences, Signs, etc.	TOTAL							
Automoblies, Trucks, Buses, Motorcycles, etc. UCR Definition  I. Other Mobile Property: Trailers, Recreational Vehicles, Airplanes, Boats, etc.  TOTAL  OTHER  J. TOTAL OTHER Crops, Timber, Fences, Signs, etc.	MOBILE							
Trailers, Recreational Vehicles, Airplanes, Boats, etc.  TOTAL  OTHER  J. TOTAL OTHER Crops, Timber, Fences, Signs, etc.	Automoblies, Trucks, Buses, Motorcycles, etc.							
OTHER  J. TOTAL OTHER Crops, Timber, Fences, Signs, etc.	Trailers, Recreational Vehicles,							
J. TOTAL OTHER Crops, Timber, Fences, Signs, etc.	TOTAL							
Crops, Timber, Fences, Signs, etc.	OTHER							
TOTAL								
	TOTAL							
GRAND TOTAL	GRAND TOTAL							

#### Calendar Year: 2010

#### LAW ENFORCEMENT OFFICERS KILLED OR ASSAULTED

		Type of Weapon						Type o	of Assig	nment			
	Total		Knife or	Other	Hands, fists,	Two-	One-o veh		Detection Special	tive or assgn.	Ot	her	Officer
	assaults by weapon	Firearm	other cutting instru- ment	danger -ous weapon	feet, etc.	officer vehicle	Alone	Asst	Alone	Ast	Alone	Asst	assaults cleared
Type of Activity	А	В	С	D	E	F	G	Н	- 1	J	K	L	М
Responding to disturbance calls (family quarrels, person with firearm, etc.													
2. Burglaries in progress or pursuing burglary suspects													
3. Robberies in progress or pursuing robbery suspects													
4. Attempting other arrests													
5. Civil disorder (riot, mass disobedience, etc.)													
6. Handling, transporting, custody of prisoners													
7. Investigating suspicious persons or circumstances													
8. Ambush – no warning													
9. Mentally deranged													
10. Traffic pursuits and stops													
11. All other													
12. TOTAL (1-11)													
13. Number with person injury													
14. Number without personal injury													
						•							
15. TIME OF ASSAULTS	12 AM	2 AM	4 AM	6 AM	8 AM	10 AM	NOON	2 PM	4 PM	6 PM	8 PM	10 PM	UNK

THIS PAGE INTENTIONALLY LEFT BLANK

#### OFFENSES KNOWN TO LAW ENFORCEMENT

(1)	(2)	(3)	(4)	(5)	(6)
Classification of Offense	Offenses Reported	Unfounded Offenses	Actual Offenses	Offenses Cleared	Juveniles Only
CRIMINAL HOMICIDE					
MURDER/NONNEG MANSLAUGHTER					
MANSLAUGHTER BY NEGLIGENCE					
TOTAL					
FORCIBLE RAPE					
RAPE BY FORCE					
ATTEMPTED FORCIBLE RAPE					
TOTAL					
ROBBERY					
FIREARM					
KNIFE/CUTTING INSTRUMENT					
OTHER DANGEROUS WEAPON					
STRONG-ARM (HANDS, FISTS)					
TOTAL					
ASSAULT					
FIREARM					
KNIFE OR CUTTING INSTRUMENT	1		1		
OTHER DANGEROUS WEAPON					
HANDS, FIST, FEET, AGGRAVATED					
OTHER ASSAULTS - SIMPLE	16		16	9	
TOTAL	17		17	9	
BURGLARY					
FORCIBLE ENTRY	3		3		
UNLAWFUL ENTRY - NO FORCE					
ATTEMPTED FORCIBLE ENTRY					
TOTAL	3		3		
LARCENY-THEFT					
THEFT (EX MOTOR VEHICLE)	64	2	62	6	
TOTAL	64	2	62	6	
MOTOR VEHICLE THEFT					
AUTOS	1		1		
TRUCKS AND BUSES					
OTHER VEHICLES					
TOTAL	1		1		
GRAND TOTAL	85	2	83	15	

CLASSIFICATION OF OFFENSES	NUMBER OFFE		VALUE OF P	
MURDER/NONNEG MANSLAUGHTER				
FORCIBLE RAPE				
ROBBERY				
HIGHWAY (STREET, ALLEYS, ETC.)				
COMMERCIAL HOUSE				
GAS OR SERVICE STATION				
CONVENIENCE STORE				
RESIDENCE				
BANK				
MISCELLANEOUS				
TOTAL ROBBERY				
BURGLARY				
RESIDENCE (DWELLING)				
NIGHT (6PM-6AM)				
DAY (6AM-6PM)				
UNKNOWN				
NON-RESIDENCE (STORE ETC.)				
NIGHT (6PM-6AM)	1			
DAY (6AM-6PM)	2			
UNKNOWN				
TOTAL BURGLARY	3			
LARCENY-THEFT				
\$200 AND OVER	29		\$ 32,162	
\$50 TO \$200	10		\$ 1,843	
UNDER \$50	23		\$ 236	
TOTAL	62		\$ 34,241	
6X. NATURE OF LARCENIES UNDER ITEM 6			<b>*</b> • 1,= 11	
POCKET-PICKING				
PURSE-SNATCHING				
SHOPLIFTING				
FROM MOTOR VEHICLE		5		\$ 5,270
MOTOR VEHICLE PARTS & ACCESSORIES				Ψ 0,2. σ
BICYCLES				
FROM BUILDING(EX C&H)		38		\$ 22,015
FROM COIN-OP MACHINES				Ψ 22,010
ALL OTHER		19		\$ 6,956
TOTAL LARCENY		62		\$ 34,241
MOTOR VEHICLE THEFT	1	02		Ψ 04,241
STOLEN & RECOVERED LOCALLY	'			
STOLEN & RECOVERED LOCALLY STOLEN LOCALLY & RECOVERED OTHER				
TOTAL STOLEN OTHER & RECOVERED LOCAL STOLEN IN OTHER HUBIS & RECOVERED LOCALLY				
STOLEN IN OTHER JURIS & RECOVERED LOCALLY	1			
TOTAL MOTOR VEHICLE THEFT			¢ 24 244	
GRAND TOTAL	66		\$ 34,241	

### PROPERTY BY TYPE AND VALUE

Type of Property	Monetary Value of Property	Stolen in Your Jurisdiction
(1)	STOLEN (2)	RECOVERED (3)
CURRENCY, NOTES, ETC.	\$ 2,495	
JEWELRY & PRECIOUS METALS	\$ 5,039	
CLOTHING AND FURS	\$ 2,720	
LOCALLY STOLEN MOTOR VEHICLE		
OFFICE EQUIPMENT		
TV, RADIOS, CAMERAS, ETC.	\$ 7,375	\$ 1,848
FIREARMS	\$ 2,170	
HOUSEHOLD GOODS		
CONSUMABLE GOODS	\$ 1,000	
LIVESTOCK		
MISCELLANEOUS	\$ 13,442	\$ 2,000
GRAND TOTAL	\$ 34,241	\$ 3,848

									18 Year	AGE	e and ov	/er									RA	CE	
CLASSIFICATIONS OF OFFENSES	UCR	SEX	18	19	20	21	22	23	24	25 29	30 34	35 39	40 44	45 49	50 54	55 59	60 64	65 OV	тот	WHT	BLK	IND	ASN
MURDER/NONNEG MANSLAUGHTER	01A	М									0.1	00		-10	0.1	00	-	-					
W/WOL/WOTTER		F																					
MANSLAUGHTER BY NEGLIGENCE	01B	М																					
		F																					
RAPE BY FORCE	02	М																					
		F																					
ROBBERY	03	М																					
		F																					
AGGRAVATED ASSAULT	04	М																					
		F																					
BURGLARY	05	М								1									1	1			
		F																					
LARCENY	06	М		2						4					1				7	6	1		
		F	1	1															2		2		
MOTOR VEHICLE THEFT	07	М																					
		F																					
OTHER ASSAULTS	08	М		1	1				2	1	1		1		1				8	1		3	4
		F					2				3				1				6	3		2	1
ARSON	09	М																					
		F																					
FORGERY	10	М																					
50.440		F																					
FRAUD	11	M F										1			2				2	2			
EMBEZZLEMENT	12	М										'							'	'			
	12	F																					
STOLEN	13	M																					
PROPERTY		F																					
VANDALISM	14	М								1			1	1					3	3			
V, II VD, ILIOIVI	'	F																					
WEAPONS	15	М	1		1					2	2	1		1	5	2		1	16	13		3	
		F								_	_	1				1			2	2			
PROSTITUTION	16	M																		_			
		F																					
						<u> </u>			<u> </u>				]										Щ.

									18 Yea	rs of age		/er									RA	CE	
CLASSIFICATIONS	UCR	SEV	18	19	20	21	22	23	24	25	30	35	40	45	50	55	60	65	тот	WHT	BLK	IND	ASN
OF OFFENSES			10	19	20	21	22	23	24	29	34	39	44	49	54	59	64	ον	101	••••	DEIX	IND	ASN
SEX OFFENSES	17	М																					
		F				1													1				1
DRUG/SALE/MAN	180	М						1		3	3	1	1						9	7	1		1
		F										1			1				2		1	1	
NARCOTICS	180a							1		2	1	1							5	4			1
		F										1			1				2		1	1	
MARIJUANA	180b	М								1	1		1						3	2	1		
		F																					
SYNTHETIC NARC	180c	М																					
		F																					
OTHER/NON- NARC	180d	М									1								1	1			
I Willow		F																					
DRUG/POSSESSIO N	185	М	4	1	3	3	3	1		11	5	4	6	1	5	2	1	1	51	34	2	14	1
IN I		F	2	1	1					5			1	2		1		2	15	8		7	
NARCOTICS	185e	М										1							1	1			
		F																					
MARIJUANA	185f	М	4	1	3	3	3	1		11	5	3	6	1	5	2	1	1	50	33	2	14	1
		F	2	1	1					5			1	2		1		2	15	8		7	
SYNTHETIC	185g	М																					
NARC		F																					
OTHER/NON-	185h																						
NARC		F																					
GAMBLING	19	M																					
CAMBLING		F																					
BOOKMAKING	19a	М																					
BOOKWAKING	134	F																					
NUMBERS	19b	M																					
NOMBERS	190	F																					
OTHER	100																						
OTHER GAMBLING	19c	М																					
		F																					
FAMILY/CHILD	20	М																					
		F						1		1		1					1		4	1		3	
DRIVING INFLUENCE	21	М	1	1	3		1	2		6	7	3	2	2	3	4	1	1	37	31	2	4	
		F									1	1	1	1					4			3	1

									18 Year	s of age		/er											
										AGE											RA	CE	
CLASSIFICATIONS OF OFFENSES	UCR	SEX	18	19	20	21	22	23	24	25 29	30 34	35 39	40 44	45 49	50 54	55 59	60 64	65 OV	тот	WHT	BLK	IND	ASN
LIQUOR LAWS	22	М	1																1			1	
		F																					
DRUNKENNESS	23	М																					
		F																					
DISORDERLY CONDUCT	24	М													1				1	1			
		F										1							1			1	
VAGRANCY	25	М																					
		F																					
ALL OTHER	26	М	4	4	8	6	5	3	2	28	9	8	12	4	5	2		2	102	66	12	16	8
		F	5		1	1	3		1	11	3	5	3		1	1	2		37	27	1	8	1
SUSPICION	27	М																					
		F																					
CURFEW	28	М																					
		F																					
TOTAL BY SEX		М	11	9	16	9	9	7	4	57	27	17	23	9	23	10	2	5	238	165	18	41	14
		F	8	2	2	2	5	1	1	17	7	11	5	3	3	3	3	2	75	42	4	25	4
GRAND TOTAL			19	11	18	11	14	8	5	74	34	28	28	12	26	13	5	7	313	207	22	66	18

			AGE AGE								RA	CE	
CLASSIFICATIONS OF OFFENSES	UCR	SEX	Under 10	10-12	13-14	15	16	17	тот	WHT	BLK	IND	ASN
MURDER/NONNEG MANSLAUGHTER	01A	М											
		F											
MANSLAUGHTER BY NEGLIGENCE	01B	М											
		F											
RAPE BY FORCE	02	М											
		F											
ROBBERY	03	М											
		F											
AGGRAVATED ASSAULT	04	М											
		F											
BURGLARY	05	М											
		F											
LARCENY	06	М											
		F											
MOTOR VEHICLE THEFT	07	М											
		F											
OTHER ASSAULTS	08	М											
		F											
ARSON	09	М											
		F											
FORGERY	10	М											
		F											
FRAUD	11	М											
		F											
EMBEZZLEMENT	12	М											
		F											
STOLEN PROPERTY	13	М											
		F											
VANDALISM	14	М											
		F											
WEAPONS	15	М											
		F											
PROSTITUTION	16	М											
		F											

				ars of a									
					AC	3E					RA	CE	
CLASSIFICATIONS OF OFFENSES	UCR	SEX	Under 10	10-12	13-14	15	16	17	тот	WHT	BLK	IND	ASN
SEX OFFENSES	17	М											
		F											
DRUG/SALE/MAN	180	М											
		F											
NARCOTICS	180a	М											
		F											
MARIJUANA	180b	M											
		F											
SYNTHETIC NARC	180c	М											
		F											
OTHER/NON-NARC	180d	М											
		F											
DRUG/POSSESSION	185	М					2		2	2			
		F											
NARCOTICS	185e	М											
		F											
MARIJUANA	185f	М					2		2	2			
		F											
SYNTHETIC NARC	185g	М											
		F											
OTHER/NON-NARC	185h	М											
		F											
GAMBLING	19	М											
		F											
BOOKMAKING	19a	М											
		F											
NUMBERS	19b	М											
		F											
OTHER GAMBLING	19c	М											
	1	F						L			L	L	
FAMILY/CHILD	20	М											
		F											
DRIVING INFLUENCE	21	М											
		F											

				.ar5 0r a	AG	BE					RA	CE	
CLASSIFICATIONS OF OFFENSES	UCR	SEX	Under 10	10-12	13-14	15	16	17	тот	WHT	BLK	IND	ASN
LIQUOR LAWS	22	М											
		F											
DRUNKENNESS	23	М											
		F											
DISORDERLY CONDUCT	24	М											
		F											
VAGRANCY	25	М											
		F											
ALL OTHER	26	М			1			1	2	1	1		
		F						1	1		1		
SUSPICION	27	М											
		F											
CURFEW	28	М						1	1	1			
		F											
RUN-AWAYS	29	М											
		F											
TOTAL BY SEX		М			1		2	2	5	4	1		
		F						1	1		1		
GRAND TOTAL					1		2	3	6	4	2		

### ARSON OFFENSES KNOWN TO LAW ENFORCEMENT

1	2	3	4	5	6	7	8
Property Classification	Offenses Reported or Known to Police (Include Unfounded and attempts)	Unfounded, i.e. False or Baseless Complaints	Number of Actual Offenses (Column 2 Minus Column 3) (Include Attempts)	Total Offenses Cleared by Arrest or Exceptional Means (Include Column 6)	Number of Clearances Involving Only Persons Under 18 Years of Age	Offenses Where Structures Uninhabited, Abandoned, or not Normally in Use	Estimated Value of Property Damage
STRUCTURAL							
A. Single Occupancy Residential: Houses, Townhouses, Duplexes, etc.							
B. Other Residential: Apartments, Tenements, Flats, Hotels, Motels, Inns, Dormitories, Boarding Houses, etc.							
C. Storage: Barns, Garages, Warehouses, etc.							
D. Industrial/Manufacturing:							
E. Other Commercial: Stores, Restaurants, Offices, etc.							
F. Community/Public: Churches, Jails, Schools, Colleges, Hosptials, etc.							
G. All Other Structure: Out Buildings, Monuments, Buildings Under Constructions, etc.							
TOTAL							
MOBILE							
H. Motor Vehicles: Automoblies, Trucks, Buses, Motorcycles, etc. UCR Definition							
Other Mobile Property:     Trailers, Recreational Vehicles,     Airplanes, Boats, etc.							
TOTAL							
OTHER							
J. TOTAL OTHER Crops, Timber, Fences, Signs, etc.							
TOTAL							
GRAND TOTAL		_					

#### LAW ENFORCEMENT OFFICERS KILLED OR ASSAULTED

		Ту	pe of V	/eapon	ı			Туре	of Assig	nment			
	Total		Knife or	Other	Hands, fists,	Two-	One-o		Detection Special		Ot	her	Officer
	assaults by weapon	Firearm	other cutting instru- ment	danger -ous weapon	feet, etc.	officer vehicle	Alone	Asst	Alone	Ast	Alone	Asst	assaults cleared
Type of Activity	А	В	С	D	Е	F	G	Н	- 1	J	K	L	М
Responding to disturbance calls (family quarrels, person with firearm, etc.													
2. Burglaries in progress or pursuing burglary suspects													
3. Robberies in progress or pursuing robbery suspects													
4. Attempting other arrests													
5. Civil disorder (riot, mass disobedience, etc.)													
6. Handling, transporting, custody of prisoners													
7. Investigating suspicious persons or circumstances													
8. Ambush – no warning													
9. Mentally deranged													
10. Traffic pursuits and stops													
11. All other													
12. TOTAL (1-11)													
13. Number with person injury													
14. Number without personal injury													
						•							
15. TIME OF ASSAULTS	12 AM	2 AM	4 AM	6 AM	8 AM	10 AM	NOON	2 PM	4 PM	6 PM	8 PM	10 PM	UNK

THIS PAGE INTENTIONALLY LEFT BLANK

#### OFFENSES KNOWN TO LAW ENFORCEMENT

(1)	(2)	(3)	(4)	(5)	(6)
Classification of Offense	Offenses Reported	Unfounded Offenses	Actual Offenses	Offenses Cleared	Juveniles Only
CRIMINAL HOMICIDE					
MURDER/NONNEG MANSLAUGHTER	17	4	13	10	
MANSLAUGHTER BY NEGLIGENCE	1		1		
TOTAL	18	4	14	10	
FORCIBLE RAPE					
RAPE BY FORCE	244	8	236	33	
ATTEMPTED FORCIBLE RAPE	28		28	8	1
TOTAL	272	8	264	41	1
ROBBERY					
FIREARM	123		123	36	
KNIFE/CUTTING INSTRUMENT	40		40	7	
OTHER DANGEROUS WEAPON	44		44	17	2
STRONG-ARM (HANDS, FISTS)	248	1	247	100	17
TOTAL	455	1	454	160	19
ASSAULT					
FIREARM	225	1	224	145	4
KNIFE OR CUTTING INSTRUMENT	335		335	260	19
OTHER DANGEROUS WEAPON	489		489	309	30
HANDS, FIST, FEET, AGGRAVATED	657	4	653	415	39
OTHER ASSAULTS - SIMPLE	4038	3	4035	2542	241
TOTAL	5744	8	5736	3671	333
BURGLARY					
FORCIBLE ENTRY	830	5	825	103	13
UNLAWFUL ENTRY - NO FORCE	295	2	293	41	6
ATTEMPTED FORCIBLE ENTRY	105		105	5	1
TOTAL	1230	7	1223	149	20
LARCENY-THEFT					
THEFT (EX MOTOR VEHICLE)	8222	44	8178	1844	447
TOTAL	8222	44	8178	1844	447
MOTOR VEHICLE THEFT					
AUTOS	665	100	565	102	18
TRUCKS AND BUSES	191	19	172	35	5
OTHER VEHICLES	77	1	76	2	
TOTAL	933	120	813	139	23
GRAND TOTAL	16874	192	16682	6014	843

# AGENCY: ANCHORAGE POLICE DEPARTMENT PROPERTY STOLEN BY CLASSIFICATION

CLASSIFICATION OF OFFENSES	NUMBER OFFE		VALUE OF F	
MURDER/NONNEG MANSLAUGHTER	13			
FORCIBLE RAPE	264			
ROBBERY				
HIGHWAY (STREET, ALLEYS, ETC.)	264		\$ 170,495	
COMMERCIAL HOUSE	80		\$ 21,423	
GAS OR SERVICE STATION	6		\$ 189	
CONVENIENCE STORE	5		\$ 506	
RESIDENCE	65		\$ 154,395	
BANK	7		\$ 5,002	
MISCELLANEOUS	27		\$ 14,302	
TOTAL ROBBERY	454		\$ 366,312	
BURGLARY				
RESIDENCE (DWELLING)				
NIGHT (6PM-6AM)	170		\$ 175,775	
DAY (6AM-6PM)	235		\$ 595,644	
UNKNOWN	333		\$ 1,232,057	
NON-RESIDENCE (STORE ETC.)				
NIGHT (6PM-6AM)	149		\$ 313,359	
DAY (6AM-6PM)	83		\$ 228,880	
UNKNOWN	253		\$ 572,128	
TOTAL BURGLARY	1223		\$ 3,117,843	
LARCENY-THEFT				
\$200 AND OVER	3970		\$ 5,524,593	
\$50 TO \$200	1668		\$ 180,821	
UNDER \$50	2540		\$ 36,726	
TOTAL	8178		\$ 5,742,140	
6X. NATURE OF LARCENIES UNDER ITEM 6				
POCKET-PICKING		32		\$ 22,641
PURSE-SNATCHING		5		\$ 4,096
SHOPLIFTING		1828		\$ 304,590
FROM MOTOR VEHICLE		2331		\$ 1,493,735
MOTOR VEHICLE PARTS & ACCESSORIES		328		\$ 242,091
BICYCLES		392		\$ 159,543
FROM BUILDING(EX C&H)		2094		\$ 2,490,992
FROM COIN-OP MACHINES		6		\$ 952
ALL OTHER		1162		\$ 1,023,500
TOTAL LARCENY		8178		\$ 5,742,140
MOTOR VEHICLE THEFT	813		\$ 7,150,114	
STOLEN & RECOVERED LOCALLY	619			
STOLEN LOCALLY & RECOVERED OTHER	35			
TOTAL STOLEN OTHER & RECOVERED LOCAL	654			
STOLEN IN OTHER JURIS & RECOVERED LOCALLY	9			
TOTAL MOTOR VEHICLE THEFT	813		\$ 7,150,114	
GRAND TOTAL	10945		\$ 16,376,409	

### PROPERTY BY TYPE AND VALUE

Type of Property	Monetary Value of Property	Stolen in Your Jurisdiction
(1)	STOLEN (2)	RECOVERED (3)
CURRENCY, NOTES, ETC.	\$ 877,001	\$ 20,185
JEWELRY & PRECIOUS METALS	\$ 1,687,004	\$ 139,633
CLOTHING AND FURS	\$ 522,649	\$ 76,064
LOCALLY STOLEN MOTOR VEHICLE	\$ 7,717,611	\$ 6,835,204
OFFICE EQUIPMENT	\$ 735,524	\$ 54,170
TV, RADIOS, CAMERAS, ETC.	\$ 1,061,485	\$ 99,724
FIREARMS	\$ 213,381	\$ 36,465
HOUSEHOLD GOODS	\$ 200,743	\$ 17,483
CONSUMABLE GOODS	\$ 109,800	\$ 20,186
LIVESTOCK		
MISCELLANEOUS	\$ 3,251,211	\$ 602,992
GRAND TOTAL	\$ 16,376,409	\$ 7,902,106

									18 Yeai	AGE		/er									RΔ	CE	
CLASSIFICATIONS OF OFFENSES	UCR	SEX	18	19	20	21	22	23	24	25 29	30 34	35 39	40 44	45 49	50 54	55 59	60 64	65 OV	тот	WHT	BLK	IND	ASN
MURDER/NONNEG MANSLAUGHTER	01A	М				1	1	1	1	2			1	2			1		10	7	1	1	1
		F						1											1				1
MANSLAUGHTER BY NEGLIGENCE	01B	М																					
		F																					
RAPE BY FORCE	02	М	2		2	3	3	2	1	5	4	3	4	4	3	2	1		39	12	8	18	1
		F																					
ROBBERY	03	М	6	18	12	9	7	8	5	29	8	10	6	8	1			1	128	53	24	34	17
		F	3	4	1	1	1	1	1	4	4	2	1	2		1			26	9	8	9	
AGGRAVATED ASSAULT	04	М	21	28	24	33	48	28	36	127	90	58	69	57	26	21	14	5	685	334	140	158	53
		F	17	11	10	14	7	5	6	33	17	19	16	15	2	4		1	177	69	27	61	20
BURGLARY	05	М	11	9	11	3	7	9	7	20	11	5	11	7	2	1	1		115	76	16	16	7
		F	2	1		2	1	4	1	2	2	1							16	11	2	2	1
LARCENY	06	М	59	55	41	62	37	41	24	135	72	54	76	69	79	19	12	5	840	510	80	210	40
		F	53	41	26	24	32	26	13	78	50	41	23	35	15	14	6	8	485	307	39	101	38
MOTOR VEHICLE THEFT	07	М	2	14	9	6	4	3	4	13	5	8	5	6	3				82	39	13	24	6
		F	1		4		1	2	1	4			1						14	7		6	1
OTHER ASSAULTS	08	М	26	25	40	49	45	64	75	245	170	141	155	117	70	38	19	5	1284	592	176	432	84
		F	27	25	31	36	29	37	32	140	101	57	57	48	28	7	3	4	662	260	57	308	37
ARSON	09	М		1						1	1		1	1					5	3		2	
		F				2				1									3	1	1	1	
FORGERY	10	М	2	2		1	4	3	3	13	4	4	2	4	1				43	28	2	7	6
		F		4		1	1	3		9	4	5	1	2	3	1			34	21	3	9	1
FRAUD	11	М	2	2	3	3	4	8	2	16	9	7	10	11	8	2		1	88	63	9	12	4
		F	2	2	2	2	2	2	2	11	9	4	8	7	5	4			62	29	8	24	1
EMBEZZLEMENT	12	М	2	4	2	1	4	4	3	6	4	4	2	2	1	2			41	26	9		6
		F	4	4		2		2		7	8	4	4	1					36	20	3	2	11
STOLEN PROPERTY	13	М		1	4	1	1	1		4	2	1	1				1		17	7	5	2	3
		F			2					2									4	3		1	
VANDALISM	14	М	19	20	10	25	9	13	11	55	26	23	13	19	11	9	1	2	266	134	30	85	17
		F	8	4	5	1	4	2	6	18	9	8	2	7	7	1			82	35	11	26	10
WEAPONS	15	М	1	6	10	4	4	5	8	16	8	10	3	3	1	2	2		83	46	21	11	5
		F			1					2				1	1				5	4			1
PROSTITUTION	16	М								7	3	8	7	5	6	7	1	3	47	32	7	3	5
		F	4	2	2	1	5	2	4	19	19	16	9	5	9	3			100	37	23	23	17

									18 Yeai	rs of age		/er									DΛ	CE	
CLASSIFICATIONS OF OFFENSES	UCR			19	20	21	22	23	24	25 29	30 34	35 39	40 44	45 49	50 54	55 59	60 64	65 OV	тот	WHT	BLK	IND	ASN
SEX OFFENSES	17	М	1	2	5	4	4	8	2	26	20	28	20	20	12	10	5	6	173	57	10	102	4
		F					1			1		1	1		1				5	1		4	
DRUG/SALE/MAN	180	M	11	12	5	13	7	5	8	42	21	12	15	13	6	3			173	88	44	21	20
		F	2	4	7	2	6	5	4	15	8	4	4	3	1				65	40	7	11	7
NARCOTICS	180a	М	1	6	3	7	2	1	3	28	11	6	11	8	3	2			92	42	31	7	12
		F		3	5	2	3	4	1	9	6	4	1	2	1				41	29	6	4	2
MARIJUANA	180b	М	10	4	2	4	2	3	3	9	4	3	2		3	1			50	29	10	11	
		F	1		2		2		1	1									7	2	1	4	
SYNTHETIC NARC	180c	М		1		1	2		2	5	6	3	2	5					27	15	2	3	7
		F	1	1				1	2	5	2		3	1					16	8		3	5
OTHER/NON- NARC	180d			1		1	1	1											4	2	1		1
		F					1												1	1			
DRUG/POSSESSIO N	185	М	51	46	38	23	26	15	20	84	32	26	29	20	7	7	2		426	251	88	58	29
		F	9	7	5	5	6	8	6	15	12	11	11	7	2				104	72	8	18	6
NARCOTICS	185e	М	5	6	2	4	7	1	3	23	6	8	9	6	2	4			86	38	30	8	10
		F		1			1	1	2	9	4	4	8	5	2				37	24	4	6	3
MARIJUANA	185f	М	46	39	34	18	18	10	16	49	18	14	14	12	4	2	2		296	184	54	47	11
		F	9	6	5	4	5	7	2	5	5	7	1	1					57	39	4	12	2
SYNTHETIC NARC	185g	М			1	1		4	1	11	8	3	5	2	1	1			38	25	3	3	7
		F				1			2	1	3		1	1					9	8			1
OTHER/NON- NARC	185h	М		1	1		1			1		1	1						6	4	1		1
		F											1						1	1			
GAMBLING	19	М									1			1	4	2			8			1	7
		F											1	1					2				2
BOOKMAKING	19a	М									1			1	4	2			8			1	7
		F											1	1					2				2
NUMBERS	19b	М																					
		F																					
OTHER GAMBLING	19c	М																					
		F																					
FAMILY/CHILD	20	М		2	2	2		1	2	19	13	6	11	7	1	3		1	70	28	9	29	4
		F	5	3		2	3	7	6	34	21	18	12	4	3	2	1		121	29	6	81	5
DRIVING INFLUENCE	21	М	27	32	38	83	85	63	65	269	169	121	112	114	92	48	32	14	1364	959	120	205	80
		F	7	10	14	25	32	27	29	95	66	53	50	47	30	16	4		505	309	27	142	27

									10 Tea		e and ov	/61										<b>^</b>	
										AGE											RA	CE	
CLASSIFICATIONS OF OFFENSES	UCR	SEX	18	19	20	21	22	23	24	25 29	30 34	35 39	40 44	45 49	50 54	55 59	60 64	65 OV	тот	WHT	BLK	IND	ASN
LIQUOR LAWS	22	М	107	127	152	5	3	2	2	14	6	6	2		3	2	1		432	218	37	164	13
		F	93	108	75	2	2	4		1	1	3	3	1		1			294	102	21	146	25
DRUNKENNESS	23	М																					
		F																					
DISORDERLY CONDUCT	24	М	6	3	5	12	14	12	20	45	29	29	34	28	12	7	1	4	261	110	36	101	14
		F	6	4	5	7	3	3	2	11	13	6	14	8	8	2	1		93	35	12	42	4
VAGRANCY	25	М																					
		F																					
ALL OTHER	26	М	174	241	292	330	266	253	253	1070	705	596	589	534	380	189	86	80	6038	3297	961	1401	379
		F	108	122	127	119	116	103	89	392	286	255	248	211	124	47	23	12	2382	1163	249	812	158
SUSPICION	27	М							1										1	1			
		F																					
CURFEW	28	М																					
		F																					
TOTAL BY SEX		М	530	650	705	673	583	549	553	2263	1413	1160	1178	1052	729	374	180	127	12719	6971	1846	3097	805
		F	351	356	317	248	252	244	202	894	630	508	466	405	239	103	38	25	5278	2564	512	1829	373
GRAND TOTAL			881	1006	1022	921	835	793	755	3157	2043	1668	1644	1457	968	477	218	152	17997	9535	2358	4926	1178

		unde	er 18 Ye	ars of a									
					AC	3E					RA	CE	
CLASSIFICATIONS OF OFFENSES	UCR	SEX	Under 10	10-12	13-14	15	16	17	тот	WHT	BLK	IND	ASN
MURDER/NONNEG MANSLAUGHTER	01A	М											
		F											
MANSLAUGHTER BY NEGLIGENCE	01B	М											
		F											
RAPE BY FORCE	02	М				1			1		1		
		F											
ROBBERY	03	М			7	7	3	10	27	8	10	5	4
		F				3	1	2	6	3	2	1	
AGGRAVATED ASSAULT	04	М	2	7	14	12	11	21	67	37	13	14	3
		F		4	3	6		9	22	12	7		3
BURGLARY	05	М	1	2	4	4	3	8	22	12	6	3	1
		F			1		1		2	2			
LARCENY	06	М	5	31	102	57	72	75	342	207	62	42	31
		F	1	24	79	40	48	62	254	157	41	35	21
MOTOR VEHICLE THEFT	07	М			1	4	7	3	15	7	6	1	1
		F			1		3	1	5	2		3	
OTHER ASSAULTS	08	М	4	14	40	24	32	21	135	59	35	28	13
		F		2	24	23	22	23	94	41	25	22	6
ARSON	09	М		2	4	1		2	9	4	3	2	
		F		1	4				5	2	2	1	
FORGERY	10	М			1				1		1		
		F					1	2	3	2		1	
FRAUD	11	М					2	1	3	1	2		
		F			1			1	2	2			
EMBEZZLEMENT	12	М					1	1	2	2			
		F						2	2	1	1		
STOLEN PROPERTY	13	М											
		F											
VANDALISM	14	М		4	21	8	11	4	48	20	6	19	3
		F		3	3		2	3	11	6	3		2
WEAPONS	15	М		1	5	8	2	5	21	12	1	1	7
		F			1			1	2	1			1
PROSTITUTION	16	М											
		F			1		1	1	3	1		2	

	i	unae	er 18 Ye	ears of a						1			
					AC	3E					RA	.CE	
CLASSIFICATIONS OF OFFENSES	UCR	SEX	Under 10	10-12	13-14	15	16	17	тот	WHT	BLK	IND	ASN
SEX OFFENSES	17	М		2	8	3	4	7	24	9	7	6	2
		F											
DRUG/SALE/MAN	180	М			3		4		7	5	1	1	
		F											
NARCOTICS	180a	М			1		1		2	1	1		
		F											
MARIJUANA	180b	М			1		2		3	2		1	
		F											
SYNTHETIC NARC	180c	М											
		F											
OTHER/NON-NARC	180d	М			1		1		2	2			
		F											
DRUG/POSSESSION	185	М		4	17	20	34	26	101	58	23	12	8
		F		3	7	13	7	8	38	24	2	12	
NARCOTICS	185e	М				2	1	2	5	1	4		
		F					1	1	2	2			
MARIJUANA	185f	М		4	17	18	32	24	95	57	18	12	8
		F		3	7	10	6	7	33	19	2	12	
SYNTHETIC NARC	185g	М					1		1		1		
		F				2			2	2			
OTHER/NON-NARC	185h	М											
		F				1			1	1			
GAMBLING	19	М											
		F											
BOOKMAKING	19a	М											
		F											
NUMBERS	19b	М											
		F											
OTHER GAMBLING	19c	М											
		F											
FAMILY/CHILD	20	М				1			1			1	
		F			2			1	3		2	1	
DRIVING INFLUENCE	21	М				1	3	12	16	10	1	3	2
		F				1	1	13	15	9		6	

				.013 01 0	AC	GE					RA	CE	
CLASSIFICATIONS OF OFFENSES	UCR	SEX	Under 10	10-12	13-14	15	16	17	тот	WHT	BLK	IND	ASN
LIQUOR LAWS	22	М			5	25	33	58	121	64	12	36	9
		F			20	30	44	70	164	69	9	80	6
DRUNKENNESS	23	М											
		F											
DISORDERLY CONDUCT	24	М		1	7	2	5	8	23	7	8	3	5
		F			1	3	3	2	9	6	1	1	1
VAGRANCY	25	М											
		F											
ALL OTHER	26	М	1	5	13	33	41	86	179	81	38	46	14
		F			9	12	22	52	95	35	17	32	11
SUSPICION	27	М											
		F											
CURFEW	28	М											
		F											
RUN-AWAYS	29	М											
		F					1		1			1	
TOTAL BY SEX		М	13	73	252	211	268	348	1165	603	236	223	103
		F	1	37	157	131	157	253	736	375	112	198	51
GRAND TOTAL			14	110	409	342	425	601	1901	978	348	421	154

### ARSON OFFENSES KNOWN TO LAW ENFORCEMENT

1	2	3	4	5	6	7	8
Property Classification	Offenses Reported or Known to Police (Include Unfounded and attempts)	Unfounded, i.e. False or Baseless Complaints	Number of Actual Offenses (Column 2 Minus Column 3) (Include Attempts)	Total Offenses Cleared by Arrest or Exceptional Means (Include Column 6)	Number of Clearances Involving Only Persons Under 18 Years of Age	Offenses Where Structures Uninhabited, Abandoned, or not Normally in Use	Estimated Value of Property Damage
STRUCTURAL							
A. Single Occupancy Residential: Houses, Townhouses, Duplexes, etc.	4		4				\$2,400
B. Other Residential: Apartments, Tenements, Flats, Hotels, Motels, Inns, Dormitories, Boarding Houses, etc.	11		11	4	1	1	\$44,121
C. Storage: Barns, Garages, Warehouses, etc.							
D. Industrial/Manufacturing:							
E. Other Commercial: Stores, Restaurants, Offices, etc.	2		2	1		1	\$2
F. Community/Public: Churches, Jails, Schools, Colleges, Hosptials, etc.	9		9	5	5		\$4,181
G. All Other Structure: Out Buildings, Monuments, Buildings Under Constructions, etc.	7		7	2	1	6	\$216,270
TOTAL	33		33	12	7	8	\$266,974
MOBILE							
H. Motor Vehicles: Automoblies, Trucks, Buses, Motorcycles, etc. UCR Definition	21		21	2		20	\$130,950
I. Other Mobile Property: Trailers, Recreational Vehicles, Airplanes, Boats, etc.	3		3			3	\$21,100
TOTAL	24		24	2		23	\$152,050
OTHER							
J. TOTAL OTHER Crops, Timber, Fences, Signs, etc.	29		29	6	3	29	\$44,722
TOTAL	29		29	6	3	29	\$44,722
GRAND TOTAL	86		86	20	10	60	\$463,746

### LAW ENFORCEMENT OFFICERS KILLED OR ASSAULTED

		Ty	pe of V	Veapon	ı			Туре	of Assig	nment			
	Total assaults	Firearm	Knife or other	Other danger	Hands, fists, feet.	Two-	One-o veh	fficer icle Asst	Detect special	tive or assgn.	Oti	her Asst	Officer assaults
	by weapon	Tireariii	cutting instru- ment	-ous weapon	etc.	vehicle	Alone	A331	Alone	ASI	Alone	Asst	cleared
Type of Activity	Α	В	С	D	Е	F	G	Н	1	J	K	L	М
Responding to disturbance calls (family quarrels, person with firearm, etc.	105	6		9	90	2	11	91				1	102
2. Burglaries in progress or pursuing burglary suspects	5	4			1			5					5
3. Robberies in progress or pursuing robbery suspects	2				2		1	1					2
4. Attempting other arrests	22			5	17		1	21					22
5. Civil disorder (riot, mass disobedience, etc.)													
6. Handling, transporting, custody of prisoners	35				35		5	30					35
7. Investigating suspicious persons or circumstances	12	1		1	10		4	8					12
8. Ambush – no warning	1	1					1						
9. Mentally deranged	3		1		2		1	2					3
10. Traffic pursuits and stops	24	2		14	8		1	23					24
11. All other	15				15		6	9					15
12. TOTAL (1-11)	224	14	1	29	180	2	31	190				1	220
13. Number with person injury	23	2			21								
14. Number without personal injury	201	11	2	29	159	]							
15. TIME OF ASSAULTS	12 AM	2 AM	4 AM	6 AM	8 AM	10 AM	NOON	2 PM	4 PM	6 PM	8 PM	10 PM	UNK

15. TIME OF ASSAULTS	12 AM	2 AM	4 AM	6 AM	8 AM	10 AM	NOON	2 PM	4 PM	6 PM	8 PM	10 PM	UNK
	29	50	26	2	7	6	8	9	15	30	17	25	

THIS PAGE INTENTIONALLY LEFT BLANK

### OFFENSES KNOWN TO LAW ENFORCEMENT

(1)	(2)	(3)	(4)	(5)	(6)
Classification of Offense	Offenses Reported	Unfounded Offenses	Actual Offenses	Offenses Cleared	Juveniles Only
CRIMINAL HOMICIDE					
MURDER/NONNEG MANSLAUGHTER	2		2	2	
MANSLAUGHTER BY NEGLIGENCE				1	
TOTAL	2		2	3	
FORCIBLE RAPE					
RAPE BY FORCE	9		9	4	
ATTEMPTED FORCIBLE RAPE	5		5		
TOTAL	14		14	4	
ROBBERY					
FIREARM	1		1	1	
KNIFE/CUTTING INSTRUMENT	3		3		
OTHER DANGEROUS WEAPON					
STRONG-ARM (HANDS, FISTS)	2		2		
TOTAL	6		6	1	
ASSAULT					
FIREARM	4		4	2	
KNIFE OR CUTTING INSTRUMENT	14		14	6	
OTHER DANGEROUS WEAPON	2		2	2	
HANDS, FIST, FEET, AGGRAVATED	21		21	8	
OTHER ASSAULTS - SIMPLE	212	1	211	114	2
TOTAL	253	1	252	132	2
BURGLARY					
FORCIBLE ENTRY	28		28	4	
UNLAWFUL ENTRY - NO FORCE	16		16	2	
ATTEMPTED FORCIBLE ENTRY					
TOTAL	44		44	6	
LARCENY-THEFT					
THEFT (EX MOTOR VEHICLE)	73		73	12	1
TOTAL	73		73	12	1
MOTOR VEHICLE THEFT					
AUTOS	13		13	3	1
TRUCKS AND BUSES					
OTHER VEHICLES	19		19		
TOTAL	32		32	3	1
GRAND TOTAL	424	1	423	161	4

### PROPERTY STOLEN BY CLASSIFICATION

CLASSIFICATION OF OFFENSES	NUMBER OFFE		VALUE OF P	
MURDER/NONNEG MANSLAUGHTER	2			
FORCIBLE RAPE	14			
ROBBERY				
HIGHWAY (STREET, ALLEYS, ETC.)	1		\$ 200	
COMMERCIAL HOUSE	1		\$ 200	
GAS OR SERVICE STATION				
CONVENIENCE STORE	1		\$ 1	
RESIDENCE	1		\$ 2,000	
BANK				
MISCELLANEOUS	2			
TOTAL ROBBERY	6		\$ 2,401	
BURGLARY				
RESIDENCE (DWELLING)				
NIGHT (6PM-6AM)	13		\$ 4,344	
DAY (6AM-6PM)	2		\$ 1,213	
UNKNOWN				
NON-RESIDENCE (STORE ETC.)				
NIGHT (6PM-6AM)	27		\$ 13,423	
DAY (6AM-6PM)	1		\$ 500	
UNKNOWN	1			
TOTAL BURGLARY	44		\$ 19,480	
LARCENY-THEFT				
\$200 AND OVER	37		\$ 62,360	
\$50 TO \$200	10		\$ 1,009	
UNDER \$50	26		\$ 186	
TOTAL	73		\$ 63,555	
6X. NATURE OF LARCENIES UNDER ITEM 6				
POCKET-PICKING		2		\$ 310
PURSE-SNATCHING		2		\$ 1,300
SHOPLIFTING		18		\$ 140
FROM MOTOR VEHICLE		7		\$ 2,482
MOTOR VEHICLE PARTS & ACCESSORIES		1		\$ 500
BICYCLES		3		\$ 1,250
FROM BUILDING(EX C&H)		4		\$ 6,150
FROM COIN-OP MACHINES				
ALL OTHER		36		\$ 51,423
TOTAL LARCENY		73		\$ 63,555
MOTOR VEHICLE THEFT	32		\$ 153,200	
STOLEN & RECOVERED LOCALLY	9		\$ 41,520	
STOLEN LOCALLY & RECOVERED OTHER	1		\$ 5,000	
TOTAL STOLEN OTHER & RECOVERED LOCAL	10		\$ 46,520	
STOLEN IN OTHER JURIS & RECOVERED LOCALLY				
TOTAL MOTOR VEHICLE THEFT	32		\$ 153,200	
GRAND TOTAL	171		\$ 238,636	

### PROPERTY BY TYPE AND VALUE

Type of Property	Monetary Value of Property	Stolen in Your Jurisdiction
(1)	STOLEN (2)	RECOVERED (3)
CURRENCY, NOTES, ETC.	\$ 36,278	\$ 243
JEWELRY & PRECIOUS METALS	\$ 2,000	
CLOTHING AND FURS		\$ 50
LOCALLY STOLEN MOTOR VEHICLE	\$ 153,200	\$ 80,500
OFFICE EQUIPMENT	\$ 250	
TV, RADIOS, CAMERAS, ETC.	\$ 4,952	\$ 249
FIREARMS	\$ 1,701	
HOUSEHOLD GOODS	\$ 82	\$ 12
CONSUMABLE GOODS	\$ 1,268	\$ 108
LIVESTOCK		
MISCELLANEOUS	\$ 38,905	\$ 8,027
GRAND TOTAL	\$ 238,636	\$ 89,189

CLASSIFICATIONS OF OFFENSES         UCR         SEX         18         19           MURDER/NONNEG MANSLAUGHTER         01A         M         F           MANSLAUGHTER BY NEGLIGENCE         01B         M         F           RAPE BY FORCE         02         M         F           ROBBERY         03         M         F           AGGRAVATED         04         M	20 21	22	23	24	25 29	30 34 1	35 39	40 44	<b>45</b> <b>49</b> 1	<b>50 54</b> 1	55 59	60 64	65 OV	<b>TOT</b> 3	<b>WHT</b> 1	BLK	IND 2	ASN
MURDER/NONNEG MANSLAUGHTER  MANSLAUGHTER  MANSLAUGHTER BY NEGLIGENCE  RAPE BY FORCE  ROBBERY  O1A  M  F  ROBBERY  O1B  M  F  ROBBERY  O3  M  F  AGGRAVATED  O4  M		22	23	24		34			49	54						BLK		ASN
MANSLAUGHTER  F  MANSLAUGHTER BY NEGLIGENCE  RAPE BY FORCE  02  M  F  ROBBERY  03  M  F  AGGRAVATED  04  M	1					1			1	1				3	1		2	
MANSLAUGHTER BY NEGLIGENCE  RAPE BY FORCE  02  M  F  ROBBERY  03  M  F  AGGRAVATED  04  M	1																	
BY NEGLIGENCE  F  RAPE BY FORCE  02  M  F  ROBBERY  03  M  F  AGGRAVATED  04  M	1																	
RAPE BY FORCE 02 M F  ROBBERY 03 M F  AGGRAVATED 04 M	1																	
ROBBERY 03 M F AGGRAVATED 04 M	1																	
ROBBERY 03 M F AGGRAVATED 04 M					1				1	1				4			3	1
AGGRAVATED 04 M																		
AGGRAVATED 04 M																		
AGGRAVATED 04 M	1 1																	
ASSAULT	1		2	1	1	1		1						7			7	
F					1									1			1	
BURGLARY 05 M 1	1				1	2								5			5	
F																		
LARCENY 06 M 2		1			2	1		1	1		2			10			10	
F																		
MOTOR VEHICLE 07 M			1											1			1	
F																		
OTHER ASSAULTS 08 M 1	3 2	7	3	2	8	11	9	3	8	5	1			63	4		59	
F 1		4	3	6	6	1	1	1			2			25			25	
ARSON 09 M																		
F																		
FORGERY 10 M																		
F																		
FRAUD 11 M																		
F																		
EMBEZZLEMENT 12 M																		
F																		
STOLEN 13 M PROPERTY																		
F																		
VANDALISM 14 M 3 1	1 1	4	1		15	2	2	2	1			1		34	1		33	
F	2 1		3			2	1							9			9	
WEAPONS 15 M		1												1			1	
F																		
PROSTITUTION 16 M																		
F																		

															RΔ	ACE							
CI ASSISIONE	LICE	eev	40	40	20	24	20	22	24			25	40	45	EC	55	60	er.	TOT	WHT	BLK		ACN
CLASSIFICATIONS OF OFFENSES	UCR		18	19	20	21	22	23	24	25 29	30 34	35 39	40 44	45 49	50 54	55 59	60 64	65 OV	тот	WHI	BLK	IND	ASN
SEX OFFENSES	17	М													1				1			1	
		F																					
DRUG/SALE/MAN	180	М																					
		F																					
NARCOTICS	180a	М																					
		F																					
MARIJUANA	180b	М																					
		F																					
SYNTHETIC NARC	180c	М																					
		F																					
OTHER/NON- NARC	180d	М																					
		F																					
DRUG/POSSESSIO N	185	М					1	1					1	1					4			4	
		F										1							1			1	
NARCOTICS	185e	М																					
		F																					
MARIJUANA	185f	М					1						1	1					3			3	
		F																					
SYNTHETIC	185g	М																					
NARC		F																					
OTHER/NON-	185h	М						1											1			1	
NARC		F										1							1			1	
GAMBLING	19	М																					
		F																					
BOOKMAKING	19a	М																					
		F																					
NUMBERS	19b	М																					
		F																					
OTHER	19c	М																					
GAMBLING		F																					
FAMILY/CHILD	20	M																					
		F																					
DRIVING	21	M		2	1	1	1	1	1	9	2	1	2		1				22	2		20	
INFLUENCE	-'	F										4								_			
		Г		1		1	1			3	2	4							12			12	

### AGENCY: BETHEL POLICE DEPARTMENT Calendar Year: 2010

										AGE											RA	CE	
CLASSIFICATIONS OF OFFENSES	UCR	SEX	18	19	20	21	22	23	24	25 29	30 34	35 39	40 44	45 49	50 54	55 59	60 64	65 OV	тот	WHT	BLK	IND	ASN
LIQUOR LAWS	22	М	6	7	7				1		1								22			22	
		F	1	7	5								1						14			14	
DRUNKENNESS	23	М																					
		F																					
DISORDERLY CONDUCT	24	М	1	1		4			2	11	12	3	4	10	4	1			53	6	1	46	
		F			1	1		1	3	3	3	1	3	1	2				19	2		17	
VAGRANCY	25	М																					
		F																					
ALL OTHER	26	М	2	8	1	3	6	4	3	21	12	17	6	7	11	2	4		107	3	2	101	1
		F	1	2	2	1	5	1	3	9	2	4	1	1	3				35			35	
SUSPICION	27	М																					
		F																					
CURFEW	28	М																					
		F																					
TOTAL BY SEX		М	13	22	15	12	21	13	10	69	45	32	20	30	24	6	5		337	17	3	315	2
		F	2	11	10	4	10	8	12	22	10	12	6	2	5	2			116	2		114	
GRAND TOTAL			15	33	25	16	31	21	22	91	55	44	26	32	29	8	5		453	19	3	429	2

MANSLAUGHTER BY NEGLIGENCE  PROBERY  OR MEDICAL MANSLAUGHTER BY NEGLIGENCE  OR MEDICAL MANSLAUGH			unde	AGE  SEX Under 10-12 13-14 15 16 1							RACE				
F	CLASSIFICATIONS OF OFFENSES	UCR	SEX	Under 10	10-12	13-14	15	16	17	тот	WHT	BLK	IND	ASN	
MANSLAUGHTER BY NEGLIGENCE    M	MURDER/NONNEG MANSLAUGHTER	01A	М												
F			F												
RAPE BY FORCE  22	MANSLAUGHTER BY NEGLIGENCE	01B	М												
ROBBERY ROBLETY ROBLET			F												
ROBBERY ROBBERY ROBERY	RAPE BY FORCE	02	М												
AGGRAVATED ASSAULT			F												
AGGRAVATED ASSAULT  AGGRAVATED ASSAULT  AGGRAVATED ASSAULT  BURGLARY  BURGLARY  BURGLARY  AGGRAVATED ASSAULT  AGGRAVATED ASSAULT  BURGLARY  BURGLA	ROBBERY	03	М												
BURGLARY    F			F												
BURGLARY  05  M  F  07  M  F  08  M  10  T  T  T  T  T  T  T  T  T  T  T  T  T	AGGRAVATED ASSAULT	04	М												
F			F												
LARCENY    06	BURGLARY	05	М												
MOTOR VEHICLE THEFT   10			F												
MOTOR VEHICLE THEFT  OT  M  M  M  M  M  M  M  M  M  M  M  M  M	LARCENY	06	М					1		1			1		
F			F												
OTHER ASSAULTS       08       M       I	MOTOR VEHICLE THEFT	07	М					1		1			1		
FORGERY  10  M  M  M  M  M  M  M  M  M  M  M  M  M			F												
ARSON  PORGERY  THE PROPERTY  THE PROPERTY THE PROPERTY  THE PROPERTY THE PROPERTY  THE PROPERTY THE PROPERTY THE PROPERTY  THE PROPERTY THE PROPERTY THE PROPERTY THE PROPERTY THE PROPERTY THE PROPERTY THE PROPERTY THE PROPERTY THE PROPERTY THE PROPERTY THE PROPERTY THE PROPERTY THE PROPERTY THE PROPERTY THE	OTHER ASSAULTS	08	М												
FORGERY  10  M  M  10  M  11  M  10  M  11  M  10  M  10  M  11  M  10			F												
FORGERY    10   M   M   M   M   M   M   M   M   M	ARSON	09	М												
FRAUD   11			F												
FRAUD  11	FORGERY	10	М					1		1			1		
F			F												
EMBEZZLEMENT  12	FRAUD	11	М												
F			F												
STOLEN PROPERTY  13	EMBEZZLEMENT	12	М												
VANDALISM       14       M       1       2       3       3       3         WEAPONS       15       M			F												
VANDALISM  14	STOLEN PROPERTY	13	М												
WEAPONS       15       M       10			F												
WEAPONS         15         M         III         III <td>VANDALISM</td> <td>14</td> <td>М</td> <td></td> <td></td> <td>1</td> <td></td> <td></td> <td>2</td> <td>3</td> <td></td> <td></td> <td>3</td> <td></td>	VANDALISM	14	М			1			2	3			3		
F         M			F						1	1			1		
PROSTITUTION 16 M S S S S S S S S S S S S S S S S S S	WEAPONS	15	М												
			F												
F	PROSTITUTION	16	М												
			F												

		unde	er 18 Ye	ars of a									
					AC	3E					RA	CE	
CLASSIFICATIONS OF OFFENSES	UCR	SEX	Under 10	10-12	13-14	15	16	17	тот	WHT	BLK	IND	ASN
SEX OFFENSES	17	М											
		F											
DRUG/SALE/MAN	180	М											
		F											
NARCOTICS	180a	М											
		F											
MARIJUANA	180b	М											
		F											
SYNTHETIC NARC	180c	M											
		F											
OTHER/NON-NARC	180d	М											
		F											
DRUG/POSSESSION	185	M			1				1			1	
		F											
NARCOTICS	185e	M											
		F											
MARIJUANA	185f	М											
		F											
SYNTHETIC NARC	185g	М											
		F											
OTHER/NON-NARC	185h	М			1				1			1	
		F											
GAMBLING	19	М											
		F											
BOOKMAKING	19a	М											
		F											
NUMBERS	19b	M											
		F											
OTHER GAMBLING	19c	M											
		F											
FAMILY/CHILD	20	М											
		F											
DRIVING INFLUENCE	21	М											
		F											

					AG	SE.					RA	CE	
CLASSIFICATIONS OF OFFENSES	UCR	SEX	Under 10	10-12	13-14	15	16	17	тот	WHT	BLK	IND	ASN
LIQUOR LAWS	22	М					1	1	2			2	
		F											
DRUNKENNESS	23	М											
		F											
DISORDERLY CONDUCT	24	М											
		F											
VAGRANCY	25	М											
		F											
ALL OTHER	26	М			1	1	1	2	5			5	
		F						1	1			1	
SUSPICION	27	М											
		F											
CURFEW	28	М											
		F											
RUN-AWAYS	29	М											
		F											
TOTAL BY SEX		М			3	1	5	5	14			14	
		F						2	2			2	
GRAND TOTAL					3	1	5	7	16			16	

### ARSON OFFENSES KNOWN TO LAW ENFORCEMENT

1	2	3	4	5	6	7	8
Property Classification	Offenses Reported or Known to Police (Include Unfounded and attempts)	Unfounded, i.e. False or Baseless Complaints	Number of Actual Offenses (Column 2 Minus Column 3) (Include Attempts)	Total Offenses Cleared by Arrest or Exceptional Means (Include Column 6)	Number of Clearances Involving Only Persons Under 18 Years of Age	Offenses Where Structures Uninhabited, Abandoned, or not Normally in Use	Estimated Value of Property Damage
STRUCTURAL							
A. Single Occupancy Residential: Houses, Townhouses, Duplexes, etc.							
B. Other Residential: Apartments, Tenements, Flats, Hotels, Motels, Inns, Dormitories, Boarding Houses, etc.	1		1				
C. Storage: Barns, Garages, Warehouses, etc.							
D. Industrial/Manufacturing:							
E. Other Commercial: Stores, Restaurants, Offices, etc.							
F. Community/Public: Churches, Jails, Schools, Colleges, Hosptials, etc.							
G. All Other Structure: Out Buildings, Monuments, Buildings Under Constructions, etc.	1		1			1	
TOTAL	2		2			1	
MOBILE							
H. Motor Vehicles: Automoblies, Trucks, Buses, Motorcycles, etc. UCR Definition	4		4	1			\$400
I. Other Mobile Property: Trailers, Recreational Vehicles, Airplanes, Boats, etc.							
TOTAL	4		4	1			\$400
OTHER							
J. TOTAL OTHER Crops, Timber, Fences, Signs, etc.	1		1				\$30
TOTAL	1		1				\$30
GRAND TOTAL	7		7	1		1	\$430

### Calendar Year: 2010

### LAW ENFORCEMENT OFFICERS KILLED OR ASSAULTED

		Ту	pe of W	/eapon				Туре	of Assig	nment			
	Total		Knife or	Other	Hands, fists,	Two-	One-o veh		Detection Special	tive or assgn.	Oti	her	Officer
	assaults by weapon	Firearm	other cutting instru- ment	danger -ous weapon	feet, etc.	officer vehicle	Alone	Asst	Alone	Ast	Alone	Asst	assaults cleared
Type of Activity	А	В	С	D	Е	F	G	Н	- 1	J	K	L	М
Responding to disturbance calls (family quarrels, person with firearm, etc.													
2. Burglaries in progress or pursuing burglary suspects													
3. Robberies in progress or pursuing robbery suspects													
4. Attempting other arrests													
5. Civil disorder (riot, mass disobedience, etc.)													
6. Handling, transporting, custody of prisoners													
7. Investigating suspicious persons or circumstances													
8. Ambush – no warning													
9. Mentally deranged													
10. Traffic pursuits and stops													
11. All other													
12. TOTAL (1-11)													
13. Number with person injury													
14. Number without personal injury													
		-	•			•							
15. TIME OF ASSAULTS	12 AM	2 AM	4 AM	6 AM	8 AM	10 AM	NOON	2 PM	4 PM	6 PM	8 PM	10 PM	UNK

THIS PAGE INTENTIONALLY LEFT BLANK

#### OFFENSES KNOWN TO LAW ENFORCEMENT

(1)	(2)	(3)	(4)	(5)	(6)
Classification of Offense	Offenses Reported	Unfounded Offenses	Actual Offenses	Offenses Cleared	Juveniles Only
CRIMINAL HOMICIDE					
MURDER/NONNEG MANSLAUGHTER					
MANSLAUGHTER BY NEGLIGENCE					
TOTAL					
FORCIBLE RAPE					
RAPE BY FORCE					
ATTEMPTED FORCIBLE RAPE					
TOTAL					
ROBBERY					
FIREARM					
KNIFE/CUTTING INSTRUMENT					
OTHER DANGEROUS WEAPON					
STRONG-ARM (HANDS, FISTS)					
TOTAL					
ASSAULT					
FIREARM					
KNIFE OR CUTTING INSTRUMENT	1		1	1	
OTHER DANGEROUS WEAPON					
HANDS, FIST, FEET, AGGRAVATED					
OTHER ASSAULTS - SIMPLE	23	4	19	8	
TOTAL	24	4	20	9	
BURGLARY					
FORCIBLE ENTRY	10	1	9		
UNLAWFUL ENTRY - NO FORCE					
ATTEMPTED FORCIBLE ENTRY					
TOTAL	10	1	9		
LARCENY-THEFT					
THEFT (EX MOTOR VEHICLE)	23		23	1	
TOTAL	23		23	1	
MOTOR VEHICLE THEFT					
AUTOS	21	1	20	1	
TRUCKS AND BUSES					
OTHER VEHICLES					
TOTAL	21	1	20	1	
GRAND TOTAL	78	6	72	11	

# AGENCY: BRISTOL BAY POLICE DEPARTMENT PROPERTY STOLEN BY CLASSIFICATION

CLASSIFICATION OF OFFENSES	NUMBER OFFE		VALUE OF P	
MURDER/NONNEG MANSLAUGHTER				
FORCIBLE RAPE				
ROBBERY				
HIGHWAY (STREET, ALLEYS, ETC.)				
COMMERCIAL HOUSE				
GAS OR SERVICE STATION				
CONVENIENCE STORE				
RESIDENCE				
BANK				
MISCELLANEOUS				
TOTAL ROBBERY				
BURGLARY				
RESIDENCE (DWELLING)				
NIGHT (6PM-6AM)	2			
DAY (6AM-6PM)	3		\$ 200	
UNKNOWN				
NON-RESIDENCE (STORE ETC.)				
NIGHT (6PM-6AM)	3		\$ 724	
DAY (6AM-6PM)	1		\$ 1,200	
UNKNOWN			, , , , ,	
TOTAL BURGLARY	9		\$ 2,124	
LARCENY-THEFT			<del>•</del> =, · = ·	
\$200 AND OVER	8		\$ 17,600	
\$50 TO \$200	6		\$ 1,017	
UNDER \$50	9		\$ 62	
TOTAL	23		\$ 18,679	
6X. NATURE OF LARCENIES UNDER ITEM 6			Ψ . σ,σ. σ	
POCKET-PICKING				
PURSE-SNATCHING				
SHOPLIFTING				
FROM MOTOR VEHICLE				
MOTOR VEHICLE PARTS & ACCESSORIES				
BICYCLES				
FROM BUILDING(EX C&H)				
FROM COIN-OP MACHINES				
ALL OTHER		23		\$ 18,679
TOTAL LARCENY		23		\$ 18,679
MOTOR VEHICLE THEFT	20	20	\$ 19,000	ψ 10,07 <i>9</i>
STOLEN & RECOVERED LOCALLY	8		Ψ 10,000	
STOLEN & RECOVERED LOCALLY STOLEN LOCALLY & RECOVERED OTHER	0			
TOTAL STOLEN OTHER & RECOVERED LOCAL	8			
STOLEN OTHER & RECOVERED LOCALLY	0			
TOTAL MOTOR VEHICLE THEFT	20		\$ 19,000	
	52		\$ 19,000 \$ 39,803	
GRAND TOTAL	52		φ 39,8U3	

### PROPERTY BY TYPE AND VALUE

Type of Property	Monetary Value of Property	Stolen in Your Jurisdiction
(1)	STOLEN (2)	RECOVERED (3)
CURRENCY, NOTES, ETC.	\$ 1,792	
JEWELRY & PRECIOUS METALS	\$ 5,610	\$ 400
CLOTHING AND FURS	\$ 302	
LOCALLY STOLEN MOTOR VEHICLE	\$ 18,500	\$ 12,000
OFFICE EQUIPMENT	\$ 200	\$ 200
TV, RADIOS, CAMERAS, ETC.	\$ 5,120	\$ 1,000
FIREARMS	\$ 800	
HOUSEHOLD GOODS	\$ 300	
CONSUMABLE GOODS	\$ 179	\$ 129
LIVESTOCK		
MISCELLANEOUS	\$ 7,000	\$ 250
GRAND TOTAL	\$ 39,803	\$ 13,979

									18 Year	s of age	e and ov	/er									RA	CE	
CLASSIFICATIONS	UCR	SEX	18	19	20	21	22	23	24	25	30	35	40	45	50	55	60	65	тот	WHT	BLK	IND	ASN
OF OFFENSES MURDER/NONNEG	01A	М								29	34	39	44	49	54	59	64	ΟV					
MANSLAUGHTER		F																					
MANSLAUGHTER	01B	М																					
BY NEGLIGENCE		F																					
RAPE BY FORCE	02	M																					
		F																					
ROBBERY	03	М																					
		F																					
AGGRAVATED	04	М						1											1		1		
ASSAULT		F																					
BURGLARY	05	М																					
		F																					
LARCENY	06	М				1													1			1	
		F											1						1	1			
MOTOR VEHICLE THEFT	07	М										1							1	1			
		F																					
OTHER ASSAULTS	08	М						2		5	1			2					10	1	1	7	1
		F								2									2			2	
ARSON	09	М																					
		F																					
FORGERY	10	М																					
		F																					
FRAUD	11	М							1										1	1			
		F																					
EMBEZZLEMENT	12	М																					
		F																					
STOLEN PROPERTY	13	М																					
		F																					
VANDALISM	14	М				1		1											2	1		1	
		F																					
WEAPONS	15	М																					
		F																					
PROSTITUTION	16	М																					
		F																					

									18 Yea	rs of age		ver									RA	CE	
CLASSIFICATIONS	UCR	SEV	18	19	20	21	22	23	24	25	30	35	40	45	50	55	60	65	тот	WHT	BLK	IND	ASN
OF OFFENSES			10	19	20	21	22	23	24	29	34	39	44	49	54	59	64	ον		*****	DER	IND	
SEX OFFENSES	17	М											1						1				1
		F																					
DRUG/SALE/MAN	180	М													1				1	1			
		F																					
NARCOTICS	180a																						
		F																					
MARIJUANA	180b	М													1				1	1			
		F																					
SYNTHETIC NARC	180c	М																					
		F																					
OTHER/NON- NARC	180d	М																					
NAICO		F																					
DRUG/POSSESSIO	185	М						1											1		1		
N		F																					
NARCOTICS	185e	М																					
		F																					
MARIJUANA	185f	М						1											1		1		
		F																					
SYNTHETIC	185g	М																					
NARC		F																					
OTHER/NON-	185h																						
NARC		F																					
GAMBLING	19	М																					
GAMBLING	19	F																					
DOOKAAKKINO	40																						
BOOKMAKING	19a	M																					
		F																					
NUMBERS	19b	М																					
		F																					
OTHER GAMBLING	19c	М																					
		F																					
FAMILY/CHILD	20	М																					
		F																					
DRIVING INFLUENCE	21	М			1			1		5	2		1	1	2			1	14	7		7	
		F			1					1									2	1		1	

									10 1001	s or age		701											
										AGE											RA	CE	
CLASSIFICATIONS OF OFFENSES	UCR	SEX	18	19	20	21	22	23	24	25 29	30 34	35 39	40 44	45 49	50 54	55 59	60 64	65 OV	тот	WHT	BLK	IND	ASN
LIQUOR LAWS	22	М	1																1	1			
		F																					
DRUNKENNESS	23	М																					
		F																					
DISORDERLY CONDUCT	24	М					1	1	1		1		2						6	3		2	1
		F																					
VAGRANCY	25	М																					
		F																					
ALL OTHER	26	М											1						1				1
		F				1							1		1				3	1		2	
SUSPICION	27	М																					
		F																					
CURFEW	28	М																					
		F																					
TOTAL BY SEX		М	1		1	2	1	7	2	10	4	1	5	3	3			1	41	16	3	18	4
		F			1	1				3			2		1				8	3		5	
GRAND TOTAL			1		2	3	1	7	2	13	4	1	7	3	4			1	49	19	3	23	4

CLASSIFICATIONS OF OFFENSES   UCR   SEX   Unique   10-12   13-14   15   16   17   TOT   WHT   BLX   NO   ASN			unde	er 18 Ye	ars or a	AC	GE.					RA	CE	
MURDERNONNEG MANSLAUGHTER  D1A  MANSLAUGHTER BY NEGLIGENCE  D1B  M  F  M  M  F  M  M  M  M  M  M  M  M	CLASSIFICATIONS OF OFFENSES	UCR	SEX	Under 10	10-12	13-14	15	16	17	тот	WHT			ASN
MANSLAUGHTER BY NEGLIGENCE    M	MURDER/NONNEG MANSLAUGHTER	01A	М											
F			F											
RAPE BY FORCE  22	MANSLAUGHTER BY NEGLIGENCE	01B	М											
ROBBERY  O3			F											
ROBBERY	RAPE BY FORCE	02	М											
AGGRAVATED ASSAULT  104			F											
AGGRAVATED ASSAULT	ROBBERY	03	М											
BURGLARY  55  M F S S S S S S S S S S S S S S S S S			F											
BURGLARY  05  M F 07  M F 08	AGGRAVATED ASSAULT	04	М											
F			F											
LARCENY  06  M F  07  M  08  F  08  M  08  M	BURGLARY	05	М											
F			F											
MOTOR VEHICLE THEFT  07  M 08  M 09  M 00	LARCENY	06	М											
F			F											
OTHER ASSAULTS  08  M  F  08  M  R  R	MOTOR VEHICLE THEFT	07	М											
FORGERY  10  M  M  M  M  M  M  M  M  M  M  M  M  M			F											
ARSON  OP  M  F  OP  N  F  OP  N  OP  N  OP  N  OP  N  OP  N  OP  OP	OTHER ASSAULTS	08	М											
FORGERY  10  M  F  10  M  F  10  M  F  10  M  F  10  M  M  M  M  M  M  M  M  M  M  M  M  M			F											
FORGERY FORGERY  10  M  N  N  N  N  N  N  N  N  N  N  N  N	ARSON	09	М											
FRAUD    F			F											
FRAUD  11	FORGERY	10	М											
F			F											
EMBEZZLEMENT  12  M  F  N  N  N  N  N  N  N  N  N  N  N  N	FRAUD	11	М											
F			F											
STOLEN PROPERTY  13	EMBEZZLEMENT	12	М											
F       M			F											
VANDALISM  14  M  F  N  N  N  N  N  N  N  N  N  N  N  N	STOLEN PROPERTY	13	М											
WEAPONS       15       M<			F											
WEAPONS         15         M         III         III <td>VANDALISM</td> <td>14</td> <td>М</td> <td></td>	VANDALISM	14	М											
F         M			F											
PROSTITUTION 16 M S S S S S S S S S S S S S S S S S S	WEAPONS	15	М											
			F											
F	PROSTITUTION	16	М											
			F											

SEX OFFENSES  180			unde	er 18 Ye	ears of a									
SEX OFFENSES  180						AC	3E					RA	CE	
F	CLASSIFICATIONS OF OFFENSES	UCR	SEX	Under 10	10-12	13-14	15	16	17	тот	WHT	BLK	IND	ASN
DRUG/SALE/MAN	SEX OFFENSES	17	М											
F														
NARCOTICS    180a   M	DRUG/SALE/MAN	180												
MARIJUANA   180b   M			F											
MARUJUANA    180b   M	NARCOTICS	180a												
SYNTHETIC NARC  180c  F  M  M  M  M  M  M  M  M  M  M  M  M														
SYNTHETIC NARC    180c	MARIJUANA	180b												
F   M   M   M   M   M   M   M   M   M			F											
OTHER/NON-NARC  180  M  F  N  N  N  N  N  N  N  N  N  N  N  N	SYNTHETIC NARC	180c												
F			F											
DRUG/POSSESSION  185	OTHER/NON-NARC	180d	М											
NARCOTICS  1856			F											
NARCOTICS  1856	DRUG/POSSESSION	185	М											
MARIJUANA   185f			F											
MARIJUANA  1851	NARCOTICS	185e												
F			F											
SYNTHETIC NARC  1859 M F OTHER/NON-NARC  1859 M F OTHER/NON-NARC  1859 M F OTHER/NON-NARC  1859 M F OTHER/NON-NARC  1859 M OTHER/NON-NARC  1859 M OTHER/NON-NARC  1859 M OTHER/NON-NARC  1859 M OTHER/NON-NARC  1950 M OTHER/NON-NARC  1960 M OTHER/NON-NARC  1970 M OTHER/NON-NARC  1980 M OTHER/NON-NARC	MARIJUANA	185f	М											
F			F											
OTHER/NON-NARC  185h	SYNTHETIC NARC	185g	М											
F			F											
GAMBLING         19         M         IIIIIIIIIIIIIIIIIIIIIIIIIIIIIIIIIIII	OTHER/NON-NARC	185h	М											
F			F											
BOOKMAKING  19a  M F I I I I I I I I I I I I I I I I I	GAMBLING	19	М											
NUMBERS   19b   M			F											
NUMBERS  19b  M  F  0  0  0  0  0  0  0  0  0  0  0  0	BOOKMAKING	19a	М											
F			F											
OTHER GAMBLING  19c  M  F  OTHER GAMBLING  19c  F  OTHER GAMBLING  19c  F  OTHER GAMBLING  19c  OTHER GAMBLING  19c  OTHER GAMBLING  OTHER GAM	NUMBERS	19b	М											
FAMILY/CHILD 20 M			F											
FAMILY/CHILD 20 M	OTHER GAMBLING	19c	М											
F         I			F											
DRIVING INFLUENCE 21 M	FAMILY/CHILD	20	М											
			F											
	DRIVING INFLUENCE	21	М											
			F											

					AC	GE					RA	CE	
CLASSIFICATIONS OF OFFENSES	UCR	SEX	Under 10	10-12	13-14	15	16	17	тот	WHT	BLK	IND	ASN
LIQUOR LAWS	22	М											
		F											
DRUNKENNESS	23	М											
		F											
DISORDERLY CONDUCT	24	М											
		F											
VAGRANCY	25	М											
		F											
ALL OTHER	26	М											
		F											
SUSPICION	27	М											
		F											
CURFEW	28	М											
		F											
RUN-AWAYS	29	М											
		F											
TOTAL BY SEX		М											
		F											
GRAND TOTAL													

### ARSON OFFENSES KNOWN TO LAW ENFORCEMENT

1	2	3	4	5	6	7	8
Property Classification	Offenses Reported or Known to Police (Include Unfounded and attempts)	Unfounded, i.e. False or Baseless Complaints	Number of Actual Offenses (Column 2 Minus Column 3) (Include Attempts)	Total Offenses Cleared by Arrest or Exceptional Means (Include Column 6)	Number of Clearances Involving Only Persons Under 18 Years of Age	Offenses Where Structures Uninhabited, Abandoned, or not Normally in Use	Estimated Value of Property Damage
STRUCTURAL							
A. Single Occupancy Residential: Houses, Townhouses, Duplexes, etc.							
B. Other Residential: Apartments, Tenements, Flats, Hotels, Motels, Inns, Dormitories, Boarding Houses, etc.							
C. Storage: Barns, Garages, Warehouses, etc.							
D. Industrial/Manufacturing:							
E. Other Commercial: Stores, Restaurants, Offices, etc.							
F. Community/Public: Churches, Jails, Schools, Colleges, Hosptials, etc.							
G. All Other Structure: Out Buildings, Monuments, Buildings Under Constructions, etc.							
TOTAL							
MOBILE							
H. Motor Vehicles: Automoblies, Trucks, Buses, Motorcycles, etc. UCR Definition							
Other Mobile Property:     Trailers, Recreational Vehicles,     Airplanes, Boats, etc.							
TOTAL							
OTHER							
J. TOTAL OTHER Crops, Timber, Fences, Signs, etc.							
TOTAL							
GRAND TOTAL							

#### LAW ENFORCEMENT OFFICERS KILLED OR ASSAULTED

		Ту	pe of W	/eapon				Туре	of Assig	nment			
	Total		Knife or	Other	Hands, fists,	Two-	One-o veh		Detection Special	tive or assgn.	Oti	her	Officer
	assaults by weapon	Firearm	other cutting instru- ment	danger -ous weapon	feet, etc.	officer vehicle	Alone	Asst	Alone	Ast	Alone	Asst	assaults cleared
Type of Activity	А	В	С	D	Е	F	G	Н	- 1	J	K	L	М
Responding to disturbance calls (family quarrels, person with firearm, etc.													
2. Burglaries in progress or pursuing burglary suspects													
3. Robberies in progress or pursuing robbery suspects													
4. Attempting other arrests													
5. Civil disorder (riot, mass disobedience, etc.)													
6. Handling, transporting, custody of prisoners													
7. Investigating suspicious persons or circumstances													
8. Ambush – no warning													
9. Mentally deranged													
10. Traffic pursuits and stops													
11. All other													
12. TOTAL (1-11)													
13. Number with person injury													
14. Number without personal injury													
						J							
15. TIME OF ASSAULTS	12 AM	2 AM	4 AM	6 AM	8 AM	10 AM	NOON	2 PM	4 PM	6 PM	8 PM	10 PM	UNK

15. TIME OF ASSAULTS	12 AM	2 AM	4 AM	6 AM	8 AM	10 AM	NOON	2 PM	4 PM	6 PM	8 PM	10 PM	UNK

THIS PAGE INTENTIONALLY LEFT BLANK

#### OFFENSES KNOWN TO LAW ENFORCEMENT

(1)	(2)	(3)	(4)	(5)	(6)
Classification of Offense	Offenses Reported	Unfounded Offenses	Actual Offenses	Offenses Cleared	Juveniles Only
CRIMINAL HOMICIDE					
MURDER/NONNEG MANSLAUGHTER					
MANSLAUGHTER BY NEGLIGENCE					
TOTAL					
FORCIBLE RAPE					
RAPE BY FORCE					
ATTEMPTED FORCIBLE RAPE					
TOTAL					
ROBBERY					
FIREARM					
KNIFE/CUTTING INSTRUMENT					
OTHER DANGEROUS WEAPON					
STRONG-ARM (HANDS, FISTS)					
TOTAL					
ASSAULT					
FIREARM					
KNIFE OR CUTTING INSTRUMENT	1		1		
OTHER DANGEROUS WEAPON					
HANDS, FIST, FEET, AGGRAVATED	4		4	4	1
OTHER ASSAULTS - SIMPLE	8		8	8	
TOTAL	13		13	12	1
BURGLARY					
FORCIBLE ENTRY					
UNLAWFUL ENTRY - NO FORCE					
ATTEMPTED FORCIBLE ENTRY					
TOTAL					
LARCENY-THEFT					
THEFT (EX MOTOR VEHICLE)	6	1	5	8	
TOTAL	6	1	5	8	
MOTOR VEHICLE THEFT					
AUTOS				1	
TRUCKS AND BUSES				2	
OTHER VEHICLES	1		1	1	
TOTAL	1		1	4	
GRAND TOTAL	20	1	19	24	1

### PROPERTY STOLEN BY CLASSIFICATION

CLASSIFICATION OF OFFENSES	NUMBER OFFE		VALUE OF F	
MURDER/NONNEG MANSLAUGHTER				
FORCIBLE RAPE				
ROBBERY				
HIGHWAY (STREET, ALLEYS, ETC.)				
COMMERCIAL HOUSE				
GAS OR SERVICE STATION				
CONVENIENCE STORE				
RESIDENCE				
BANK				
MISCELLANEOUS				
TOTAL ROBBERY				
BURGLARY				
RESIDENCE (DWELLING)				
NIGHT (6PM-6AM)				
DAY (6AM-6PM)				
UNKNOWN				
NON-RESIDENCE (STORE ETC.)				
NIGHT (6PM-6AM)				
DAY (6AM-6PM)				
UNKNOWN				
TOTAL BURGLARY				
LARCENY-THEFT				
\$200 AND OVER	3		\$ 1,578	
\$50 TO \$200				
UNDER \$50	2			
TOTAL	5		\$ 1,578	
6X. NATURE OF LARCENIES UNDER ITEM 6				
POCKET-PICKING				
PURSE-SNATCHING				
SHOPLIFTING				
FROM MOTOR VEHICLE		1		\$ 1,020
MOTOR VEHICLE PARTS & ACCESSORIES				
BICYCLES				
FROM BUILDING(EX C&H)				
FROM COIN-OP MACHINES				
ALL OTHER		4		\$ 558
TOTAL LARCENY		5		\$ 1,578
MOTOR VEHICLE THEFT	1		\$ 1,500	Ψ .,σ. σ
STOLEN & RECOVERED LOCALLY	1		\$ 1,500	
STOLEN & RECOVERED OTHER	'		Ψ 1,000	
TOTAL STOLEN OTHER & RECOVERED LOCAL	1		\$ 1,500	
STOLEN OTHER & RECOVERED LOCALLY	'		Ψ 1,550	
TOTAL MOTOR VEHICLE THEFT	1		\$ 1,500	
GRAND TOTAL	6		\$ 3,078	
GRAND TOTAL	0		φ 3,070	

### PROPERTY BY TYPE AND VALUE

Type of Property	Monetary Value of Property	Stolen in Your Jurisdiction
(1)	STOLEN (2)	RECOVERED (3)
CURRENCY, NOTES, ETC.		
JEWELRY & PRECIOUS METALS		
CLOTHING AND FURS		
LOCALLY STOLEN MOTOR VEHICLE		
OFFICE EQUIPMENT	\$ 1,020	
TV, RADIOS, CAMERAS, ETC.		
FIREARMS		
HOUSEHOLD GOODS		
CONSUMABLE GOODS	\$ 260	
LIVESTOCK		
MISCELLANEOUS	\$ 1,798	\$ 298
GRAND TOTAL	\$ 3,078	\$ 298

MANSLAUGHTER F					AGE														RA	CE				
MANDRAYSHANDTHE OFFI	CLASSIFICATIONS OF OFFENSES	UCR	SEX	18	19	20	21	22	23	24		30 34				50 54	55 59	60 64	65 OV	тот	WHT	BLK	IND	ASN
MANSLAUGHTER OF THE PRONCE OF	MURDER/NONNEG MANSLAUGHTER	01A	М																					
March Colligence   Fig.   Fi			F																					
AAPERY FORCE    A	MANSLAUGHTER BY NEGLIGENCE	01B	М																					
Mathematical Registration			F																					
Company comp	RAPE BY FORCE	02	М																					
AGGRAVATED																								
ASSAULT	ROBBERY	03																						
ASSAULT    F																								
BURGLARY  OF TO SOME THE SOME	AGGRAVATED ASSAULT	04												1	1								1	
Company   Comp											1									1	1			
LARCENY    Mathematical Region   Mathematica	BURGLARY	05																						
MOTOR VEHICLE THEFT  TH	LABOENN												0								0			
Martial Properties   Martial	LARGENY	06											6							6	б			
THEFT  TH	MOTOR VEHICLE	07																						
OTHER ASSAULTS 08	THEFT	01																						
ARSON PROPERTY PROPER	OTHER ASSAULTS																			0	0			
ARSON 10	OTHER ASSAULTS	08									2	1		1	1				1					
FORGERY  FINAL BY THE STREET TO THE STREET T	ARSON	00												'						3	2		1	
FORGERY  10  M  M  M  M  M  M  M  M  M  M  M  M  M	AROON	03																						
F   F   F   F   F   F   F   F   F   F	FORGERY	10											1							1	1			
FRAUD																								
F   F   F   F   F   F   F   F   F   F	FRAUD	11																						
HARMONIA MATERIAL MAT																								
STOLEN PROPERTY    13	EMBEZZLEMENT	12	М																					
PROPERTY F			F																					
F   S   S   S   S   S   S   S   S   S	STOLEN	13	М																					
HEAPONS    F	FRUPERIY		F																					
MEAPONS    Total Control Contr	VANDALISM	14	М																					
F			F			1														1	1			
PROSTITUTION 16 M	WEAPONS	15	М																					
			F																					
F	PROSTITUTION	16	М																					
			F																					

				18 Years of age and over  AGE															RA	CE			
CLASSIFICATIONS OF OFFENSES	UCR	SEX	18	19	20	21	22	23	24	25 29	30 34	35 39	40 44	45 49	50 54	55 59	60 64	65 OV	тот	WHT	BLK	IND	ASN
SEX OFFENSES	17	М																					
		F																					
DRUG/SALE/MAN	180	М											1						1	1			
		F											1		3				4	4			
NARCOTICS	180a	М											1						1	1			
		F											1		3				4	4			
MARIJUANA	180b	М																					
		F																					
SYNTHETIC NARC	180c	М																					
		F																					
OTHER/NON- NARC	180d	М																					
		F																					
DRUG/POSSESSIO N	185	М								2									2	2			
		F																					
NARCOTICS	185e	М																					
		F																					
MARIJUANA	185f	М								2									2	2			
		F																					
SYNTHETIC NARC	185g	М																					
		F																					
OTHER/NON- NARC	185h	М																					
		F																					
GAMBLING	19	М																					
		F																					
BOOKMAKING	19a	М																					
		F																					
NUMBERS	19b	М																					
		F																					
OTHER GAMBLING	19c	М																					
		F																					
FAMILY/CHILD	20	М																					
		F																					
DRIVING INFLUENCE	21	М			1	1		1		3		2	1		1	1	1	1	13	13			
		F																					

									18 Yeai			/ei											
										AGE											RA	CE	
CLASSIFICATIONS OF OFFENSES	UCR	SEX	18	19	20	21	22	23	24	25 29	30 34	35 39	40 44	45 49	50 54	55 59	60 64	65 OV	тот	WHT	BLK	IND	ASN
LIQUOR LAWS	22	М																					
		F			3								1						4	4			
DRUNKENNESS	23	М																					
		F																					
DISORDERLY CONDUCT	24	М																					
		F				1													1				1
VAGRANCY	25	М																					
		F																					
ALL OTHER	26	М						1		7	4	5	2	1	3		1		24	22		2	
		F			1					1		1							3	3			
SUSPICION	27	М																					
		F																					
CURFEW	28	М																					
		F																					
TOTAL BY SEX		М			1	1		2		13	5	14	5	3	4	1	2	2	53	49		4	
		F			5	1				4		1	3		3				17	15		1	1
GRAND TOTAL					6	2		2		17	5	15	8	3	7	1	2	2	70	64		5	1

	UCR	OFY	under 18 Years or age AGE										
MURDER/NONNEG MANSLAUGHTER		SEX	Under 10	10-12	13-14	15	16	17	тот	WHT	BLK	IND	ASN
	01A	М											
		F											
MANSLAUGHTER BY NEGLIGENCE	01B	М											
		F											
RAPE BY FORCE	02	М											
		F											
ROBBERY	03	М											
	ľ	F											
AGGRAVATED ASSAULT	04	М											
		F			1				1			1	
BURGLARY	05	М											
		F											
LARCENY	06	М		1					1		1		
		F											
MOTOR VEHICLE THEFT	07	М											
		F											
OTHER ASSAULTS	08	М											
		F											
ARSON	09	М											
		F											
FORGERY	10	М											
		F											
FRAUD	11	М											
		F											
EMBEZZLEMENT	12	М											
		F											
STOLEN PROPERTY	13	М											
		F											
VANDALISM	14	М											
		F											
WEAPONS	15	М											
		F											
PROSTITUTION	16	М											
		F											

F			unde	er 18 Ye	ears of a					i	1			
SEX OFFENSES  17						AC	3E					RA	.CE	
F	CLASSIFICATIONS OF OFFENSES	UCR	SEX	Under 10	10-12	13-14	15	16	17	тот	WHT	BLK	IND	ASN
DRUG/SALE/MAN	SEX OFFENSES	17	М											
F			F											
NARCOTICS    180a	DRUG/SALE/MAN	180	М				1			1	1			
F			F											
MARUJUANA  1806	NARCOTICS	180a	М				1			1	1			
F			F											
SYNTHETIC NARC  1806	MARIJUANA	180b												
F			F											
OTHER/NON-NARC         180d         M         F         Image: Control of the cont	SYNTHETIC NARC	180c	М											
F			F											
NARCOTICS	OTHER/NON-NARC	180d	М											
NARCOTICS  1856			F											
NARCOTICS  1856	DRUG/POSSESSION	185	М											
F			F											
MARIJUANA  185f	NARCOTICS	185e	М											
F			F											
SYNTHETIC NARC  1859	MARIJUANA	185f	М											
F			F											
OTHER/NON-NARC  185h M F F GAMBLING  19 M F F NUMBERS  19b M F T OTHER GAMBLING  19c M F T DRIVING INFLUENCE  185h M F F T T T T T T T T T T T T T T T T T T	SYNTHETIC NARC	185g	М											
F			F											
19	OTHER/NON-NARC	185h	М											
F			F											
BOOKMAKING	GAMBLING	19	М											
F			F											
NUMBERS         19b         M         Image: square squar	BOOKMAKING	19a	М											
F			F											
OTHER GAMBLING         19c         M         Image: Minimal content of the c	NUMBERS	19b	М											
F			F											
FAMILY/CHILD         20         M         Image: Month of the control of the	OTHER GAMBLING	19c	М											
DRIVING INFLUENCE 21 M			F											
DRIVING INFLUENCE 21 M	FAMILY/CHILD	20	М											
			F											
F	DRIVING INFLUENCE	21	М											
			F											

			10 10		AG	BE					RA	CE	
CLASSIFICATIONS OF OFFENSES	UCR	SEX	Under 10	10-12	13-14	15	16	17	тот	WHT	BLK	IND	ASN
LIQUOR LAWS	22	М											
		F											
DRUNKENNESS	23	М											
		F											
DISORDERLY CONDUCT	24	М											
		F											
VAGRANCY	25	М											
		F											
ALL OTHER	26	М											
		F											
SUSPICION	27	М											
		F											
CURFEW	28	М											
		F											
RUN-AWAYS	29	М											
		F											
TOTAL BY SEX		М		1		1			2	1	1		
		F			1				1			1	
GRAND TOTAL				1	1	1			3	1	1	1	

### ARSON OFFENSES KNOWN TO LAW ENFORCEMENT

1	2	3	4	5	6	7	8
Property Classification	Offenses Reported or Known to Police (Include Unfounded and attempts)	Unfounded, i.e. False or Baseless Complaints	Number of Actual Offenses (Column 2 Minus Column 3) (Include Attempts)	Total Offenses Cleared by Arrest or Exceptional Means (Include Column 6)	Number of Clearances Involving Only Persons Under 18 Years of Age	Offenses Where Structures Uninhabited, Abandoned, or not Normally in Use	Estimated Value of Property Damage
STRUCTURAL							
A. Single Occupancy Residential: Houses, Townhouses, Duplexes, etc.							
B. Other Residential: Apartments, Tenements, Flats, Hotels, Motels, Inns, Dormitories, Boarding Houses, etc.							
C. Storage: Barns, Garages, Warehouses, etc.							
D. Industrial/Manufacturing:							
E. Other Commercial: Stores, Restaurants, Offices, etc.							
F. Community/Public: Churches, Jails, Schools, Colleges, Hosptials, etc.							
G. All Other Structure: Out Buildings, Monuments, Buildings Under Constructions, etc.							
TOTAL							
MOBILE							
H. Motor Vehicles: Automoblies, Trucks, Buses, Motorcycles, etc. UCR Definition							
Other Mobile Property:     Trailers, Recreational Vehicles,     Airplanes, Boats, etc.							
TOTAL							
OTHER							
J. TOTAL OTHER Crops, Timber, Fences, Signs, etc.							
TOTAL							
GRAND TOTAL		_					

### LAW ENFORCEMENT OFFICERS KILLED OR ASSAULTED

		Ту	pe of V	/eapon				Туре	of Assig	nment			
	Total		Knife or	Other	Hands, fists,	Two-	One-o veh		Detection Special	tive or assgn.	Oti	her	Officer
	assaults by weapon	Firearm	other cutting instru- ment	danger -ous weapon	feet, etc.	officer vehicle	Alone	Asst	Alone	Ast	Alone	Asst	assaults cleared
Type of Activity	А	В	С	D	Е	F	G	Н	- 1	J	K	L	М
Responding to disturbance calls (family quarrels, person with firearm, etc.													
2. Burglaries in progress or pursuing burglary suspects													
3. Robberies in progress or pursuing robbery suspects													
4. Attempting other arrests													
5. Civil disorder (riot, mass disobedience, etc.)													
6. Handling, transporting, custody of prisoners													
7. Investigating suspicious persons or circumstances													
8. Ambush – no warning													
9. Mentally deranged													
10. Traffic pursuits and stops													
11. All other													
12. TOTAL (1-11)													
13. Number with person injury													
14. Number without personal injury													
		-	•			•							
15. TIME OF ASSAULTS	12 AM	2 AM	4 AM	6 AM	8 AM	10 AM	NOON	2 PM	4 PM	6 PM	8 PM	10 PM	UNK

THIS PAGE INTENTIONALLY LEFT BLANK

### OFFENSES KNOWN TO LAW ENFORCEMENT

(1)	(2)	(3)	(4)	(5)	(6)
Classification of Offense	Offenses Reported	Unfounded Offenses	Actual Offenses	Offenses Cleared	Juveniles Only
CRIMINAL HOMICIDE					
MURDER/NONNEG MANSLAUGHTER					
MANSLAUGHTER BY NEGLIGENCE					
TOTAL					
FORCIBLE RAPE					
RAPE BY FORCE					
ATTEMPTED FORCIBLE RAPE					
TOTAL					
ROBBERY					
FIREARM					
KNIFE/CUTTING INSTRUMENT					
OTHER DANGEROUS WEAPON					
STRONG-ARM (HANDS, FISTS)					
TOTAL					
ASSAULT					
FIREARM					
KNIFE OR CUTTING INSTRUMENT					
OTHER DANGEROUS WEAPON					
HANDS, FIST, FEET, AGGRAVATED	11		11	11	
OTHER ASSAULTS - SIMPLE	33		33	31	
TOTAL	44		44	42	
BURGLARY					
FORCIBLE ENTRY	2		2	2	
UNLAWFUL ENTRY - NO FORCE	1		1	1	
ATTEMPTED FORCIBLE ENTRY					
TOTAL	3		3	3	
LARCENY-THEFT					
THEFT (EX MOTOR VEHICLE)	10		10	10	
TOTAL	10		10	10	
MOTOR VEHICLE THEFT					
AUTOS	1		1	1	
TRUCKS AND BUSES					
OTHER VEHICLES					
TOTAL	1		1	1	
GRAND TOTAL	58		58	56	

### PROPERTY STOLEN BY CLASSIFICATION

CLASSIFICATION OF OFFENSES	NUMBER OFFE		VALUE OF P	
MURDER/NONNEG MANSLAUGHTER				
FORCIBLE RAPE				
ROBBERY				
HIGHWAY (STREET, ALLEYS, ETC.)				
COMMERCIAL HOUSE				
GAS OR SERVICE STATION				
CONVENIENCE STORE				
RESIDENCE				
BANK				
MISCELLANEOUS				
TOTAL ROBBERY				
BURGLARY				
RESIDENCE (DWELLING)				
NIGHT (6PM-6AM)	2		\$ 10	
DAY (6AM-6PM)				
UNKNOWN				
NON-RESIDENCE (STORE ETC.)				
NIGHT (6PM-6AM)	1			
DAY (6AM-6PM)				
UNKNOWN				
TOTAL BURGLARY	3		\$ 10	
LARCENY-THEFT				
\$200 AND OVER	2		\$ 2,500	
\$50 TO \$200	3		\$ 335	
UNDER \$50	5		\$ 25	
TOTAL	10		\$ 2,860	
6X. NATURE OF LARCENIES UNDER ITEM 6				
POCKET-PICKING				
PURSE-SNATCHING				
SHOPLIFTING				
FROM MOTOR VEHICLE				
MOTOR VEHICLE PARTS & ACCESSORIES		2		\$ 130
BICYCLES				
FROM BUILDING(EX C&H)		6		\$ 2,675
FROM COIN-OP MACHINES				
ALL OTHER		2		\$ 55
TOTAL LARCENY		10		\$ 2,860
MOTOR VEHICLE THEFT	1			
STOLEN & RECOVERED LOCALLY				
STOLEN LOCALLY & RECOVERED OTHER				
TOTAL STOLEN OTHER & RECOVERED LOCAL				
STOLEN IN OTHER JURIS & RECOVERED LOCALLY				
TOTAL MOTOR VEHICLE THEFT	1			
GRAND TOTAL	14		\$ 2,870	

### PROPERTY BY TYPE AND VALUE

Type of Property	Monetary Value of Property	Stolen in Your Jurisdiction
(1)	STOLEN (2)	RECOVERED (3)
CURRENCY, NOTES, ETC.	\$ 2,730	\$ 1,475
JEWELRY & PRECIOUS METALS		
CLOTHING AND FURS		
LOCALLY STOLEN MOTOR VEHICLE		
OFFICE EQUIPMENT	\$ 25	
TV, RADIOS, CAMERAS, ETC.		
FIREARMS		
HOUSEHOLD GOODS		
CONSUMABLE GOODS	\$ 10	
LIVESTOCK		
MISCELLANEOUS	\$ 105	\$ 105
GRAND TOTAL	\$ 2,870	\$ 1,580

									10 real	AGE		CI									RA	CE	
CLASSIFICATIONS OF OFFENSES	UCR	SEX	18	19	20	21	22	23	24	25 29	30 34	35 39	40 44	45 49	50 54	55 59	60 64	65 OV	тот	WHT	BLK	IND	ASN
MURDER/NONNEG MANSLAUGHTER	01A	М								29	34	39	44	49	34	39	04	OV					
WANSLAUGITEK		F																					
MANSLAUGHTER BY NEGLIGENCE	01B	М																					
		F																					
RAPE BY FORCE	02	М																					
		F																					
ROBBERY	03	М																					
		F																					
AGGRAVATED ASSAULT	04	М						2				1		1		1			5	1		4	
		F								1	1	2							4	2		2	
BURGLARY	05	М					1												1			1	
		F																					
LARCENY	06	М					1												1			1	
		F																					
MOTOR VEHICLE THEFT	07	М																					
		F																					
OTHER ASSAULTS	08	М				1	1	1		1			2	1	1				8	3		5	
		F								1	1				1				3	1		2	
ARSON	09	M																					
5000507		F																					
FORGERY	10	M F																					
FRAUD	11	М																					
ITRAOD	''	F																					
EMBEZZLEMENT	12	M																					
		F																					
STOLEN	13	М																					
PROPERTY		F																					
VANDALISM	14	М																					
		F																					
WEAPONS	15	М																					
		F																					
PROSTITUTION	16	М																					
		F																					
	<u> </u>			<u> </u>	<u> </u>	<b>I</b>	l	L	L	L			<b> </b>	<b>I</b>		<u> </u>						<u> </u>	ш

									18 Yea		e and ov	/er										<b>0</b> F	
										AGE											RA		
CLASSIFICATIONS OF OFFENSES	UCR	SEX	18	19	20	21	22	23	24	25 29	30 34	35 39	40 44	45 49	50 54	55 59	60 64	65 OV	тот	WHT	BLK	IND	ASN
SEX OFFENSES	17	М																					
		F																					
DRUG/SALE/MAN	180	М												2					2	2			
		F																					
NARCOTICS	180a	М												2					2	2			
		F																					
MARIJUANA	180b	М																					
		F																					
SYNTHETIC NARC	180c	М																					
		F																					
OTHER/NON- NARC	180d	М																					
NAICO		F																					
DRUG/POSSESSIO	185	М							1		1			2					4	3		1	
N		F												1					1			1	
NARCOTICS	185e	М																					
		F																					
MARIJUANA	185f	М							1		1			2					4	3		1	
		F												1					1			1	
SYNTHETIC	185g	М																					
NARC		F																					
OTHER/NON-	185h																						
NARC		F																					
GAMBLING	19	M																					
CAMBLING		F																					
BOOKMAKING	19a	M																					
DOUGH HAIR	'3"	F																					
NUMBERS	19b	M																					
THOMBENO	'	F																					
OTHER	19c	М																					
GAMBLING	190																						
EAANI VIOLIII B		F																					
FAMILY/CHILD	20	M																					
		F																					
DRIVING INFLUENCE	21	М				1			1	2			4	2		2			12	7	1	4	
		F	1				1				1	1			1	1			6	4		2	

### AGENCY: CRAIG POLICE DEPARTMENT Calendar Year: 2010

										AGE											RA	CE	
CLASSIFICATIONS OF OFFENSES	UCR	SEX	18	19	20	21	22	23	24	25 29	30 34	35 39	40 44	45 49	50 54	55 59	60 64	65 OV	тот	WHT	BLK	IND	ASN
LIQUOR LAWS	22	М			7														7	6		1	
		F																					
DRUNKENNESS	23	М																					
		F																					
DISORDERLY CONDUCT	24	М					1	2			1			1					5	3		2	
		F																					
VAGRANCY	25	М																					
		F																					
ALL OTHER	26	М			1	2	3	5	2	4	7	1	3	4	1	2			35	16		19	
		F				3	1	1			6	4			3				18	7	1	9	1
SUSPICION	27	М																					
		F																					
CURFEW	28	М																					
		F																					
TOTAL BY SEX		М			8	4	7	10	4	7	9	2	9	13	2	5			80	41	1	38	
		F	1			3	2	1		2	9	7		1	5	1			32	14	1	16	1
GRAND TOTAL			1		8	7	9	11	4	9	18	9	9	14	7	6			112	55	2	54	1

			10 10		AC	GE					RA	CE	
CLASSIFICATIONS OF OFFENSES	UCR	SEX	Under 10	10-12	13-14	15	16	17	тот	WHT	BLK	IND	ASN
MURDER/NONNEG MANSLAUGHTER	01A	М											
		F											
MANSLAUGHTER BY NEGLIGENCE	01B	М											
		F											
RAPE BY FORCE	02	М											
		F											
ROBBERY	03	М											
		F											
AGGRAVATED ASSAULT	04	М											
		F											
BURGLARY	05	М											
		F											
LARCENY	06	М											
		F											
MOTOR VEHICLE THEFT	07	М											
		F											
OTHER ASSAULTS	08	М											
		F											
ARSON	09	М											
		F											
FORGERY	10	М											
		F											
FRAUD	11	М											
		F											
EMBEZZLEMENT	12	М											
		F											
STOLEN PROPERTY	13	М											
		F											
VANDALISM	14	М											
		F											
WEAPONS	15	М											
		F											
PROSTITUTION	16	М											
		F											

F			unde	er 18 Ye	ars of a									
SEX OFFENSES  17						AC	3E					RA	CE	
F	CLASSIFICATIONS OF OFFENSES	UCR	SEX	Under 10	10-12	13-14	15	16	17	тот	WHT	BLK	IND	ASN
NARCOTICS	SEX OFFENSES	17												
F														
NARCOTICS  180a  M F  MARIJUANA  180b M F  SYNTHETIC NARC  180c M F  OTHER, NON-NARC  180d M F  ORUGYPOSSESSION  185 M F  NARCOTICS  1856 M F  SYNTHETIC NARC  1859 M F  OTHER, NON-NARC  1859 M F  SYNTHETIC NARC  1859 M F  SYNTHETIC NARC  1859 M F  OTHER, NON-NARC  190 M F  OTHER, AMBLING  190 M F  OTHER, OTHER, OTHER, NON-NARC  190 M F  OTHER,	DRUG/SALE/MAN	180												
F														
MARIJUANA 180b M F	NARCOTICS	180a												
F	144 R. W. W. W.	4001												
SYNTHETIC NARC  1806	MARIJUANA	180b												
F														
OTHER/NON-NARC  180d M F F DRUG/POSSESSION  185 M F F NARCOTICS  185e M F F NARIJUANA  185f M F F SYNTHETIC NARC  185g M F F SYNTHETIC NARC  185h M F F SOMBLING  190 M F T DOKKMAKING  190 M F T OTHER GAMBLING  190 M T T T T T T T T T T T T T T T T T T T	SYNTHETIC NARC	180c												
F			F											
185   M	OTHER/NON-NARC	180d	М											
F														
NARCOTICS  185e  M F  MARIJUANA  186f M F  SYNTHETIC NARC  185g M F  OTHER/NON-NARC  185h M F  OTHER/NON-MARC  199 M F  NUMBERS  190 M F  OTHER GAMBLING  190 M F  OTHER GA	DRUG/POSSESSION	185												
F														
MARIJUANA  185f M F F SYNTHETIC NARC  185g M F F OTHER/NON-NARC  185h M F F SAMBLING  19 M F NUMBERS  19b M F OTHER GAMBLING  19c M F SAMILY/CHILD  20 M DRIVING INFLUENCE  21 M	NARCOTICS	185e												
F			F											
SYNTHETIC NARC  1859	MARIJUANA	185f	М											
F			F											
OTHER/NON-NARC  185h M	SYNTHETIC NARC	185g	М											
F			F											
19   M	OTHER/NON-NARC	185h	М											
F			F											
BOOKMAKING	GAMBLING	19												
F			F											
NUMBERS 19b M	BOOKMAKING	19a	М											
F			F											
OTHER GAMBLING 19c M F	NUMBERS	19b												
F F F F F F F F F F F F F F F F F F F			F											
FAMILY/CHILD  20 M  F  DRIVING INFLUENCE  21 M	OTHER GAMBLING	19c												
F DRIVING INFLUENCE 21 M			F											
DRIVING INFLUENCE 21 M	FAMILY/CHILD	20	М											
			F											
F	DRIVING INFLUENCE	21	М											
			F											

					AG	SE.					RA	CE	
CLASSIFICATIONS OF OFFENSES	UCR	SEX	Under 10	10-12	13-14	15	16	17	тот	WHT	BLK	IND	ASN
LIQUOR LAWS	22	М											
		F					1		1			1	
DRUNKENNESS	23	М											
		F											
DISORDERLY CONDUCT	24	М											
		F											
VAGRANCY	25	М											
		F											
ALL OTHER	26	М											
		F											
SUSPICION	27	М											
		F											
CURFEW	28	М											
		F											
RUN-AWAYS	29	М											
		F											
TOTAL BY SEX		М											
		F					1		1			1	
GRAND TOTAL							1		1			1	

### ARSON OFFENSES KNOWN TO LAW ENFORCEMENT

or K (Inclu	enses Reported nown to Police ude Unfounded nd attempts)	Unfounded, i.e. False or Baseless Complaints	Number of Actual Offenses (Column 2 Minus Column 3) (Include Attempts)	Total Offenses Cleared by Arrest or Exceptional Means (Include Column 6)	Number of Clearances Involving Only Persons Under 18 Years of Age	Offenses Where Structures Uninhabited, Abandoned, or not Normally in Use	Estimated Value of Property Damage
A. Single Occupancy Residential: Houses, Townhouses, Duplexes, etc.  B. Other Residential: Apartments, Tenements, Flats, Hotels, Motels, Inns, Dormitories,							
Houses, Townhouses, Duplexes, etc.  B. Other Residential: Apartments, Tenements, Flats, Hotels, Motels, Inns, Dormitories,							
Apartments, Tenements, Flats, Hotels, Motels, Inns, Dormitories,							
C. Storage: Barns, Garages, Warehouses, etc.							
D. Industrial/Manufacturing:							
E. Other Commercial: Stores, Restaurants, Offices, etc.							
F. Community/Public: Churches, Jails, Schools, Colleges, Hosptials, etc.							
G. All Other Structure: Out Buildings, Monuments, Buildings Under Constructions, etc.							
TOTAL							
MOBILE							
H. Motor Vehicles: Automoblies, Trucks, Buses, Motorcycles, etc. UCR Definition							
I. Other Mobile Property: Trailers, Recreational Vehicles, Airplanes, Boats, etc.							
TOTAL							
OTHER							
J. TOTAL OTHER Crops, Timber, Fences, Signs, etc.							
TOTAL							
GRAND TOTAL							

#### LAW ENFORCEMENT OFFICERS KILLED OR ASSAULTED

		Ту	pe of W	/eapon				Туре	of Assig	nment			
	Total		Knife or	Other	Hands, fists,	Two-	One-o veh		Detection Special	tive or assgn.	Oti	her	Officer
	assaults by weapon	Firearm	other cutting instru- ment	danger -ous weapon	feet, etc.	officer vehicle	Alone	Asst	Alone	Ast	Alone	Asst	assaults cleared
Type of Activity	А	В	С	D	Е	F	G	Н	-	J	K	L	М
Responding to disturbance calls (family quarrels, person with firearm, etc.													
2. Burglaries in progress or pursuing burglary suspects													
3. Robberies in progress or pursuing robbery suspects													
4. Attempting other arrests													
5. Civil disorder (riot, mass disobedience, etc.)													
6. Handling, transporting, custody of prisoners													
7. Investigating suspicious persons or circumstances													
8. Ambush – no warning													
9. Mentally deranged													
10. Traffic pursuits and stops													
11. All other													
12. TOTAL (1-11)													
13. Number with person injury													
14. Number without personal injury													
						J							
15. TIME OF ASSAULTS	12 AM	2 AM	4 AM	6 AM	8 AM	10 AM	NOON	2 PM	4 PM	6 PM	8 PM	10 PM	UNK

15. TIME OF ASSAULTS	12 AM	2 AM	4 AM	6 AM	8 AM	10 AM	NOON	2 PM	4 PM	6 PM	8 PM	10 PM	UNK

THIS PAGE INTENTIONALLY LEFT BLANK

#### OFFENSES KNOWN TO LAW ENFORCEMENT

(1)	(2)	(3)	(4)	(5)	(6)
Classification of Offense	Offenses Reported	Unfounded Offenses	Actual Offenses	Offenses Cleared	Juveniles Only
CRIMINAL HOMICIDE					
MURDER/NONNEG MANSLAUGHTER					
MANSLAUGHTER BY NEGLIGENCE					
TOTAL					
FORCIBLE RAPE					
RAPE BY FORCE	28	2	26	23	1
ATTEMPTED FORCIBLE RAPE	5		5	3	
TOTAL	33	2	31	26	1
ROBBERY					
FIREARM					
KNIFE/CUTTING INSTRUMENT					
OTHER DANGEROUS WEAPON					
STRONG-ARM (HANDS, FISTS)					
TOTAL					
ASSAULT					
FIREARM	1		1		
KNIFE OR CUTTING INSTRUMENT	1		1	1	
OTHER DANGEROUS WEAPON	2		2	2	
HANDS, FIST, FEET, AGGRAVATED	20		20	18	
OTHER ASSAULTS - SIMPLE	78		78	74	1
TOTAL	102		102	95	1
BURGLARY					
FORCIBLE ENTRY					
UNLAWFUL ENTRY - NO FORCE	5		5	1	
ATTEMPTED FORCIBLE ENTRY					
TOTAL	5		5	1	
LARCENY-THEFT					
THEFT (EX MOTOR VEHICLE)	62	6	56	23	1
TOTAL	62	6	56	23	1
MOTOR VEHICLE THEFT					
AUTOS	5	1	4	2	
TRUCKS AND BUSES	1		1	1	
OTHER VEHICLES	4	1	3		
TOTAL	10	2	8	3	
GRAND TOTAL	212	10	202	148	3

# AGENCY: DILLINGHAM POLICE DEPARTMENT PROPERTY STOLEN BY CLASSIFICATION

CLASSIFICATION OF OFFENSES	NUMBER OFFE		VALUE OF F	
MURDER/NONNEG MANSLAUGHTER				
FORCIBLE RAPE	31			
ROBBERY				
HIGHWAY (STREET, ALLEYS, ETC.)				
COMMERCIAL HOUSE				
GAS OR SERVICE STATION				
CONVENIENCE STORE				
RESIDENCE				
BANK				
MISCELLANEOUS				
TOTAL ROBBERY				
BURGLARY				
RESIDENCE (DWELLING)				
NIGHT (6PM-6AM)	2		\$ 2	
DAY (6AM-6PM)	3		\$ 65	
UNKNOWN				
NON-RESIDENCE (STORE ETC.)				
NIGHT (6PM-6AM)				
DAY (6AM-6PM)				
UNKNOWN				
TOTAL BURGLARY	5		\$ 67	
LARCENY-THEFT			* -	
\$200 AND OVER	30		\$ 33,704	
\$50 TO \$200	10		\$ 1,213	
UNDER \$50	16		\$ 93	
TOTAL	56		\$ 35,010	
6X. NATURE OF LARCENIES UNDER ITEM 6			+,	
POCKET-PICKING				
PURSE-SNATCHING				
SHOPLIFTING		4		\$ 74
FROM MOTOR VEHICLE		4		\$ 1,300
MOTOR VEHICLE PARTS & ACCESSORIES		2		\$ 3,100
BICYCLES				, , , , ,
FROM BUILDING(EX C&H)		11		\$ 8,152
FROM COIN-OP MACHINES				ψ 0,102
ALL OTHER		35		\$ 22,384
TOTAL LARCENY		56		\$ 35,010
MOTOR VEHICLE THEFT	8		\$ 72,900	Ψ σσ,σ.σ
STOLEN & RECOVERED LOCALLY	4		¥ · =,000	
STOLEN LOCALLY & RECOVERED OTHER	1		\$ 6,599	
TOTAL STOLEN OTHER & RECOVERED LOCAL	5		\$ 6,599	
STOLEN OTHER & RECOVERED LOCALLY	<u> </u>		Ψ 0,000	
TOTAL MOTOR VEHICLE THEFT	8		\$ 72,900	
GRAND TOTAL	100		\$ 107,977	
GRAND TOTAL	100		ψ 101,311	

### PROPERTY BY TYPE AND VALUE

Type of Property	Monetary Value of Property	Stolen in Your Jurisdiction
(1)	STOLEN (2)	RECOVERED (3)
CURRENCY, NOTES, ETC.	\$ 8,006	\$ 850
JEWELRY & PRECIOUS METALS	\$ 1,020	
CLOTHING AND FURS	\$ 1,641	
LOCALLY STOLEN MOTOR VEHICLE	\$ 72,900	\$ 59,399
OFFICE EQUIPMENT	\$ 2,720	
TV, RADIOS, CAMERAS, ETC.		
FIREARMS	\$ 301	\$ 1
HOUSEHOLD GOODS	\$ 822	\$ 75
CONSUMABLE GOODS	\$ 122	
LIVESTOCK		
MISCELLANEOUS	\$ 20,445	\$ 419
GRAND TOTAL	\$ 107,977	\$ 60,744

OF OFFENSES	UCR			18 Years of age and over  AGE																			
OF OFFENSES MURDER/NONNEG	UCR																				RA		
MURDER/NONNEG ( MANSLAUGHTER		SEX	18	19	20	21	22	23	24	25 29	30 34	35 39	40 44	45 49	50 54	55 59	60 64	65 OV	тот	WHT	BLK	IND	ASN
	01A	М																					
		F																					
MANSLAUGHTER C BY NEGLIGENCE	01B	М																					
	Ī	F																					
RAPE BY FORCE	02	М	1		1	1			1		2			1		1			8	2		6	
	Ī	F																					
ROBBERY	03	М																					
	Ī	F																					
AGGRAVATED ASSAULT	04	М	1		1	1	1	1		4		1		3					13	3		10	
	Ī	F						1	1										2			2	
BURGLARY	05	М																					
	Ī	F																					
LARCENY	06	М	1			1			1	2	2	1			1				9	4		5	
	Ī	F							1	1				2					4			4	
MOTOR VEHICLE THEFT	07	М		1			1												2			2	
	ľ	F																					
OTHER ASSAULTS	08	М	1		3	4	4	1	1	5	3	3	3	3	3	2	2	1	39	8	1	30	
	Ī	F	1		1	1		3		6	3	1	1	1	2				20	4		16	
ARSON	09	М																					
	Ī	F																					
FORGERY	10	М																					
	Ī	F																					
FRAUD	11	М					1												1			1	
	Ī	F								1	1								2	1		1	
EMBEZZLEMENT	12	М																					
	Ī	F																					
STOLEN PROPERTY	13	М																					
	Ī	F																					
VANDALISM	14	М				2		2		2		1							7	3		4	
	İ	F							1	1									2			2	
WEAPONS	15	М																					
	İ	F																					
PROSTITUTION	16	М																					
	ľ	F																					

										18 Yea	rs of age		/er									D.A.	CE	
SEX OFFENSES 17																								
Particular	OF OFFENSES			18	19	20	21	22	23	24	29	34	39		45 49	50 54	55 59	60 64	65 OV			BLK		ASN
DRIVINGALEMAN    10	SEX OFFENSES	17									1	1	1							3	1		2	
NARCOTICS 1866 M M M M M M M M M M M M M M M M M M																								
MARCUTICS    Marcutics   Marcu	DRUG/SALE/MAN	180																						
MARCULIANA  MARCUL																								
MARJUANA  1806  M  M  M  M  M  M  M  M  M  M  M  M  M	NARCOTICS	180a																						
NARCOTICS  1856  M  M  M  M  M  M  M  M  M  M  M  M  M		100																						
SYNTHETIC NARC  NA	MARIJUANA	1806																						
NARC  OTHERNON- NARC  OR  F																								
OTHERNON- NARC  NARC  180  M  M  N  N  N  N  N  N  N  N  N  N  N	NARC	180c																						
NARC    F																								
DRUG/POSSESSIO   185	OTHER/NON- NARC	180d																						
NARCOTICS 1856 M																								
NARCOTICS 1859 M		185											1		2	1	1			5	2		3	
MARIJUANA  185f M F			F						1											1	1			
MARIJUANA    185f   M	NARCOTICS	185e																						
F			F																					
SYNTHETIC NARC   1859   M	MARIJUANA	185f																						
NARC F			F																					
OTHERNON- NARC    185	SYNTHETIC NARC	185g	М																					
NARC   F			F																					
CAMBLING   19	OTHER/NON- NARC	185h	М										1		2	1	1			5	2		3	
F			F						1											1	1			
BOOKMAKING   19a   M	GAMBLING	19	М																					
NUMBERS   19b   M			F																					
NUMBERS 19b M	BOOKMAKING	19a	М																					
F			F																					
OTHER GAMBLING  19c M	NUMBERS	19b	М																					
GAMBLING       F       Image: Control of the co			F																					
F	OTHER GAMBLING	19c	М																					
F 1 1 1 1 1 1 1 1 1 8 6 2 I			F																					
DRIVING INFLUENCE 21 M 1 1 1 1 1 2 1 1 8 6 2	FAMILY/CHILD	20	М																					
INFLUENCE			F									1								1	1			
	DRIVING INFLUENCE	21	М						1	1		1	1		1	2		1		8	6		2	
, ,,,,,,,,,,,,,,,,,,,,,,,,,,,,,,,,,,,,,			F	1			1		1					1						4	1		3	

									18 Year			/ei											
										AGE											RA	CE	
CLASSIFICATIONS OF OFFENSES	UCR	SEX	18	19	20	21	22	23	24	25 29	30 34	35 39	40 44	45 49	50 54	55 59	60 64	65 OV	тот	WHT	BLK	IND	ASN
LIQUOR LAWS	22	М	1				3			1								1	6	1		5	
		F																					
DRUNKENNESS	23	М	2		1														3			3	
		F	3	2															5			5	
DISORDERLY CONDUCT	24	М																					
		F				1					1								2	1		1	
VAGRANCY	25	М																					
		F																					
ALL OTHER	26	М		2	2	2	6	1	2	5	3		1	5	3	1		1	34	5		29	
		F	1		1	3	2				3	3		1					14	3		11	
SUSPICION	27	М																					
		F																					
CURFEW	28	М																					
		F																					
TOTAL BY SEX		М	7	3	8	11	16	6	6	20	12	9	4	15	10	5	3	3	138	35	1	102	
		F	6	2	2	6	2	6	3	9	9	4	2	4	2				57	12		45	
GRAND TOTAL			13	5	10	17	18	12	9	29	21	13	6	19	12	5	3	3	195	47	1	147	

		unde	er 18 Ye	ars 01 6	AC	GE .					RA	CE	
CLASSIFICATIONS OF OFFENSES	UCR	SEX	Under 10	10-12	13-14	15	16	17	тот	WHT	BLK	IND	ASN
MURDER/NONNEG MANSLAUGHTER	01A	М											
		F											
MANSLAUGHTER BY NEGLIGENCE	01B	М											
		F											
RAPE BY FORCE	02	М											
		F											
ROBBERY	03	М											
		F											
AGGRAVATED ASSAULT	04	М											
		F											
BURGLARY	05	М											
		F											
LARCENY	06	М				1	1		2			2	
		F											
MOTOR VEHICLE THEFT	07	М											
		F											
OTHER ASSAULTS	08	М		1		1		1	3		1	2	
		F											
ARSON	09	М											
		F											
FORGERY	10	М											
		F											
FRAUD	11	М											
		F						1	1			1	
EMBEZZLEMENT	12	М											
		F											
STOLEN PROPERTY	13	М											
		F											
VANDALISM	14	М											
		F					1		1	1			
WEAPONS	15	М											
		F											
PROSTITUTION	16	М											
		F											
<b>1</b>													

		unae	er 18 Ye	ars or a									
					AC	GE					RA	.CE	
CLASSIFICATIONS OF OFFENSES	UCR	SEX	Under 10	10-12	13-14	15	16	17	тот	WHT	BLK	IND	ASN
SEX OFFENSES	17	М											
		F											
DRUG/SALE/MAN	180	М											
		F											
NARCOTICS	180a	М											
		F											
MARIJUANA	180b	М											
		F											
SYNTHETIC NARC	180c	М											
		F											
OTHER/NON-NARC	180d	М											
		F											
DRUG/POSSESSION	185	М			1				1			1	
		F											
NARCOTICS	185e	М											
		F											
MARIJUANA	185f	М											
		F											
SYNTHETIC NARC	185g	М											
		F											
OTHER/NON-NARC	185h	М			1				1			1	
		F											
GAMBLING	19	М											
		F											
BOOKMAKING	19a	М											
		F											
NUMBERS	19b	М											
		F											
OTHER GAMBLING	19c	М											
		F											
FAMILY/CHILD	20	М											
		F											
DRIVING INFLUENCE	21	М											
		F											

					AC	GE .					RA	CE	
CLASSIFICATIONS OF OFFENSES	UCR	SEX	Under 10	10-12	13-14	15	16	17	тот	WHT	BLK	IND	ASN
LIQUOR LAWS	22	М											
		F											
DRUNKENNESS	23	М					1	1	2			2	
		F			2	2	1	4	9	1		8	
DISORDERLY CONDUCT	24	М											
		F											
VAGRANCY	25	М											
		F											
ALL OTHER	26	М					1	1	2	2			
		F				2	1		3	1		2	
SUSPICION	27	М											
		F											
CURFEW	28	М			1		1		2			2	
		F											
RUN-AWAYS	29	М											
		F											
TOTAL BY SEX		М		1	2	2	4	3	12	2	1	9	
		F			2	4	3	5	14	3		11	
GRAND TOTAL				1	4	6	7	8	26	5	1	20	

### ARSON OFFENSES KNOWN TO LAW ENFORCEMENT

1	2	3	4	5	6	7	8
Property Classification	Offenses Reported or Known to Police (Include Unfounded and attempts)	Unfounded, i.e. False or Baseless Complaints	Number of Actual Offenses (Column 2 Minus Column 3) (Include Attempts)	Total Offenses Cleared by Arrest or Exceptional Means (Include Column 6)	Number of Clearances Involving Only Persons Under 18 Years of Age	Offenses Where Structures Uninhabited, Abandoned, or not Normally in Use	Estimated Value of Property Damage
STRUCTURAL							
A. Single Occupancy Residential: Houses, Townhouses, Duplexes, etc.							
B. Other Residential: Apartments, Tenements, Flats, Hotels, Motels, Inns, Dormitories, Boarding Houses, etc.							
C. Storage: Barns, Garages, Warehouses, etc.							
D. Industrial/Manufacturing:							
E. Other Commercial: Stores, Restaurants, Offices, etc.							
F. Community/Public: Churches, Jails, Schools, Colleges, Hosptials, etc.							
G. All Other Structure: Out Buildings, Monuments, Buildings Under Constructions, etc.							
TOTAL							
MOBILE							
H. Motor Vehicles: Automoblies, Trucks, Buses, Motorcycles, etc. UCR Definition							
Other Mobile Property:     Trailers, Recreational Vehicles,     Airplanes, Boats, etc.							
TOTAL							
OTHER							
J. TOTAL OTHER Crops, Timber, Fences, Signs, etc.							
TOTAL							
GRAND TOTAL							

#### LAW ENFORCEMENT OFFICERS KILLED OR ASSAULTED

		Ту	pe of W	/eapon		Type of Assignment							
	Total		Knife or	Other	Hands, fists,	Two-	One-o		Detection Special	tive or assgn.	Otl	her	Officer
	assaults by weapon	Firearm	other cutting instru- ment	danger -ous weapon	feet, etc.	officer vehicle	Alone	Asst	Alone	Ast	Alone	Asst	assaults cleared
Type of Activity	А	В	С	D	Е	F	G	Η	_	J	K	L	M
Responding to disturbance calls (family quarrels, person with firearm, etc.	4				4		3	1					4
2. Burglaries in progress or pursuing burglary suspects													
3. Robberies in progress or pursuing robbery suspects													
4. Attempting other arrests													
5. Civil disorder (riot, mass disobedience, etc.)													
6. Handling, transporting, custody of prisoners	1				1							1	1
7. Investigating suspicious persons or circumstances													
8. Ambush – no warning													
9. Mentally deranged													
10. Traffic pursuits and stops													
11. All other													
12. TOTAL (1-11)	5				5		3	1				1	5
13. Number with person injury	2				2								
14. Number without personal injury	3				3								
						ı							
15. TIME OF ASSAULTS	12 AM	2 AM	4 AM	6 AM	8 AM	10 AM	NOON	2 PM	4 PM	6 PM	8 PM	10 PM	UNK
	1	2						1				1	

THIS PAGE INTENTIONALLY LEFT BLANK

### OFFENSES KNOWN TO LAW ENFORCEMENT

(1)	(2)	(3)	(4)	(5)	(6)
Classification of Offense	Offenses Reported	Unfounded Offenses	Actual Offenses	Offenses Cleared	Juveniles Only
CRIMINAL HOMICIDE					
MURDER/NONNEG MANSLAUGHTER					
MANSLAUGHTER BY NEGLIGENCE					
TOTAL					
FORCIBLE RAPE					
RAPE BY FORCE					
ATTEMPTED FORCIBLE RAPE					
TOTAL					
ROBBERY					
FIREARM					
KNIFE/CUTTING INSTRUMENT					
OTHER DANGEROUS WEAPON					
STRONG-ARM (HANDS, FISTS)					
TOTAL					
ASSAULT					
FIREARM					
KNIFE OR CUTTING INSTRUMENT					
OTHER DANGEROUS WEAPON					
HANDS, FIST, FEET, AGGRAVATED	1		1	1	
OTHER ASSAULTS - SIMPLE	8	1	7	5	
TOTAL	9	1	8	6	
BURGLARY					
FORCIBLE ENTRY	1		1		
UNLAWFUL ENTRY - NO FORCE					
ATTEMPTED FORCIBLE ENTRY					
TOTAL	1		1		
LARCENY-THEFT					
THEFT (EX MOTOR VEHICLE)	11	4	7	3	
TOTAL	11	4	7	3	
MOTOR VEHICLE THEFT					
AUTOS	3	3			
TRUCKS AND BUSES					
OTHER VEHICLES					
TOTAL	3	3			
GRAND TOTAL	24	8	16	9	

### PROPERTY STOLEN BY CLASSIFICATION

CLASSIFICATION OF OFFENSES	NUMBER OFFE		VALUE OF P	
MURDER/NONNEG MANSLAUGHTER				
FORCIBLE RAPE				
ROBBERY				
HIGHWAY (STREET, ALLEYS, ETC.)				
COMMERCIAL HOUSE				
GAS OR SERVICE STATION				
CONVENIENCE STORE				
RESIDENCE				
BANK				
MISCELLANEOUS				
TOTAL ROBBERY				
BURGLARY				
RESIDENCE (DWELLING)				
NIGHT (6PM-6AM)				
DAY (6AM-6PM)				
UNKNOWN				
NON-RESIDENCE (STORE ETC.)				
NIGHT (6PM-6AM)				
DAY (6AM-6PM)				
UNKNOWN	1		\$ 300	
TOTAL BURGLARY	1		\$ 300	
LARCENY-THEFT				
\$200 AND OVER	2		\$ 3,750	
\$50 TO \$200	2		\$ 212	
UNDER \$50	3		\$ 34	
TOTAL	7		\$ 3,996	
6X. NATURE OF LARCENIES UNDER ITEM 6				
POCKET-PICKING				
PURSE-SNATCHING				
SHOPLIFTING		1		\$ 62
FROM MOTOR VEHICLE		1		\$ 150
MOTOR VEHICLE PARTS & ACCESSORIES				
BICYCLES				
FROM BUILDING(EX C&H)				
FROM COIN-OP MACHINES				
ALL OTHER		5		\$ 3,784
TOTAL LARCENY		7		\$ 3,996
MOTOR VEHICLE THEFT				
STOLEN & RECOVERED LOCALLY				
STOLEN LOCALLY & RECOVERED OTHER				
TOTAL STOLEN OTHER & RECOVERED LOCAL				
STOLEN IN OTHER JURIS & RECOVERED LOCALLY				
TOTAL MOTOR VEHICLE THEFT				
GRAND TOTAL	8		\$ 4,296	

### PROPERTY BY TYPE AND VALUE

Type of Property	Monetary Value of Property	Stolen in Your Jurisdiction
(1)	STOLEN (2)	RECOVERED (3)
CURRENCY, NOTES, ETC.	\$ 275	
JEWELRY & PRECIOUS METALS	\$ 33	\$ 33
CLOTHING AND FURS		
LOCALLY STOLEN MOTOR VEHICLE		
OFFICE EQUIPMENT	\$ 50	
TV, RADIOS, CAMERAS, ETC.	\$ 700	\$ 400
FIREARMS		
HOUSEHOLD GOODS		
CONSUMABLE GOODS	\$ 29	\$ 29
LIVESTOCK		
MISCELLANEOUS	\$ 3,209	
GRAND TOTAL	\$ 4,296	\$ 462

									18 Year	AGE		CI									RA	CE	
CLASSIFICATIONS OF OFFENSES	UCR	SEX	18	19	20	21	22	23	24	25 29	30 34	35 39	40	45 49	50 54	55 59	60	65 OV	тот	WHT	BLK	IND	ASN
MURDER/NONNEG	01A	М								29	34	39	44	49	54	59	64	OV					
MANSLAUGHTER		F																					
MANSLAUGHTER	01B	М																					
BY NEGLIGENCE		F																					
RAPE BY FORCE	02	М																					
		F																					
ROBBERY	03	М																					
		F																					
AGGRAVATED ASSAULT	04	М																					
7.007.02.		F					1												1			1	
BURGLARY	05	М																					
		F																					
LARCENY	06	М		1							1	1	1						4	3		1	
		F									1								1	1			
MOTOR VEHICLE THEFT	07	М																					
		F																					
OTHER ASSAULTS	08	М										1			2				3	3			
		F								1									1			1	
ARSON	09	М																					
		F																					
FORGERY	10	М								1									1	1			
50.440		F																					
FRAUD	11	М											1		1	1			3	2		1	
EMBEZZLEMENT	12	F M																					
LIVIDLZZLLIVILINI	12	F																					
STOLEN	13	M																					
PROPERTY		F																					
VANDALISM	14	М																					
		F																					
WEAPONS	15	M		1	1					1					1				4	3	1		
		F			1			1											2	1		1	
PROSTITUTION	16	М																					
		F																					
				<u> </u>	<u> </u>	<u> </u>	<u> </u>	<u> </u>	<u> </u>	<u> </u>				<u> </u>				<b>I</b>					Ш

									18 Yea		e and ov	/er											
										AGE											RA	CE	
CLASSIFICATIONS OF OFFENSES	UCR		18	19	20	21	22	23	24	25 29	30 34	35 39	40 44	45 49	50 54	55 59	60 64	65 OV	тот	WHT	BLK	IND	ASN
SEX OFFENSES	17	М																					
		F																					
DRUG/SALE/MAN	180	М								1		1					1	1	4			4	
		F							1				1						2			2	
NARCOTICS	180a	М										1							1			1	
		F																					
MARIJUANA	180b	М								1							1	1	3			3	
		F							1				1						2			2	
SYNTHETIC NARC	180c	М																					
NAICO		F																					
OTHER/NON-	180d	М																					
NARC		F																					
DRUG/POSSESSIO	185	М	1	2	1			4	1	4	4	1	1		1	1			21	9	1	11	
N 		F					1		1				2						4	2		2	
NARCOTICS	185e	М						1			1								2	1		1	
		F																					
MARIJUANA	185f	М	1	2	1			3	1	3	3	1	1		1	1			18	7	1	10	
		F					1						2						3	1		2	
SYNTHETIC	185g	М																					
NARC		F							1										1	1			
OTHER/NON-	185h								'	1									1	1			
NARC	10011									'										'			
		F																					
GAMBLING	19	М																					
		F																					
BOOKMAKING	19a	М																					
		F																					
NUMBERS	19b	М																					
		F																					
OTHER GAMBLING	19c	М																					
		F																					
FAMILY/CHILD	20	М																					
		F																					
DRIVING INFLUENCE	21	М		1				2		6	1	1	4		1	2			18	13	1	4	
		F								4		1	1	2					8	6		2	

### AGENCY: FAIRBANKS AIRPORT POLICE Calendar Year: 2010

										AGE											RA	CE	
CLASSIFICATIONS OF OFFENSES	UCR	SEX	18	19	20	21	22	23	24	25 29	30 34	35 39	40 44	45 49	50 54	55 59	60 64	65 OV	тот	WHT	BLK	IND	ASN
LIQUOR LAWS	22	М		1	1	4	1				3		1		4		2	2	19	5		14	
		F	2	2	1					2									7	2		5	
DRUNKENNESS	23	М																					
		F																					
DISORDERLY CONDUCT	24	М																					
		F																					
VAGRANCY	25	М																					
		F																					
ALL OTHER	26	М		2	2			3	1	5	6	4	5		7	1	1	2	39	21	2	16	
		F		1	2	1	4	2	1	6	1	1							19	10		9	
SUSPICION	27	М																					
		F																					
CURFEW	28	М																					
		F																					
TOTAL BY SEX		М	1	8	5	4	1	9	2	18	15	9	13		17	5	4	5	116	60	5	51	
		F	2	3	4	1	6	3	3	13	2	2	4	2					45	22		23	
GRAND TOTAL			3	11	9	5	7	12	5	31	17	11	17	2	17	5	4	5	161	82	5	74	

F			unde	er 18 Ye	ars or a	AC	GE .					RA	CE	
F	CLASSIFICATIONS OF OFFENSES	UCR	SEX	Under 10	10-12	13-14	15	16	17	тот	WHT	BLK	IND	ASN
MANSLAUGHTER BY NEGLIGENCE  OIB  M  F  OID  RAPE BY FORCE  O2  M  F  O3  M  F  O4  ASGRAVATED ASSAULT  O4  M  F  O5  M  F  O6  M  F  O7  M  O7  M  O7  M  O7  M  O7  M  F  O7  M  O7  O7	MURDER/NONNEG MANSLAUGHTER	01A	M											
F			F											
RAPE BY FORCE  02	MANSLAUGHTER BY NEGLIGENCE	01B	М											
F			F											
ROBBERY  03	RAPE BY FORCE	02	М											
F			F											
AGGRAVATED ASSAULT  04	ROBBERY	03	М											
BURGLARY  05			F											
BURGLARY  05  M  F  06  M  F  07  M  MOTOR VEHICLE THEFT  07  M  F  08  M  F  09  M  F  00  F	AGGRAVATED ASSAULT	04	М											
F			F											
ARSON 09 M	BURGLARY	05	М											
F			F											
MOTOR VEHICLE THEFT  07  M  F  07  M  F  07  M  F  08  M  F  ARSON  09  M  F  07  M  09  M  07  08  M  08  09  09  09  09  09  09  09  09  09	LARCENY	06	М											
F			F											
OTHER ASSAULTS  08	MOTOR VEHICLE THEFT	07	М											
F			F											
ARSON 09 M	OTHER ASSAULTS	08	М											
FORGERY  10 M F F F F F F F F F F F F F F F F F F F			F											
FORGERY  10  M  F  F  11  M  F  11  M  F  12  M  F  13  M  F  STOLEN PROPERTY  13  M  F  VANDALISM  14  M  F  WEAPONS  15  M  F  PROSTITUTION  16  M  M  M  M  M  M  M  M  M  M  M  M  M	ARSON	09	М											
FRAUD  11			F											
FRAUD  11	FORGERY	10	М											
F			F											
EMBEZZLEMENT  12  M  F  STOLEN PROPERTY  13  M  F  VANDALISM  14  M  F  WEAPONS  15  M  F  PROSTITUTION  16  M  M  M  M  M  M  M  M  M  M  M  M  M	FRAUD	11	М											
F			F											
STOLEN PROPERTY	EMBEZZLEMENT	12	М											
F			F											
VANDALISM         14         M         F         IIIIIIIIIIIIIIIIIIIIIIIIIIIIIIIIIIII	STOLEN PROPERTY	13	М											
F			L											
WEAPONS 15 M F PROSTITUTION 16 M	VANDALISM	14												
PROSTITUTION 16 M			F											
PROSTITUTION 16 M	WEAPONS	15	М											
			F											
	PROSTITUTION	16	М											
			F											

F			unde	er 18 Ye	ears of a									
SEX OFFENSES  17						AC	3E					RA	CE	
F	CLASSIFICATIONS OF OFFENSES	UCR	SEX	Under 10	10-12	13-14	15	16	17	тот	WHT	BLK	IND	ASN
NARCOTICS	SEX OFFENSES	17												
F														
NARCOTICS  180a  M F  MARIJUANA  180b M F  SYNTHETIC NARC  180c M F  OTHER, NON-NARC  180d M F  ORUGYPOSSESSION  185 M F  NARCOTICS  1856 M F  SYNTHETIC NARC  1859 M F  OTHER, NON-NARC  1859 M F  SYNTHETIC NARC  1859 M F  SYNTHETIC NARC  1859 M F  OTHER, NON-NARC  190 M F  OTHER, NON-NARC  190 M F  OTHER, NON-NARC  190 M F  OTHER, NON-NARC  190 M F  OTHER, OTHER, NON-NARC  190 M F  OTHER, OTHER, OTHER, NON-NARC  190 M F  OTHER, OTHER	DRUG/SALE/MAN	180												
F														
MARIJUANA 180b M F	NARCOTICS	180a												
F														
SYNTHETIC NARC  1806	MARIJUANA	180b												
F														
OTHER/NON-NARC  180d M F F DRUG/POSSESSION  185 M F F NARCOTICS  185e M F F NARIJUANA  185f M F F SYNTHETIC NARC  185g M F F SYNTHETIC NARC  185h M F F SOMBLING  190 M F SOMB	SYNTHETIC NARC	180c												
F			F											
185   M	OTHER/NON-NARC	180d	М											
F														
NARCOTICS  185e  M F  MARIJUANA  186f M F  SYNTHETIC NARC  185g M F  OTHER/NON-NARC  185h M F  OTHER/NON-MARC  199 M F  NUMBERS  190 M F  OTHER GAMBLING  190 M F  OTHER GA	DRUG/POSSESSION	185												
F														
MARIJUANA  185f M F F SYNTHETIC NARC  185g M F F OTHER/NON-NARC  185h M F F SAMBLING  19 M F NUMBERS  19b M F OTHER GAMBLING  19c M F SAMILY/CHILD  20 M DRIVING INFLUENCE  21 M	NARCOTICS	185e												
F			F											
SYNTHETIC NARC  1859	MARIJUANA	185f	М											
F			F											
OTHER/NON-NARC  185h M	SYNTHETIC NARC	185g	М											
F			F											
19   M	OTHER/NON-NARC	185h	М											
F			F											
BOOKMAKING	GAMBLING	19												
F			F											
NUMBERS 19b M	BOOKMAKING	19a	М											
F			F											
OTHER GAMBLING 19c M F	NUMBERS	19b												
F F F F F F F F F F F F F F F F F F F			F											
FAMILY/CHILD  20 M  F  DRIVING INFLUENCE  21 M	OTHER GAMBLING	19c												
F DRIVING INFLUENCE 21 M			F											
DRIVING INFLUENCE 21 M	FAMILY/CHILD	20	М											
			F											
F	DRIVING INFLUENCE	21	М											
			F											

			AGE								RA	CE	
CLASSIFICATIONS OF OFFENSES	UCR	SEX	Under 10	10-12	13-14	15	16	17	тот	WHT	BLK	IND	ASN
LIQUOR LAWS	22	М						1	1	1			
		F											
DRUNKENNESS	23	М											
		F											
DISORDERLY CONDUCT	24	М											
		F											
VAGRANCY	25	М											
		F											
ALL OTHER	26	М						1	1		1		
		F											
SUSPICION	27	М											
		F											
CURFEW	28	М											
		F											
RUN-AWAYS	29	М											
		F											
TOTAL BY SEX		М						2	2	1	1		
		F											
GRAND TOTAL								2	2	1	1		

### ARSON OFFENSES KNOWN TO LAW ENFORCEMENT

Property Classification  Offenses Reported or Known to Police (Include Unfounded and attempts)  STRUCTURAL  A. Single Occupancy Residential: Houses, Townhouses, Duplexes, etc.  B. Other Residential: Apartments, Tenements, Flats, Hotels, Motels, Inns, Dormitories, Boarding Houses, etc.  C. Storage: Barns, Garages, Warehouses, etc.  D. Industrial/Manufacturing:  E. Other Commercial: Stores, Restaurants, Offices, etc.  F. Community/Public: Churches, Jails, Schools, Colleges, Hospitals, etc.  G. All Other Structure:	Number of Actual Offenses (Column 2 Minus Column	Total Offenses Cleared by Arrest or	Number of Clearances	Offenses	
A. Single Occupancy Residential: Houses, Townhouses, Duplexes, etc.  B. Other Residential: Apartments, Tenements, Flats, Hotels, Motels, Inns, Dormitories, Boarding Houses, etc.  C. Storage: Barns, Garages, Warehouses, etc.  D. Industrial/Manufacturing:  E. Other Commercial: Stores, Restaurants, Offices, etc.  F. Community/Public: Churches, Jails, Schools, Colleges, Hosptials, etc.  G. All Other Structure:	3) (Include Attempts)	Exceptional Means (Include Column 6)	Involving Only Persons Under 18 Years of Age	Where Structures Uninhabited, Abandoned, or not Normally in Use	Estimated Value of Property Damage
Houses, Townhouses, Duplexes, etc.  B. Other Residential: Apartments, Tenements, Flats, Hotels, Motels, Inns, Dormitories, Boarding Houses, etc.  C. Storage: Barns, Garages, Warehouses, etc.  D. Industrial/Manufacturing:  E. Other Commercial: Stores, Restaurants, Offices, etc.  F. Community/Public: Churches, Jails, Schools, Colleges, Hosptials, etc.  G. All Other Structure:					
Apartments, Tenements, Flats, Hotels, Motels, Inns, Dormitories, Boarding Houses, etc.  C. Storage: Barns, Garages, Warehouses, etc.  D. Industrial/Manufacturing:  E. Other Commercial: Stores, Restaurants, Offices, etc.  F. Community/Public: Churches, Jails, Schools, Colleges, Hosptials, etc.  G. All Other Structure:					
Barns, Garages, Warehouses, etc.  D. Industrial/Manufacturing:  E. Other Commercial: Stores, Restaurants, Offices, etc.  F. Community/Public: Churches, Jails, Schools, Colleges, Hosptials, etc.  G. All Other Structure:					
E. Other Commercial: Stores, Restaurants, Offices, etc.  F. Community/Public: Churches, Jails, Schools, Colleges, Hosptials, etc.  G. All Other Structure:					
Stores, Restaurants, Offices, etc.  F. Community/Public: Churches, Jails, Schools, Colleges, Hosptials, etc.  G. All Other Structure:					
Churches, Jails, Schools, Colleges, Hosptials, etc.  G. All Other Structure:					
Out Buildings, Monuments, Buildings Under Constructions, etc.					
TOTAL					
MOBILE					
H. Motor Vehicles: Automoblies, Trucks, Buses, Motorcycles, etc. UCR Definition					
I. Other Mobile Property: Trailers, Recreational Vehicles, Airplanes, Boats, etc.					
TOTAL					
OTHER					
J. TOTAL OTHER Crops, Timber, Fences, Signs, etc.					
TOTAL					
GRAND TOTAL					

### LAW ENFORCEMENT OFFICERS KILLED OR ASSAULTED

		Ту	pe of V	/eapon		Type of Assignment  One-officer Detective or							
	Total		Knife or	Other	Hands, fists,	Two-	One-o veh		Detection Special		Otl	her	Officer
	assaults by weapon	Firearm	other cutting instru- ment	danger -ous weapon	feet, etc.	officer vehicle	Alone	Asst	Alone	Ast	Alone	Asst	assaults cleared
Type of Activity	А	В	С	D	Е	F	G	Н	- 1	J	K	L	М
Responding to disturbance calls (family quarrels, person with firearm, etc.	1				1			1					1
2. Burglaries in progress or pursuing burglary suspects													
3. Robberies in progress or pursuing robbery suspects													
4. Attempting other arrests													
5. Civil disorder (riot, mass disobedience, etc.)													
6. Handling, transporting, custody of prisoners													
7. Investigating suspicious persons or circumstances													
8. Ambush – no warning													
9. Mentally deranged													
10. Traffic pursuits and stops													
11. All other													
12. TOTAL (1-11)	1				1			1					1
13. Number with person injury													
14. Number without personal injury	1				1								
						•							
15. TIME OF ASSAULTS	12 AM	2 AM	4 AM	6 AM	8 AM	10 AM	NOON	2 PM	4 PM	6 PM	8 PM	10 PM	UNK
					1								

THIS PAGE INTENTIONALLY LEFT BLANK

#### OFFENSES KNOWN TO LAW ENFORCEMENT

(1)	(2)	(3)	(4)	(5)	(6)
Classification of Offense	Offenses Reported	Unfounded Offenses	Actual Offenses	Offenses Cleared	Juveniles Only
CRIMINAL HOMICIDE					
MURDER/NONNEG MANSLAUGHTER	1	1			
MANSLAUGHTER BY NEGLIGENCE	1		1		
TOTAL	2	1	1		
FORCIBLE RAPE					
RAPE BY FORCE	72	5	67	4	
ATTEMPTED FORCIBLE RAPE	3		3		
TOTAL	75	5	70	4	
ROBBERY					
FIREARM	7	1	6	1	
KNIFE/CUTTING INSTRUMENT	4		4	1	
OTHER DANGEROUS WEAPON	3		3	1	
STRONG-ARM (HANDS, FISTS)	21	1	20	3	
TOTAL	35	2	33	6	
ASSAULT					
FIREARM	27	3	24	16	1
KNIFE OR CUTTING INSTRUMENT	61	3	58	35	1
OTHER DANGEROUS WEAPON	63		63	24	
HANDS, FIST, FEET, AGGRAVATED	37	1	36	22	1
OTHER ASSAULTS - SIMPLE	963	59	904	362	31
TOTAL	1151	66	1085	459	34
BURGLARY					
FORCIBLE ENTRY	79	1	78	5	
UNLAWFUL ENTRY - NO FORCE	66	1	65	4	
ATTEMPTED FORCIBLE ENTRY	6		6		
TOTAL	151	2	149	9	
LARCENY-THEFT					
THEFT (EX MOTOR VEHICLE)	1144	27	1117	110	16
TOTAL	1144	27	1117	110	16
MOTOR VEHICLE THEFT					
AUTOS	57	4	53	12	1
TRUCKS AND BUSES	27	1	26	4	
OTHER VEHICLES	22		22		
TOTAL	106	5	101	16	1
GRAND TOTAL	2664	108	2556	604	51

CLASSIFICATION OF OFFENSES	NUMBER OFFE		VALUE OF P	
MURDER/NONNEG MANSLAUGHTER				
FORCIBLE RAPE	70			
ROBBERY				
HIGHWAY (STREET, ALLEYS, ETC.)	9		\$ 1,047	
COMMERCIAL HOUSE	1			
GAS OR SERVICE STATION				
CONVENIENCE STORE				
RESIDENCE	4		\$ 400	
BANK	1			
MISCELLANEOUS	18		\$ 67,098	
TOTAL ROBBERY	33		\$ 68,545	
BURGLARY				
RESIDENCE (DWELLING)				
NIGHT (6PM-6AM)	40		\$ 5,591	
DAY (6AM-6PM)	35		\$ 17,814	
UNKNOWN	24		\$ 64,973	
NON-RESIDENCE (STORE ETC.)				
NIGHT (6PM-6AM)	12		\$ 1,949	
DAY (6AM-6PM)	14		\$ 1,839	
UNKNOWN	24		\$ 67,359	
TOTAL BURGLARY	149		\$ 159,525	
LARCENY-THEFT				
\$200 AND OVER	200		\$ 395,932	
\$50 TO \$200	74		\$ 8,349	
UNDER \$50	843		\$ 1,224	
TOTAL	1117		\$ 405,505	
6X. NATURE OF LARCENIES UNDER ITEM 6				
POCKET-PICKING		11		\$ 5,804
PURSE-SNATCHING		7		\$ 1,415
SHOPLIFTING		161		\$ 13,020
FROM MOTOR VEHICLE		225		\$ 49,172
MOTOR VEHICLE PARTS & ACCESSORIES		13		\$ 4,011
BICYCLES		69		\$ 8,388
FROM BUILDING(EX C&H)		274		\$ 86,942
FROM COIN-OP MACHINES		3		\$ 228
ALL OTHER		354		\$ 236,525
TOTAL LARCENY		1117		\$ 405,505
MOTOR VEHICLE THEFT	101		\$ 942,021	<u> </u>
STOLEN & RECOVERED LOCALLY	50			
STOLEN LOCALLY & RECOVERED OTHER	11			
TOTAL STOLEN OTHER & RECOVERED LOCAL	61			
STOLEN IN OTHER JURIS & RECOVERED LOCALLY	3			
TOTAL MOTOR VEHICLE THEFT	101		\$ 942,021	
GRAND TOTAL	1471		\$ 1,575,596	

### PROPERTY BY TYPE AND VALUE

Type of Property	Monetary Value of Property	Stolen in Your Jurisdiction
(1)	STOLEN (2)	RECOVERED (3)
CURRENCY, NOTES, ETC.	\$ 116,679	\$ 56
JEWELRY & PRECIOUS METALS	\$ 121,516	\$ 68
CLOTHING AND FURS	\$ 4,140	\$ 1,444
LOCALLY STOLEN MOTOR VEHICLE	\$ 1,055,949	\$ 304,350
OFFICE EQUIPMENT		
TV, RADIOS, CAMERAS, ETC.	\$ 39,745	\$ 2,859
FIREARMS	\$ 11,790	\$ 850
HOUSEHOLD GOODS	\$ 1,817	\$ 20
CONSUMABLE GOODS	\$ 7,136	\$ 1,442
LIVESTOCK		
MISCELLANEOUS	\$ 216,824	\$ 14,805
GRAND TOTAL	\$ 1,575,596	\$ 325,894

			18 Years of age and over  AGE  ( 18															RA	CE				
CLASSIFICATIONS	UCR	SEX	18	19	20	21	22	23	24	25	30	35	40	45	50	55	60	65	тот	WHT	BLK	IND	ASN
OF OFFENSES MURDER/NONNEG	01A	М								29	34	39	44	49	54	59	64	ov					
MANSLAUGHTER		F																					
MANSLAUGHTER	01B	М																					
BY NEGLIGENCE		F																					
RAPE BY FORCE	02	М					1			1				1					3			3	
		F																					
ROBBERY	03	М	2		2		2			4			1						11	4	2	2	3
		F		1						1									2	1			1
AGGRAVATED ASSAULT	04	М		1	2	3	1	2	2	13	12	2	2	6					46	21	9	15	1
		F	2	1	2	4	2	2			3	2	1		1				20	8	3	9	
BURGLARY	05	М			1	2	2			2	1	1		1	1				11	6	2	3	
		F			1						1	1							3	1		2	
LARCENY	06	М	5	8	14	7	7	2	2	27	9	11	10	10	4	1			117	59	13	39	6
		F	5	6	2	2	1	4	1	8	5	1	5	3	2	2	1		48	35	2	10	1
MOTOR VEHICLE THEFT	07	М	3	1	2	5		1		1	1		1	1					16	11	2	3	
		F						1			1								2	2			
OTHER ASSAULTS	08	М	4	6	7	9	4	15	13	56	31	24	22	25	15	9	2	2	244	112	38	91	3
		F	2	6	2	4	4	6	3	13	14	11	5	7	2		1		80	35	6	37	2
ARSON	09	М																					
		F																					
FORGERY	10	М				1						1							2	1	1		
		F								1	1		1						3	2		1	
FRAUD	11	M								1			4	1					2	2			
EMBEZZLEMENT	12	F											1						1	1			
EIVIDEZZLEIVIEINI	12	M F										1							1	1			
STOLEN	13	M										,								,			
PROPERTY		 F																					
VANDALISM	14	M		3		3	2	1	1	5	7	2	3	4	2		1	1	35	14	3	18	
VALUE	'-	F	1	J	1			2	'		2		<u> </u>	1	_			<u> </u>	7	3	J	4	
WEAPONS	15	M	·	1	1		4	5	1	9	2	2		1		1	1	2	30	22	4	4	
		F			•						_	_				·							
PROSTITUTION	16	M																					
		F											1	2	1				4				4
				]																			ш

		18 Years of age and over  AGE											RACE										
CLASSIFICATIONS OF OFFENSES	UCR		18	19	20	21	22	23	24	25 29	30 34	35 39	40 44	45 49	50 54	55 59	60 64	65 OV	тот	WHT	BLK	IND	ASN
SEX OFFENSES	17	M						1		1	1	2			1	1			7	3		4	
		F												1					1			1	
DRUG/SALE/MAN	180	М									2		1						3		3		
		F				1													1	1			
NARCOTICS	180a	М																					
		F																					
MARIJUANA	180b	М											1						1		1		
		F																					
SYNTHETIC NARC	180c	М									2								2		2		
		F				1													1	1			
OTHER/NON- NARC	180d	М																					
		F																					
DRUG/POSSESSIO N	185	М	5	10	5	6	4	2	4	20	7	6	7	4	5	3			88	49	18	21	
		F	1		2		3	1		1	4	4	3	4	2	1	1		27	13	2	12	
NARCOTICS	185e	М			2	1	1		1	5	2	1	2	1	3				19	7	6	6	
		F									1	1	2	2	2				8	3	1	4	
MARIJUANA	185f	М	4	9	3	5	3	2	3	15	5	4	4	3	2	3			65	39	11	15	
		F	1		2		2	1		1	2	1	1	2		1	1		15	8	1	6	
SYNTHETIC NARC	185g	М		1								1	1						3	2	1		
		F					1				1	2							4	2		2	
OTHER/NON- NARC	185h	М	1																1	1			
		F																					
GAMBLING	19	М																					
		F																					
BOOKMAKING	19a	М																					
		F																					
NUMBERS	19b	М																					
		F																					
OTHER GAMBLING	19c	М																					
		F																					
FAMILY/CHILD	20	М				1		1	1	2			1	3					9	7	1	1	
		F						1					1		1				3	3			
DRIVING INFLUENCE	21	М	1	6	5	13	13	13	7	38	24	19	13	21	21	9	5	3	211	151	22	36	2
		F	2		1	7	9	4	5	14	18	8	14	7	3	3	1	1	97	57	10	27	3

#### AGENCY: FAIRBANKS POLICE DEPARTMENT

#### Calendar Year: 2010

									10 100	AGE	e and o										RA	CE	
					ı		<u> </u>						ı	ı									
CLASSIFICATIONS OF OFFENSES	UCR	SEX	18	19	20	21	22	23	24	25 29	30 34	35 39	40 44	45 49	50 54	55 59	60 64	65 OV	тот	WHT	BLK	IND	ASN
LIQUOR LAWS	22	М	1	1	2	2	1		1	4	2	1		2	4		1		22	7	2	13	
		F	3	1	2	1	1			1			2	1					12	6		6	
DRUNKENNESS	23	М	9	13	25	6	3	5	2	33	18	27	28	55	40	29	11	5	309	37	9	262	1
		F	1	8	8	3	3	4		16	11	20	16	44	26	10	5	1	176	23	3	150	
DISORDERLY CONDUCT	24	М	4	3	4	9	3	2	6	21	11	8	2	12	8	1			94	33	10	51	
		F	1		1	2	1	1	1	8	2	3	2	1	1				24	11		13	
VAGRANCY	25	М				2				2			1		2				7	2	1	4	
		F							1					2					3	1		2	
ALL OTHER	26	М	15	19	17	23	26	19	15	103	46	46	37	68	47	21	12	6	520	217	48	248	7
		F	3	6	9	10	10	5	7	9	26	13	15	16	10	4	1		144	69	8	64	3
SUSPICION	27	М																					
		F																					
CURFEW	28	М																					
		F																					
TOTAL BY SEX		М	49	72	87	92	73	69	55	343	174	152	129	215	150	75	33	19	1787	758	188	818	23
		F	21	29	31	34	34	31	18	72	88	64	67	89	49	20	10	2	659	273	34	338	14
GRAND TOTAL			70	101	118	126	107	100	73	415	262	216	196	304	199	95	43	21	2446	1031	222	1156	37

under 18 Years of age  AGE RACE													
					AC	3E					RA	CE	
CLASSIFICATIONS OF OFFENSES	UCR	SEX	Under 10	10-12	13-14	15	16	17	тот	WHT	BLK	IND	ASN
MURDER/NONNEG MANSLAUGHTER	01A	М											
		F											
MANSLAUGHTER BY NEGLIGENCE	01B	М											
		F											
RAPE BY FORCE	02	М			1				1	1			
		F											
ROBBERY	03	М			1				1			1	
		F											
AGGRAVATED ASSAULT	04	М		1		1	1	1	4	4			
		F											
BURGLARY	05	М											
		F											
LARCENY	06	М		2	5	2	4	4	17	9	1	7	
		F				1	2		3	2		1	
MOTOR VEHICLE THEFT	07	М			1			1	2	1		1	
		F					1		1	1			
OTHER ASSAULTS	08	М		1	4	2	4	4	15	10	1	4	
		F			4	1	1		6	4		2	
ARSON	09	М											
		F											
FORGERY	10	М											
		F											
FRAUD	11	М											
		F											
EMBEZZLEMENT	12	М											
		F											
STOLEN PROPERTY	13	М											
		F											
VANDALISM	14	М						3	3	1	1	1	
		F					1	1	2	1		1	
WEAPONS	15	М				1		2	3	3			
		F											
PROSTITUTION	16	М											
		F											
•	•	•	•	•			•			•	•——	•	

CLASSIFICATIONS OF OFFENSES  SEX OFFENSES  17	under 18 Years of age  AGE RACE													
SEX OFFENSES 17 M						AC	3E					RA	CE	
F	CLASSIFICATIONS OF OFFENSES	UCR	SEX	Under 10	10-12	13-14	15	16	17	тот	WHT	BLK	IND	ASN
DRUGISALE/MAN	SEX OFFENSES	17												
F														
NARCOTICS  180e	DRUG/SALE/MAN	180												
F			F											
MARIJUANA  180b  M F I SYNTHETIC NARC  180c  M F I OTHERNON-NARC  180d  M F I I I I I I I I I I I I I I I I I	NARCOTICS	180a												
SYNTHETIC NARC  180c  F  OTHER/NON-NARC  180d  M  F  OTHER/NON-NARC  185 M  1														
SYNTHETIC NARC  1800 M	MARIJUANA	180b												
F			F											
OTHERNON-NARC         180d         M         I         6         5         3         20         17         3           DRUG/POSSESSION         185         M         1         6         5         5         3         20         17         3           NARCOTICS         185e         M         1         6         5         5         3         20         17         3           MARIJUANA         185f         M         1         6         5         4         2         18         16         2           SYNTHETIC NARC         185g         M         1         1         1         2         1         1         1           OTHERNON-NARC         185h         M         1         1         1         2         1         1         1         2         1         1         1         2         1         1         1         2         1         1         1         1         2         1         1         1         1         2         1         1         1         2         1         1         1         1         1         2         1         1         1         1         1	SYNTHETIC NARC	180c												
F			F											
DRUG/POSSESSION  185	OTHER/NON-NARC	180d												
NARCOTICS  185e M F M F MARIJUANA  185f M 1 6 5 4 2 18 16 2 F SYNTHETIC NARC  185g M F M F M F M F M F M F M F M F M F M F														
NARCOTICS    185e   M	DRUG/POSSESSION	185			1	6	5	5	3	20	17		3	
F			F											
MARIJUANA  185f M 1 6 5 4 2 18 16 2  F	NARCOTICS	185e												
F			F											
SYNTHETIC NARC  1859 M 1 1 1 2 1 1 1  F	MARIJUANA	185f			1	6	5	4	2	18	16		2	
F			F											
OTHER/NON-NARC  185h M	SYNTHETIC NARC	185g						1	1	2	1		1	
F			F											
19	OTHER/NON-NARC	185h												
F			F											
BOOKMAKING	GAMBLING	19												
F			F											
NUMBERS 19b M F	BOOKMAKING	19a												
F														
OTHER GAMBLING         19c         M         Image: Minimum of the control o	NUMBERS	19b												
FAMILY/CHILD 20 M														
FAMILY/CHILD 20 M F	OTHER GAMBLING	19c												
F         I			F 											
DRIVING INFLUENCE 21 M 1 1 2 2	FAMILY/CHILD	20												
			F											
	DRIVING INFLUENCE	21	М				1	1		2			2	
			F					1		1	1			

					AG	ŝΕ					RA	CE	
CLASSIFICATIONS OF OFFENSES	UCR	SEX	Under 10	10-12	13-14	15	16	17	тот	WHT	BLK	IND	ASN
LIQUOR LAWS	22	М											
		F											
DRUNKENNESS	23	М				1	2	1	4			4	
		F				1			1			1	
DISORDERLY CONDUCT	24	М		1				1	2			2	
		F				2	1		3	1	2		
VAGRANCY	25	М				1	1	2	4	3		1	
		F											
ALL OTHER	26	М			4	3	8	9	24	14	4	6	
		F			2	2		6	10	3	4	3	
SUSPICION	27	М											
		F											
CURFEW	28	М			1	2	1		4	2		2	
		F											
RUN-AWAYS	29	М											
		F											
TOTAL BY SEX		М		6	23	19	27	31	106	65	7	34	
		F			6	7	7	7	27	13	6	8	
GRAND TOTAL				6	29	26	34	38	133	78	13	42	

### ARSON OFFENSES KNOWN TO LAW ENFORCEMENT

1	2	3	4	5	6	7	8
Property Classification	Offenses Reported or Known to Police (Include Unfounded and attempts)	Unfounded, i.e. False or Baseless Complaints	Number of Actual Offenses (Column 2 Minus Column 3) (Include Attempts)	Total Offenses Cleared by Arrest or Exceptional Means (Include Column 6)	Number of Clearances Involving Only Persons Under 18 Years of Age	Offenses Where Structures Uninhabited, Abandoned, or not Normally in Use	Estimated Value of Property Damage
STRUCTURAL							
A. Single Occupancy Residential: Houses, Townhouses, Duplexes, etc.							
B. Other Residential: Apartments, Tenements, Flats, Hotels, Motels, Inns, Dormitories, Boarding Houses, etc.							
C. Storage: Barns, Garages, Warehouses, etc.							
D. Industrial/Manufacturing:							
E. Other Commercial: Stores, Restaurants, Offices, etc.							
F. Community/Public: Churches, Jails, Schools, Colleges, Hosptials, etc.	1		1			1	\$1,000
G. All Other Structure: Out Buildings, Monuments, Buildings Under Constructions, etc.	1		1			1	\$10,000
TOTAL	2		2			2	\$11,000
MOBILE							
H. Motor Vehicles: Automoblies, Trucks, Buses, Motorcycles, etc. UCR Definition	2		2			1	\$25,000
Other Mobile Property:     Trailers, Recreational Vehicles,     Airplanes, Boats, etc.							
TOTAL	2		2			1	\$25,000
OTHER							
J. TOTAL OTHER Crops, Timber, Fences, Signs, etc.							
TOTAL							
GRAND TOTAL	4		4			3	\$36,000

#### LAW ENFORCEMENT OFFICERS KILLED OR ASSAULTED

	Type of Weapon						Type of Assignment							
	Total		Knife or	Other	Hands, fists,	Two-	One-o veh		Detection Special	tive or assgn.	Otl	her	Officer	
	assaults by weapon	Firearm	other cutting instru- ment	danger -ous weapon	feet, etc.	officer vehicle	Alone	Asst	Alone	Ast	Alone	Asst	assaults cleared	
Type of Activity	А	В	С	D	Е	F	Ð	Η	_	J	K	L	M	
Responding to disturbance calls (family quarrels, person with firearm, etc.	3			1	2			3					3	
2. Burglaries in progress or pursuing burglary suspects														
3. Robberies in progress or pursuing robbery suspects														
4. Attempting other arrests	2	1			1			2					2	
5. Civil disorder (riot, mass disobedience, etc.)														
6. Handling, transporting, custody of prisoners														
7. Investigating suspicious persons or circumstances														
8. Ambush – no warning														
9. Mentally deranged														
10. Traffic pursuits and stops														
11. All other														
12. TOTAL (1-11)	5	1		1	3			5					5	
13. Number with person injury	3			1	2									
14. Number without personal injury	2	1			1									
15. TIME OF ASSAULTS	12 AM	2 AM	4 AM	6 AM	8 AM	10 AM	NOON	2 PM	4 PM	6 PM	8 PM	10 PM	UNK	
	1						2	1	1					

THIS PAGE INTENTIONALLY LEFT BLANK

### OFFENSES KNOWN TO LAW ENFORCEMENT

(1)	(2)	(3)	(4)	(5)	(6)
Classification of Offense	Offenses Reported	Unfounded Offenses	Actual Offenses	Offenses Cleared	Juveniles Only
CRIMINAL HOMICIDE					
MURDER/NONNEG MANSLAUGHTER					
MANSLAUGHTER BY NEGLIGENCE					
TOTAL					
FORCIBLE RAPE					
RAPE BY FORCE					
ATTEMPTED FORCIBLE RAPE					
TOTAL					
ROBBERY					
FIREARM					
KNIFE/CUTTING INSTRUMENT					
OTHER DANGEROUS WEAPON					
STRONG-ARM (HANDS, FISTS)					
TOTAL					
ASSAULT					
FIREARM					
KNIFE OR CUTTING INSTRUMENT	2		2	2	
OTHER DANGEROUS WEAPON	1		1	1	
HANDS, FIST, FEET, AGGRAVATED	4		4	1	
OTHER ASSAULTS - SIMPLE	12		12	7	
TOTAL	19		19	11	
BURGLARY					
FORCIBLE ENTRY	3	1	2	1	
UNLAWFUL ENTRY - NO FORCE					
ATTEMPTED FORCIBLE ENTRY	1		1		
TOTAL	4	1	3	1	
LARCENY-THEFT					
THEFT (EX MOTOR VEHICLE)	17		17	4	2
TOTAL	17		17	4	2
MOTOR VEHICLE THEFT					
AUTOS					
TRUCKS AND BUSES	1		1	1	
OTHER VEHICLES					
TOTAL	1		1	1	
GRAND TOTAL	41	1	40	17	2

### PROPERTY STOLEN BY CLASSIFICATION

CLASSIFICATION OF OFFENSES	NUMBER OFFE		VALUE OF P	
MURDER/NONNEG MANSLAUGHTER				
FORCIBLE RAPE				
ROBBERY				
HIGHWAY (STREET, ALLEYS, ETC.)				
COMMERCIAL HOUSE				
GAS OR SERVICE STATION				
CONVENIENCE STORE				
RESIDENCE				
BANK				
MISCELLANEOUS				
TOTAL ROBBERY				
BURGLARY				
RESIDENCE (DWELLING)				
NIGHT (6PM-6AM)	1			
DAY (6AM-6PM)	1			
UNKNOWN				
NON-RESIDENCE (STORE ETC.)				
NIGHT (6PM-6AM)				
DAY (6AM-6PM)	1			
UNKNOWN				
TOTAL BURGLARY	3			
LARCENY-THEFT				
\$200 AND OVER	7		\$ 5,102	
\$50 TO \$200	3		\$ 316	
UNDER \$50	7		\$7	
TOTAL	17		\$ 5,425	
6X. NATURE OF LARCENIES UNDER ITEM 6			, , ,	
POCKET-PICKING				
PURSE-SNATCHING				
SHOPLIFTING				
FROM MOTOR VEHICLE		7		\$ 1,134
MOTOR VEHICLE PARTS & ACCESSORIES		2		\$ 500
BICYCLES		1		\$ 159
FROM BUILDING(EX C&H)		6		\$ 2,632
FROM COIN-OP MACHINES				<del>•</del> =,===
ALL OTHER		1		\$ 1,000
TOTAL LARCENY		17		\$ 5,425
MOTOR VEHICLE THEFT	1	17	\$ 1,000	Ψ 5,π20
STOLEN & RECOVERED LOCALLY	1		Ψ 1,000	
STOLEN LOCALLY & RECOVERED OTHER	'			
TOTAL STOLEN OTHER & RECOVERED LOCAL	1			
STOLEN OTHER & RECOVERED LOCALLY	'			
TOTAL MOTOR VEHICLE THEFT	1		\$ 1,000	
GRAND TOTAL	21		\$ 6,425	
GRAND TOTAL	21		φ 0,425	

### PROPERTY BY TYPE AND VALUE

Type of Property	Monetary Value of Property	Stolen in Your Jurisdiction
(1)	STOLEN (2)	RECOVERED (3)
CURRENCY, NOTES, ETC.	\$ 1,750	
JEWELRY & PRECIOUS METALS		
CLOTHING AND FURS		
LOCALLY STOLEN MOTOR VEHICLE	\$ 1,000	\$ 1,000
OFFICE EQUIPMENT		
TV, RADIOS, CAMERAS, ETC.	\$ 300	
FIREARMS		
HOUSEHOLD GOODS		
CONSUMABLE GOODS	\$ 7	\$ 7
LIVESTOCK		
MISCELLANEOUS	\$ 3,368	\$ 900
GRAND TOTAL	\$ 6,425	\$ 1,907

CLASSIPLOTTIONS UCR SEX										18 Yea	rs of age	e and ov	/er						RA	CE	
MANSLAUGHTER   Manstall   Manst															 	 	 				
MANSALAGHTER  F  MANSALAGHTER  F  MANSALAGHTER  F  MANSALAGHTER  F  MANSALAGHTER  F  MANSALAGHTER  F  MANSALAGHTER  F  MANSALAGHTER  F  MANSALAGHTER  F  MANSALAGHTER  F  MANSALAGHTER  F  MANSALAGHTER  MANSALAGHTE	OF OFFENSES			18	19	20	21	22	23	24							тот	WHT	BLK	IND	ASN
MANSLAUGHTER OFF	MURDER/NONNEG MANSLAUGHTER	01A	М																		
BY NEGLIGENCE    F			F																		
RAPE BY FORCE    Comparison   C	MANSLAUGHTER BY NEGLIGENCE	01B	М																		
ROBERY ROBERTY ROBERTY ROBERTY ROBERT			F																		
ROBERY ROBERY ROBERY F F R ROBERY F F R R R R R R R R R R R R R R R R R	RAPE BY FORCE	02	М																		
AGGRAVATED AGGRAVATED			F																		
ACGRAYATED ASSAULT  OF F BURGLARY  OF F B BURGLARY  OF F B BURGLARY  OF F B BURGLARY  OF F B BURGLARY  OF F B BURGLARY  OF F B BURGLARY  OF F B B BURGLARY  OF F B B BURGLARY  OF F B B BURGLARY  OF F B B B B B B B B B B B B B B B B B	ROBBERY	03	М																		
ASSAULT    F			F																		
BURGLARY    F	AGGRAVATED ASSAULT	04	М									1	1	4			6	3		3	
F			F											1			1			1	
LARCENY    A	BURGLARY	05	М											1			1	1			
MOTOR VEHICLE THEFT  OF  M  1			F																		
MOTOR VEHICLE THEFT    M	LARCENY	06	М					3									3	3			
THEFT  F			F																		
F	MOTOR VEHICLE	07	М	1													1			1	
ARSON  ARSON  ARSON  ARSON  ARSON  BARSON  BAR			F																		
ARSON  OP M O O O O O O O O O O O O O O O O O O	OTHER ASSAULTS	08	М						2			1	1	2			6	4		2	
FORGERY    10			F										1	1			2	1		1	
FORGERY    10	ARSON	09	М																		
FRAUD    Total		F																			
FRAUD    M	FORGERY	10	М																		
F			F																		
EMBEZZLEMENT    12	FRAUD	11	М												1		1	1			
F			F																		
STOLEN PROPERTY    13	EMBEZZLEMENT	12	М																		
PROPERTY    F			F																		
F	STOLEN PROPERTY	13	М																		
WEAPONS         15         M<			F																		
WEAPONS 15 M S S S S S S S S S S S S S S S S S S	VANDALISM	14	М			1			1				1				3	2		1	
F         M			F																		
PROSTITUTION 16 M S S S S S S S S S S S S S S S S S S	WEAPONS	15	М												1		1	1			
			F																		
	PROSTITUTION	16	М																		
			F																		

									io real	AGE	e and ov	/ei									RA	CE	
CLASSIFICATIONS	UCR	SEX	18	19	20	21	22	23	24	25	30	35	40	45	50	55	60	65	тот	WHT	BLK	IND	ASN
OF OFFENSES			10	13	20			23		29	34	39	44	49	54	59	64	ον	101			IND	AON
SEX OFFENSES	17	М																					
		F																					
DRUG/SALE/MAN	180	М																					
		F																					
NARCOTICS	180a	М																					
		F																					
MARIJUANA	180b	М																					
		F																					
SYNTHETIC NARC	180c	М																					
		F																					
OTHER/NON- NARC	180d	М																					
		F																					
DRUG/POSSESSIO N	185	М	1											1					2	2			
l N		F																					
NARCOTICS	185e	М																					
		F																					
MARIJUANA	185f	М	1											1					2	2			
		F																					
SYNTHETIC	185g	М																					
NARC		F																					
OTHER/NON-	185h	М																					
NARC		F																					
GAMBLING	19	M																					
		F																					
BOOKMAKING	19a	M																					
		F																					
NUMBERS	19b	M																					
I NOMBERO	100	F																					
OTHER	19c	M																					
GAMBLING	196																						
EAAM WALLE	00	F																					
FAMILY/CHILD	20	М																					
DD1/(N) C		F																					
DRIVING INFLUENCE	21	М	1			1					1				1	2			6	4		2	
		F								1		2	1						4	1		3	

### AGENCY: HAINES POLICE DEPARTMENT Calendar Year: 2010

									18 Year			/ei											
										AGE											RA	CE	
CLASSIFICATIONS OF OFFENSES	UCR	SEX	18	19	20	21	22	23	24	25 29	30 34	35 39	40 44	45 49	50 54	55 59	60 64	65 OV	тот	WHT	BLK	IND	ASN
LIQUOR LAWS	22	M																					
		F																					
DRUNKENNESS	23	М																					
		F																					
DISORDERLY CONDUCT	24	М				1													1	1			
		F																					
VAGRANCY	25	М																					
		F																					
ALL OTHER	26	М	2	2		1						4	3	3				1	16	11		5	
		F								4		2	6						12	7		5	
SUSPICION	27	М																					
		F																					
CURFEW	28	М																					
		F																					
TOTAL BY SEX		М	5	2	1	3	3	3			3	7	10	4	3	2		1	47	33		14	
		F								5		5	9						19	9		10	
GRAND TOTAL			5	2	1	3	3	3		5	3	12	19	4	3	2		1	66	42		24	

F			unde	er 18 Ye	ars or a	AC	SE .					RA	CE	
F	CLASSIFICATIONS OF OFFENSES	UCR	SEX	Under 10	10-12	13-14	15	16	17	тот	WHT	BLK	IND	ASN
MANSLAUGHTER BY NEGLIGENCE 01B M F	MURDER/NONNEG MANSLAUGHTER	01A	М											
F			F											
RAPE BY FORCE  02	MANSLAUGHTER BY NEGLIGENCE	01B	М											
ROBBERY  03 M			F											
ROBBERY  03	RAPE BY FORCE	02	М											
AGGRAVATED ASSAULT  04  M F F BURGLARY  05  M F F C C C C C C C C C C C C C C C C			F											
AGGRAVATED ASSAULT  04  M F F BURGLARY  05  M F F C C C C C C C C C C C C C C C C	ROBBERY	03	М											
BURGLARY  05			F											
BURGLARY  05  M  F  06  M  F  07  M  F  08  M  F  07  M  F  07  M  F  08  M  F  08  M  F  08  M  F  09  M  D  D  D  D  D  D  D  D  D  D  D  D	AGGRAVATED ASSAULT	04	М											
F			F											
ARSON 09 M 0 0 0 0 0 0 0 0 0 0 0 0 0 0 0 0 0	BURGLARY	05	М											
F   2   2   2   2   3   3   3   3   3   3			F											
MOTOR VEHICLE THEFT  07	LARCENY	06	М						3	3			3	
F			F				2			2	2			
OTHER ASSAULTS  08	MOTOR VEHICLE THEFT	07	М											
F			F											
ARSON 09	OTHER ASSAULTS	08	М											
FORGERY  10  M  F  11  M  F  11  M  F  12  M  F  13  M  F  14  M  F  14  M  F  15  M  M  M  M  M  M  M  M  M  M  M  M  M			F											
FORGERY  10 M F F	ARSON	09	М											
FRAUD  11 M  F  EMBEZZLEMENT  12 M  F  STOLEN PROPERTY  13 M  F  VANDALISM  14 M  F  SF  SF  SF  SF  SF  SF  SF  SF  SF			F											
FRAUD  11	FORGERY	10	М											
F			F											
EMBEZZLEMENT         12         M         Image: Market of the content of th	FRAUD	11	М											
F			F											
STOLEN PROPERTY         13         M	EMBEZZLEMENT	12	М											
F         Image: Control of the co			F											
VANDALISM 14 M F	STOLEN PROPERTY	13	М											
F			F											
	VANDALISM	14	М											
			F											
WEAPONS 15 M	WEAPONS	15	М											
F			F											
PROSTITUTION 16 M	PROSTITUTION	16	М											
F			F											

F			unde	er 18 Ye	ars of a									
SEX OFFENSES  17						AC	ΞE					RA	CE	
F	CLASSIFICATIONS OF OFFENSES	UCR	SEX	Under 10	10-12	13-14	15	16	17	тот	WHT	BLK	IND	ASN
The compose of the	SEX OFFENSES	17												
F														
NARCOTICS	DRUG/SALE/MAN	180							1	1			1	
F			F											
MARIJUANA  180b    F	NARCOTICS	180a												
F														
SYNTHETIC NARC  1806	MARIJUANA	180b							1	1			1	
F														
OTHER/NON-NARC         180d         M         F         Image: Control of the cont	SYNTHETIC NARC	180c												
F			F											
DRIGIPOSSESSION  185	OTHER/NON-NARC	180d												
NARCOTICS  185e M F M F M RARIJUANA  185f M F F M RARIJUANA  185f M F R SYNTHETIC NARC  185g M F R OTHER/NON-NARC  185h M F R BOOKMAKING  190 M F R OTHER GAMBLING  190 M F R														
NARCOTICS  1856	DRUG/POSSESSION	185							2	2	2			
F														
MARIJUANA  185f M 2 2 2 2	NARCOTICS	185e												
F			F											
SYNTHETIC NARC	MARIJUANA	185f							2	2	2			
F			F											
OTHER/NON-NARC  185h M F  GAMBLING  19 M F  BOOKMAKING  19a M F  NUMBERS  19b M F  OTHER GAMBLING  19c M F  DRIVING INFLUENCE  185h M F  0 0 0 0 0 0 0 0 0 0 0 0 0 0 0 0 0 0	SYNTHETIC NARC	185g												
F			F											
19	OTHER/NON-NARC	185h												
F			F											
BOOKMAKING	GAMBLING	19												
F			F											
NUMBERS         19b         M         Image: square squar	BOOKMAKING	19a												
F														
OTHER GAMBLING         19c         M         Image: Month of the control of	NUMBERS	19b												
F			F											
FAMILY/CHILD         20         M         F         Image: Control of the control	OTHER GAMBLING	19c												
DRIVING INFLUENCE 21 M			F	<u></u>										
DRIVING INFLUENCE 21 M	FAMILY/CHILD	20												
			F											
F	DRIVING INFLUENCE	21												
			F											

					AG	SE.					RA	CE	
CLASSIFICATIONS OF OFFENSES	UCR	SEX	Under 10	10-12	13-14	15	16	17	тот	WHT	BLK	IND	ASN
LIQUOR LAWS	22	М											
		F				1			1	1			
DRUNKENNESS	23	М											
		F											
DISORDERLY CONDUCT	24	М											
		F											
VAGRANCY	25	М											
		F											
ALL OTHER	26	М						1	1	1			
		F					1		1	1			
SUSPICION	27	М											
		F											
CURFEW	28	М											
		F											
RUN-AWAYS	29	М											
		F											
TOTAL BY SEX		М						7	7	3		4	
		F				3	1		4	4			
GRAND TOTAL						3	1	7	11	7		4	

### ARSON OFFENSES KNOWN TO LAW ENFORCEMENT

1	2	3	4	5	6	7	8
Property Classification	Offenses Reported or Known to Police (Include Unfounded and attempts)	Unfounded, i.e. False or Baseless Complaints	Number of Actual Offenses (Column 2 Minus Column 3) (Include Attempts)	Total Offenses Cleared by Arrest or Exceptional Means (Include Column 6)	Number of Clearances Involving Only Persons Under 18 Years of Age	Offenses Where Structures Uninhabited, Abandoned, or not Normally in Use	Estimated Value of Property Damage
STRUCTURAL							
A. Single Occupancy Residential: Houses, Townhouses, Duplexes, etc.							
B. Other Residential: Apartments, Tenements, Flats, Hotels, Motels, Inns, Dormitories, Boarding Houses, etc.							
C. Storage: Barns, Garages, Warehouses, etc.							
D. Industrial/Manufacturing:							
E. Other Commercial:     Stores, Restaurants, Offices, etc.							
F. Community/Public: Churches, Jails, Schools, Colleges, Hosptials, etc.							
G. All Other Structure: Out Buildings, Monuments, Buildings Under Constructions, etc.							
TOTAL							
MOBILE							
H. Motor Vehicles: Automoblies, Trucks, Buses, Motorcycles, etc. UCR Definition							
I. Other Mobile Property: Trailers, Recreational Vehicles, Airplanes, Boats, etc.							
TOTAL							
OTHER							
J. TOTAL OTHER Crops, Timber, Fences, Signs, etc.							
TOTAL							
GRAND TOTAL							

#### LAW ENFORCEMENT OFFICERS KILLED OR ASSAULTED

		Ту	pe of V	/eapon	oon Type of Assignment								
	Total		Knife or	Other	Hands, fists,	Two-	One-o		Detec special	tive or assgn.	Otl	her	Officer
	assaults by weapon	Firearm	other cutting instru- ment	danger -ous weapon	feet, etc.	officer vehicle	Alone	Asst	Alone	Ast	Alone	Asst	assaults cleared
Type of Activity	А	В	С	D	Е	F	G	Н	I	J	K	L	М
Responding to disturbance calls (family quarrels, person with firearm, etc.													
2. Burglaries in progress or pursuing burglary suspects													
3. Robberies in progress or pursuing robbery suspects													
4. Attempting other arrests													
5. Civil disorder (riot, mass disobedience, etc.)													
6. Handling, transporting, custody of prisoners													
7. Investigating suspicious persons or circumstances													
8. Ambush – no warning													
9. Mentally deranged													
10. Traffic pursuits and stops													
11. All other													
12. TOTAL (1-11)													
13. Number with person injury													
14. Number without personal injury													
						,							
15. TIME OF ASSAULTS	12 AM	2 AM	4 AM	6 AM	8 AM	10 AM	NOON	2 PM	4 PM	6 PM	8 PM	10 PM	UNK

THIS PAGE INTENTIONALLY LEFT BLANK

### OFFENSES KNOWN TO LAW ENFORCEMENT

(1)	(2)	(3)	(4)	(5)	(6)
Classification of Offense	Offenses Reported	Unfounded Offenses	Actual Offenses	Offenses Cleared	Juveniles Only
CRIMINAL HOMICIDE					
MURDER/NONNEG MANSLAUGHTER					
MANSLAUGHTER BY NEGLIGENCE					
TOTAL					
FORCIBLE RAPE					
RAPE BY FORCE	1		1		
ATTEMPTED FORCIBLE RAPE					
TOTAL	1		1		
ROBBERY					
FIREARM	2		2	2	
KNIFE/CUTTING INSTRUMENT					
OTHER DANGEROUS WEAPON	1		1	1	
STRONG-ARM (HANDS, FISTS)	2		2	2	
TOTAL	5		5	5	
ASSAULT					
FIREARM	2		2	2	
KNIFE OR CUTTING INSTRUMENT	6		6	3	
OTHER DANGEROUS WEAPON	2		2	3	
HANDS, FIST, FEET, AGGRAVATED	25	1	24	22	
OTHER ASSAULTS - SIMPLE	36	2	34	25	
TOTAL	71	3	68	55	
BURGLARY					
FORCIBLE ENTRY	22		22	6	
UNLAWFUL ENTRY - NO FORCE	11	1	10	4	
ATTEMPTED FORCIBLE ENTRY	8		8		
TOTAL	41	1	40	10	
LARCENY-THEFT					
THEFT (EX MOTOR VEHICLE)	240	21	219	28	
TOTAL	240	21	219	28	
MOTOR VEHICLE THEFT					
AUTOS	18	12	6	2	2
TRUCKS AND BUSES					
OTHER VEHICLES					
TOTAL	18	12	6	2	2
GRAND TOTAL	376	37	339	100	2

### PROPERTY STOLEN BY CLASSIFICATION

CLASSIFICATION OF OFFENSES	NUMBER OFFE		VALUE OF P	
MURDER/NONNEG MANSLAUGHTER				
FORCIBLE RAPE	1			
ROBBERY				
HIGHWAY (STREET, ALLEYS, ETC.)	1		\$ 450	
COMMERCIAL HOUSE	2			
GAS OR SERVICE STATION				
CONVENIENCE STORE				
RESIDENCE	2			
BANK				
MISCELLANEOUS				
TOTAL ROBBERY	5		\$ 450	
BURGLARY				
RESIDENCE (DWELLING)				
NIGHT (6PM-6AM)	6		\$ 520	
DAY (6AM-6PM)	6		\$ 716	
UNKNOWN				
NON-RESIDENCE (STORE ETC.)				
NIGHT (6PM-6AM)	7		\$ 1,226	
DAY (6AM-6PM)	21		\$ 17,045	
UNKNOWN				
TOTAL BURGLARY	40		\$ 19,507	
LARCENY-THEFT				
\$200 AND OVER	103		\$ 108,677	
\$50 TO \$200	62		\$ 6,952	
UNDER \$50	54		\$ 963	
TOTAL	219		\$ 116,592	
6X. NATURE OF LARCENIES UNDER ITEM 6				
POCKET-PICKING				
PURSE-SNATCHING				
SHOPLIFTING		14		\$ 847
FROM MOTOR VEHICLE		70		\$ 21,941
MOTOR VEHICLE PARTS & ACCESSORIES		5		\$ 1,670
BICYCLES		20		\$ 9,650
FROM BUILDING(EX C&H)		52		\$ 61,728
FROM COIN-OP MACHINES		1		\$ 68
ALL OTHER		57		\$ 20,688
TOTAL LARCENY		219		\$ 116,592
MOTOR VEHICLE THEFT	6		\$ 17,800	
STOLEN & RECOVERED LOCALLY	3			
STOLEN LOCALLY & RECOVERED OTHER				
TOTAL STOLEN OTHER & RECOVERED LOCAL	3			
STOLEN IN OTHER JURIS & RECOVERED LOCALLY				
TOTAL MOTOR VEHICLE THEFT	6		\$ 17,800	
GRAND TOTAL	271		\$ 154,349	

### PROPERTY BY TYPE AND VALUE

Type of Property	Monetary Value of Property	Stolen in Your Jurisdiction
(1)	STOLEN (2)	RECOVERED (3)
CURRENCY, NOTES, ETC.	\$ 14,207	\$ 34
JEWELRY & PRECIOUS METALS	\$ 245	
CLOTHING AND FURS	\$ 2,525	\$ 218
LOCALLY STOLEN MOTOR VEHICLE	\$ 17,800	\$ 12,600
OFFICE EQUIPMENT	\$ 37,476	\$ 396
TV, RADIOS, CAMERAS, ETC.	\$ 4,943	\$ 1,133
FIREARMS	\$ 1,880	\$ 400
HOUSEHOLD GOODS	\$ 83	\$ 75
CONSUMABLE GOODS	\$ 15,109	\$ 681
LIVESTOCK		
MISCELLANEOUS	\$ 60,081	\$ 9,307
GRAND TOTAL	\$ 154,349	\$ 24,844

Case										18 Year	rs of age		/er								RA	CF	
MANSLAGHTEN   1																			 				
MANSLAUGHTER F   F   S   S   S   S   S   S   S   S	OF OFFENSES			18	19	20	21	22	23	24									тот	WHT	BLK	IND	ASN
MASLAUGHTER OFFI	MURDER/NONNEG MANSLAUGHTER	01A	М																				
BY NEGLICIPACE    F   G   G   G   G   G   G   G   G   G			F																				
RAPE BY FORCE    A	MANSLAUGHTER BY NEGLIGENCE	01B	М																				
Mathematical Robber   Mathematical Robber			F																				
ROBERY ROBERT ROBERY ROBERY ROBERY ROBERT ROBERY ROBERT RO	RAPE BY FORCE	02	М																				
Acgrayate			F																				
AGGRAVATED ASSAULT	ROBBERY	03	М				1	2	1		1	1							6	6			
ASSAULT    F			F																				
BURGIARY  OS   M  OS	AGGRAVATED ASSAULT	04	М	1	4	1	1				2	7	1	1	4	1	1	1	25	25			
Marchand   Marchand			F		1						1		2		1				5	5			
LARCENY  OR  OR  OR  OR  OR  OR  OR  OR  OR  O	BURGLARY	05	М					2		2	6								10	10			
MOTOR VEHICLE THEFT  METHOD  M			F																				
Martial Properties   Martial	LARCENY	06	М	3	3	4	4	1		3	3	2	1	1		1	1		27	27			
THEFT HET HET F R R R R R R R R R R R R R R R R R R			F		1											1			2	2			
F   S   S   S   S   S   S   S   S   S	MOTOR VEHICLE	07	М																				
ARSON PROSITIUTION 16 M 20 M 30			F																				
ARSON    M   M   M   M   M   M   M   M   M	OTHER ASSAULTS	08	М			1		2			8	4	2			1			18	18			
FORGERY RANDALISM RANDALIS			F						1				5	1					7	7			
FORGERY  10  11  11  11  11  11  11  11  11  1	ARSON	09	М																				
F   F   F   F   F   F   F   F   F   F			F																				
FRAUD FRAUD	FORGERY	10	М																				
F   F   F   F   F   F   F   F   F   F			F		1														1	1			
EMBEZZLEMENT         12         M         IIIIIIIIIIIIIIIIIIIIIIIIIIIIIIIIIIII	FRAUD	11	М			1													1	1			
F   M   M   M   M   M   M   M   M   M			F																				
STOLEN PROPERTY    13   M   M   M   M   M   M   M   M   M	EMBEZZLEMENT	12	М																				
PROPERTY   F   S   S   S   S   S   S   S   S   S			F																				
F   S   S   S   S   S   S   S   S   S	STOLEN PROPERTY	13	М																				
F   M   2   M   M   M   M   M   M   M   M			F																				
WEAPONS    15   M   2   M   M   M   M   M   M   M   M	VANDALISM	14	М			1		3			1	1			1	1	1		9	9			
F			F																				
PROSTITUTION 16 M	WEAPONS	15	М	2								2				1			5	5			
			F								1		1						2	2			
	PROSTITUTION	16	М																				
			F																				

									18 Yea		e and ov	/er											
										AGE											RA		
CLASSIFICATIONS OF OFFENSES	UCR		18	19	20	21	22	23	24	25 29	30 34	35 39	40 44	45 49	50 54	55 59	60 64	65 OV	тот	WHT	BLK	IND	ASN
SEX OFFENSES	17	М		2								2							4	4			
		F																					
DRUG/SALE/MAN	180	М	1		1					1									3	3			
		F																					
NARCOTICS	180a	М																					
		F																					
MARIJUANA	180b	М																					
		F																					
SYNTHETIC NARC	180c	М																					
		F																					
OTHER/NON- NARC	180d	М	1		1					1									3	3			
		F																					
DRUG/POSSESSIO N	185	М	1	5	4	2		1		2	3		3		1				22	22			
		F								1	1		1	2	1				6	6			
NARCOTICS	185e	М																					
		F																					
MARIJUANA	185f	М		4	3	1		1			3		3		1				16	16			
		F								1	1		1	1					4	4			
SYNTHETIC NARC	185g	М								2									2	2			
		F																					
OTHER/NON- NARC	185h	М	1	1	1	1													4	4			
		F												1	1				2	2			
GAMBLING	19	М																					
		F																					
BOOKMAKING	19a	М																					
		F																					
NUMBERS	19b	М																					
		F																					
OTHER GAMBLING	19c	М																					
		F																					
FAMILY/CHILD	20	М									1	2							3	3			
		F																					
DRIVING INFLUENCE	21	М	1	2	2			2		6	9	4	1	3	5	4			39	39			
		F		1				2	1	4	4		2	5					19	19			

### AGENCY: HOMER POLICE DEPARTMENT Calendar Year: 2010

									18 Year		e and ov	/er							1				
										AGE											RA	CE	
CLASSIFICATIONS OF OFFENSES	UCR	SEX	18	19	20	21	22	23	24	25 29	30 34	35 39	40 44	45 49	50 54	55 59	60 64	65 OV	тот	WHT	BLK	IND	ASN
LIQUOR LAWS	22	М	9	8	8														25	25			
		F	2	1	1								1						5	5			
DRUNKENNESS	23	М																					
		F																					
DISORDERLY CONDUCT	24	М					1						2				1		4	4			
		F										2							2	2			
VAGRANCY	25	М																					
		F																					
ALL OTHER	26	М	2	6	11	9	5	1	1	14	12	3	10	6	7	6	1	1	95	95			
		F	2	5	2	1		5			6	5	4	4					34	34			
SUSPICION	27	М																					
		F																					
CURFEW	28	М																					
		F																					
TOTAL BY SEX		М	20	30	34	17	16	5	6	44	42	15	18	14	18	13	3	1	296	296			
		F	4	10	3	1		8	1	7	11	15	9	12	2				83	83			
GRAND TOTAL			24	40	37	18	16	13	7	51	53	30	27	26	20	13	3	1	379	379			

			10 10		AC	GE					RA	CE	
CLASSIFICATIONS OF OFFENSES	UCR	SEX	Under 10	10-12	13-14	15	16	17	тот	WHT	BLK	IND	ASN
MURDER/NONNEG MANSLAUGHTER	01A	М											
		F											
MANSLAUGHTER BY NEGLIGENCE	01B	М											
		F											
RAPE BY FORCE	02	М											
		F											
ROBBERY	03	М											
		F											
AGGRAVATED ASSAULT	04	М											
		F											
BURGLARY	05	М											
		F											
LARCENY	06	М											
		F											
MOTOR VEHICLE THEFT	07	М				1			1	1			
		F											
OTHER ASSAULTS	08	М											
		F											
ARSON	09	М											
		F											
FORGERY	10	М											
		F											
FRAUD	11	М											
		F											
EMBEZZLEMENT	12	М											
		F											
STOLEN PROPERTY	13	М											
		F											
VANDALISM	14	М											
		F											
WEAPONS	15	М											
		F											
PROSTITUTION	16	М											
		F											

		unde	er 18 Ye	ars of a									
					AC	3E					RA	CE	
CLASSIFICATIONS OF OFFENSES	UCR	SEX	Under 10	10-12	13-14	15	16	17	тот	WHT	BLK	IND	ASN
SEX OFFENSES	17	М											
		F											
DRUG/SALE/MAN	180	М						1	1	1			
		F											
NARCOTICS	180a	М						1	1	1			
MARIHIANA	4001	F											
MARIJUANA	180b	M											
		F											
SYNTHETIC NARC	180c	M											
		F											
OTHER/NON-NARC	180d	М											
		F											
DRUG/POSSESSION	185	М				1	1		2	2			
		F					2		2	2			
NARCOTICS	185e	М											
		F											
MARIJUANA	185f	М				1	1		2	2			
		F					2		2	2			
SYNTHETIC NARC	185g	М											
		F											
OTHER/NON-NARC	185h	М											
		F											
GAMBLING	19	М											
		F											
BOOKMAKING	19a	М											
		F											
NUMBERS	19b	M											
		F											
OTHER GAMBLING	19c	М											
		F											
FAMILY/CHILD	20	М											
		F											
DRIVING INFLUENCE	21	М											
		F											

			AGE								RA	CE	
CLASSIFICATIONS OF OFFENSES	UCR	SEX	Under 10	10-12	13-14	15	16	17	тот	WHT	BLK	IND	ASN
LIQUOR LAWS	22	М				3	4	7	14	14			
		F				1	1		2	2			
DRUNKENNESS	23	М											
		F											
DISORDERLY CONDUCT	24	М						1	1	1			
		F											
VAGRANCY	25	М											
		F											
ALL OTHER	26	М						1	1	1			
		F					1		1	1			
SUSPICION	27	М											
		F											
CURFEW	28	М											
		F											
RUN-AWAYS	29	М											
		F											
TOTAL BY SEX		М				5	5	10	20	20			
		F				1	4		5	5			
GRAND TOTAL						6	9	10	25	25			

#### ARSON OFFENSES KNOWN TO LAW ENFORCEMENT

1	2	3	4	5	6	7	8
Property Classification	Offenses Reported or Known to Police (Include Unfounded and attempts)	Unfounded, i.e. False or Baseless Complaints	Number of Actual Offenses (Column 2 Minus Column 3) (Include Attempts)	Total Offenses Cleared by Arrest or Exceptional Means (Include Column 6)	Number of Clearances Involving Only Persons Under 18 Years of Age	Offenses Where Structures Uninhabited, Abandoned, or not Normally in Use	Estimated Value of Property Damage
STRUCTURAL							
A. Single Occupancy Residential: Houses, Townhouses, Duplexes, etc.							
B. Other Residential: Apartments, Tenements, Flats, Hotels, Motels, Inns, Dormitories, Boarding Houses, etc.							
C. Storage: Barns, Garages, Warehouses, etc.							
D. Industrial/Manufacturing:							
E. Other Commercial: Stores, Restaurants, Offices, etc.							
F. Community/Public: Churches, Jails, Schools, Colleges, Hosptials, etc.							
G. All Other Structure: Out Buildings, Monuments, Buildings Under Constructions, etc.							
TOTAL							
MOBILE							
H. Motor Vehicles: Automoblies, Trucks, Buses, Motorcycles, etc. UCR Definition	1		1			1	\$2,000
Other Mobile Property:     Trailers, Recreational Vehicles,     Airplanes, Boats, etc.							
TOTAL	1		1			1	\$2,000
OTHER							
J. TOTAL OTHER Crops, Timber, Fences, Signs, etc.							
TOTAL							
GRAND TOTAL	1		1			1	\$2,000

#### LAW ENFORCEMENT OFFICERS KILLED OR ASSAULTED

		Ту	pe of V	/eapon		Type of Assignment							
	Total		Knife or	Other	Hands, fists,	Two-	One-o	fficer icle	Detec special	tive or assgn.	Ot	her	Officer
	assaults by weapon	Firearm	other cutting instru- ment	danger -ous weapon	feet, etc.	officer vehicle	Alone	Asst	Alone	Ast	Alone	Asst	assaults cleared
Type of Activity	А	В	С	D	Е	F	G	Η	_	J	K	L	М
Responding to disturbance calls (family quarrels, person with firearm, etc.	1				1		1						1
2. Burglaries in progress or pursuing burglary suspects													
3. Robberies in progress or pursuing robbery suspects													
4. Attempting other arrests	1				1		1						1
5. Civil disorder (riot, mass disobedience, etc.)													
6. Handling, transporting, custody of prisoners													
7. Investigating suspicious persons or circumstances													
8. Ambush – no warning													
9. Mentally deranged													
10. Traffic pursuits and stops													
11. All other													
12. TOTAL (1-11)	2				2		2						2
13. Number with person injury	1				1								
14. Number without personal injury	1				1								
						ı							
15. TIME OF ASSAULTS	12 AM	2 AM	4 AM	6 AM	8 AM	10 AM	NOON	2 PM	4 PM	6 PM	8 PM	10 PM	UNK
	1								1				

THIS PAGE INTENTIONALLY LEFT BLANK

#### OFFENSES KNOWN TO LAW ENFORCEMENT

(1)	(2)	(3)	(4)	(5)	(6)
Classification of Offense	Offenses Reported	Unfounded Offenses	Actual Offenses	Offenses Cleared	Juveniles Only
CRIMINAL HOMICIDE					
MURDER/NONNEG MANSLAUGHTER					
MANSLAUGHTER BY NEGLIGENCE					
TOTAL					
FORCIBLE RAPE					
RAPE BY FORCE	5	3	2		
ATTEMPTED FORCIBLE RAPE					
TOTAL	5	3	2		
ROBBERY					
FIREARM					
KNIFE/CUTTING INSTRUMENT					
OTHER DANGEROUS WEAPON					
STRONG-ARM (HANDS, FISTS)					
TOTAL					
ASSAULT					
FIREARM	1		1		
KNIFE OR CUTTING INSTRUMENT	1		1		
OTHER DANGEROUS WEAPON	2		2		
HANDS, FIST, FEET, AGGRAVATED	13	1	12	8	3
OTHER ASSAULTS - SIMPLE	5	1	4	1	
TOTAL	22	2	20	9	3
BURGLARY					
FORCIBLE ENTRY	11	1	10		
UNLAWFUL ENTRY - NO FORCE	7		7	1	1
ATTEMPTED FORCIBLE ENTRY	1		1		
TOTAL	19	1	18	1	1
LARCENY-THEFT					
THEFT (EX MOTOR VEHICLE)	28	1	27	5	
TOTAL	28	1	27	5	
MOTOR VEHICLE THEFT					
AUTOS	4		4		
TRUCKS AND BUSES					
OTHER VEHICLES	4		4		
TOTAL	8		8		
GRAND TOTAL	82	7	75	15	4

### PROPERTY STOLEN BY CLASSIFICATION

CLASSIFICATION OF OFFENSES	NUMBER OFFE		VALUE OF P	
MURDER/NONNEG MANSLAUGHTER				
FORCIBLE RAPE	2			
ROBBERY				
HIGHWAY (STREET, ALLEYS, ETC.)				
COMMERCIAL HOUSE				
GAS OR SERVICE STATION				
CONVENIENCE STORE				
RESIDENCE				
BANK				
MISCELLANEOUS				
TOTAL ROBBERY				
BURGLARY				
RESIDENCE (DWELLING)				
NIGHT (6PM-6AM)	2		\$ 1,825	
DAY (6AM-6PM)	1			
UNKNOWN	11		\$ 13,106	
NON-RESIDENCE (STORE ETC.)				
NIGHT (6PM-6AM)	1			
DAY (6AM-6PM)				
UNKNOWN	3		\$ 11,000	
TOTAL BURGLARY	18		\$ 25,931	
LARCENY-THEFT				
\$200 AND OVER	14		\$ 63,354	
\$50 TO \$200	4		\$ 459	
UNDER \$50	9		\$ 60	
TOTAL	27		\$ 63,873	
6X. NATURE OF LARCENIES UNDER ITEM 6				
POCKET-PICKING				
PURSE-SNATCHING				
SHOPLIFTING				
FROM MOTOR VEHICLE		3		\$ 1,379
MOTOR VEHICLE PARTS & ACCESSORIES		1		\$ 720
BICYCLES				
FROM BUILDING(EX C&H)		6		\$ 7,375
FROM COIN-OP MACHINES				
ALL OTHER		17		\$ 54,399
TOTAL LARCENY		27		\$ 63,873
MOTOR VEHICLE THEFT	8		\$ 44,000	
STOLEN & RECOVERED LOCALLY	3		\$ 800	
STOLEN LOCALLY & RECOVERED OTHER				
TOTAL STOLEN OTHER & RECOVERED LOCAL	3		\$ 800	
STOLEN IN OTHER JURIS & RECOVERED LOCALLY	1			
TOTAL MOTOR VEHICLE THEFT	8		\$ 44,000	
GRAND TOTAL	57		\$ 133,804	

### PROPERTY BY TYPE AND VALUE

Type of Property	Monetary Value of Property	Stolen in Your Jurisdiction
(1)	STOLEN (2)	RECOVERED (3)
CURRENCY, NOTES, ETC.	\$ 2,070	
JEWELRY & PRECIOUS METALS	\$ 3,795	
CLOTHING AND FURS	\$ 4,000	
LOCALLY STOLEN MOTOR VEHICLE	\$ 44,000	\$ 1,800
OFFICE EQUIPMENT		
TV, RADIOS, CAMERAS, ETC.	\$ 2,280	
FIREARMS	\$ 2,350	
HOUSEHOLD GOODS	\$ 5,731	
CONSUMABLE GOODS	\$ 118	
LIVESTOCK		
MISCELLANEOUS	\$ 69,460	\$ 1,025
GRAND TOTAL	\$ 133,804	\$ 2,825

			18 Years of age and over  AGE															RACE					
CLASSIFICATIONS	UCR	CEV	18	19	20	21	1 22	1 22	24	25	30	35	40	45	<b>50</b>	EE	60	65	тот	WHT	BLK	IND	ASN
OF OFFENSES			18	19	20	21	22	23	24	25 29	34	35 39	40 44	45 49	50 54	55 59	60 64	OV	101	VVIII	BLK	ИИ	ASN
MURDER/NONNEG MANSLAUGHTER	01A	М																					
		F																					
MANSLAUGHTER BY NEGLIGENCE	01B	М																					
		F																					
RAPE BY FORCE	02	М																					
		F																					
ROBBERY	03	М																					
		F																					
AGGRAVATED ASSAULT	04	М			1					2	2						1		6	6			
1,100,1021		F								1					1		1		3	3			
BURGLARY	05	М																1	1	1			
		F						1					1						2	2			
LARCENY	06	М								1		1		3	1				6	6			
		F					2					1		1		1			5	5			
MOTOR VEHICLE THEFT	07	М									1	1							2	2			
		F																					
OTHER ASSAULTS	08	М												1					1	1			
		F																					
ARSON	09	М																					
		F																					
FORGERY	10	М																					
		F																					
FRAUD	11	М																					
		F																					
EMBEZZLEMENT	12	М																					
		F																					
STOLEN PROPERTY	13	М																					
I NOI ENTI		F																					
VANDALISM	14	М																					
		F															1		1	1			
WEAPONS	15	М																					
		F																					
PROSTITUTION	16	М																					
		F																					
	<u> </u>				ļ	L		<u> </u>	L	L	<u> </u>		ļ	ļ	l	L					<b>I</b>		ш

			18 Years of age and over  AGE														RACE						
CLASSIFICATIONS OF OFFENSES			18	19	20	21	22	23	24	25 29	30 34	35 39	40 44	45 49	50 54	55 59	60 64	65 OV	тот	WHT	BLK	IND	ASN
SEX OFFENSES	17	М																					
		F																					
DRUG/SALE/MAN	180	М																					
		F																					
NARCOTICS	180a	М																					
		F																					
MARIJUANA	180b	M																					
		F																					
SYNTHETIC NARC	180c																						
		F																					
OTHER/NON- NARC	180d	М																					
		F																					
DRUG/POSSESSIO N	185	М								1						1			2	2			
		F																					
NARCOTICS	185e	М																					
		F																					
MARIJUANA	185f	М								1						1			2	2			
		F																					
SYNTHETIC NARC	185g	М																					
		F																					
OTHER/NON- NARC	185h	М																					
		F																					
GAMBLING	19	М																					
		F																					
BOOKMAKING	19a	М																					
		F																					
NUMBERS	19b	М																					
		F																					
OTHER GAMBLING	19c	М																					
CAMIDLING		F																					
FAMILY/CHILD	20	М																					
		F																					
DRIVING INFLUENCE	21	М		1						1				1			1		4	4			
I LOLIVOL		F													1				1				1
L	<u> </u>	<b>I</b>	<u> </u>		<u> </u>	<u> </u>	L	<u> </u>	L		<u> </u>			<u> </u>			<b>I</b>	<b>I</b>					

### AGENCY: HOUSTON POLICE DEPARTMENT Calendar Year: 2010

									10 Teal	s or age		/ei											
										AGE											RA	CE	
CLASSIFICATIONS OF OFFENSES	UCR	SEX	18	19	20	21	22	23	24	25 29	30 34	35 39	40 44	45 49	50 54	55 59	60 64	65 OV	тот	WHT	BLK	IND	ASN
LIQUOR LAWS	22	М																					
		F																					
DRUNKENNESS	23	М																					
		F																					
DISORDERLY CONDUCT	24	М																					
		F																					
VAGRANCY	25	М																					
		F																					
ALL OTHER	26	М	1				3	1	1	2		1	1	1					11	8		1	2
		F								1			2						3	3			
SUSPICION	27	М																					
		F																					
CURFEW	28	М																					
		F																					
TOTAL BY SEX		М	1	1	1		3	1	1	7	3	3	1	6	1	1	2	1	33	30		1	2
		F					2	1		2		1	3	1	2	1	2		15	14			1
GRAND TOTAL			1	1	1		5	2	1	9	3	4	4	7	3	2	4	1	48	44		1	3

F			unde	er 18 Ye	ars or a	AC	SE .				RA	CE		
F	CLASSIFICATIONS OF OFFENSES	UCR	SEX	Under 10	10-12	13-14	15	16	17	тот	WHT	BLK	IND	ASN
MANSLAUGHTER BY NEGLIGENCE  O1B  M  F  O2  M  F  O3  M  F  O4  M  O5  M  O5  M  O6  M  O7  O7	MURDER/NONNEG MANSLAUGHTER	01A	M											
F			F											
RAPE BY FORCE  02	MANSLAUGHTER BY NEGLIGENCE	01B	М											
F			F											
ROBBERY  03	RAPE BY FORCE	02	М											
AGGRAVATED ASSAULT  04  M  F  1 1 1 1 1 1 1 1 1 1 1 1 1 1 1 1 1 1			F											
AGGRAVATED ASSAULT  04	ROBBERY	03	М											
BURGLARY  05  M 1  F 1  1  1  1  1  1  1  1  1  1  1  1			F											
BURGLARY  05	AGGRAVATED ASSAULT	04	М						1	1	1			
F			F						1	1		1		
ARSON 09 M	BURGLARY	05	М	1						1	1			
F   1   1   1   1   1   1   1   1   1			F											
MOTOR VEHICLE THEFT  07  M  F  07  M  F  07  M  F  07  M  F  08  M  F  09  M  M  F  09  M  M  M  M  M  M  M  M  M  M  M  M  M	LARCENY	06	М											
F			F	1						1	1			
OTHER ASSAULTS  08	MOTOR VEHICLE THEFT	07	М											
F			F											
ARSON  09  M  F  09  M  M  F  09  M  M  M  M  M  M  M  M  M  M  M  M  M	OTHER ASSAULTS	08	М											
FORGERY  10 M  F  F  F  F  F  F  F  F  F  F  F  F  F			F											
FORGERY  10  M  F  F  11  M  F  11  M  F  12  M  F  13  M  F  STOLEN PROPERTY  13  M  F  VANDALISM  14  M  F  M  F  M  F  M  M  F  M  M  M  M	ARSON	09	М											
FRAUD  11			F											
FRAUD  11	FORGERY	10	М											
F			F											
EMBEZZLEMENT         12         M         Image: square s	FRAUD	11	М											
F			F											
STOLEN PROPERTY	EMBEZZLEMENT	12	М											
F			F											
VANDALISM         14         M         Image: Market of the content of the c	STOLEN PROPERTY	13	М											
F			L											
WEAPONS         15         M         Image: Market of the control of the con	VANDALISM	14	М											
PROSTITUTION 16 M			F											
PROSTITUTION 16 M	WEAPONS	15	М											
			F											
F	PROSTITUTION	16	М											
			F											

		under 18 Years of age  AGE  RACE												
SEX OFFENSES  17						AC	3E				RA	CE		
F	CLASSIFICATIONS OF OFFENSES	UCR	SEX	Under 10	10-12	13-14	15	16	17	тот	WHT	BLK	IND	ASN
DRUG/SALE/MAN	SEX OFFENSES	17												
F									1	1	1			
NARCOTICS  180a  M F	DRUG/SALE/MAN	180												
MARIJUANA			F											
MARIJUANA  180b  M  F  SYNTHETIC NARC  180c  M  F  OTHER/NON-NARC  180d  M  F  OTHER/NON-NARC  1850  F  OTHER/NON-NARC  1850  F  OTHER/NON-NARC  1850  F  OTHER/NON-NARC  1850  OTHER/NON-NARC  INCOMERS	NARCOTICS	180a												
F	_													
SYNTHETIC NARC  180c	MARIJUANA	180b												
F			F											
OTHER/NON-NARC       1800       M       Image: state of the stat	SYNTHETIC NARC	180c												
F			F											
DRUG/POSSESSION    185	OTHER/NON-NARC	180d	М											
NARCOTICS   185e   M			F											
NARCOTICS  185e	DRUG/POSSESSION	185			1					3	3			
MARIJUANA   185f   M   M   M   M   M   M   M   M   M						1				1	1			
MARIJUANA  185f M 1 1 2	NARCOTICS	185e												
F   1   1   1   1   1   1   1   1   1			F											
SYNTHETIC NARC  1859	MARIJUANA	185f	М		1	2				3	3			
F			F			1				1	1			
OTHER/NON-NARC  185h  M  F  OTHER/NON-NARC  185h  M  F  OTHER/NON-NARC  190  M  OTHER/NON-NARC  190  OTHE	SYNTHETIC NARC	185g	М											
GAMBLING       19       M			F											
GAMBLING         19         M         Image: Month of the content of the con	OTHER/NON-NARC	185h	М											
F			F											
BOOKMAKING 19a M	GAMBLING	19	М											
F			F											
	BOOKMAKING	19a	М											
NUMBERS 19b M			F											
	NUMBERS	19b												
F			F											
OTHER GAMBLING 19c M	OTHER GAMBLING	19c												
F			F											
FAMILY/CHILD 20 M	FAMILY/CHILD	20	М											
F			F											
DRIVING INFLUENCE 21 M	DRIVING INFLUENCE	21												
F			F											

			10 10		AG	BE .					RA	CE	
CLASSIFICATIONS OF OFFENSES	UCR	SEX	Under 10	10-12	13-14	15	16	17	тот	WHT	BLK	IND	ASN
LIQUOR LAWS	22	М											
		F											
DRUNKENNESS	23	М											
		F											
DISORDERLY CONDUCT	24	М											
		F											
VAGRANCY	25	М											
		F											
ALL OTHER	26	М											
		F						1	1	1			
SUSPICION	27	М											
		F											
CURFEW	28	М											
		F											
RUN-AWAYS	29	М											
		F											
TOTAL BY SEX		М	1	1	2			1	5	5			
		F	1		1			3	5	4	1		
GRAND TOTAL			2	1	3			4	10	9	1		

### ARSON OFFENSES KNOWN TO LAW ENFORCEMENT

1	2	3	4	5	6	7	8
Property Classification	Offenses Reported or Known to Police (Include Unfounded and attempts)	Unfounded, i.e. False or Baseless Complaints	Number of Actual Offenses (Column 2 Minus Column 3) (Include Attempts)	Total Offenses Cleared by Arrest or Exceptional Means (Include Column 6)	Number of Clearances Involving Only Persons Under 18 Years of Age	Offenses Where Structures Uninhabited, Abandoned, or not Normally in Use	Estimated Value of Property Damage
STRUCTURAL							
A. Single Occupancy Residential: Houses, Townhouses, Duplexes, etc.							
B. Other Residential: Apartments, Tenements, Flats, Hotels, Motels, Inns, Dormitories, Boarding Houses, etc.							
C. Storage: Barns, Garages, Warehouses, etc.							
D. Industrial/Manufacturing:							
E. Other Commercial: Stores, Restaurants, Offices, etc.							
F. Community/Public: Churches, Jails, Schools, Colleges, Hosptials, etc.							
G. All Other Structure: Out Buildings, Monuments, Buildings Under Constructions, etc.							
TOTAL							
MOBILE							
H. Motor Vehicles: Automoblies, Trucks, Buses, Motorcycles, etc. UCR Definition							
I. Other Mobile Property: Trailers, Recreational Vehicles, Airplanes, Boats, etc.							
TOTAL							
OTHER							
J. TOTAL OTHER Crops, Timber, Fences, Signs, etc.							
TOTAL							
GRAND TOTAL					-		

### Calendar Year: 2010

#### LAW ENFORCEMENT OFFICERS KILLED OR ASSAULTED

		Ту	pe of V	/eapon	ı			Туре	of Assig	nment			
	Total		Knife or	Other	Hands, fists,	Two-	One-o		Detection Special		Ot	her	Officer
	assaults by weapon	Firearm	other cutting instru- ment	danger -ous weapon	feet, etc.	officer vehicle	Alone	Asst	Alone	Ast	Alone	Asst	assaults cleared
Type of Activity	А	В	С	D	Е	F	G	Н	- 1	J	K	L	М
Responding to disturbance calls (family quarrels, person with firearm, etc.													
2. Burglaries in progress or pursuing burglary suspects													
3. Robberies in progress or pursuing robbery suspects													
4. Attempting other arrests													
5. Civil disorder (riot, mass disobedience, etc.)													
6. Handling, transporting, custody of prisoners													
7. Investigating suspicious persons or circumstances													
8. Ambush – no warning													
9. Mentally deranged													
10. Traffic pursuits and stops													
11. All other													
12. TOTAL (1-11)													
13. Number with person injury													
14. Number without personal injury													
						•							
15. TIME OF ASSAULTS	12 AM	2 AM	4 AM	6 AM	8 AM	10 AM	NOON	2 PM	4 PM	6 PM	8 PM	10 PM	UNK

THIS PAGE INTENTIONALLY LEFT BLANK

### OFFENSES KNOWN TO LAW ENFORCEMENT

(1)	(2)	(3)	(4)	(5)	(6)
Classification of Offense	Offenses Reported	Unfounded Offenses	Actual Offenses	Offenses Cleared	Juveniles Only
CRIMINAL HOMICIDE					
MURDER/NONNEG MANSLAUGHTER	1		1	1	
MANSLAUGHTER BY NEGLIGENCE					
TOTAL	1		1	1	
FORCIBLE RAPE					
RAPE BY FORCE	21	2	19	9	
ATTEMPTED FORCIBLE RAPE	1		1		
TOTAL	22	2	20	9	
ROBBERY					
FIREARM	1		1	1	
KNIFE/CUTTING INSTRUMENT	5	1	4	3	
OTHER DANGEROUS WEAPON	3		3	2	
STRONG-ARM (HANDS, FISTS)	20	5	15	8	1
TOTAL	29	6	23	14	1
ASSAULT					
FIREARM	12	1	11	10	
KNIFE OR CUTTING INSTRUMENT	25	5	20	18	
OTHER DANGEROUS WEAPON	54	14	40	37	5
HANDS, FIST, FEET, AGGRAVATED	22	4	18	13	3
OTHER ASSAULTS - SIMPLE	932	42	890	696	51
TOTAL	1045	66	979	774	59
BURGLARY					
FORCIBLE ENTRY	96	1	95	21	3
UNLAWFUL ENTRY - NO FORCE	88	5	83	27	3
ATTEMPTED FORCIBLE ENTRY	3		3	1	
TOTAL	187	6	181	49	6
LARCENY-THEFT					
THEFT (EX MOTOR VEHICLE)	1331	52	1279	311	41
TOTAL	1331	52	1279	311	41
MOTOR VEHICLE THEFT					
AUTOS	43	3	40	16	8
TRUCKS AND BUSES	18		18	5	2
OTHER VEHICLES	5		5		
TOTAL	66	3	63	21	10
GRAND TOTAL	2681	135	2546	1179	117

### PROPERTY STOLEN BY CLASSIFICATION

CLASSIFICATION OF OFFENSES	NUMBER OFFE		VALUE OF P	
MURDER/NONNEG MANSLAUGHTER	1			
FORCIBLE RAPE	20		\$ 470	
ROBBERY				
HIGHWAY (STREET, ALLEYS, ETC.)	10		\$ 2,305	
COMMERCIAL HOUSE	1		\$ 499	
GAS OR SERVICE STATION				
CONVENIENCE STORE				
RESIDENCE	4		\$ 3,300	
BANK				
MISCELLANEOUS	8		\$ 1,418	
TOTAL ROBBERY	23		\$ 7,522	
BURGLARY				
RESIDENCE (DWELLING)				
NIGHT (6PM-6AM)	31		\$ 124,358	
DAY (6AM-6PM)	49		\$ 50,456	
UNKNOWN	34		\$ 47,046	
NON-RESIDENCE (STORE ETC.)				
NIGHT (6PM-6AM)	50		\$ 47,518	
DAY (6AM-6PM)	2		\$ 1,000	
UNKNOWN	15		\$ 16,320	
TOTAL BURGLARY	181		\$ 286,698	
LARCENY-THEFT				
\$200 AND OVER	581		\$ 781,214	
\$50 TO \$200	257		\$ 27,387	
UNDER \$50	441		\$ 6,344	
TOTAL	1279		\$ 814,945	
6X. NATURE OF LARCENIES UNDER ITEM 6				
POCKET-PICKING		8		\$ 6,216
PURSE-SNATCHING		2		\$ 520
SHOPLIFTING		213		\$ 40,634
FROM MOTOR VEHICLE		354		\$ 103,938
MOTOR VEHICLE PARTS & ACCESSORIES		39		\$ 17,298
BICYCLES		60		\$ 29,733
FROM BUILDING(EX C&H)		265		\$ 211,625
FROM COIN-OP MACHINES		1		\$ 5,300
ALL OTHER		337		\$ 399,681
TOTAL LARCENY		1279		\$ 814,945
MOTOR VEHICLE THEFT	63		\$ 345,594	
STOLEN & RECOVERED LOCALLY	53			
STOLEN LOCALLY & RECOVERED OTHER				
TOTAL STOLEN OTHER & RECOVERED LOCAL	53			
STOLEN IN OTHER JURIS & RECOVERED LOCALLY				
TOTAL MOTOR VEHICLE THEFT	63		\$ 345,594	
GRAND TOTAL	1567		\$ 1,455,229	

### PROPERTY BY TYPE AND VALUE

Type of Property	Monetary Value of Property	Stolen in Your Jurisdiction
(1)	STOLEN (2)	RECOVERED (3)
CURRENCY, NOTES, ETC.	\$ 123,271	\$ 1,843
JEWELRY & PRECIOUS METALS	\$ 205,197	\$ 26,000
CLOTHING AND FURS	\$ 35,136	\$ 5,394
LOCALLY STOLEN MOTOR VEHICLE	\$ 295,850	\$ 253,450
OFFICE EQUIPMENT	\$ 84,037	\$ 17,641
TV, RADIOS, CAMERAS, ETC.	\$ 199,784	\$ 21,353
FIREARMS	\$ 19,830	\$ 4,375
HOUSEHOLD GOODS	\$ 30,741	\$ 2,420
CONSUMABLE GOODS	\$ 23,600	\$ 4,882
LIVESTOCK		
MISCELLANEOUS	\$ 437,783	\$ 224,422
GRAND TOTAL	\$ 1,455,229	\$ 561,780

									18 Yeai	rs of age		er									RA	CE	
CLASSIFICATIONS	UCR	CEV	18	40	20	24	1 22	1 22	1 24	25		25	40	45	<b>50</b>	- E E	60	65	тот	WHT	BLK	IND	ASN
OF OFFENSES			18	19	20	21	22	23	24	25 29	30 34	35 39	40 44	45 49	50 54	55 59	60 64	OV	101	VVIII	BLK	טאו	ASN
MURDER/NONNEG MANSLAUGHTER	01A	M																					
		F																					
MANSLAUGHTER BY NEGLIGENCE	01B	М																					
		F																					
RAPE BY FORCE	02	М				1						1							2	1		1	
		F																					
ROBBERY	03	М	1							2	1		1						5	3		2	
		F								2				1					3	1		2	
AGGRAVATED ASSAULT	04	М	5	3		4	6	6	3	23	18	9	16	9	10	1	1		114	53	1	52	8
		F	1	2	3	3	1	1	1	8	5	3	4	5	4			1	42	18	1	22	1
BURGLARY	05	М				1		1		2									4	2		2	
		F			1										2				3	2		1	
LARCENY	06	М	9	6	7	6	8		4	17	9	7	5	8	4	1			91	45	4	38	4
		F	4	1	2	1	3	2		9	3	3	6	4	5	3			46	30	1	13	2
MOTOR VEHICLE THEFT	07	М		1				1											2	1		1	
		F	1		1														2	1		1	
OTHER ASSAULTS	08	М	9	8	5	7	4	6	6	28	20	14	21	20	11	2	1		162	90	12	59	1
		F	3	3	3	1	2	3	2	17	9	9	8	7	5		1	1	74	29		45	
ARSON	09	М																					
		F																					
FORGERY	10	М																					
		F															1		1	1			
FRAUD	11	М					1		1		1								3	2		1	
		F																					
EMBEZZLEMENT	12	М	1	1	1	1	2												6	4		2	
		F				1													1			1	
STOLEN PROPERTY	13	М																					
T KOI EKTI		F			1														1			1	
VANDALISM	14	М	2	6	5	7		3	5	5	9	3	4	4	1	1			55	29	2	19	5
		F	1				1	1		1		1		2			1		8	5		3	
WEAPONS	15	М	2							1	1	1			1				6	5		1	
		F																					
PROSTITUTION	16	М																					
		F																					
	<u> </u>							<u> </u>	<u> </u>	<u> </u>					ļ						<b>I</b>		

									18 Yea	rs of age		/er									RA	CE	
OL ACCIFICATIONS	шор	OEV.	40	1 40	۰	l 64	l 00	Loo	Lau			25	l 40	45	50	Lee	60	65	тот	WHT	BLK		A CN
CLASSIFICATIONS OF OFFENSES	UCR		18	19	20	21	22	23	24	25 29	30 34	35 39	40 44	45 49	50 54	55 59	60 64	65 OV	тот		BLK	IND	ASN
SEX OFFENSES	17	М			1					1		1		1					4	1		2	1
		F									1								1	1			
DRUG/SALE/MAN	180	М				1					3	2							6	5		1	
		F								1									1			1	
NARCOTICS	180a	М									1								1	1			
		F																					
MARIJUANA	180b	М				1						1							2	2			
		F																					
SYNTHETIC NARC	180c	М									2	1							3	2		1	
		F								1									1			1	
OTHER/NON- NARC	180d	М																					
NAINO		F																					
DRUG/POSSESSIO	185	М	4	4	2	2	2		2		1	2		2					21	11	1	6	3
N		F	1		1				1	1	3				1	1			9	6		3	
NARCOTICS	185e	М																					
		F									1								1			1	
MARIJUANA	185f	М	4	4	2	2	2		2		1	2		2					21	11	1	6	3
		F	1		1					1					1	1			5	4		1	
SYNTHETIC	185g	М																					
NARC		F							1		1								2	1		1	
OTHER/NON-	185h	М																					
NARC		F									1								1	1			
GAMBLING	19	M									·								·	·			
		F																					
BOOKMAKING	19a	M																					
		F																					
NUMBERS	19b	М																					
THOMBENO	100	F																					
OTHER	19c	M																					
GAMBLING	130																						
EARWAYO: *** =		F																					
FAMILY/CHILD	20	M								1									1	1			
		F				1				2		1		1					5	2		3	
DRIVING INFLUENCE	21	М	5	6	4	5	7	9	8	28	24	13	16	19	13	7	4	2	170	131	4	27	8
		F	1	2	4	7	3		1	9	5	11	5	5	2	2	1	1	59	34	1	23	1

### AGENCY: JUNEAU POLICE DEPARTMENT Calendar Year: 2010

									10 Teal		e and ov	/ei											
										AGE											RA	CE	
CLASSIFICATIONS OF OFFENSES	UCR	SEX	18	19	20	21	22	23	24	25 29	30 34	35 39	40 44	45 49	50 54	55 59	60 64	65 OV	тот	WHT	BLK	IND	ASN
LIQUOR LAWS	22	М	37	31	25	3	3			1				1					101	53		39	9
		F	14	14	18										1				47	26		20	1
DRUNKENNESS	23	М													1				1			1	
		F								1									1	1			
DISORDERLY CONDUCT	24	М			1					2	4	2	1	1	1			1	13	7		6	
		F										1		1					2	2			
VAGRANCY	25	М																					
		F																					
ALL OTHER	26	М	6	6	16	13	22	18	23	69	45	38	29	32	25	6	4		352	183	8	150	11
		F	4	2	10	9	10	4	5	23	9	15	11	12	5	1	2		122	56	1	65	
SUSPICION	27	М							1	1	1	1	1		1				6	5		1	
		F								2		1							3	1		2	
CURFEW	28	М																					
		F																					
TOTAL BY SEX		М	81	72	67	51	55	44	53	181	137	94	94	97	68	18	10	3	1125	632	32	411	50
		F	30	24	44	23	20	11	10	76	35	45	34	38	25	7	6	3	431	216	4	206	5
GRAND TOTAL			111	96	111	74	75	55	63	257	172	139	128	135	93	25	16	6	1556	848	36	617	55

MANSLAUGHTER BY NEGLIGENCE 01B M F			unde	er 18 Ye	ars or a	AC	SE .					RA	CE	
MANSLAUGHTER BY NEGLIGENCE 01B M	CLASSIFICATIONS OF OFFENSES	UCR	SEX	Under 10	10-12	13-14	15	16	17	тот	WHT	BLK	IND	ASN
MANSLAUGHTER BY NEGLIGENCE 01B M F	MURDER/NONNEG MANSLAUGHTER	01A	М											
F			F											
RAPE BY FORCE    02	MANSLAUGHTER BY NEGLIGENCE	01B	М											
ROBBERY  03			F											
ROBBERY    03	RAPE BY FORCE	02	М											
AGGRAVATED ASSAULT  04			F											
AGGRAVATED ASSAULT  04	ROBBERY	03	М											
BURGLARY  05			F											
BURGLARY  05	AGGRAVATED ASSAULT	04	М		1		1	6		8	7			1
F			F			1	2	1	1	5	1		3	1
LARCENY  06	BURGLARY	05	М											
F 3 3 5 4 12 4 8 8 MOTOR VEHICLE THEFT 07 M 1 5 6 5 1 1			F											
MOTOR VEHICLE THEFT  07	LARCENY	06	М			4	2	8	5	19	12	1	6	
F 1 1 1 1 1 1 1 1 1 1 1 1 1 1 1 1 1 1 1			F			3		5	4	12	4		8	
OTHER ASSAULTS  08	MOTOR VEHICLE THEFT	07	М				1	5		6	5		1	
F 2 1 1 1 5 2 1 2  ARSON  OP M  F  OF M  O			F			1				1	1			
ARSON 09 M	OTHER ASSAULTS	08	М			2	1	1	6	10	4		4	2
FORGERY  10 M F F 11 M F F 11 1 1 1 M F F 12 M F F 13 M F F 13 M F F 14 M F 1 3 3 7 5 2 F F 1 1 1 3 4 9 8 1 M F F F F F F F F F F F F F F F F F F			F			2	1	1	1	5	2	1	2	
FORGERY  10  M  F  11  M  F  11  11  M  F  11  11	ARSON	09	М											
FRAUD  11			F											
FRAUD  11	FORGERY	10	М											
F 1 1 1 1 1 1 1			F											
EMBEZZLEMENT  12  M  F  STOLEN PROPERTY  13  M  F  VANDALISM  14  M  1	FRAUD	11	М											
F			F					1		1	1			
STOLEN PROPERTY  13	EMBEZZLEMENT	12	М											
F			F											
VANDALISM         14         M         1         3         3         7         5         2           F         1         1         3         4         9         8         1           WEAPONS         15         M         Image: Month of the control o	STOLEN PROPERTY	13	М											
F 1 1 3 4 9 8 1 1 WEAPONS 15 M			F											
WEAPONS 15 M F PROSTITUTION 16 M	VANDALISM	14	М				1	3	3	7	5		2	
PROSTITUTION 16 M			F			1	1	3	4	9	8		1	
PROSTITUTION 16 M	WEAPONS	15	М											
			F											
F	PROSTITUTION	16	М											
			F											

CLASSIFICATIONS OF OFFENSES					AC	3E					RA	CE	
CLASSIFICATIONS OF OFFENSES													
	UCR	SEX	Under 10	10-12	13-14	15	16	17	тот	WHT	BLK	IND	ASN
SEX OFFENSES	17	М					1	1	2	2			
		F											
DRUG/SALE/MAN	180	М											
		F											
NARCOTICS	180a	М											
		F											
MARIJUANA	180b	M											
		F											
SYNTHETIC NARC	180c	M											
		F											
OTHER/NON-NARC	180d	М											
		F											
DRUG/POSSESSION	185	М			2	5	7	4	18	14		4	
		F			2	1	1	2	6	2	1	3	
NARCOTICS	185e	М											
		F											
MARIJUANA	185f	М			2	5	5	4	16	13		3	
		F			2	1	1	2	6	2	1	3	
SYNTHETIC NARC	185g	М					2		2	1		1	
		F											
OTHER/NON-NARC	185h	М											
		F											
GAMBLING	19	М											
		F											
BOOKMAKING	19a	М											
		F											
NUMBERS	19b	М											
		F											
OTHER GAMBLING	19c	М											
		F											
FAMILY/CHILD	20	М						1	1			1	
		F											
DRIVING INFLUENCE	21	М											
		F						1	1	1			

					AG	ŝΕ					RA	CE	
CLASSIFICATIONS OF OFFENSES	UCR	SEX	Under 10	10-12	13-14	15	16	17	тот	WHT	BLK	IND	ASN
LIQUOR LAWS	22	М			2	5	12	13	32	16		13	3
		F			2	6	6	10	24	12		12	
DRUNKENNESS	23	М											
		F											
DISORDERLY CONDUCT	24	М											
		F			1				1		1		
VAGRANCY	25	М											
		F											
ALL OTHER	26	М			2	2	6	4	14	8		6	
		F		1		1	1	3	6	2		3	1
SUSPICION	27	М						1	1				1
		F											
CURFEW	28	М											
		F											
RUN-AWAYS	29	М			8	6	11	11	36	16		20	
		F	1	1	15	10	8	5	40	14		26	
TOTAL BY SEX		М		1	20	24	60	49	154	89	1	57	7
		F	1	2	28	22	27	31	111	48	3	58	2
GRAND TOTAL			1	3	48	46	87	80	265	137	4	115	9

### ARSON OFFENSES KNOWN TO LAW ENFORCEMENT

1	2	3	4	5	6	7	8
Property Classification	Offenses Reported or Known to Police (Include Unfounded and attempts)	Unfounded, i.e. False or Baseless Complaints	Number of Actual Offenses (Column 2 Minus Column 3) (Include Attempts)	Total Offenses Cleared by Arrest or Exceptional Means (Include Column 6)	Number of Clearances Involving Only Persons Under 18 Years of Age	Offenses Where Structures Uninhabited, Abandoned, or not Normally in Use	Estimated Value of Property Damage
STRUCTURAL							
A. Single Occupancy Residential: Houses, Townhouses, Duplexes, etc.							
B. Other Residential: Apartments, Tenements, Flats, Hotels, Motels, Inns, Dormitories, Boarding Houses, etc.							
C. Storage: Barns, Garages, Warehouses, etc.							
D. Industrial/Manufacturing:							
E. Other Commercial: Stores, Restaurants, Offices, etc.							
F. Community/Public: Churches, Jails, Schools, Colleges, Hosptials, etc.	2		2				\$5,450
G. All Other Structure: Out Buildings, Monuments, Buildings Under Constructions, etc.	1		1				\$500
TOTAL	3		3				\$5,950
MOBILE							
H. Motor Vehicles: Automoblies, Trucks, Buses, Motorcycles, etc. UCR Definition	3		3				\$10,400
Other Mobile Property:     Trailers, Recreational Vehicles,     Airplanes, Boats, etc.							
TOTAL	3		3				\$10,400
OTHER							
J. TOTAL OTHER Crops, Timber, Fences, Signs, etc.							
TOTAL							
GRAND TOTAL	6		6				\$16,350

Type of Assignment

### LAW ENFORCEMENT OFFICERS KILLED OR ASSAULTED

Type of Weapon

			,,,,,,,,,,,,,,,,,,,,,,,,,,,,,,,,,,,,,,,					.,,,,,,,,,,,,,,,,,,,,,,,,,,,,,,,,,,,,,,		,			
	Total		Knife or	Other	Hands, fists,	Two-	One-o veh		Detection Special	tive or assgn.	Ot	her	Officer
	assaults by weapon	Firearm	other cutting instru- ment	danger -ous weapon	feet, etc.	officer vehicle	Alone	Asst	Alone	Ast	Alone	Asst	assaults cleared
Type of Activity	Α	В	С	D	Е	F	G	Н	I	J	K	L	М
Responding to disturbance calls (family quarrels, person with firearm, etc.	59		2		57	3	9	47					59
2. Burglaries in progress or pursuing burglary suspects													
3. Robberies in progress or pursuing robbery suspects													
4. Attempting other arrests	8				8		3	5					8
5. Civil disorder (riot, mass disobedience, etc.)													
6. Handling, transporting, custody of prisoners	14				14		4	10					14
7. Investigating suspicious persons or circumstances	1				1			1					1
8. Ambush – no warning													
9. Mentally deranged	1				1		1						1
10. Traffic pursuits and stops	2				2	1	1						2
11. All other	6				6			6					6
12. TOTAL (1-11)	91		2		89	4	18	69					91
13. Number with person injury	13		2		11								
14. Number without personal injury	78				78								
				_		-							
15. TIME OF ASSAULTS	12 AM	2 AM	4 AM	6 AM	8 AM	10 AM	NOON	2 PM	4 PM	6 PM	8 PM	10 PM	UNK

15. TIME OF ASSAULTS	12 AM	2 AM	4 AM	6 AM	8 AM	10 AM	NOON	2 PM	4 PM	6 PM	8 PM	10 PM	UNK
	21	8	4	7	5	4	4	4	5	4	8	17	

THIS PAGE INTENTIONALLY LEFT BLANK

### OFFENSES KNOWN TO LAW ENFORCEMENT

(1)	(2)	(3)	(4)	(5)	(6)
Classification of Offense	Offenses Reported	Unfounded Offenses	Actual Offenses	Offenses Cleared	Juveniles Only
CRIMINAL HOMICIDE					
MURDER/NONNEG MANSLAUGHTER					
MANSLAUGHTER BY NEGLIGENCE				1	
TOTAL				1	
FORCIBLE RAPE					
RAPE BY FORCE	7		7	4	
ATTEMPTED FORCIBLE RAPE					
TOTAL	7		7	4	
ROBBERY					
FIREARM					
KNIFE/CUTTING INSTRUMENT					
OTHER DANGEROUS WEAPON					
STRONG-ARM (HANDS, FISTS)	3		3	2	
TOTAL	3		3	2	
ASSAULT					
FIREARM					
KNIFE OR CUTTING INSTRUMENT	3		3	3	
OTHER DANGEROUS WEAPON	7		7	5	1
HANDS, FIST, FEET, AGGRAVATED	10		10	10	1
OTHER ASSAULTS - SIMPLE	124	8	116	74	10
TOTAL	144	8	136	92	12
BURGLARY					
FORCIBLE ENTRY	22	1	21	2	
UNLAWFUL ENTRY - NO FORCE	13	1	12	5	1
ATTEMPTED FORCIBLE ENTRY	4		4	2	
TOTAL	39	2	37	9	1
LARCENY-THEFT					
THEFT (EX MOTOR VEHICLE)	237	11	226	82	19
TOTAL	237	11	226	82	19
MOTOR VEHICLE THEFT					
AUTOS	14	1	13	6	2
TRUCKS AND BUSES					
OTHER VEHICLES	3		3	1	
TOTAL	17	1	16	7	2
GRAND TOTAL	447	22	425	197	34

### PROPERTY STOLEN BY CLASSIFICATION

CLASSIFICATION OF OFFENSES	NUMBER OFFE		VALUE OF P	
MURDER/NONNEG MANSLAUGHTER				
FORCIBLE RAPE	7			
ROBBERY				
HIGHWAY (STREET, ALLEYS, ETC.)	1		\$ 476	
COMMERCIAL HOUSE				
GAS OR SERVICE STATION				
CONVENIENCE STORE				
RESIDENCE				
BANK				
MISCELLANEOUS	2		\$ 1,120	
TOTAL ROBBERY	3		\$ 1,596	
BURGLARY				
RESIDENCE (DWELLING)				
NIGHT (6PM-6AM)	16		\$ 38,289	
DAY (6AM-6PM)				
UNKNOWN	1			
NON-RESIDENCE (STORE ETC.)				
NIGHT (6PM-6AM)	20		\$ 36,171	
DAY (6AM-6PM)				
UNKNOWN				
TOTAL BURGLARY	37		\$ 74,460	
LARCENY-THEFT				
\$200 AND OVER	72		\$ 51,670	
\$50 TO \$200	26		\$ 2,520	
UNDER \$50	128		\$ 617	
TOTAL	226		\$ 54,807	
6X. NATURE OF LARCENIES UNDER ITEM 6				
POCKET-PICKING		1		\$ 20
PURSE-SNATCHING		2		\$ 340
SHOPLIFTING		57		\$ 2,752
FROM MOTOR VEHICLE		27		\$ 6,405
MOTOR VEHICLE PARTS & ACCESSORIES		2		
BICYCLES		18		\$ 3,844
FROM BUILDING(EX C&H)		49		\$ 25,167
FROM COIN-OP MACHINES				
ALL OTHER		70		\$ 16,279
TOTAL LARCENY		226		\$ 54,807
MOTOR VEHICLE THEFT	16		\$ 48,830	
STOLEN & RECOVERED LOCALLY	9			
STOLEN LOCALLY & RECOVERED OTHER	2			
TOTAL STOLEN OTHER & RECOVERED LOCAL	11			
STOLEN IN OTHER JURIS & RECOVERED LOCALLY	2			
TOTAL MOTOR VEHICLE THEFT	16		\$ 48,830	
GRAND TOTAL	289		\$ 179,693	

### PROPERTY BY TYPE AND VALUE

Type of Property	Monetary Value of Property	Stolen in Your Jurisdiction
(1)	STOLEN (2)	RECOVERED (3)
CURRENCY, NOTES, ETC.	\$ 14,695	\$ 300
JEWELRY & PRECIOUS METALS	\$ 36,250	
CLOTHING AND FURS	\$ 1,918	\$ 398
LOCALLY STOLEN MOTOR VEHICLE	\$ 50,200	\$ 51,200
OFFICE EQUIPMENT	\$ 7,608	\$ 2,430
TV, RADIOS, CAMERAS, ETC.	\$ 4,670	\$ 641
FIREARMS	\$ 5,087	\$ 300
HOUSEHOLD GOODS	\$ 698	
CONSUMABLE GOODS	\$ 1,892	\$ 942
LIVESTOCK		
MISCELLANEOUS	\$ 56,675	\$ 4,367
GRAND TOTAL	\$ 179,693	\$ 60,578

									10 1 001	AGE		, CI									RA	CE	
CLASSIFICATIONS OF OFFENSES	UCR	SEX	18	19	20	21	22	23	24	25 29	30 34	35 39	40 44	45 49	50 54	55 59	60 64	65 OV	тот	WHT	BLK	IND	ASN
MURDER/NONNEG MANSLAUGHTER	01A	М								23	04	- 55		45	04	00	04	-					
IN WOLKOUTTER		F																					
MANSLAUGHTER BY NEGLIGENCE	01B	М																					
		F																					
RAPE BY FORCE	02	М		1															1			1	
		F																					
ROBBERY	03	М								1									1	1			
		F																					
AGGRAVATED ASSAULT	04	М			1			1		2		1	2	2					9	8		1	
		F	1						1		1	1		1	1				6	5		1	
BURGLARY	05	М			1			1		1		1		1					5	2	2		1
		F			1					1	1		1						4	4			
LARCENY	06	М	1	2	5		2	1	3	8	3	3	1	1				1	31	28		3	
		F	1	1	1	2				2	9	3	3			1			23	19		4	
MOTOR VEHICLE THEFT	07	М									1	1	1						3	3			
		F						2		1		1							4	3		1	
OTHER ASSAULTS	08	М	2		2	1		2	4	3	3	4	5	8	1		1		36	27	2	6	1
12001		F	1		1	1		1	2	2	2	2		1		1			14	13		1	
ARSON	09	M F																					
FORGERY	10	М																					
ITORGERT	10	F																					
FRAUD	11	M			1														1	1			
		F																					
EMBEZZLEMENT	12	М																					
		F																					
STOLEN	13	М																					
PROPERTY		F																					
VANDALISM	14	М	2	1	3		1	2		1	1	1							12	10	1	1	
		F									2								2	1			1
WEAPONS	15	М		1			1			1		3	4		2	1			13	13			
		F								1									1	1			
PROSTITUTION	16	М																					
		F																					
	I			L	l	L	L	L	L	I			L	L		L		ı		L			

									18 Yeaı		e and ov	/er										<b></b>	
										AGE											RA		
CLASSIFICATIONS OF OFFENSES	UCR		18	19	20	21	22	23	24	25 29	30 34	35 39	40 44	45 49	50 54	55 59	60 64	65 OV	тот	WHT	BLK	IND	ASN
SEX OFFENSES	17	М												2	1				3	1		2	
		F																					
DRUG/SALE/MAN	180	М		1															1	1			
		F											2	2					4	2		2	
NARCOTICS	180a	М																					
		F											1						1			1	
MARIJUANA	180b	М		1															1	1			
		F											1	1					2	2			
SYNTHETIC NARC	180c	М																					
		F												1					1			1	
OTHER/NON- NARC	180d	М																					
		F																					
DRUG/POSSESSIO N	185	М	5	4	1	2	6	2	4	3	3	3	2	3	1	1			40	35	2	3	
		F	1	1	3	3	1			5	3	3	2	1					23	21	1		1
NARCOTICS	185e	М																					
		F																					
MARIJUANA	185f	М	5	3	1	1	3	2	2	2	3	1	2	2	1				28	26	1	1	
		F	1	1	3	3				2	2	2		1					15	14	1		
SYNTHETIC NARC	185g	М				1	1		1			2				1			6	4		2	
		F								1	1		2						4	4			
OTHER/NON- NARC	185h	М		1			2		1	1				1					6	5	1		
		F					1			2		1							4	3			1
GAMBLING	19	М																					
		F																					
BOOKMAKING	19a	М																					
		F																					
NUMBERS	19b	М																					
		F																					
OTHER GAMBLING	19c	М																					
		F																					
FAMILY/CHILD	20	М						1											1	1			
		F			1							1							2	2			
DRIVING INFLUENCE	21	М	1	1	1	2	2		1	4	3	4	2	5	4	3	4	2	39	35	2	2	
		F			1		1			3	3	2	4	2	3	1			20	15		5	

### AGENCY: KENAI POLICE DEPARTMENT Calendar Year: 2010

									io real	AGE		.61									RA	CE	
CLASSIFICATIONS OF OFFENSES	UCR	SEX	18	19	20	21	22	23	24	25 29	30 34	35 39	40 44	45 49	50 54	55 59	60 64	65 OV	тот	WHT	BLK	IND	ASI
LIQUOR LAWS	22	М	11	6	3				1	1	1	1							24	20	1	3	
		F	3	4	1									1					9	9			
DRUNKENNESS	23	М																					
		F																					
DISORDERLY CONDUCT	24	М									2	1							3	3			
		F			1	1		1											3	3			
VAGRANCY	25	М																					
		F																					
ALL OTHER	26	М	10	9	12	6	10	7	11	22	21	17	21	8	9	2	3	1	169	153	1	14	1
		F	4	7	6	4	4	4	6	13	10	10	9	7	6	5	1		96	78	1	16	1
SUSPICION	27	М																					
		F																					
CURFEW	28	М																					
		F																					
TOTAL BY SEX		М	32	26	30	11	22	17	24	47	38	40	38	30	18	7	8	4	392	342	11	36	3
		F	11	13	16	11	6	8	9	28	31	23	21	15	10	8	1		211	176	2	30	3
GRAND TOTAL			43	39	46	22	28	25	33	75	69	63	59	45	28	15	9	4	603	518	13	66	6

CLASSIFICATIONS OF OFFENSES  UCR SEX Under 10 10 11 10 11 11 11 11 11 11 11 11 11	10-12	13-14	15	16	17	тот	WHT	BLK	11.15	
MANSLAUGHTER BY NEGLIGENCE 01B M								DLA	IND	ASN
MANSLAUGHTER BY NEGLIGENCE 01B M										
F	$\overline{}$									
1 1 1 1										
RAPE BY FORCE 02 M										
F										
ROBBERY 03 M										
F										
AGGRAVATED ASSAULT 04 M										
F			1			1	1			
BURGLARY 05 M	4					4	3			1
F										
LARCENY 06 M		3	4	2	4	13	12		1	
F		2	1	4	2	9	9			
MOTOR VEHICLE THEFT 07 M				1		1	1			
F										
OTHER ASSAULTS 08 M		2	1	1	1	5	3		2	
F			1		1	2	2			
ARSON 09 M										
F										
FORGERY 10 M										
F										
FRAUD 11 M										
F										
EMBEZZLEMENT 12 M										
F										
STOLEN PROPERTY 13 M										
F										
VANDALISM 14 M		2	1		1	4	3		1	
F		1		1		2	2			
WEAPONS 15 M										
F										
PROSTITUTION 16 M										
F										

		unac	er 18 Ye	ars 01 6	AC	GE .					RA	CE	
CLASSIFICATIONS OF OFFENSES	UCR	SEX	Under 10	10-12	13-14	15	16	17	тот	WHT	BLK	IND	ASN
SEX OFFENSES	17	М	10		1	1			2	1		1	
		F											
DRUG/SALE/MAN	180	М			1				1	1			
		F											
NARCOTICS	180a	М											
		F											
MARIJUANA	180b	М			1				1	1			
		F											
SYNTHETIC NARC	180c	М											
		F											
OTHER/NON-NARC	180d	М											
		F											
DRUG/POSSESSION	185	М			1		7	3	11	9		2	
		F			1		1	2	4	4			
NARCOTICS	185e	М											
		F											
MARIJUANA	185f	М			1		6	3	10	8		2	
		F			1		1	2	4	4			
SYNTHETIC NARC	185g	М											
		F											
OTHER/NON-NARC	185h	М					1		1	1			
		F											
GAMBLING	19	М											
		F											
BOOKMAKING	19a	М											
		F											
NUMBERS	19b	М											
		F											
OTHER GAMBLING	19c	М											
		F											
FAMILY/CHILD	20	М											
		F											
DRIVING INFLUENCE	21	М											
		F											

					AG	SE .					RA	CE	
CLASSIFICATIONS OF OFFENSES	UCR	SEX	Under 10	10-12	13-14	15	16	17	тот	WHT	BLK	IND	ASN
LIQUOR LAWS	22	М			1	3	1		5	4		1	
		F					3	2	5	5			
DRUNKENNESS	23	М											
		F											
DISORDERLY CONDUCT	24	М						1	1	1			
		F											
VAGRANCY	25	М											
		F											
ALL OTHER	26	М				1	1	3	5	4	1		
		F						3	3	1		2	
SUSPICION	27	М											
		F											
CURFEW	28	М											
		F											
RUN-AWAYS	29	М											
		F											
TOTAL BY SEX		М		4	11	11	13	13	52	42	1	8	1
		F			4	3	9	10	26	24		2	
GRAND TOTAL				4	15	14	22	23	78	66	1	10	1

### ARSON OFFENSES KNOWN TO LAW ENFORCEMENT

1	2	3	4	5	6	7	8
Property Classification	Offenses Reported or Known to Police (Include Unfounded and attempts)	Unfounded, i.e. False or Baseless Complaints	Number of Actual Offenses (Column 2 Minus Column 3) (Include Attempts)	Total Offenses Cleared by Arrest or Exceptional Means (Include Column 6)	Number of Clearances Involving Only Persons Under 18 Years of Age	Offenses Where Structures Uninhabited, Abandoned, or not Normally in Use	Estimated Value of Property Damage
STRUCTURAL							
A. Single Occupancy Residential: Houses, Townhouses, Duplexes, etc.							
B. Other Residential: Apartments, Tenements, Flats, Hotels, Motels, Inns, Dormitories, Boarding Houses, etc.							
C. Storage: Barns, Garages, Warehouses, etc.							
D. Industrial/Manufacturing:							
E. Other Commercial: Stores, Restaurants, Offices, etc.							
F. Community/Public: Churches, Jails, Schools, Colleges, Hosptials, etc.							
G. All Other Structure: Out Buildings, Monuments, Buildings Under Constructions, etc.							
TOTAL							
MOBILE							
H. Motor Vehicles: Automoblies, Trucks, Buses, Motorcycles, etc. UCR Definition							
Other Mobile Property:     Trailers, Recreational Vehicles,     Airplanes, Boats, etc.							
TOTAL							
OTHER							
J. TOTAL OTHER Crops, Timber, Fences, Signs, etc.	_						
TOTAL							
GRAND TOTAL							

#### LAW ENFORCEMENT OFFICERS KILLED OR ASSAULTED

		Total or or ssaults Firearm othe cutting veapon instr						Туре	of Assig	nment			
	Total		Knife or	Other	Hands, fists,	Two-	One-o veh		Detection Special	tive or assgn.	Oti	her	Officer
	assaults by weapon	Firearm	other cutting instru- ment	danger -ous weapon	feet, etc.	officer vehicle	Alone	Asst	Alone	Ast	Alone	Asst	assaults cleared
Type of Activity	А	В	С	D	Е	F	G	Н	-	J	K	L	М
Responding to disturbance calls (family quarrels, person with firearm, etc.													
2. Burglaries in progress or pursuing burglary suspects													
3. Robberies in progress or pursuing robbery suspects													
4. Attempting other arrests													
5. Civil disorder (riot, mass disobedience, etc.)													
6. Handling, transporting, custody of prisoners													
7. Investigating suspicious persons or circumstances													
8. Ambush – no warning													
9. Mentally deranged													
10. Traffic pursuits and stops													
11. All other													
12. TOTAL (1-11)													
13. Number with person injury													
14. Number without personal injury													
						J							
15. TIME OF ASSAULTS	12 AM	2 AM	4 AM	6 AM	8 AM	10 AM	NOON	2 PM	4 PM	6 PM	8 PM	10 PM	UNK

15. TIME OF ASSAULTS	12 AM	2 AM	4 AM	6 AM	8 AM	10 AM	NOON	2 PM	4 PM	6 PM	8 PM	10 PM	UNK

THIS PAGE INTENTIONALLY LEFT BLANK

#### OFFENSES KNOWN TO LAW ENFORCEMENT

(1)	(2)	(3)	(4)	(5)	(6)
Classification of Offense	Offenses Reported	Unfounded Offenses	Actual Offenses	Offenses Cleared	Juveniles Only
CRIMINAL HOMICIDE					
MURDER/NONNEG MANSLAUGHTER					
MANSLAUGHTER BY NEGLIGENCE					
TOTAL					
FORCIBLE RAPE					
RAPE BY FORCE	6	1	5	2	1
ATTEMPTED FORCIBLE RAPE	4	1	3	1	
TOTAL	10	2	8	3	1
ROBBERY					
FIREARM					
KNIFE/CUTTING INSTRUMENT					
OTHER DANGEROUS WEAPON					
STRONG-ARM (HANDS, FISTS)	3		3	1	
TOTAL	3		3	1	
ASSAULT					
FIREARM	3	1	2	1	
KNIFE OR CUTTING INSTRUMENT	7		7	5	1
OTHER DANGEROUS WEAPON	5		5	3	1
HANDS, FIST, FEET, AGGRAVATED	4		4	4	
OTHER ASSAULTS - SIMPLE	204	5	199	140	15
TOTAL	223	6	217	153	17
BURGLARY					
FORCIBLE ENTRY	16	1	15	5	3
UNLAWFUL ENTRY - NO FORCE	16	1	15	7	1
ATTEMPTED FORCIBLE ENTRY	1		1		
TOTAL	33	2	31	12	4
LARCENY-THEFT					
THEFT (EX MOTOR VEHICLE)	361	11	350	113	21
TOTAL	361	11	350	113	21
MOTOR VEHICLE THEFT					
AUTOS	19	1	18	6	3
TRUCKS AND BUSES	6		6	1	
OTHER VEHICLES					
TOTAL	25	1	24	7	3
GRAND TOTAL	655	22	633	289	46

CLASSIFICATION OF OFFENSES	NUMBER OFFE		VALUE OF P	
MURDER/NONNEG MANSLAUGHTER				
FORCIBLE RAPE	8			
ROBBERY				
HIGHWAY (STREET, ALLEYS, ETC.)	1		\$ 60	
COMMERCIAL HOUSE				
GAS OR SERVICE STATION				
CONVENIENCE STORE	1		\$ 300	
RESIDENCE				
BANK				
MISCELLANEOUS	1		\$ 20	
TOTAL ROBBERY	3		\$ 380	
BURGLARY				
RESIDENCE (DWELLING)				
NIGHT (6PM-6AM)	3		\$ 2,105	
DAY (6AM-6PM)	6		\$ 2,540	
UNKNOWN	8		\$ 27,424	
NON-RESIDENCE (STORE ETC.)				
NIGHT (6PM-6AM)	8		\$ 3,630	
DAY (6AM-6PM)	2		\$ 760	
UNKNOWN	4		\$ 2,290	
TOTAL BURGLARY	31		\$ 38,749	
LARCENY-THEFT				
\$200 AND OVER	166		\$ 378,657	
\$50 TO \$200	77		\$ 7,453	
UNDER \$50	107		\$ 7,757	
TOTAL	350		\$ 393,867	
6X. NATURE OF LARCENIES UNDER ITEM 6				
POCKET-PICKING				
PURSE-SNATCHING		6		\$ 1,335
SHOPLIFTING		66		\$ 21,485
FROM MOTOR VEHICLE		64		\$ 21,892
MOTOR VEHICLE PARTS & ACCESSORIES		16		\$ 13,230
BICYCLES		18		\$ 2,810
FROM BUILDING(EX C&H)		108		\$ 99,260
FROM COIN-OP MACHINES		1		\$ 1,060
ALL OTHER		71		\$ 232,795
TOTAL LARCENY		350		\$ 393,867
MOTOR VEHICLE THEFT	24		\$ 53,500	
STOLEN & RECOVERED LOCALLY	18		\$ 42,565	
STOLEN LOCALLY & RECOVERED OTHER				
TOTAL STOLEN OTHER & RECOVERED LOCAL	18		\$ 42,565	
STOLEN IN OTHER JURIS & RECOVERED LOCALLY	1			
TOTAL MOTOR VEHICLE THEFT	24		\$ 53,500	
GRAND TOTAL	416		\$ 486,496	

### PROPERTY BY TYPE AND VALUE

Type of Property	Monetary Value of Property	Stolen in Your Jurisdiction
(1)	STOLEN (2)	RECOVERED (3)
CURRENCY, NOTES, ETC.	\$ 88,948	\$ 1,260
JEWELRY & PRECIOUS METALS	\$ 32,294	\$ 20,707
CLOTHING AND FURS	\$ 4,991	\$ 1,151
LOCALLY STOLEN MOTOR VEHICLE	\$ 51,910	\$ 49,714
OFFICE EQUIPMENT	\$ 6,665	\$ 200
TV, RADIOS, CAMERAS, ETC.	\$ 28,364	\$ 4,947
FIREARMS	\$ 10,589	\$ 1,118
HOUSEHOLD GOODS	\$ 5,550	\$ 3,100
CONSUMABLE GOODS	\$ 7,579	\$ 613
LIVESTOCK		
MISCELLANEOUS	\$ 249,606	\$ 21,804
GRAND TOTAL	\$ 486,496	\$ 104,614

									io real	AGE	e and ov	/ei									RA	CE	
CLASSIFICATIONS OF OFFENSES	UCR	SEX	18	19	20	21	22	23	24	25	30	35	40 44	45 49	50 54	55 59	60 64	65 OV	тот	WHT	BLK	IND	ASN
MURDER/NONNEG MANSLAUGHTER	01A	М								29	34	39	44	49	54	59	04	OV					
MANSLAUGHTER		F																					
MANSLAUGHTER BY NEGLIGENCE	01B	М																					
		F																					
RAPE BY FORCE	02	М	1							1									2	1		1	
		F																					
ROBBERY	03	М											1						1	1			
		F																					
AGGRAVATED ASSAULT	04	М				1	1			1	4	1		2	1				11	9		2	
		F												1					1	1			
BURGLARY	05	М		2	1	1				1									5	5			
		F						1											1	1			
LARCENY	06	М	2	3	3	2	1		2	6	1	3	1	3	1	1	1	1	31	25		6	
		F		3		1	3		1	4	1	3	3	1	2				22	15		6	1
MOTOR VEHICLE THEFT	07	М		1		1				1									3	3			
		F	1																1			1	
OTHER ASSAULTS	08	М		4	2	2	3	3	1	11	4	11	7	4	6	1	1		60	34	5	17	4
ARSON	09	F M		2	1			3	3	6	4	1	2	3		1			26	12		11	3
AKSON	09	F																					
FORGERY	10	M										1	1						2	2			
I OKOLKI		F								1									1	1			
FRAUD	11	М			1														1	1			
		F								1									1	1			
EMBEZZLEMENT	12	М																					
		F																					
STOLEN PROPERTY	13	М																					
PROPERTY		F																					
VANDALISM	14	М	3	1						2	1			1	1	1			10	7		3	
		F								2				1					3	2		1	
WEAPONS	15	М																					
		F																					
PROSTITUTION	16	М								1									1			1	
		F																					

									18 Yea	AGE	e and ov	/er									RA	CE	
CLASSIFICATIONS OF OFFENSES	UCR	SEX	18	19	20	21	22	23	24	25 29	30 34	35 39	40 44	45 49	50 54	55 59	60 64	65 OV	тот	WHT	BLK	IND	ASN
SEX OFFENSES	17	М										1							1			1	
		F																					
DRUG/SALE/MAN	180	М								2	3								5	2		2	1
		F						1			1		1						3	2		1	
NARCOTICS	180a	М																					
		F																					
MARIJUANA	180b	М								1	1								2	2			
		F									1								1	1			
SYNTHETIC NARC	180c	М								1	2								3			2	1
		F						1					1						2	1		1	
OTHER/NON- NARC	180d	М																					
		F																					
DRUG/POSSESSIO N	185	М	1	1		1			1	5		1	1	3	1		1		16	9		7	
		F					1			1		1	3	1					7	7			
NARCOTICS	185e																						
		F																					
MARIJUANA	185f	М	1	1		1			1	4			1	3	1		1		14	9		5	
		F					1						1	1					3	3			
SYNTHETIC NARC	185g									1		1							2			2	
		F								1		1	2						4	4			
OTHER/NON- NARC	185h	М																					
		F																					
GAMBLING	19	М																					
		F																					
BOOKMAKING	19a	М																					
		F																					
NUMBERS	19b	М																					
		F																					
OTHER GAMBLING	19c	M																					
		F																					
FAMILY/CHILD	20	M																					
		F																					
DRIVING INFLUENCE	21	М	1	1	1	1	3	1	3	7	7	6	6	1	4	2		1	45	38	1	6	
		F	1		1		1	1	2	4	1	2	1		1				15	9	1	4	1

									10 1001	AGE	e and o	701									D.A	CE	
										AGE											KA	CE	
CLASSIFICATIONS OF OFFENSES	UCR	SEX	18	19	20	21	22	23	24	25 29	30 34	35 39	40 44	45 49	50 54	55 59	60 64	65 OV	тот	WHT	BLK	IND	ASN
LIQUOR LAWS	22	М	17	12	12			1	1	2	3		1	1	3	1			54	27	2	25	
		F	6	3	6	1	1					2							19	10		9	
DRUNKENNESS	23	М											1	1					2	1		1	
		F																					
DISORDERLY CONDUCT	24	М	1		1		3	2	4	3	3	6	15	19	7	1	4		69	38	2	29	
		F				1			1		1		1	2		1			7	4		3	
VAGRANCY	25	М																					
		F																					
ALL OTHER	26	М	1	2	4	1	3	1	5	5	11	8	3	7	5	2			58	41	4	13	
		F	1	2	2	2	1	1	2	4	1	5	1	1	2	1			26	17	1	8	
SUSPICION	27	М																					
		F																					
CURFEW	28	М																					
		F																					
TOTAL BY SEX		М	27	27	25	10	14	8	17	48	37	38	37	42	29	9	7	2	377	244	14	114	5
		F	9	10	10	5	7	7	9	23	9	14	12	10	5	3			133	82	2	44	5
GRAND TOTAL			36	37	35	15	21	15	26	71	46	52	49	52	34	12	7	2	510	326	16	158	10

		unde	er 18 Ye	ears of a	ige								
					AC	3E					RA	CE	
CLASSIFICATIONS OF OFFENSES	UCR	SEX	Under 10	10-12	13-14	15	16	17	тот	WHT	BLK	IND	ASN
MURDER/NONNEG MANSLAUGHTER	01A	М											
		F											
MANSLAUGHTER BY NEGLIGENCE	01B	М											
		F											
RAPE BY FORCE	02	М											
		F											
ROBBERY	03	М											
		F											
AGGRAVATED ASSAULT	04	М			1			1	2	2			
		F											
BURGLARY	05	М		1		3		1	5	4		1	
		F	1	2					3	3			
LARCENY	06	М		1	3	3	2	5	14	7		7	
		F	1	1	1	5	1		9	4		5	
MOTOR VEHICLE THEFT	07	М			1			2	3	2		1	
		F											
OTHER ASSAULTS	08	М			2	4	1	1	8	4		4	
		F			1		1		2	2			
ARSON	09	М											
		F											
FORGERY	10	М											
		F											
FRAUD	11	М											
		F			1				1				1
EMBEZZLEMENT	12	М											
		F											
STOLEN PROPERTY	13	М											
		F											
VANDALISM	14	М			1	1			2			2	
		F											
WEAPONS	15	М											
		F											
PROSTITUTION	16	М											
		F											

		unde	er 18 Ye	ais oi a	AC	3F				RΔ	CE		
			<u></u>	l				<u> </u>					
CLASSIFICATIONS OF OFFENSES	UCR	SEX	Under 10	10-12	13-14	15	16	17	TOT	WHT	BLK	IND	ASN
SEX OFFENSES	17	М											
		F											
DRUG/SALE/MAN	180	М				1		1	2	1		1	
		F											
NARCOTICS	180a	М											
		F											
MARIJUANA	180b	М				1		1	2	1		1	
		F											
SYNTHETIC NARC	180c	М											
		F											
OTHER/NON-NARC	180d	М											
		F											
DRUG/POSSESSION	185	М				3	2		5	5			
		F											
NARCOTICS	185e	М											
		F											
MARIJUANA	185f	М				3	2		5	5			
		F											
SYNTHETIC NARC	185g	М											
		F											
OTHER/NON-NARC	185h	М											
		F											
GAMBLING	19	М											
		F											
BOOKMAKING	19a	М											
		F											
NUMBERS	19b	М											
		F											
OTHER GAMBLING	19c	М											
	.50	F											
FAMILY/CHILD	20	M											
	20	F											
DDIVING INFLUENCE	04												
DRIVING INFLUENCE	21	М											
		F											

					AG	SE.					RA	CE	
CLASSIFICATIONS OF OFFENSES	UCR	SEX	Under 10	10-12	13-14	15	16	17	тот	WHT	BLK	IND	ASN
LIQUOR LAWS	22	М			2	4	10	8	24	17	1	6	
		F			5	3	8	5	21	15		4	2
DRUNKENNESS	23	М											
		F											
DISORDERLY CONDUCT	24	М											
		F											
VAGRANCY	25	М						1	1	1			
		F											
ALL OTHER	26	М			4	3	1	1	9	5		4	
		F			2	1	2	1	6	2		4	
SUSPICION	27	М											
		F											
CURFEW	28	М				1			1			1	
		F				1			1			1	
RUN-AWAYS	29	М											
		F				2			2	2			
TOTAL BY SEX		М		2	14	23	16	21	76	48	1	27	
		F	2	3	10	12	12	6	45	28		14	3
GRAND TOTAL			2	5	24	35	28	27	121	76	1	41	3

### ARSON OFFENSES KNOWN TO LAW ENFORCEMENT

1	2	3	4	5	6	7	8
Property Classification	Offenses Reported or Known to Police (Include Unfounded and attempts)	Unfounded, i.e. False or Baseless Complaints	Number of Actual Offenses (Column 2 Minus Column 3) (Include Attempts)	Total Offenses Cleared by Arrest or Exceptional Means (Include Column 6)	Number of Clearances Involving Only Persons Under 18 Years of Age	Offenses Where Structures Uninhabited, Abandoned, or not Normally in Use	Estimated Value of Property Damage
STRUCTURAL							
A. Single Occupancy Residential: Houses, Townhouses, Duplexes, etc.							
B. Other Residential: Apartments, Tenements, Flats, Hotels, Motels, Inns, Dormitories, Boarding Houses, etc.							
C. Storage: Barns, Garages, Warehouses, etc.							
D. Industrial/Manufacturing:							
E. Other Commercial: Stores, Restaurants, Offices, etc.							
F. Community/Public: Churches, Jails, Schools, Colleges, Hosptials, etc.							
G. All Other Structure: Out Buildings, Monuments, Buildings Under Constructions, etc.							
TOTAL							
MOBILE							
H. Motor Vehicles: Automoblies, Trucks, Buses, Motorcycles, etc. UCR Definition	1		1				\$2,500
Other Mobile Property:     Trailers, Recreational Vehicles,     Airplanes, Boats, etc.							
TOTAL	1		1	_			\$2,500
OTHER							
J. TOTAL OTHER Crops, Timber, Fences, Signs, etc.							
TOTAL							
GRAND TOTAL	1		1				\$2,500

#### LAW ENFORCEMENT OFFICERS KILLED OR ASSAULTED

		Ту	ı			Туре	of Assig	ınment					
	Total		Knife or	Other	Hands, fists,	Two-	One-o		Detection Special	tive or assgn.	Ot	her	Officer
	assaults by weapon	Firearm	other cutting instru- ment	danger -ous weapon	feet, etc.	officer vehicle	Alone	Asst	Alone	Ast	Alone	Asst	assaults cleared
Type of Activity	А	В	С	D	Е	F	G	Н	- 1	J	K	L	М
Responding to disturbance calls (family quarrels, person with firearm, etc.													
2. Burglaries in progress or pursuing burglary suspects													
3. Robberies in progress or pursuing robbery suspects													
4. Attempting other arrests	1				1		1						1
5. Civil disorder (riot, mass disobedience, etc.)													
6. Handling, transporting, custody of prisoners													
7. Investigating suspicious persons or circumstances													
8. Ambush – no warning													
9. Mentally deranged													
10. Traffic pursuits and stops													
11. All other													
12. TOTAL (1-11)	1				1		1						1
13. Number with person injury													
14. Number without personal injury	1				1								
						•							
15. TIME OF ASSAULTS	12 AM	2 AM	4 AM	6 AM	8 AM	10 AM	NOON	2 PM	4 PM	6 PM	8 PM	10 PM	UNK
								1					

THIS PAGE INTENTIONALLY LEFT BLANK

### OFFENSES KNOWN TO LAW ENFORCEMENT

(1)	(2)	(3)	(4)	(5)	(6)
Classification of Offense	Offenses Reported	Unfounded Offenses	Actual Offenses	Offenses Cleared	Juveniles Only
CRIMINAL HOMICIDE					
MURDER/NONNEG MANSLAUGHTER				1	
MANSLAUGHTER BY NEGLIGENCE					
TOTAL				1	
FORCIBLE RAPE					
RAPE BY FORCE	8	1	7	2	
ATTEMPTED FORCIBLE RAPE	1		1		
TOTAL	9	1	8	2	
ROBBERY					
FIREARM	2		2		
KNIFE/CUTTING INSTRUMENT					
OTHER DANGEROUS WEAPON					
STRONG-ARM (HANDS, FISTS)	3		3		
TOTAL	5		5		
ASSAULT					
FIREARM	12	1	11	6	
KNIFE OR CUTTING INSTRUMENT	15	1	14	10	
OTHER DANGEROUS WEAPON					
HANDS, FIST, FEET, AGGRAVATED	42		42	22	1
OTHER ASSAULTS - SIMPLE	115	5	110	25	3
TOTAL	184	7	177	63	4
BURGLARY					
FORCIBLE ENTRY	15		15	1	
UNLAWFUL ENTRY - NO FORCE	7		7		
ATTEMPTED FORCIBLE ENTRY					
TOTAL	22		22	1	
LARCENY-THEFT					
THEFT (EX MOTOR VEHICLE)	170	2	168	11	1
TOTAL	170	2	168	11	1
MOTOR VEHICLE THEFT					
AUTOS	19		19	4	1
TRUCKS AND BUSES					
OTHER VEHICLES					
TOTAL	19		19	4	1
GRAND TOTAL	409	10	399	82	6

### PROPERTY STOLEN BY CLASSIFICATION

CLASSIFICATION OF OFFENSES	NUMBER OFFE		VALUE OF P	
MURDER/NONNEG MANSLAUGHTER				
FORCIBLE RAPE	8			
ROBBERY				
HIGHWAY (STREET, ALLEYS, ETC.)				
COMMERCIAL HOUSE	2			
GAS OR SERVICE STATION				
CONVENIENCE STORE				
RESIDENCE	3		\$2	
BANK				
MISCELLANEOUS				
TOTAL ROBBERY	5		\$ 2	
BURGLARY				
RESIDENCE (DWELLING)				
NIGHT (6PM-6AM)	2			
DAY (6AM-6PM)	6		\$ 2,095	
UNKNOWN				
NON-RESIDENCE (STORE ETC.)				
NIGHT (6PM-6AM)	4			
DAY (6AM-6PM)	10		\$ 500	
UNKNOWN				
TOTAL BURGLARY	22		\$ 2,595	
LARCENY-THEFT				
\$200 AND OVER	32		\$ 33,626	
\$50 TO \$200	8		\$ 855	
UNDER \$50	128		\$ 249	
TOTAL	168		\$ 34,730	
6X. NATURE OF LARCENIES UNDER ITEM 6				
POCKET-PICKING		2		
PURSE-SNATCHING				
SHOPLIFTING		12		\$ 396
FROM MOTOR VEHICLE		28		\$ 2,415
MOTOR VEHICLE PARTS & ACCESSORIES				· ,
BICYCLES		12		\$ 1,750
FROM BUILDING(EX C&H)		40		\$ 14,980
FROM COIN-OP MACHINES		1		. ,
ALL OTHER		73		\$ 15,189
TOTAL LARCENY		168		\$ 34,730
MOTOR VEHICLE THEFT	19		\$ 20,065	, ,,,,,,,
STOLEN & RECOVERED LOCALLY	3		,3	
STOLEN LOCALLY & RECOVERED OTHER				
TOTAL STOLEN OTHER & RECOVERED LOCAL	3			
STOLEN IN OTHER JURIS & RECOVERED LOCALLY				
TOTAL MOTOR VEHICLE THEFT	19		\$ 20,065	
GRAND TOTAL	222		\$ 57,392	

### PROPERTY BY TYPE AND VALUE

Type of Property	Monetary Value of Property	Stolen in Your Jurisdiction
(1)	STOLEN (2)	RECOVERED (3)
CURRENCY, NOTES, ETC.	\$ 3,410	
JEWELRY & PRECIOUS METALS	\$ 500	
CLOTHING AND FURS	\$ 290	
LOCALLY STOLEN MOTOR VEHICLE	\$ 26,715	\$ 5,875
OFFICE EQUIPMENT	\$ 2,289	
TV, RADIOS, CAMERAS, ETC.	\$ 4,854	
FIREARMS	\$ 595	
HOUSEHOLD GOODS	\$ 600	
CONSUMABLE GOODS	\$ 646	\$ 342
LIVESTOCK		
MISCELLANEOUS	\$ 17,493	\$ 700
GRAND TOTAL	\$ 57,392	\$ 6,917

# AGE, SEX AND RACE OF PERSONS ARRESTED 18 Years of age and over

									18 Yea	rs of age	e and ov	/er									RA	CF	
CLASSIFICATIONS	LICE	OEV.	40	1 40	1 00	04	l 00	l 00	l 04			25	40	45		l	60	Lor	тот	WHT	BLK		A CN
OF OFFENSES	UCR		18	19	20	21	22	23	24	25 29	30 34	35 39	40 44	45 49	50 54	55 59	60 64	65 OV	тот		BLK	IND	ASN
MURDER/NONNEG MANSLAUGHTER	01A	М									1								1	1			
		F																					
MANSLAUGHTER BY NEGLIGENCE	01B	М																					
		F																					
RAPE BY FORCE	02	М						1				1							2	1			1
		F																					
ROBBERY	03	М																					
		F																					
AGGRAVATED ASSAULT	04	М		4						10	8	5	1		2				30	18		8	4
		F								1	4	1			1				7	4		3	
BURGLARY	05	М																					
		F																					
LARCENY	06	М					1			1	1				4				7	6			1
		F																					
MOTOR VEHICLE THEFT	07	М					1					1							2	2			
		F																					
OTHER ASSAULTS	08	М		2		1			1	2	3	2		2	1	2			16	8	1	5	2
		F									2				1	1			4			4	
ARSON	09	М																					
		F																					
FORGERY	10	М																					
		F																					
FRAUD	11	М										1				1			2	1		1	
		F																					
EMBEZZLEMENT	12	М																					
		F																					
STOLEN PROPERTY	13	М																					
T KOI EKTI		F																					
VANDALISM	14	М								1	1								2	1		1	
		F		1															1			1	
WEAPONS	15	М							1	2	1								4	4			
		F																					
PROSTITUTION	16	М																					
		F																					
	<u> </u>		ļ	<u> </u>	<u> </u>	ļ	<u> </u>	L	L	L	l .		ļ	<u> </u>	<u> </u>					ļ.			

### AGE, SEX AND RACE OF PERSONS ARRESTED 18 Years of age and over

California										18 Year	AGE	e and ov	/er									RA	CE	
Sex offensions 16 1 1 1 1 1 1 1 1 1 1 1 1 1 1 1 1 1 1	CLASSIFICATIONS	UCR	SFX	18	19	20	21	22	23	24			35	40	45	50	55	60	65	TOT	WHT			ASN
Particular	OF OFFENSES										29	34	39		49	54	59		ον					
Mariusalemann   Marius   Mar	SEX OFFENSES	17		1	1	1			1											4	2	1		1
NARCOTICS 1606 1601 1601 1601 1601 1601 1601 160																								
MARCOTICS   16   16   17   18   18   18   18   18   18   18	DRUG/SALE/MAN	180									1		2											
MARCUANA  MARCUA										1					1					2	1		1	
MARJUMANA  MARJUMANA	NARCOTICS	180a																						
NARC NARC NARC NARC NARC NARC NARC NARC			F																					
NARC NARC NARC NARC NARC NARC NARC NARC	MARIJUANA	180b	М							1			1							2	1		1	
NARC  NARC			F							1										1	1			
OTHERNOR 180	SYNTHETIC NARC	180c	М								1		1							2	2			
NARC  NARCOTICS  NARCO			F												1					1			1	
Part		180d	М																					
NARCOTICS    186			F																					
NARCOTICS 1856		185	М					1		1	1	2	2							7	3		4	
MARIJUANA    185   M   M   M   M   M   M   M   M   M	IN I		F									5								5	2		3	
MARJUANA    185	NARCOTICS	185e	М																					
SYNTHETIC NARC   1856   M			F									1								1			1	
NARC    1856   M	MARIJUANA	185f	М					1		1	1	2	2							7	3		4	
NARC   F   R   R   R   R   R   R   R   R   R			F									2								2	1		1	
F	SYNTHETIC	185g	М																					
NARC    Name	NARC		F									1								1	1			
F   F   F   F   F   F   F   F   F   F	OTHER/NON-	185h	М																					
GAMBLING         198         M         IIIIIIIIIIIIIIIIIIIIIIIIIIIIIIIIIIII	NARC		F									1								1			1	
F   F   F   F   F   F   F   F   F   F	GAMBLING	19										·								·			·	
BOOKMAKING    19a   M   M   M   M   M   M   M   M   M	O/IIII DE III O																							
NUMBERS   19b   M   M   M   M   M   M   M   M   M	BOOKMAKING	102																						
NUMBERS  19b  M  M  M  M  M  M  M  M  M  M  M  M  M	BOOKWAKII (O	150																						
F   H   H   H   H   H   H   H   H   H	NUMBERS	10h																						
OTHER GAMBLING    19c   M	NOWBERG	130																						
GAMBLING F F S S S S S S S S S S S S S S S S S	OTHER	100																						
FAMILY/CHILD  20 M  F  M  M  M  M  M  M  M  M  M  M  M  M	GAMBLING	190																						
F U U U U U U U U U U U U U U U U U U U																								
DRIVING INFLUENCE 21 M	FAMILY/CHILD	20																						
INFLUENCE INFLUENCE																								
F 2 1 2 1 1 1 1 9 7 2	DRIVING INFLUENCE	21	М			4	1			3	6	5	5	4	4	1	1			34	29		2	3
			F	2			1				2	1		1	1	1				9	7		2	

### AGENCY: KODIAK POLICE DEPARTMENT Calendar Year: 2010

#### AGE, SEX AND RACE OF PERSONS ARRESTED 18 Years of age and over

										AGE											RA	CE	
CLASSIFICATIONS OF OFFENSES	UCR	SEX	18	19	20	21	22	23	24	25 29	30 34	35 39	40 44	45 49	50 54	55 59	60 64	65 OV	тот	WHT	BLK	IND	ASN
LIQUOR LAWS	22	М			2			1		3		1	1	2	6	1			17	9		8	
		F	1		1										1				3	1		1	1
DRUNKENNESS	23	М																					
		F																					
DISORDERLY CONDUCT	24	М		1	1						2	1							5	3		2	
		F													1	3			4	4			
VAGRANCY	25	М																					
		F																					
ALL OTHER	26	М	1	8	8	9	8	9	7	31	26	28	17	16	21	6	1	2	198	144	3	25	26
		F	3	5	12	2	1			4	11	2	9	3	8	2	3	1	66	42		18	6
SUSPICION	27	М																					
		F																					
CURFEW	28	М																					
		F																					
TOTAL BY SEX		М	2	16	16	11	11	12	14	58	50	49	23	24	35	11	1	2	335	235	5	57	38
		F	6	6	13	3	1		1	7	23	3	10	5	13	6	3	1	101	61		33	7
GRAND TOTAL			8	22	29	14	12	12	15	65	73	52	33	29	48	17	4	3	436	296	5	90	45

F			unde	er 18 Ye	ars or a	AC	SE .					RA	CE	
F	CLASSIFICATIONS OF OFFENSES	UCR	SEX	Under 10	10-12	13-14	15	16	17	тот	WHT	BLK	IND	ASN
MANSLAUGHTER BY NEGLIGENCE  01B	MURDER/NONNEG MANSLAUGHTER	01A	M											
F			F											
RAPE BY FORCE  02	MANSLAUGHTER BY NEGLIGENCE	01B	М											
F			F											
ROBBERY  03	RAPE BY FORCE	02	М											
AGGRAVATED ASSAULT  04  M  F  F  BURGLARY  05  M  F  1 1 1 2 2 2 1 1 1 1 1 2 2 2 1 1 1 1 1			F											
AGGRAVATED ASSAULT  04	ROBBERY	03	М											
BURGLARY  05  M F  06  M F 1 1 1 1 1 1 1 1 1 1 1 1 1 1 1 1 1			F											
BURGLARY  05  M  F  10  M  F  11  11  11  11  11  11  11  11	AGGRAVATED ASSAULT	04	М					1	1	2	2			
F			F											
ARSON 09 M 1 1 1 1 1 1 1 1 1 1 1 1 1 1 1 1 1 1	BURGLARY	05	М											
F			F											
MOTOR VEHICLE THEFT  07	LARCENY	06	М											
F 1 1 1 1 1 1 1 1 1 1 1 1 1 1 1 1 1 1 1			F			1				1	1			
OTHER ASSAULTS  08	MOTOR VEHICLE THEFT	07	М											
F 1 1 1 1 1 1 1 1 1 1 1 1 1 1 1 1 1 1 1			F			1				1	1			
ARSON  09  M  F  09  M  F  00  F  00  M  M  M  M  M  M  M  M  M  M  M  M	OTHER ASSAULTS	08	М						2	2	2			
FORGERY  10  M  F  F  10  M  F  F  11  M  F  12  M  F  13  M  F  14  M  F  14  M  F  15  M  F  16  M  F  17  M  M  M  M  M  M  M  M  M  M  M  M  M			F				1			1	1			
FORGERY  10  M  F  F  11  M  F  11  M  F  12  M  F  13  M  F  13  M  F  14  M  F  15  M  M  M  M  M  M  M  M  M  M  M  M  M	ARSON	09	М											
FRAUD  11			F											
FRAUD  11	FORGERY	10	М											
F			F											
EMBEZZLEMENT  12  M  F  STOLEN PROPERTY  13  M  F  VANDALISM  14  M  F  WEAPONS  15  M  F  M  F  M  M  M  M  M  M  M  M  M	FRAUD	11	М											
F			F											
STOLEN PROPERTY         13         M         Image: Month of the content of	EMBEZZLEMENT	12	М											
F			F											
VANDALISM         14         M         Image: Month of the content of the co	STOLEN PROPERTY	13	М											
F			F											
WEAPONS         15         M         Image: Market of the control of the con	VANDALISM	14	М											
PROSTITUTION 16 M STATE OF THE			F											
PROSTITUTION 16 M	WEAPONS	15	М											
			F											
F	PROSTITUTION	16	М											
			F											

CLASSIFICATIONS OF OFFENSES			unde	er 18 Ye	ars or a	ge AC	SE .					RA	CE	
17	CLASSIFICATIONS OF OFFENSES	UCR	SEX	Under	10-12			16	17	тот	WHT			ASN
DRUG/SALE/MAN	SEX OFFENSES	17	М	10										
F			F											
NARCOTICS  180a  M F  MARIJUANA  190b M F  SYNTHETIC NARC  180c M F  OTHERNON-NARC  180d M F  OTHERNON-NARC  1806 M F  OTHERNON-NARC  1806 M F  NARCOTICS  1856 M F  NARCOTICS  1857 M F  OTHERNON-NARC  1858 M F  OTHERNON-NARC  1859 M F  OTHERNON-NARC  1859 M F  OTHERNON-NARC  1859 M F  OTHERNON-NARC  1859 M F  OTHERNON-NARC  1859 M F  OTHERNON-NARC  1859 M F  OTHERNON-NARC  1859 M F  OTHERNON-NARC  1859 M F  OTHERNON-NARC  1859 M F  OTHERNON-NARC  1859 M F  OTHERNON-NARC  1859 M F  OTHERNON-NARC  1859 M F  OTHERNON-NARC  1859 M F  OTHERNON-NARC  1859 M F  OTHERNON-NARC  1859 M F  OTHERNON-NARC  1859 M F  OTHERNON-NARC  1850 M F  OTHERNON-N	DRUG/SALE/MAN	180	М											
F			F											
MARIJUANA  180b M F F SYNTHETIC NARC  180c M F OTHERNON-NARC  180d M F DRUG/POSSESSION  185 M F NARCOTICS  185e M F SYNTHETIC NARC  185f M F SYNTHETIC NARC  185g M F SYNTHETIC NARC  185h M F SYNTH	NARCOTICS	180a	М											
F			F											
SYNTHETIC NARC    1806	MARIJUANA	180b	М											
F			F											
OTHERNON-NARC  1804	SYNTHETIC NARC	180c	М											
F			F											
DRUG/POSSESSION  185  M F I I I I I I I I I I I I I I I I I	OTHER/NON-NARC	180d	М											
NARCOTICS			F											
NARCOTICS  1856	DRUG/POSSESSION	185	М											
MARIJUANA			F											
MARIJUANA  1851	NARCOTICS	185e	М											
F			F											
SYNTHETIC NARC  1859	MARIJUANA	185f	М											
F			F											
OTHER/NON-NARC  185h	SYNTHETIC NARC	185g	М											
F			F											
GAMBLING       19       M       Image: control of the	OTHER/NON-NARC	185h	М											
F			F											
BOOKMAKING  19a  M  F  NUMBERS  19b  M  F  NUMBERS  19c  M  F  NUMBERS  19c  M  N  N  N  N  N  N  N  N  N  N  N  N	GAMBLING	19	М											
F			F											
NUMBERS 19b M	BOOKMAKING	19a	М											
F			F											
OTHER GAMBLING  19c  M  F  M  D  D  D  D  D  D  D  D  D  D  D  D	NUMBERS	19b	М											
FAMILY/CHILD 20 M			F											
FAMILY/CHILD 20 M S S S S S S S S S S S S S S S S S S	OTHER GAMBLING	19c	М											
			F											
	FAMILY/CHILD	20	М											
			F											
DRIVING INFLUENCE 21 M	DRIVING INFLUENCE	21	М											
F 1 1 1 1			F						1	1	1			

					AG	ŝΕ					RA	CE	
CLASSIFICATIONS OF OFFENSES	UCR	SEX	Under 10	10-12	13-14	15	16	17	тот	WHT	BLK	IND	ASN
LIQUOR LAWS	22	М					1	2	3	3			
		F					1	1	2	2			
DRUNKENNESS	23	М											
		F											
DISORDERLY CONDUCT	24	М											
		F											
VAGRANCY	25	М											
		F											
ALL OTHER	26	М				1	2	7	10	9			1
		F			2		2	2	6	5			1
SUSPICION	27	М											
		F											
CURFEW	28	М											
		F											
RUN-AWAYS	29	М											
		F											
TOTAL BY SEX		М				1	4	12	17	16			1
		F			4	1	3	4	12	11			1
GRAND TOTAL					4	2	7	16	29	27			2

#### ARSON OFFENSES KNOWN TO LAW ENFORCEMENT

1	2	3	4	5	6	7	8
Property Classification	Offenses Reported or Known to Police (Include Unfounded and attempts)	Unfounded, i.e. False or Baseless Complaints	Number of Actual Offenses (Column 2 Minus Column 3) (Include Attempts)	Total Offenses Cleared by Arrest or Exceptional Means (Include Column 6)	Number of Clearances Involving Only Persons Under 18 Years of Age	Offenses Where Structures Uninhabited, Abandoned, or not Normally in Use	Estimated Value of Property Damage
STRUCTURAL							
A. Single Occupancy Residential: Houses, Townhouses, Duplexes, etc.	2		2			2	
B. Other Residential: Apartments, Tenements, Flats, Hotels, Motels, Inns, Dormitories, Boarding Houses, etc.							
C. Storage: Barns, Garages, Warehouses, etc.							
D. Industrial/Manufacturing:							
E. Other Commercial: Stores, Restaurants, Offices, etc.							
F. Community/Public: Churches, Jails, Schools, Colleges, Hosptials, etc.	1		1				
G. All Other Structure: Out Buildings, Monuments, Buildings Under Constructions, etc.	1		1			1	
TOTAL	4		4			3	
MOBILE							
H. Motor Vehicles: Automoblies, Trucks, Buses, Motorcycles, etc. UCR Definition	2		2	1		2	\$2,775
Other Mobile Property:     Trailers, Recreational Vehicles,     Airplanes, Boats, etc.							
TOTAL	2		2	1		2	\$2,775
OTHER							
J. TOTAL OTHER Crops, Timber, Fences, Signs, etc.							
TOTAL							
GRAND TOTAL	6		6	1		5	\$2,775

### LAW ENFORCEMENT OFFICERS KILLED OR ASSAULTED

		Ту	pe of V	Veapon	ı			Type o	of Assig	nment			
	Total		Knife or	Other	Hands, fists,	Two-	One-o veh			tive or assgn.	Otl	her	Officer
	assaults by weapon	Firearm	other cutting instru- ment	danger -ous weapon	feet, etc.	officer vehicle	Alone	Asst	Alone	Ast	Alone	Asst	assaults cleared
Type of Activity	Α	В	С	D	Е	F	G	Н	- 1	J	K	L	М
Responding to disturbance calls (family quarrels, person with firearm, etc.	2	2										2	2
2. Burglaries in progress or pursuing burglary suspects													
3. Robberies in progress or pursuing robbery suspects													
4. Attempting other arrests	2		1		1							2	2
5. Civil disorder (riot, mass disobedience, etc.)													
6. Handling, transporting, custody of prisoners	1				1							1	
7. Investigating suspicious persons or circumstances													
8. Ambush – no warning													
9. Mentally deranged													
10. Traffic pursuits and stops													
11. All other	1	1									1		
12. TOTAL (1-11)	6	3	1		2						1	5	4
13. Number with person injury	2				2								
14. Number without personal injury	4	3	1			1							
15. TIME OF ASSAULTS	12 AM	2 AM	4 AM	6 AM	8 AM	10 AM	NOON	2 PM	4 PM	6 PM	8 PM	10 PM	UNK

15. TIME OF ASSAULTS	12 AM	2 AM	4 AM	6 AM	8 AM	10 AM	NOON	2 PM	4 PM	6 PM	8 PM	10 PM	UNK
	1			2				1		1		1	

THIS PAGE INTENTIONALLY LEFT BLANK

#### OFFENSES KNOWN TO LAW ENFORCEMENT

(1)	(2)	(3)	(4)	(5)	(6)
Classification of Offense	Offenses Reported	Unfounded Offenses	Actual Offenses	Offenses Cleared	Juveniles Only
CRIMINAL HOMICIDE					
MURDER/NONNEG MANSLAUGHTER					
MANSLAUGHTER BY NEGLIGENCE					
TOTAL					
FORCIBLE RAPE					
RAPE BY FORCE	11	3	8	1	
ATTEMPTED FORCIBLE RAPE	3	1	2		
TOTAL	14	4	10	1	
ROBBERY					
FIREARM					
KNIFE/CUTTING INSTRUMENT					
OTHER DANGEROUS WEAPON					
STRONG-ARM (HANDS, FISTS)	4		4		
TOTAL	4		4		
ASSAULT					
FIREARM					
KNIFE OR CUTTING INSTRUMENT	1		1	1	
OTHER DANGEROUS WEAPON	2		2	2	
HANDS, FIST, FEET, AGGRAVATED	10		10	7	2
OTHER ASSAULTS - SIMPLE	201	7	194	124	11
TOTAL	214	7	207	134	13
BURGLARY					
FORCIBLE ENTRY	14	2	12	8	1
UNLAWFUL ENTRY - NO FORCE	12	2	10	5	2
ATTEMPTED FORCIBLE ENTRY					
TOTAL	26	4	22	13	3
LARCENY-THEFT					
THEFT (EX MOTOR VEHICLE)	52		52	5	2
TOTAL	52		52	5	2
MOTOR VEHICLE THEFT					
AUTOS	10		10	4	1
TRUCKS AND BUSES	5		5	4	1
OTHER VEHICLES	14		14	9	4
TOTAL	29		29	17	6
GRAND TOTAL	339	15	324	170	24

CLASSIFICATION OF OFFENSES	NUMBER OFFE		VALUE OF P	
MURDER/NONNEG MANSLAUGHTER				
FORCIBLE RAPE	10			
ROBBERY				
HIGHWAY (STREET, ALLEYS, ETC.)				
COMMERCIAL HOUSE				
GAS OR SERVICE STATION				
CONVENIENCE STORE				
RESIDENCE	4		\$ 3,670	
BANK				
MISCELLANEOUS				
TOTAL ROBBERY	4		\$ 3,670	
BURGLARY				
RESIDENCE (DWELLING)				
NIGHT (6PM-6AM)	3		\$ 1,720	
DAY (6AM-6PM)	1		\$ 1,000	
UNKNOWN	1		\$ 200	
NON-RESIDENCE (STORE ETC.)				
NIGHT (6PM-6AM)	15		\$ 30,336	
DAY (6AM-6PM)	1		\$ 296	
UNKNOWN	1		\$ 450	
TOTAL BURGLARY	22		\$ 34,002	
LARCENY-THEFT				
\$200 AND OVER	31		\$ 40,341	
\$50 TO \$200	12		\$ 1,644	
UNDER \$50	9		\$ 135	
TOTAL	52		\$ 42,120	
6X. NATURE OF LARCENIES UNDER ITEM 6				
POCKET-PICKING		1		\$ 4,000
PURSE-SNATCHING				
SHOPLIFTING		5		\$ 339
FROM MOTOR VEHICLE		2		\$ 208
MOTOR VEHICLE PARTS & ACCESSORIES		1		\$ 500
BICYCLES		16		\$ 3,812
FROM BUILDING(EX C&H)		11		\$ 7,311
FROM COIN-OP MACHINES				
ALL OTHER		16		\$ 25,950
TOTAL LARCENY		52		\$ 42,120
MOTOR VEHICLE THEFT	29		\$ 202,600	
STOLEN & RECOVERED LOCALLY	19		\$ 45,000	
STOLEN LOCALLY & RECOVERED OTHER				
TOTAL STOLEN OTHER & RECOVERED LOCAL	19		\$ 45,000	
STOLEN IN OTHER JURIS & RECOVERED LOCALLY				
TOTAL MOTOR VEHICLE THEFT	29		\$ 202,600	
GRAND TOTAL	117		\$ 282,392	

### PROPERTY BY TYPE AND VALUE

Type of Property	Monetary Value of Property	Stolen in Your Jurisdiction
(1)	STOLEN (2)	RECOVERED (3)
CURRENCY, NOTES, ETC.	\$ 9,612	\$ 392
JEWELRY & PRECIOUS METALS	\$ 200	
CLOTHING AND FURS	\$ 790	\$ 280
LOCALLY STOLEN MOTOR VEHICLE	\$ 202,600	\$ 158,950
OFFICE EQUIPMENT	\$ 19,557	
TV, RADIOS, CAMERAS, ETC.	\$ 13,659	\$ 10,974
FIREARMS	\$ 600	
HOUSEHOLD GOODS	\$ 1,948	
CONSUMABLE GOODS	\$ 1,819	\$ 1,155
LIVESTOCK		
MISCELLANEOUS	\$ 31,607	\$ 19,900
GRAND TOTAL	\$ 282,392	\$ 191,651

# AGE, SEX AND RACE OF PERSONS ARRESTED 18 Years of age and over

									18 Yeai	rs of age		/er									RA	CE	
CLASSIFICATIONS	UCR	SEX	18	19	20	21	22	23	24	25	30	35	40	45	50	55	60	65	тот	WHT	BLK	IND	ASN
OF OFFENSES MURDER/NONNEG	01A	М								29	34	39	44	49	54	59	64	οv					
MANSLAUGHTER	0171	 F																					
MANSLAUGHTER	01B	М																					
BY NEGLIGENCE	UIB																						
		F																					
RAPE BY FORCE	02	M																					
		F																					
ROBBERY	03	М																					
		F																					
AGGRAVATED ASSAULT	04	М								1	2		2						5	2		3	
		F																					
BURGLARY	05	М	1	2		2				1									6			6	
		F								1									1			1	
LARCENY	06	М																					
		F																					
MOTOR VEHICLE THEFT	07	М		1	1		1												3			3	
		F	1			1													2			2	
OTHER ASSAULTS	08	М		4	5	3	2	10	7	13	8	10	4	10	5	1			82			82	
		F		2	2		1			2	7	1	3	2	1				21	1		20	
ARSON	09	М												1					1			1	
		F																					
FORGERY	10	М																					
		F																					
FRAUD	11	М									1								1			1	
		F																					
EMBEZZLEMENT	12	М																					
		F																					
STOLEN PROPERTY	13	М				1													1			1	
		F																					
VANDALISM	14	М																					
		F																					
WEAPONS	15	М																					
		F																					
PROSTITUTION	16	М																					
		F																					
		L						<u> </u>		<u> </u>	L							L		<u> </u>	L		Ш

#### AGE, SEX AND RACE OF PERSONS ARRESTED 18 Years of age and over

									18 Yea	rs of age		/er									RA	CE	
						l	<u> </u>	<u> </u>						l		l							
CLASSIFICATIONS OF OFFENSES	UCR			19	20	21	22	23	24	25 29	30 34	35 39	40 44	45 49	50 54	55 59	60 64	65 OV	тот	WHT	BLK	IND	ASN
SEX OFFENSES	17	М	2		1						1				1				5			5	
		F																					
DRUG/SALE/MAN	180	М																					
		F																					
NARCOTICS	180a	М																					
		F																					
MARIJUANA	180b	М																					
		F																					
SYNTHETIC NARC	180c	М																					
		F																					
OTHER/NON- NARC	180d	М																					
NAICO		F																					
DRUG/POSSESSIO	185	М						1		1		1		1					4			4	
N		F				1									1				2			2	
NARCOTICS	185e	М																					
		F																					
MARIJUANA	185f	М						1		1		1		1					4			4	
		F				1									1				2			2	
SYNTHETIC	185g	М																					
NARC		F																					
OTHER/NON-	185h	М																					
NARC		F																					
GAMBLING	19	М																					
		F																					
BOOKMAKING	19a	М																					
		F																					
NUMBERS	19b	М																					
		F																					
OTHER	19c	М																					
GAMBLING		F																					
FAMILY/CHILD	20	М									1	1		1					3			3	
I AWILLI/ONILD	20	F						1		2	3	1	1		1				9			9	
DRIVING	21	М	4	3	2	1	1		1	7	4	1		2	1	4	1		30	1		29	
INFLUENCE	21		1	3	2	1		1								4							
		F					1	1		1	1			2	1			1	8	1		7	

### AGENCY: KOTZEBUE POLICE DEPARTMENT Calendar Year: 2010

# AGE, SEX AND RACE OF PERSONS ARRESTED 18 Years of age and over

									18 Yeai	AGE											RA	CE	
CLASSIFICATIONS	UCR	SEY	18	19	20	21	22	23	24	25	30	35	40	45	50	55	60	65	тот	WHT	BLK	IND	ASN
OF OFFENSES	JUN	JEX	10	19	20	21	22	23	Z- <del>-</del>	29 29	34	39	44	49	54	59	64	OV	101			IND	AGIN
LIQUOR LAWS	22	М	10	21	34														65			65	
		F	10	18	15														43			43	
DRUNKENNESS	23	М																					
		F									1								1			1	
DISORDERLY CONDUCT	24	М				2		3	2	6	5	3		2		1			24	1		23	
		F	1							2	2			2	1				8			8	
VAGRANCY	25	М																					
		F												2					2			2	
ALL OTHER	26	М		3	4	9	10	8	4	38	18	12	9	6	3	6	3	1	134	2		132	
		F		1	2	4	3		2	13	5	7	4	2	3	4			50			50	
SUSPICION	27	М																					
		F																					
CURFEW	28	М																					
		F																					
TOTAL BY SEX		М	14	34	47	18	14	23	14	67	40	28	15	23	10	12	4	1	364	6		358	
		F	12	21	19	6	5	2	2	21	19	9	8	10	8	4		1	147	2		145	
GRAND TOTAL			26	55	66	24	19	25	16	88	59	37	23	33	18	16	4	2	511	8		503	

F			unde	er 18 Ye	ais oi a	AC	SE .					RA	CE	
F	CLASSIFICATIONS OF OFFENSES	UCR	SEX	Under 10	10-12	13-14	15	16	17	тот	WHT	BLK	IND	ASN
MANSLAUGHTER BY NEGLIGENCE  O1B  M F F O10 O10 O10 O10 O10 O10 O10 O10 O10 O10	MURDER/NONNEG MANSLAUGHTER	01A	M											
F			F											
RAPE BY FORCE  02	MANSLAUGHTER BY NEGLIGENCE	01B	М											
F			F											
ROBBERY  03	RAPE BY FORCE	02	М											
AGGRAVATED ASSAULT  O4  M  F  F  BURGLARY  O5  M  A 1 1 1 0 6 6 6 6 6 6 6 6 6 6 6 6 6 6 6 6			F											
AGGRAVATED ASSAULT  04	ROBBERY	03	М											
BURGLARY  05			F											
BURGLARY  05	AGGRAVATED ASSAULT	04	М				2			2			2	
F			F											
ARCENY  06	BURGLARY	05	М		4	1	1			6			6	
F			F											
MOTOR VEHICLE THEFT  07	LARCENY	06	М			1				1			1	
THE ASSAULTS  OTHER ASSAULTS			F											
OTHER ASSAULTS  08	MOTOR VEHICLE THEFT	07	М		3	4	1			8			8	
F 2 1 1 4 4 4 A  ARSON  O9 M  F			F											
ARSON  09  M  F  09  M  M  M  M  M  M  M  M  M  M  M  M  M	OTHER ASSAULTS	08	М	2	4	2	2		2	12			12	
FORGERY  10  M  F  F  10  M  F  F  11  M  F  12  M  F  13  M  F  14  M  F  11  M  F  M  M  M  M  M  M  M  M  M  M  M			F		2	1			1	4			4	
FORGERY  10  M  F  F  11  M  F  11  M  F  12  M  F  13  M  F  13  M  F  14  M  F  15  M  M  M  M  M  M  M  M  M  M  M  M  M	ARSON	09	М											
FRAUD  11			F											
FRAUD  11	FORGERY	10	М											
F			F											
EMBEZZLEMENT  12  M  F  STOLEN PROPERTY  13  M  F  1 1 1 1 1  VANDALISM  14  M  F  WEAPONS  15  M  1 1 1 1 1  F  PROSTITUTION  16  M  M  M  M  M  M  M  M  M  M  M  M  M	FRAUD	11	М											
F			F											
STOLEN PROPERTY  13	EMBEZZLEMENT	12	М											
F			F											
VANDALISM         14         M         Image: Market of the content of the c	STOLEN PROPERTY	13	М											
WEAPONS         15         M         1         1         1         1           PROSTITUTION         16         M			F						1	1			1	
WEAPONS         15         M         1         1         1         1           PROSTITUTION         16         M         Image: Market of the content of the cont	VANDALISM	14	М											
PROSTITUTION 16 M			F											
PROSTITUTION 16 M	WEAPONS	15	М			1				1			1	
			F											
F	PROSTITUTION	16	М											
			F											

CLASSIFICATIONS OF OFFENSES  SEX OFFENSES  17  DRUG/SALE/MAN  180  NARCOTICS  180a  MARIJUANA  180b	SEX M	Under 10	10-12	AC						RA	CE	
SEX OFFENSES 17  DRUG/SALE/MAN 180  NARCOTICS 180a	M	Under 10	10-12									
DRUG/SALE/MAN 180  NARCOTICS 180a				13-14	15	16	17	тот	WHT	BLK	IND	ASN
NARCOTICS 180a												
NARCOTICS 180a	F											
	М											
	F											
MARIJUANA 180b	M											
MARIJUANA 180b	F											
	M											
	F											
SYNTHETIC NARC 180c	M											
	F											
OTHER/NON-NARC 180d	М											
	F											
DRUG/POSSESSION 185	M		1				1	2			2	
	F											
NARCOTICS 185e	M		1				1	2			2	
	F											
MARIJUANA 185f	М											
	F											
SYNTHETIC NARC 185g	М											
	F											
OTHER/NON-NARC 185h	М											
	F											
GAMBLING 19	М											
	F											
BOOKMAKING 19a	М											
	F											
NUMBERS 19b	М											
	F											
OTHER GAMBLING 19c	М											
	F											
FAMILY/CHILD 20	М											
	F											
DRIVING INFLUENCE 21	М											
	F											

					AG	ŝΕ					RA	CE	
CLASSIFICATIONS OF OFFENSES	UCR	SEX	Under 10	10-12	13-14	15	16	17	тот	WHT	BLK	IND	ASN
LIQUOR LAWS	22	М			2	1	3	3	9			9	
		F		1		2	6	16	25			25	
DRUNKENNESS	23	М											
		F											
DISORDERLY CONDUCT	24	М											
		F											
VAGRANCY	25	М											
		F											
ALL OTHER	26	М	1			1		2	4			4	
		F				1			1			1	
SUSPICION	27	М											
		F											
CURFEW	28	М		1	2	4	1	1	9			9	
		F				1	1		2			2	
RUN-AWAYS	29	М											
		F											
TOTAL BY SEX		М	3	13	13	12	4	9	54			54	
		F		3	1	4	7	18	33			33	
GRAND TOTAL			3	16	14	16	11	27	87			87	

### ARSON OFFENSES KNOWN TO LAW ENFORCEMENT

1	2	3	4	5	6	7	8
Property Classification	Offenses Reported or Known to Police (Include Unfounded and attempts)	Unfounded, i.e. False or Baseless Complaints	Number of Actual Offenses (Column 2 Minus Column 3) (Include Attempts)	Total Offenses Cleared by Arrest or Exceptional Means (Include Column 6)	Number of Clearances Involving Only Persons Under 18 Years of Age	Offenses Where Structures Uninhabited, Abandoned, or not Normally in Use	Estimated Value of Property Damage
STRUCTURAL							
A. Single Occupancy Residential: Houses, Townhouses, Duplexes, etc.	1		1				
B. Other Residential: Apartments, Tenements, Flats, Hotels, Motels, Inns, Dormitories, Boarding Houses, etc.	1		1	1		1	\$155
C. Storage: Barns, Garages, Warehouses, etc.	1		1				
D. Industrial/Manufacturing:							
E. Other Commercial: Stores, Restaurants, Offices, etc.							
F. Community/Public: Churches, Jails, Schools, Colleges, Hosptials, etc.							
G. All Other Structure: Out Buildings, Monuments, Buildings Under Constructions, etc.							
TOTAL	3		3	1		1	\$155
MOBILE							
H. Motor Vehicles: Automoblies, Trucks, Buses, Motorcycles, etc. UCR Definition							
I. Other Mobile Property: Trailers, Recreational Vehicles, Airplanes, Boats, etc.							
TOTAL							
OTHER							
J. TOTAL OTHER Crops, Timber, Fences, Signs, etc.							
TOTAL							
GRAND TOTAL	3		3	1		1	\$155

#### Calendar Year: 2010

#### LAW ENFORCEMENT OFFICERS KILLED OR ASSAULTED

		Ту	pe of V	Veapon	ı	Type of Assignment  One-officer Detective or							
	Total		Knife or	Other	Hands, fists,	Two-	One-o		Detection Special		Ot	her	Officer
	assaults by weapon	Firearm	other cutting instru- ment	danger -ous weapon	feet, etc.	officer vehicle	Alone	Asst	Alone	Ast	Alone	Asst	assaults cleared
Type of Activity	А	В	С	D	Е	F	G	Н	- 1	J	K	L	М
Responding to disturbance calls (family quarrels, person with firearm, etc.	5				5	2	3						5
2. Burglaries in progress or pursuing burglary suspects													
3. Robberies in progress or pursuing robbery suspects													
4. Attempting other arrests													
5. Civil disorder (riot, mass disobedience, etc.)													
6. Handling, transporting, custody of prisoners													
7. Investigating suspicious persons or circumstances													
8. Ambush – no warning													
9. Mentally deranged													
10. Traffic pursuits and stops													
11. All other													
12. TOTAL (1-11)	5				5	2	3						5
13. Number with person injury	1				1								
14. Number without personal injury	4				4								
						•							
15. TIME OF ASSAULTS	12 AM	2 AM	4 AM	6 AM	8 AM	10 AM	NOON	2 PM	4 PM	6 PM	8 PM	10 PM	UNK
										1		4	

15. TIME OF ASSAULTS	12 AM	2 AM	4 AM	6 AM	8 AM	10 AM	NOON	2 PM	4 PM	6 PM	8 PM	10 PM	UNK
										1		4	

THIS PAGE INTENTIONALLY LEFT BLANK

### OFFENSES KNOWN TO LAW ENFORCEMENT

(1)	(2)	(3)	(4)	(5)	(6)
Classification of Offense	Offenses Reported	Unfounded Offenses	Actual Offenses	Offenses Cleared	Juveniles Only
CRIMINAL HOMICIDE					
MURDER/NONNEG MANSLAUGHTER					
MANSLAUGHTER BY NEGLIGENCE					
TOTAL					
FORCIBLE RAPE					
RAPE BY FORCE	12	4	8	1	
ATTEMPTED FORCIBLE RAPE					
TOTAL	12	4	8	1	
ROBBERY					
FIREARM					
KNIFE/CUTTING INSTRUMENT					
OTHER DANGEROUS WEAPON					
STRONG-ARM (HANDS, FISTS)					
TOTAL					
ASSAULT					
FIREARM	3	1	2	2	
KNIFE OR CUTTING INSTRUMENT					
OTHER DANGEROUS WEAPON	3		3	2	
HANDS, FIST, FEET, AGGRAVATED	4		4	2	
OTHER ASSAULTS - SIMPLE	250	18	232	187	15
TOTAL	260	19	241	193	15
BURGLARY					
FORCIBLE ENTRY	7		7	3	
UNLAWFUL ENTRY - NO FORCE	6		6	2	2
ATTEMPTED FORCIBLE ENTRY	1		1	1	
TOTAL	14		14	6	2
LARCENY-THEFT					
THEFT (EX MOTOR VEHICLE)	62	7	55	13	6
TOTAL	62	7	55	13	6
MOTOR VEHICLE THEFT					
AUTOS	9	1	8	1	
TRUCKS AND BUSES	1		1		
OTHER VEHICLES	1		1		
TOTAL	11	1	10	1	
GRAND TOTAL	359	31	328	214	23

### PROPERTY STOLEN BY CLASSIFICATION

CLASSIFICATION OF OFFENSES	NUMBER OFFE		VALUE OF F	
MURDER/NONNEG MANSLAUGHTER				
FORCIBLE RAPE	8			
ROBBERY				
HIGHWAY (STREET, ALLEYS, ETC.)				
COMMERCIAL HOUSE				
GAS OR SERVICE STATION				
CONVENIENCE STORE				
RESIDENCE				
BANK				
MISCELLANEOUS				
TOTAL ROBBERY				
BURGLARY				
RESIDENCE (DWELLING)				
NIGHT (6PM-6AM)	3			
DAY (6AM-6PM)	7		\$ 10	
UNKNOWN				
NON-RESIDENCE (STORE ETC.)				
NIGHT (6PM-6AM)	3		\$ 1,800	
DAY (6AM-6PM)				
UNKNOWN	1			
TOTAL BURGLARY	14		\$ 1,810	
LARCENY-THEFT				
\$200 AND OVER	4		\$ 2,142	
\$50 TO \$200	4		\$ 380	
UNDER \$50	47		\$ 39	
TOTAL	55		\$ 2,561	
6X. NATURE OF LARCENIES UNDER ITEM 6				
POCKET-PICKING		1		\$ 492
PURSE-SNATCHING				
SHOPLIFTING		11		\$9
FROM MOTOR VEHICLE		6		\$ 1,280
MOTOR VEHICLE PARTS & ACCESSORIES		1		
BICYCLES		2		
FROM BUILDING(EX C&H)		6		
FROM COIN-OP MACHINES				
ALL OTHER		28		\$ 780
TOTAL LARCENY		55		\$ 2,561
MOTOR VEHICLE THEFT	10		\$ 5,000	
STOLEN & RECOVERED LOCALLY	8			
STOLEN LOCALLY & RECOVERED OTHER	1			
TOTAL STOLEN OTHER & RECOVERED LOCAL	9			
STOLEN IN OTHER JURIS & RECOVERED LOCALLY				
TOTAL MOTOR VEHICLE THEFT	10		\$ 5,000	
GRAND TOTAL	87		\$ 9,371	

### PROPERTY BY TYPE AND VALUE

Type of Property	Monetary Value of Property	Stolen in Your Jurisdiction
(1)	STOLEN (2)	RECOVERED (3)
CURRENCY, NOTES, ETC.	\$ 10	
JEWELRY & PRECIOUS METALS		
CLOTHING AND FURS	\$ 450	\$ 450
LOCALLY STOLEN MOTOR VEHICLE	\$ 5,000	\$ 5,000
OFFICE EQUIPMENT		
TV, RADIOS, CAMERAS, ETC.	\$ 2,317	
FIREARMS		
HOUSEHOLD GOODS		
CONSUMABLE GOODS	\$ 9	\$ 9
LIVESTOCK		
MISCELLANEOUS	\$ 1,585	\$ 20
GRAND TOTAL	\$ 9,371	\$ 5,479

### AGE, SEX AND RACE OF PERSONS ARRESTED 18 Years of age and over

MANSALAGHTER  OTHER  OT										18 Year	AGE											RA	CE	
MAINSLAUCHTER  ONE  M. W.	CLASSIFICATIONS	UCR	SEX	18	19	20	21	22	23	24										тот	WHT	BLK	IND	ASN
MANSALACHIEN  F	MURDER/NONNEG	01A	M								23	34	33		73	34	33	07	OV					
FY NEGLIGENCE  F	INDITION TO CONTINUE		F																					
RAPE BY FORCE    O	MANSLAUGHTER BY NEGLIGENCE	01B	М																					
ROBBERY  OB  F  OB  N  F  OB  N  OB  OB			F																					
ROBERY  O3 M  F  O4 M  O5 M  O5 M  O6 M  O7 M  O	RAPE BY FORCE	02	М								1									1			1	
AGGRAVATED ASSAULT  F  AGGRAVATED ASSAULT  F  ASSAULT  ASSAULT  F  ASSAULT  ASSAULT  ASSAULT  ASSAULT  ASSAULT  BURGLARY  BURGLARY  ASSAULT  ASSAULT  ASSAULT  BURGLARY  BURGLARY  BURGLARY  ASSAULT  ASSAULT  ASSAULT  ASSAULT  BURGLARY  B			F																					
ASGRAVATED ASSAULT  OF F 2 2 2 2 1 1 1 2 2 2 1 1 1 2 3 2 3 1 1 1 3 1 2 2 4 1 1 1 1 1 3 1 2 3 4 1 1 1 1 1 1 1 1 1 1 1 1 1 1 1 1 1 1	ROBBERY	03	М																					
ASSAULT    F			F																					
BURGLARY  OF M 1 2	AGGRAVATED ASSAULT	04	М	1	2	2		1	1		7	3	2			1		1		21	4		17	
EARCENY  OF M  F  OF M  F  OF M  OF			F		2		2	2		1	1	1	3		2	1				15			15	
ARCENY    06	BURGLARY	05	М	1	2			1	1											5			5	
MOTOR VEHICLE THEFT  OF M																								
MOTOR VEHICLE THEFT    OTHER ASSAULTS   OR	LARCENY	06									1			2	2		1							
THEFT  F												2				1								
OTHER ASSAULTS  08	MOTOR VEHICLE THEFT	07									1													
F 2 2 3 4 3 3 5 17 8 1 5 5 1 1 5 69 4 52 3  ARSON  OB M  F U U U U U U U U U U U U U U U U U U																								
ARSON 09 M	OTHER ASSAULTS	08														8		2	1					_
FORGERY  10 M	12001			2	2	3	4	3	3	5	17	8	1	5	5		1			59	4		52	3
FORGERY 10 M F	ARSON	09																						
FRAUD  11 M  F  F  12 M  F  T  T  T  T  T  T  T  T  T  T  T  T	EODGEDV	10																						
FRAUD  11	ITORGERT	10																						
F	FRAUD	11																						
EMBEZZLEMENT 12 M																								
STOLEN PROPERTY    13   M	EMBEZZLEMENT	12																						
PROPERTY    F			F																					
F	STOLEN	13	М																					
F	PROPERTY		F																					
WEAPONS         15         M         Image: Market of the content of the con	VANDALISM	14	М								1	1		2						4			4	
F         1         1         1         1           PROSTITUTION         16         M         <			F									2								2			2	
PROSTITUTION 16 M	WEAPONS	15	М																					
			F										1							1			1	
	PROSTITUTION	16	М																					
			F																					

#### AGE, SEX AND RACE OF PERSONS ARRESTED 18 Years of age and over

									18 Yeaı		e and ov	/er									- DA	<b>^</b>	
										AGE											RA		
CLASSIFICATIONS OF OFFENSES	UCR	SEX	18	19	20	21	22	23	24	25 29	30 34	35 39	40 44	45 49	50 54	55 59	60 64	65 OV	тот	WHT	BLK	IND	ASN
SEX OFFENSES	17	М																					
		F																					
DRUG/SALE/MAN	180	М																					
		F		1															1	1			
NARCOTICS	180a	М																					
		F																					
MARIJUANA	180b	М																					
		F																					
SYNTHETIC NARC	180c	М																					
		F																					
OTHER/NON- NARC	180d	М																					
NAICO		F		1															1	1			
DRUG/POSSESSIO	185	М	1	1	1		1	1		2				1	2	1			11	4		7	
N 		F		1										1					2			2	
NARCOTICS	185e	М																					
		F																					
MARIJUANA	185f	М	1	1	1		1	1		2				1	2	1			11	4		7	
		F		1										1					2			2	
SYNTHETIC	185g	М																					
NARC		F																					
OTHER/NON-	185h																						
NARC		F																					
GAMBLING	19	M																					
CAMBENTO		F																					
BOOKMAKING	19a	M																					
DOUGHAN HAIRO	'3"	F																					
NUMBERS	19b	М																					
INDIVIDENCE	130	F																					
OTHER	19c	М																					
GAMBLING	190																						
		F																					
FAMILY/CHILD	20	М		1															1			1	
		F							1										1			1	
DRIVING INFLUENCE	21	М								2	1	2	1	2	1	2			11	2		9	
		F			2					3		1	1						7			7	

### AGENCY: NOME POLICE DEPARTMENT Calendar Year: 2010

### AGE, SEX AND RACE OF PERSONS ARRESTED

									18 Yeai	s of age	e and ov	/er											
										AGE											RA	CE	
CLASSIFICATIONS OF OFFENSES	UCR	SEX	18	19	20	21	22	23	24	25 29	30 34	35 39	40 44	45 49	50 54	55 59	60 64	65 OV	тот	WHT	BLK	IND	ASN
LIQUOR LAWS	22	М	1	1	5	2		1		4	2	3	3	2	5				29	1		28	
		F		6	3			1		2	2				1				15			14	1
DRUNKENNESS	23	М	2	1		1		1	1	3	1	2	5	1		1			19			19	
		F					1		3	4	3		1	2		1			15			15	
DISORDERLY CONDUCT	24	М				2	3			2	5	1	3	2	2	3			23	3		19	1
		F		1	1	1	3	1	2	3	5	1	4	1	4				27			26	1
VAGRANCY	25	М														1			1	1			
		F												1					1			1	
ALL OTHER	26	М		2	1	3	4	1	4	9	5	6	7	7	6	1		1	57	5		52	
		F	1	2			2	1	3	17	4	1	6	1					38			38	
SUSPICION	27	М																					
		F																					
CURFEW	28	М																					
		F																					
TOTAL BY SEX		М	8	16	10	11	20	7	8	47	37	31	33	30	25	11	3	2	299	24		274	1
		F	3	16	9	7	11	6	15	47	27	8	17	13	7	2			188	5		178	5
GRAND TOTAL			11	32	19	18	31	13	23	94	64	39	50	43	32	13	3	2	487	29		452	6

		AGE  R SEX Under 10-12 13-14 15 16									RA	CE	
CLASSIFICATIONS OF OFFENSES	UCR	SEX	Under 10	10-12	13-14	15	16	17	тот	WHT	BLK	IND	ASN
MURDER/NONNEG MANSLAUGHTER	01A	M											
		F											
MANSLAUGHTER BY NEGLIGENCE	01B	M											
		F											
RAPE BY FORCE	02	М	1						1	1			
		F			1				1			1	
ROBBERY	03	М											
		F											
AGGRAVATED ASSAULT	04	M											
		F	3	1					4	1		3	
BURGLARY	05	М			1				1			1	
		F					1		1	1			
LARCENY	06	М	1		1				2			2	
		F		1					1			1	
MOTOR VEHICLE THEFT	07	М											
		F											
OTHER ASSAULTS	08	M	5	3	1	2	1		12			12	
		F	7	2	2	2	3	1	17	1	1	15	
ARSON	09	M											
		F											
FORGERY	10	M											
		F											
FRAUD	11	M											
		F											
EMBEZZLEMENT	12	М											
		F											
STOLEN PROPERTY	13	М											
		F											
VANDALISM	14	М	1		1				2	1		1	
		F											
WEAPONS	15	М											
		F											
PROSTITUTION	16	M											
		F											

CLASSIFICATIONS OF OFFENSES			1											
SEX OFFENSES 17 M 1 1 1 1 1 1 1 1 1 1 1 1 1 1 1 1 1						AC	3E					RA	CE	
F   1   3   4   4   4   4   1   4   1   1   1   1	CLASSIFICATIONS OF OFFENSES	UCR	SEX	Under 10	10-12	13-14	15	16	17	тот	WHT	BLK	IND	ASN
DRUG/SALE/MAN  180	SEX OFFENSES	17		1						1			1	
NARCOTICS				1	3					4			4	
NARCOTICS  1808  M F N M N N N N N N N N N N N N N N N	DRUG/SALE/MAN	180												
F			F											
MARIJUANA  180b	NARCOTICS	180a												
F														
SYNTHETIC NARC  180c  M F	MARIJUANA	180b												
F			F											
OTHERNON-NARC  180   M	SYNTHETIC NARC	180c												
F			F											
DRUG/POSSESSION  185	OTHER/NON-NARC	180d	М											
NARCOTICS  1856  M  F  M  F  M  M  M  M  M  M  M  M  M			F											
NARCOTICS  1856  M  F  M  MARIJUANA  1857  F  M  F  M  F  M  M  F  M  M  M  M  M	DRUG/POSSESSION	185	М											
MARIJUANA   185f   M   M   M   M   M   M   M   M   M			F											
MARIJUANA  185f	NARCOTICS	185e												
F			F											
SYNTHETIC NARC  1859	MARIJUANA	185f	М											
F   N   N   N   N   N   N   N   N   N			F											
OTHER/NON-NARC  185h	SYNTHETIC NARC	185g	М											
F			F											
GAMBLING       19       M       Image: Control of the control of the	OTHER/NON-NARC	185h	М											
F			F											
BOOKMAKING  19a  M  F  0  0  0  0  0  0  0  0  0  0  0  0	GAMBLING	19	М											
NUMBERS  19b  M  F  NOTHER GAMBLING  19c  M  F  NOTHER GAMBLING  19c  M		F												
NUMBERS 19b M	BOOKMAKING	19a	М											
OTHER GAMBLING         19c         M         Image: Minimum of the control o			F											
OTHER GAMBLING 19c M	NUMBERS	19b												
F I I I I I I I I I I I I I I I I I I I			F											
	OTHER GAMBLING	19c	М											
FAMILY/CHILD 20 M 2 1 3 3			F											
	FAMILY/CHILD	20	М	2	1					3			3	
F 2 1 3 3			F	2	1					3			3	
DRIVING INFLUENCE 21 M S S S S S S S S S S S S S S S S S S	DRIVING INFLUENCE	21	М											
F			F											

					AC	SE .					RA	CE	
CLASSIFICATIONS OF OFFENSES	UCR	SEX	Under 10	10-12	13-14	15	16	17	тот	WHT	BLK	IND	ASN
LIQUOR LAWS	22	М											
		F											
DRUNKENNESS	23	М											
		F											
DISORDERLY CONDUCT	24	М											
		F											
VAGRANCY	25	М											
		F											
ALL OTHER	26	М	5	1					6			6	
		F	3			1	1		5			5	
SUSPICION	27	М											
		F											
CURFEW	28	М											
		F											
RUN-AWAYS	29	М											
		F											
TOTAL BY SEX		М	16	5	4	2	1		28	2		26	
		F	16	8	3	3	5	1	36	3	1	32	
GRAND TOTAL			32	13	7	5	6	1	64	5	1	58	

### ARSON OFFENSES KNOWN TO LAW ENFORCEMENT

1	2	3	4	5	6	7	8
Property Classification	Offenses Reported or Known to Police (Include Unfounded and attempts)	Unfounded, i.e. False or Baseless Complaints	Number of Actual Offenses (Column 2 Minus Column 3) (Include Attempts)	Total Offenses Cleared by Arrest or Exceptional Means (Include Column 6)	Number of Clearances Involving Only Persons Under 18 Years of Age	Offenses Where Structures Uninhabited, Abandoned, or not Normally in Use	Estimated Value of Property Damage
STRUCTURAL							
A. Single Occupancy Residential: Houses, Townhouses, Duplexes, etc.	1		1				\$10,000
B. Other Residential: Apartments, Tenements, Flats, Hotels, Motels, Inns, Dormitories, Boarding Houses, etc.							
C. Storage: Barns, Garages, Warehouses, etc.							
D. Industrial/Manufacturing:							
E. Other Commercial: Stores, Restaurants, Offices, etc.	1		1				\$3,000
F. Community/Public: Churches, Jails, Schools, Colleges, Hosptials, etc.							
G. All Other Structure: Out Buildings, Monuments, Buildings Under Constructions, etc.							
TOTAL	2		2				\$13,000
MOBILE							
H. Motor Vehicles: Automoblies, Trucks, Buses, Motorcycles, etc. UCR Definition							
I. Other Mobile Property: Trailers, Recreational Vehicles, Airplanes, Boats, etc.							
TOTAL							
OTHER							
J. TOTAL OTHER Crops, Timber, Fences, Signs, etc.							
TOTAL							
GRAND TOTAL	2		2				\$13,000

### LAW ENFORCEMENT OFFICERS KILLED OR ASSAULTED

		Ту	pe of W	/eapon		Type of Assignment							
	Total		Knife or	Other	Hands, fists,	Two-	One-o veh		Detection Special	tive or assgn.	Oti	her	Officer
	assaults by weapon	Firearm	other cutting instru- ment	danger -ous weapon	feet, etc.	officer vehicle	Alone	Asst	Alone	Ast	Alone	Asst	assaults cleared
Type of Activity	А	В	С	D	Е	F	G	Н	- 1	J	K	L	М
Responding to disturbance calls (family quarrels, person with firearm, etc.													
2. Burglaries in progress or pursuing burglary suspects													
3. Robberies in progress or pursuing robbery suspects													
4. Attempting other arrests													
5. Civil disorder (riot, mass disobedience, etc.)													
6. Handling, transporting, custody of prisoners													
7. Investigating suspicious persons or circumstances													
8. Ambush – no warning													
9. Mentally deranged													
10. Traffic pursuits and stops													
11. All other													
12. TOTAL (1-11)													
13. Number with person injury													
14. Number without personal injury													
		-	•			•							
15. TIME OF ASSAULTS	12 AM	2 AM	4 AM	6 AM	8 AM	10 AM	NOON	2 PM	4 PM	6 PM	8 PM	10 PM	UNK

THIS PAGE INTENTIONALLY LEFT BLANK

#### OFFENSES KNOWN TO LAW ENFORCEMENT

(1)	(2)	(3)	(4)	(5)	(6)
Classification of Offense	Offenses Reported	Unfounded Offenses	Actual Offenses	Offenses Cleared	Juveniles Only
CRIMINAL HOMICIDE					
MURDER/NONNEG MANSLAUGHTER					
MANSLAUGHTER BY NEGLIGENCE					
TOTAL					
FORCIBLE RAPE					
RAPE BY FORCE	1		1		
ATTEMPTED FORCIBLE RAPE	1		1		
TOTAL	2		2		
ROBBERY					
FIREARM	1		1		
KNIFE/CUTTING INSTRUMENT					
OTHER DANGEROUS WEAPON					
STRONG-ARM (HANDS, FISTS)					
TOTAL	1		1		
ASSAULT					
FIREARM					
KNIFE OR CUTTING INSTRUMENT	2		2	2	
OTHER DANGEROUS WEAPON	4	1	3	1	
HANDS, FIST, FEET, AGGRAVATED	2		2	2	1
OTHER ASSAULTS - SIMPLE	64	14	50	27	
TOTAL	72	15	57	32	1
BURGLARY					
FORCIBLE ENTRY	8	3	5	1	
UNLAWFUL ENTRY - NO FORCE	8	1	7	2	1
ATTEMPTED FORCIBLE ENTRY					
TOTAL	16	4	12	3	1
LARCENY-THEFT					
THEFT (EX MOTOR VEHICLE)	82	4	78	21	8
TOTAL	82	4	78	21	8
MOTOR VEHICLE THEFT					
AUTOS	4	1	3	1	1
TRUCKS AND BUSES	4		4		
OTHER VEHICLES					
TOTAL	8	1	7	1	1
GRAND TOTAL	181	24	157	57	11

CLASSIFICATION OF OFFENSES	NUMBER OFFE		VALUE OF F	
MURDER/NONNEG MANSLAUGHTER				
FORCIBLE RAPE	2			
ROBBERY				
HIGHWAY (STREET, ALLEYS, ETC.)				
COMMERCIAL HOUSE				
GAS OR SERVICE STATION				
CONVENIENCE STORE				
RESIDENCE				
BANK				
MISCELLANEOUS	1		\$ 1,040	
TOTAL ROBBERY	1		\$ 1,040	
BURGLARY				
RESIDENCE (DWELLING)				
NIGHT (6PM-6AM)	2		\$ 9,721	
DAY (6AM-6PM)	4		\$ 400	
UNKNOWN	3		\$ 2,380	
NON-RESIDENCE (STORE ETC.)				
NIGHT (6PM-6AM)	1		\$ 1,370	
DAY (6AM-6PM)	1			
UNKNOWN	1		\$ 899	
TOTAL BURGLARY	12		\$ 14,770	
LARCENY-THEFT				
\$200 AND OVER	22		\$ 17,677	
\$50 TO \$200	9		\$ 970	
UNDER \$50	47		\$ 382	
TOTAL	78		\$ 19,029	
6X. NATURE OF LARCENIES UNDER ITEM 6				
POCKET-PICKING				
PURSE-SNATCHING				
SHOPLIFTING		24		\$ 746
FROM MOTOR VEHICLE		8		\$ 3,052
MOTOR VEHICLE PARTS & ACCESSORIES				
BICYCLES		1		\$ 100
FROM BUILDING(EX C&H)		27		\$ 12,337
FROM COIN-OP MACHINES				
ALL OTHER		18		\$ 2,794
TOTAL LARCENY		78		\$ 19,029
MOTOR VEHICLE THEFT	7		\$ 39,100	
STOLEN & RECOVERED LOCALLY	3			
STOLEN LOCALLY & RECOVERED OTHER				
TOTAL STOLEN OTHER & RECOVERED LOCAL	3			
STOLEN IN OTHER JURIS & RECOVERED LOCALLY				
TOTAL MOTOR VEHICLE THEFT	7		\$ 39,100	
GRAND TOTAL	100		\$ 73,939	

#### PROPERTY BY TYPE AND VALUE

Type of Property	Monetary Value of Property	Stolen in Your Jurisdiction
(1)	STOLEN (2)	RECOVERED (3)
CURRENCY, NOTES, ETC.	\$ 1,860	
JEWELRY & PRECIOUS METALS	\$ 10,318	
CLOTHING AND FURS	\$ 10,245	\$ 5,000
LOCALLY STOLEN MOTOR VEHICLE	\$ 30,909	\$ 11,000
OFFICE EQUIPMENT		
TV, RADIOS, CAMERAS, ETC.	\$ 949	
FIREARMS	\$ 3,100	
HOUSEHOLD GOODS	\$ 1,111	
CONSUMABLE GOODS	\$ 2,499	\$ 75
LIVESTOCK		
MISCELLANEOUS	\$ 12,948	\$ 671
GRAND TOTAL	\$ 73,939	\$ 16,746

									18 Yeai	s of age	e and ov	/er									RA	CE	
CLASSIFICATIONS OF OFFENSES	UCR	SEX	18	19	20	21	22	23	24	25 29	30 34	35 39	40 44	45 49	50 54	55 59	60 64	65 OV	тот	WHT	BLK	IND	ASN
MURDER/NONNEG MANSLAUGHTER	01A	М																					
		F																					
MANSLAUGHTER BY NEGLIGENCE	01B	М																					
		F																					
RAPE BY FORCE	02	М																					
		F																					
ROBBERY	03	М																					
		F																					
AGGRAVATED ASSAULT	04	М			1						1			1					3	2	1		
		F																					
BURGLARY	05	М								1									1			1	
		F																					
LARCENY	06	M	1	2		1				1			1	1	1				8	6	1	1	
MOTOR VEHICLE	07	F M	3		1		1	1			2		1						9	6		3	
THEFT	07																						
OTHER ASSAULTS	00	F	4	4		4	4	1		4		4	0	-					47	0	0	-	
OTHER ASSAULTS	08	M F	1	1		1	1	1	1	1		1	2	5					17 5	3	3	5 2	
ARSON	09	M					'		'	'		'		'					3	3			
		F																					
FORGERY	10	М			1														1	1			
		F																					
FRAUD	11	М																					
		F																					
EMBEZZLEMENT	12	М																					
		F																					
STOLEN PROPERTY	13	М																					
		F																					
VANDALISM	14	М			1														1	1			
		F									1								1	1			
WEAPONS	15	М	1		1			2	1	1	2	1				1			10	9	1		
		F																					
PROSTITUTION	16	М																					
		F																					

									18 Yea		and ov	/er							i		- DA	<u> </u>	
										AGE											RA		
CLASSIFICATIONS OF OFFENSES			18	19	20	21	22	23	24	25 29	30 34	35 39	40 44	45 49	50 54	55 59	60 64	65 OV	тот	WHT	BLK	IND	ASN
SEX OFFENSES	17	M																					
		F																					
DRUG/SALE/MAN	180	M																					
		F																					
NARCOTICS	180a	М																					
		F																					
MARIJUANA	180b	М																					
		F																					
SYNTHETIC NARC	180c																						
		F																					
OTHER/NON- NARC	180d																						
		F																					
DRUG/POSSESSIO N	185	М	4	3	1	6	2	1	4	5	7	1	2	1	2	1			40	31	7	2	
		F		1		2			1	1	2		1						8	8			
NARCOTICS	185e	М					2			1	2				1	1			7	6		1	
		F				1													1	1			
MARIJUANA	185f		4	3	1	6		1	4	4	5	1	2	1	1				33	25	7	1	
		F		1		1			1	1	2		1						7	7			
SYNTHETIC NARC	185g	М																					
		F																					
OTHER/NON- NARC	185h	М																					
		F																					
GAMBLING	19	М																					
		F																					
BOOKMAKING	19a	М																					
		F																					
NUMBERS	19b	М																					
		F																					
OTHER GAMBLING	19c	М																					
		F																					
FAMILY/CHILD	20	М																					
		F																					
DRIVING	21	М		2	3	4	2	6	4	7	13	7	2	5	6	4	1	1	67	58	3	5	1
INFLUENCE																							

									10 Teal		e and ov	/EI											
										AGE											RA	CE	
CLASSIFICATIONS OF OFFENSES	UCR	SEX	18	19	20	21	22	23	24	25 29	30 34	35 39	40 44	45 49	50 54	55 59	60 64	65 OV	тот	WHT	BLK	IND	ASN
LIQUOR LAWS	22	М																					
		F																					
DRUNKENNESS	23	М			2														2		2		
		F																					
DISORDERLY CONDUCT	24	М					1	1											2	2			
		F																					
VAGRANCY	25	М																					
		F																					
ALL OTHER	26	М	5	8	10	3	4	5	5	13	8	6	3	11	4	2	1	1	89	78	2	9	
		F	3	4		2		1	3	7	5	4	1	2			1		33	25	4	3	1
SUSPICION	27	М																					
		F																					
CURFEW	28	М																					
		F																					
TOTAL BY SEX		М	12	16	20	15	10	16	14	32	31	16	10	24	13	8	2	2	241	197	20	23	1
		F	6	6	4	5	2	4	7	17	14	7	9	4		1	3		89	72	5	10	2
GRAND TOTAL			18	22	24	20	12	20	21	49	45	23	19	28	13	9	5	2	330	269	25	33	3

F			unde	10 10	ars or a	AC	SE .					RA	CE	
F	CLASSIFICATIONS OF OFFENSES	UCR	SEX	Under 10	10-12	13-14	15	16	17	тот	WHT	BLK	IND	ASN
MANSLAUGHTER BY NEGLIGENCE  O1B  M  F  O2  M  F  O3  M  F  O4  M  F  O5  M  O5  M  O5  M  O5  M  O6  F  O7  M  O7  O7	MURDER/NONNEG MANSLAUGHTER	01A	М											
F			F											
RAPE BY FORCE  02	MANSLAUGHTER BY NEGLIGENCE	01B	М											
F			F											
ROBBERY  03	RAPE BY FORCE	02	М											
AGGRAVATED ASSAULT  04  M F F BURGLARY  05  M 1 1 1 1 1 1 1 1 1 1 1 1 1 1 1 1 1 1			F											
AGGRAVATED ASSAULT  04	ROBBERY	03	М											
BURGLARY  05			F											
BURGLARY  05	AGGRAVATED ASSAULT	04	М											
F			F											
ARSON 09 M 2 2 2 1 1 1 1 1 1 1 1 1 1 1 1 1 1 1 1	BURGLARY	05	М			1				1	1			
F 1 1 2 3 2 1 1			F											
MOTOR VEHICLE THEFT  07	LARCENY	06	М				2	2	2	6	4	1	1	
THE ASSAULTS  OTHER ASSAULTS			F			1			2	3	2	1		
OTHER ASSAULTS  08	MOTOR VEHICLE THEFT	07	М											
F			F											
ARSON  09  M  F  09  M  M  F  09  M  M  M  M  M  M  M  M  M  M  M  M  M	OTHER ASSAULTS	08	М						2	2	1	1		
FORGERY  10 M  F  F  10 M  F  F  11 M  F  12 M  F  STOLEN PROPERTY  13 M  F  VANDALISM  14 M  1 1 1 1  M  F  PROSTITUTION  16 M  M  I  I  I  I  I  I  I  I  I  I  I  I			F											
FORGERY  10  M  F  F  11  M  F  11  M  F  12  M  F  13  M  F  13  M  F  14  M  11  11  11  11  11  11  11  11	ARSON	09	М											
FRAUD  11			F											
FRAUD  11	FORGERY	10	М											
F			F											
EMBEZZLEMENT  12  M  F  STOLEN PROPERTY  13  M  F  VANDALISM  14  M  T  T  T  T  T  T  T  T  T  T  T  T	FRAUD	11	М											
F			F											
STOLEN PROPERTY         13         M         Image: Month of the content of	EMBEZZLEMENT	12	М											
F			F											
VANDALISM         14         M         1	STOLEN PROPERTY	13	М											
F			F											
WEAPONS         15         M         Image: Market of the control of the con	VANDALISM	14	М				1			1	1			
PROSTITUTION 16 M			F											
PROSTITUTION 16 M	WEAPONS	15	М											
			F											
F	PROSTITUTION	16	М											
			F											

F			unde	er 18 Ye	ears of a									
SEX OFFENSES  17						AC	3E					RA	CE	
F	CLASSIFICATIONS OF OFFENSES	UCR	SEX	Under 10	10-12	13-14	15	16	17	тот	WHT	BLK	IND	ASN
The composition of the composi	SEX OFFENSES	17												
NARCOTICS  180a M F F SYNTHETIC NARC  180c M F SYNTHETIC NARC  180c M F STATE														
NARCOTICS    180a   M	DRUG/SALE/MAN	180												
F														
MARJUANA  180b    M	NARCOTICS	180a												
F	MARIJUMANA	100												
SYNTHETIC NARC  1806	MARIJUANA	180b												
F														
OTHERNON-NARC  180d M F F 10 1 1 4 4 4 13 111 2 1 1 1 1 1 1 1 1 1 1 1 1 1 1 1	SYNTHETIC NARC	180c												
PRUGPOSSESSION  185     M			F											
DRUG/POSSESSION  185	OTHER/NON-NARC	180d												
F														
NARCOTICS  1856	DRUG/POSSESSION	185				1	4		4				2	
F								1						
MARIJUANA  185f M	NARCOTICS	185e				1			1	2	1		1	
F 1 1 1 1 1 1			Ŀ											
SYNTHETIC NARC  1859	MARIJUANA	185f					4	4	3	11	10		1	
F			F					1		1	1			
OTHER/NON-NARC  185h	SYNTHETIC NARC	185g	М											
F			F											
19   M	OTHER/NON-NARC	185h	М											
F			F											
BOOKMAKING	GAMBLING	19												
F			F											
NUMBERS         19b         M         Image: square squar	BOOKMAKING	19a	М											
F			F											
OTHER GAMBLING  19c  M  F  F  DRIVING INFLUENCE  19c  M  F  11  11  11  11  11  11  11  11	NUMBERS	19b	М											
FAMILY/CHILD 20 M F DRIVING INFLUENCE 21 M 1 1 1 1			F											
FAMILY/CHILD 20 M F DRIVING INFLUENCE 21 M 1 1 1 1	OTHER GAMBLING	19c												
F         1         1         1         1           DRIVING INFLUENCE         21         M         1         1         1         1			F											
DRIVING INFLUENCE 21 M 1 1 1	FAMILY/CHILD	20	М											
			F											
F	DRIVING INFLUENCE	21	М						1	1	1			
			F											

		unac	AGE								RA	CE	
CLASSIFICATIONS OF OFFENSES	UCR	SEX	Under 10	10-12	13-14	15	16	17	тот	WHT	BLK	IND	ASN
LIQUOR LAWS	22	М											
		F											
DRUNKENNESS	23	М											
		F											
DISORDERLY CONDUCT	24	М											
		F											
VAGRANCY	25	М											
		F											
ALL OTHER	26	М				1	2	5	8	7		1	
		F						4	4	4			
SUSPICION	27	М											
		F											
CURFEW	28	М											
		F											
RUN-AWAYS	29	М											
		F											
TOTAL BY SEX		М			2	8	8	14	32	26	2	4	
		F			1		1	6	8	7	1		
GRAND TOTAL					3	8	9	20	40	33	3	4	

### ARSON OFFENSES KNOWN TO LAW ENFORCEMENT

1	2	3	4	5	6	7	8
Property Classification	Offenses Reported or Known to Police (Include Unfounded and attempts)	Unfounded, i.e. False or Baseless Complaints	Number of Actual Offenses (Column 2 Minus Column 3) (Include Attempts)	Total Offenses Cleared by Arrest or Exceptional Means (Include Column 6)	Number of Clearances Involving Only Persons Under 18 Years of Age	Offenses Where Structures Uninhabited, Abandoned, or not Normally in Use	Estimated Value of Property Damage
STRUCTURAL							
A. Single Occupancy Residential: Houses, Townhouses, Duplexes, etc.							
B. Other Residential: Apartments, Tenements, Flats, Hotels, Motels, Inns, Dormitories, Boarding Houses, etc.							
C. Storage: Barns, Garages, Warehouses, etc.							
D. Industrial/Manufacturing:							
E. Other Commercial:     Stores, Restaurants, Offices, etc.							
F. Community/Public: Churches, Jails, Schools, Colleges, Hosptials, etc.							
G. All Other Structure: Out Buildings, Monuments, Buildings Under Constructions, etc.							
TOTAL							
MOBILE							
H. Motor Vehicles: Automoblies, Trucks, Buses, Motorcycles, etc. UCR Definition							
I. Other Mobile Property: Trailers, Recreational Vehicles, Airplanes, Boats, etc.							
TOTAL							
OTHER							
J. TOTAL OTHER Crops, Timber, Fences, Signs, etc.	1		1			1	
TOTAL	1		1			1	
GRAND TOTAL	1		1			1	

#### LAW ENFORCEMENT OFFICERS KILLED OR ASSAULTED

		Ту	pe of V	Veapon	ı	Type of Assignment							
	Total		Knife or	Other	Hands, fists,	Two-	One-o		Detection Special		Otl	her	Officer
	assaults by weapon	Firearm	other cutting instru- ment	danger -ous weapon	feet, etc.	officer vehicle	Alone	Asst	Alone	Ast	Alone	Asst	assaults cleared
Type of Activity	А	В	С	D	Е	F	G	Н		J	K	L	М
Responding to disturbance calls (family quarrels, person with firearm, etc.													
2. Burglaries in progress or pursuing burglary suspects													
3. Robberies in progress or pursuing robbery suspects													
4. Attempting other arrests													
5. Civil disorder (riot, mass disobedience, etc.)													
6. Handling, transporting, custody of prisoners													
7. Investigating suspicious persons or circumstances													
8. Ambush – no warning													
9. Mentally deranged													
10. Traffic pursuits and stops													
11. All other													
12. TOTAL (1-11)													
13. Number with person injury													
14. Number without personal injury													
			•			•							
15. TIME OF ASSAULTS	12 AM	2 AM	4 AM	6 AM	8 AM	10 AM	NOON	2 PM	4 PM	6 PM	8 PM	10 PM	UNK

THIS PAGE INTENTIONALLY LEFT BLANK

#### OFFENSES KNOWN TO LAW ENFORCEMENT

(1)	(2)	(3)	(4)	(5)	(6)
Classification of Offense	Offenses Reported	Unfounded Offenses	Actual Offenses	Offenses Cleared	Juveniles Only
CRIMINAL HOMICIDE					
MURDER/NONNEG MANSLAUGHTER					
MANSLAUGHTER BY NEGLIGENCE					
TOTAL					
FORCIBLE RAPE					
RAPE BY FORCE	8		8	2	1
ATTEMPTED FORCIBLE RAPE	2		2		
TOTAL	10		10	2	1
ROBBERY					
FIREARM					
KNIFE/CUTTING INSTRUMENT					
OTHER DANGEROUS WEAPON					
STRONG-ARM (HANDS, FISTS)					
TOTAL					
ASSAULT					
FIREARM	1		1	1	1
KNIFE OR CUTTING INSTRUMENT	7		7	5	
OTHER DANGEROUS WEAPON	9		9	6	
HANDS, FIST, FEET, AGGRAVATED	42		42	24	2
OTHER ASSAULTS - SIMPLE	210		210	126	5
TOTAL	269		269	162	8
BURGLARY					
FORCIBLE ENTRY	16		16	3	
UNLAWFUL ENTRY - NO FORCE	18		18	4	
ATTEMPTED FORCIBLE ENTRY	2		2		
TOTAL	36		36	7	
LARCENY-THEFT					
THEFT (EX MOTOR VEHICLE)	51		51	7	2
TOTAL	51		51	7	2
MOTOR VEHICLE THEFT					
AUTOS					
TRUCKS AND BUSES	5		5	2	
OTHER VEHICLES	17		17	3	2
TOTAL	22		22	5	2
GRAND TOTAL	388		388	183	13

### PROPERTY STOLEN BY CLASSIFICATION

Calendar Year: 2010

CLASSIFICATION OF OFFENSES	NUMBER		VALUE OF P	
	OFFE	NSES	STOI	_EN
MURDER/NONNEG MANSLAUGHTER	40			
FORCIBLE RAPE	10			
ROBBERY				
HIGHWAY (STREET, ALLEYS, ETC.)				
COMMERCIAL HOUSE				
GAS OR SERVICE STATION				
CONVENIENCE STORE				
RESIDENCE				
BANK				
MISCELLANEOUS				
TOTAL ROBBERY				
BURGLARY				
RESIDENCE (DWELLING)				
NIGHT (6PM-6AM)	9		\$ 383	
DAY (6AM-6PM)	4			
UNKNOWN	9		\$ 600	
NON-RESIDENCE (STORE ETC.)				
NIGHT (6PM-6AM)	4		\$ 847	
DAY (6AM-6PM)	2			
UNKNOWN	8		\$ 2,549	
TOTAL BURGLARY	36		\$ 4,379	
LARCENY-THEFT				
\$200 AND OVER	9		\$ 7,926	
\$50 TO \$200	4		\$ 271	
UNDER \$50	38		\$ 55	
TOTAL	51		\$ 8,252	
6X. NATURE OF LARCENIES UNDER ITEM 6				
POCKET-PICKING		1		\$ 50
PURSE-SNATCHING		1		
SHOPLIFTING		4		\$ 10
FROM MOTOR VEHICLE		4		
MOTOR VEHICLE PARTS & ACCESSORIES		1		
BICYCLES				
FROM BUILDING(EX C&H)		26		\$ 8,051
FROM COIN-OP MACHINES		2		\$ 80
ALL OTHER		12		\$ 61
TOTAL LARCENY		51		\$ 8,252
MOTOR VEHICLE THEFT	22		\$ 175,100	
STOLEN & RECOVERED LOCALLY	16		, -	
STOLEN LOCALLY & RECOVERED OTHER				
TOTAL STOLEN OTHER & RECOVERED LOCAL	16			
STOLEN IN OTHER JURIS & RECOVERED LOCALLY	. 0			
TOTAL MOTOR VEHICLE THEFT	22		\$ 175,100	
GRAND TOTAL	119		\$ 187,731	

### PROPERTY BY TYPE AND VALUE

Type of Property	Monetary Value of Property	Stolen in Your Jurisdiction
(1)	STOLEN (2)	RECOVERED (3)
CURRENCY, NOTES, ETC.	\$ 529	
JEWELRY & PRECIOUS METALS		
CLOTHING AND FURS		
LOCALLY STOLEN MOTOR VEHICLE	\$ 124,070	\$ 45,901
OFFICE EQUIPMENT		
TV, RADIOS, CAMERAS, ETC.	\$ 400	
FIREARMS		
HOUSEHOLD GOODS		
CONSUMABLE GOODS	\$ 222	
LIVESTOCK		
MISCELLANEOUS	\$ 62,510	
GRAND TOTAL	\$ 187,731	\$ 45,901

									io real	AGE	e and ov	/ei									RA	CE	
CLASSIFICATIONS	UCR	SEX	18	19	20	21	22	23	24	25	30	35	40	45	50	55	60	65	тот	WHT	BLK	IND	ASN
OF OFFENSES MURDER/NONNEG	01A	М								29	34	39	44	49	54	59	64	ov					
MANSLAUGHTER		F																					
MANSLAUGHTER	01B	M																					
BY NEGLIGENCE	I OID																						
D. 105 D. 150 D. 15	-	F								_									- 10			10	
RAPE BY FORCE	02	М			1	1		2		5	2		1						12			12	
2022227	-	F																					
ROBBERY	03	M																					
100001/4750		F								_				_								00	
AGGRAVATED ASSAULT	04	М			1	2	2	1	2	7	3	2	1	5	4	1	3		34	1		33	
		F		3	1						1	2	1						8			8	
BURGLARY	05	М	1	5	3	1	1		2	3	1	2	1						20	2		17	1
		F	1	1		2		2											6	1		3	2
LARCENY	06	М		3	1	1			1	3			1	1	1				12	2	1	8	1
		F					1	1		2	1	1		1			1	1	9	1		8	
MOTOR VEHICLE THEFT	07	М					1	1		1									3			3	
		F								2									2			2	
OTHER ASSAULTS	08	М	2	7	8	4	4	8	12	26	12	12	13	15	5	2			130	7		121	2
		F	1	4	3	2	5	4	3	13	6	3	3	6		2			55			54	1
ARSON	09	М																					
		F																					
FORGERY	10	М								1									1			1	
		F																					
FRAUD	11	М												1					1			1	
		F																					
EMBEZZLEMENT	12	М																					
		F					2							1					3			1	2
STOLEN PROPERTY	13	М																					
		F																					
VANDALISM	14	М						1		1	1			1					4			4	
		F				1				1				1					3			3	
WEAPONS	15	М								1									1			1	
		F																					
PROSTITUTION	16	М																					
		F																					

									18 Yea	rs of age	e and ov	/er									RA	CF	
01 40015104510410		o E v	40	1 40	l	l 64	l	l	l 64			0.5	l 40			l		Las		VALLET	BLK		401
CLASSIFICATIONS OF OFFENSES	UCR		18	19	20	21	22	23	24	25 29	30 34	35 39	40 44	45 49	50 54	55 59	60 64	65 OV	тот	WHT	BLK	IND	ASN
SEX OFFENSES	17	М						2			1		1	1	1		1		7	1		6	
		F																					
DRUG/SALE/MAN	180	М							1	2				1					4			4	
		F							1					1					2			2	
NARCOTICS	180a	М								1									1			1	
		F																					
MARIJUANA	180b	М							1	1				1					3			3	
		F							1					1					2			2	
SYNTHETIC NARC	180c	М																					
		F																					
OTHER/NON- NARC	180d	М																					
NARC		F																					
DRUG/POSSESSIO	185	М	1	1	4	5			1	9	3	4	3	1	2	1	1	1	37	3	3	28	3
N		F	1					3	1	3	2		1	1					12			12	
NARCOTICS	185e	М	1		1				1		1		1			1		1	7	2	2	2	1
		F						1											1			1	
MARIJUANA	185f	М		1	2	5				9	2	3	1	1	2		1		27	1	1	25	
		F	1					2	1	3	2		1	1					11			11	
SYNTHETIC	185g	М			1							1	1						3			1	2
NARC		F																					
OTHER/NON-	185h	М																					
NARC		F																					
GAMBLING	19	М																					
		F																					
BOOKMAKING	19a	М																					
		F																					
NUMBERS	19b	М																					
		F																					
OTHER	19c	М																					
GAMBLING		F																					
FAMILY/CHILD	20	M																					
7 AWILE 1/OF IILD	20	F																					
DRIVING	21	М	2	3		1			3	7	2		5	2	1	2	1	1	30	1	1	25	3
INFLUENCE	41			3					3				3	2		2							3
		F	2			1	1			9	1	2			1				17			17	

			AGE		701									RA	CE								
CLASSIFICATIONS OF OFFENSES	UCR	SEX	18	19	20	21	22	23	24	25 29	30 34	35 39	40 44	45 49	50 54	55 59	60 64	65 OV	тот	WHT	BLK	IND	ASN
LIQUOR LAWS	22	М	1	3	3	3		3	3	9	1	2	2	6	2	1	1		40	1	2	36	1
		F		3	1	3	4	1	1	9	1		2	2				1	28			27	1
DRUNKENNESS	23	М	1		1	3	1		1	6	1	2	2		2				20			20	
		F		1															1	1			
DISORDERLY CONDUCT	24	М						2		1	1	2		1					7			7	
		F					2				1	1							4			4	
VAGRANCY	25	М																					
		F																					
ALL OTHER	26	М	2	5	9	8	5	9	6	18	9	8	8	8	2	3	1		101	9		86	6
		F	2	4	2	3	4	2	4	8	3	4		1		2			39	1		36	2
SUSPICION	27	М																					
		F																					
CURFEW	28	М																					
		F																					
TOTAL BY SEX		М	10	27	31	29	14	29	32	100	37	34	38	43	20	10	8	2	464	27	7	413	17
		F	7	16	7	12	19	13	10	47	16	13	7	14	1	4	1	2	189	4		177	8
GRAND TOTAL			17	43	38	41	33	42	42	147	53	47	45	57	21	14	9	4	653	31	7	590	25

MANSLAUGHTER BY NEGLIGENCE 01B M F		unde	er 18 Ye	ars or a	AC	SE .					RA	CE		
MANSLAUGHTER BY NEGLIGENCE 01B M F	CLASSIFICATIONS OF OFFENSES	UCR	SEX	Under 10	10-12	13-14	15	16	17	тот	WHT	BLK	IND	ASN
MANSLAUGHTER BY NEGLIGENCE  O1B  F  RAPE BY FORCE  O2  M  O3  M  F  O4  F  O5  M  O5  O5	MURDER/NONNEG MANSLAUGHTER	01A	M											
F			F											
RAPE BY FORCE  02	MANSLAUGHTER BY NEGLIGENCE	01B	М											
F			F											
ROBBERY  03	RAPE BY FORCE	02	М				1			1			1	
AGGRAVATED ASSAULT  04			F											
AGGRAVATED ASSAULT  04	ROBBERY	03	М											
BURGLARY  05 M  2 1 8 11 11  11 11  EACHY  06 M 1 1 1 1 1 1 4 4 4 4 1 4 1 4 1 1 1 1 1			F											
BURGLARY  05	AGGRAVATED ASSAULT	04	М		1			1		2			2	
F			F						1	1			1	
LARCENY  06	BURGLARY	05	М			2	1		8	11			11	
F 2			F											
MOTOR VEHICLE THEFT  07	LARCENY	06	М	1	1		1	1		4			4	
F			F	2						2			2	
OTHER ASSAULTS  08	MOTOR VEHICLE THEFT	07	М				1			1			1	
F 1 2 2 5 5 5 ARSON 09 M 2 1 3 3 3 3 3 5 FORGERY 10 M			F											
ARSON 09 M 2 1 3 3 3 3 5 FORGERY 10 M 5 1 1 1 2 2 6 6 6 WEAPONS 15 M 15 M 15 1 1 2 2 2 5 WEAPONS 15 M 15 M 15 M 15 M 15 M 15 M 15 M 15	OTHER ASSAULTS	08	М	1		5	1		1	8			8	
FORGERY  10 M F F F F F F F F F F F F F F F F F F F			F				1	2	2	5			5	
FORGERY  10  M  F  11  M  F  11  M  F  12  M  F  13  M  F  14  M  1 1 1 2 2 6 6 6 M  F  WEAPONS  15  M  M  M  M  M  M  M  M  M  M  M  M  M	ARSON	09	М		2	1				3			3	
FRAUD  11 M F F F F F F F F F F F F F F F F F F F			F		2	1				3			3	
FRAUD  11	FORGERY	10	М											
F			F											
EMBEZZLEMENT  12	FRAUD	11	М											
F			F											
STOLEN PROPERTY  13	EMBEZZLEMENT	12	М											
F			F											
VANDALISM         14         M         1         1         2         2         6         6           F         1         1         1         2         2           WEAPONS         15         M         M         M         M	STOLEN PROPERTY	13	М											
F 1 1 1 2 2 2 WEAPONS 15 M			F											
WEAPONS 15 M	VANDALISM	14	М		1		1	2	2	6			6	
			F			1	1			2			2	
	WEAPONS	15	М											
			F											
PROSTITUTION 16 M I I I I I I I I I I I I I I I I I I	PROSTITUTION	16	М											
F			F											

	under 18 Years of age  AGE										RA	CE	
CLASSIFICATIONS OF OFFENSES	UCR	SEX	Under 10	10-12		15	16	17	тот	WHT	BLK	IND	ASN
SEX OFFENSES	17	М	10										
		F											
DRUG/SALE/MAN	180	М											
		F											
NARCOTICS	180a	М											
		F											
MARIJUANA	180b	М											
		F											
SYNTHETIC NARC	180c	М											
		F											
OTHER/NON-NARC	180d	М											
		F											
DRUG/POSSESSION	185	М			2				2			2	
		F											
NARCOTICS	185e	М											
		F											
MARIJUANA	185f	М			2				2			2	
		F											
SYNTHETIC NARC	185g	М											
		F											
OTHER/NON-NARC	185h	М											
		F											
GAMBLING	19	М											
		F											
BOOKMAKING	19a	М											
		F											
NUMBERS	19b	М											
		F											
OTHER GAMBLING	19c	М											
		F											
FAMILY/CHILD	20	М											
		F											
DRIVING INFLUENCE	21	М			1				1			1	
		F					2		2			2	

					AG	ŝΕ					RA	CE	
CLASSIFICATIONS OF OFFENSES	UCR	SEX	Under 10	10-12	13-14	15	16	17	тот	WHT	BLK	IND	ASN
LIQUOR LAWS	22	М											
		F											
DRUNKENNESS	23	М											
		F											
DISORDERLY CONDUCT	24	М											
		F											
VAGRANCY	25	М											
		F											
ALL OTHER	26	М	1	2	3	4	1	1	12			12	
		F		2	2			2	6			6	
SUSPICION	27	М											
		F											
CURFEW	28	М											
		F											
RUN-AWAYS	29	М											
		F											
TOTAL BY SEX		М	3	7	14	10	5	12	51			51	
		F	2	4	4	2	4	5	21			21	
GRAND TOTAL			5	11	18	12	9	17	72			72	

### ARSON OFFENSES KNOWN TO LAW ENFORCEMENT

1	2	3	4	5	6	7	8
Property Classification	Offenses Reported or Known to Police (Include Unfounded and attempts)	Unfounded, i.e. False or Baseless Complaints	Number of Actual Offenses (Column 2 Minus Column 3) (Include Attempts)	Total Offenses Cleared by Arrest or Exceptional Means (Include Column 6)	Number of Clearances Involving Only Persons Under 18 Years of Age	Offenses Where Structures Uninhabited, Abandoned, or not Normally in Use	Estimated Value of Property Damage
STRUCTURAL							
A. Single Occupancy Residential: Houses, Townhouses, Duplexes, etc.	1		1			1	\$16,000
B. Other Residential: Apartments, Tenements, Flats, Hotels, Motels, Inns, Dormitories, Boarding Houses, etc.							
C. Storage: Barns, Garages, Warehouses, etc.							
D. Industrial/Manufacturing:							
E. Other Commercial: Stores, Restaurants, Offices, etc.							
F. Community/Public: Churches, Jails, Schools, Colleges, Hosptials, etc.							
G. All Other Structure: Out Buildings, Monuments, Buildings Under Constructions, etc.							
TOTAL	1		1			1	\$16,000
MOBILE							
H. Motor Vehicles: Automoblies, Trucks, Buses, Motorcycles, etc. UCR Definition							
Other Mobile Property:     Trailers, Recreational Vehicles,     Airplanes, Boats, etc.							
TOTAL							
OTHER							
J. TOTAL OTHER Crops, Timber, Fences, Signs, etc.							
TOTAL							
GRAND TOTAL	1		1			1	\$16,000

#### LAW ENFORCEMENT OFFICERS KILLED OR ASSAULTED

		Ту	pe of W	/eapon	ı	Type of Assignment							
	Total		Knife or	Other	Hands, fists,	Two-	One-o		Detection Special	tive or assgn.	Ot	her	Officer
	assaults by weapon	Firearm	other cutting instru- ment	danger -ous weapon	feet, etc.	officer vehicle	Alone	Asst	Alone	Ast	Alone	Asst	assaults cleared
Type of Activity	А	В	С	D	Е	F	G	Н	1	J	K	L	М
Responding to disturbance calls (family quarrels, person with firearm, etc.	4		1		3	1	1	2					4
2. Burglaries in progress or pursuing burglary suspects													
3. Robberies in progress or pursuing robbery suspects													
4. Attempting other arrests													
5. Civil disorder (riot, mass disobedience, etc.)													
6. Handling, transporting, custody of prisoners													
7. Investigating suspicious persons or circumstances													
8. Ambush – no warning													
9. Mentally deranged													
10. Traffic pursuits and stops													
11. All other	1				1							1	1
12. TOTAL (1-11)	5		1		4	1	1	2				1	5
13. Number with person injury	3				3								
14. Number without personal injury	2		1		1								
						ı							
15. TIME OF ASSAULTS	12 AM	2 AM	4 AM	6 AM	8 AM	10 AM	NOON	2 PM	4 PM	6 PM	8 PM	10 PM	UNK
	1	1	2				1						

THIS PAGE INTENTIONALLY LEFT BLANK

### OFFENSES KNOWN TO LAW ENFORCEMENT

(1)	(2)	(3)	(4)	(5)	(6)
Classification of Offense	Offenses Reported	Unfounded Offenses	Actual Offenses	Offenses Cleared	Juveniles Only
CRIMINAL HOMICIDE					
MURDER/NONNEG MANSLAUGHTER					
MANSLAUGHTER BY NEGLIGENCE					
TOTAL					
FORCIBLE RAPE					
RAPE BY FORCE	4	1	3		
ATTEMPTED FORCIBLE RAPE					
TOTAL	4	1	3		
ROBBERY					
FIREARM					
KNIFE/CUTTING INSTRUMENT					
OTHER DANGEROUS WEAPON					
STRONG-ARM (HANDS, FISTS)	3		3	3	1
TOTAL	3		3	3	1
ASSAULT					
FIREARM	1		1	1	
KNIFE OR CUTTING INSTRUMENT	4		4	4	
OTHER DANGEROUS WEAPON	5		5	4	
HANDS, FIST, FEET, AGGRAVATED	19	1	18	15	
OTHER ASSAULTS - SIMPLE	94	15	79	64	2
TOTAL	123	16	107	88	2
BURGLARY					
FORCIBLE ENTRY	8		8	3	
UNLAWFUL ENTRY - NO FORCE	17	1	16	5	
ATTEMPTED FORCIBLE ENTRY	2	1	1		
TOTAL	27	2	25	8	
LARCENY-THEFT					
THEFT (EX MOTOR VEHICLE)	221	51	170	56	1
TOTAL	221	51	170	56	1
MOTOR VEHICLE THEFT					
AUTOS	18	8	10	6	
TRUCKS AND BUSES	2		2	2	
OTHER VEHICLES					
TOTAL	20	8	12	8	
GRAND TOTAL	398	78	320	163	4

# AGENCY: PALMER POLICE DEPARTMENT PROPERTY STOLEN BY CLASSIFICATION

CLASSIFICATION OF OFFENSES	NUMBER OFFE		VALUE OF P	
MURDER/NONNEG MANSLAUGHTER				
FORCIBLE RAPE	3			
ROBBERY				
HIGHWAY (STREET, ALLEYS, ETC.)				
COMMERCIAL HOUSE	1		\$ 770	
GAS OR SERVICE STATION				
CONVENIENCE STORE				
RESIDENCE	1		\$ 60	
BANK				
MISCELLANEOUS	1		\$8	
TOTAL ROBBERY	3		\$ 838	
BURGLARY				
RESIDENCE (DWELLING)				
NIGHT (6PM-6AM)	9		\$ 5,452	
DAY (6AM-6PM)	10		\$ 7,980	
UNKNOWN				
NON-RESIDENCE (STORE ETC.)				
NIGHT (6PM-6AM)	3		\$ 1,075	
DAY (6AM-6PM)	2		\$ 906	
UNKNOWN	1		\$ 120	
TOTAL BURGLARY	25		\$ 15,533	
LARCENY-THEFT				
\$200 AND OVER	71		\$ 327,690	
\$50 TO \$200	52		\$ 4,917	
UNDER \$50	47		\$ 875	
TOTAL	170		\$ 333,482	
6X. NATURE OF LARCENIES UNDER ITEM 6				
POCKET-PICKING				
PURSE-SNATCHING		1		\$ 400
SHOPLIFTING		30		\$ 1,970
FROM MOTOR VEHICLE		36		\$ 15,172
MOTOR VEHICLE PARTS & ACCESSORIES		3		\$ 27
BICYCLES		8		\$ 2,475
FROM BUILDING(EX C&H)		56		\$ 35,744
FROM COIN-OP MACHINES				
ALL OTHER		36		\$ 277,694
TOTAL LARCENY		170		\$ 333,482
MOTOR VEHICLE THEFT	12		\$ 129,650	. ,
STOLEN & RECOVERED LOCALLY	3		· ·	
STOLEN LOCALLY & RECOVERED OTHER	2		\$ 17,000	
TOTAL STOLEN OTHER & RECOVERED LOCAL	5		\$ 17,000	
STOLEN IN OTHER JURIS & RECOVERED LOCALLY			. ,	
TOTAL MOTOR VEHICLE THEFT	12		\$ 129,650	

### PROPERTY BY TYPE AND VALUE

Type of Property	Monetary Value of Property	Stolen in Your Jurisdiction
(1)	STOLEN (2)	RECOVERED (3)
CURRENCY, NOTES, ETC.	\$ 25,809	
JEWELRY & PRECIOUS METALS	\$ 4,200	
CLOTHING AND FURS	\$ 644	
LOCALLY STOLEN MOTOR VEHICLE	\$ 120,855	\$ 90,300
OFFICE EQUIPMENT	\$ 3,300	
TV, RADIOS, CAMERAS, ETC.	\$ 16,887	\$ 750
FIREARMS	\$ 1,167	\$ 600
HOUSEHOLD GOODS	\$ 626	
CONSUMABLE GOODS	\$ 1,522	
LIVESTOCK		
MISCELLANEOUS	\$ 304,493	\$ 97,525
GRAND TOTAL	\$ 479,503	\$ 189,175

									10 TCal	AGE		CI									RA	CE	
CLASSIFICATIONS OF OFFENSES	UCR	SEX	18	19	20	21	22	23	24	25 29	30 34	35 39	40 44	45 49	50 54	55 59	60 64	65 OV	тот	WHT	BLK	IND	ASN
MURDER/NONNEG MANSLAUGHTER	01A	М								25	34	39	44	49	34	33	04	OV					
IVIANOLAGGITER		F																					
MANSLAUGHTER BY NEGLIGENCE	01B	М																					
		F																					
RAPE BY FORCE	02	М																					
		F																					
ROBBERY	03	М			1		2		2										5	5			
		F																					
AGGRAVATED ASSAULT	04	М	1	3	1	2				6	1	1	1	3			1		20	13	4	3	
		F	1				1			1	2		2						7	5		2	
BURGLARY	05	М			1	5	1		1	1		1							10	10			
1.450510/		F		_	,	_				_			1						1	1			
LARCENY	06	M	2	5	4	5	3	1	5	5	1	1	3	1	4	1	1		38	37		1	
MOTOR VEHICLE	07	F M	5	1	1		1	1	3	4	3	1	4		1	1	1		27 7	23		5	
THEFT	07		2					'	2	'									/	2		5	
		F																					
OTHER ASSAULTS	08	M F	2	6	2	1	3	2	4	8	7	2	2	2	1		1		46 11	39 8	3	2	
ARSON	09	М				'	'			1	'	2	2	2	'		'		1	1	'	2	
AROON	03	F								'										'			
FORGERY	10	М				1			1										2	2			
		F							1										1	1			
FRAUD	11	М			1					5									6	6			
		F							7	5	1		1		1				15	14		1	
EMBEZZLEMENT	12	М				1													1	1			
		F										1			1				2	2			
STOLEN PROPERTY	13	М																					
T NOT ENT		F																					
VANDALISM	14	М	1	1	3	6	1	5		6	1		2		1	1		1	29	27		2	
		F		2						1				1					4	2		2	
WEAPONS	15	М					1	4		3	3	3				1			15	11		4	
		F													1				1	1			
PROSTITUTION	16	М																					
		F																					

			18 Years of age and over  AGE														RACE						
CLASSIFICATIONS	UCR	eev	18	19	20	21	22		24		30	35	40	45	50	55	60	65	тот	WHT	BLK	IND	ASN
OF OFFENSES			18	19		21	22	23	24	25 29	30 34	39	40 44	49	50 54	55 59	64	OV			BLK		ASN
SEX OFFENSES	17	М			1			1		1		1		1					5	4		1	
		F																					
DRUG/SALE/MAN	180	М		3										1					4	4			
		F											3						3	2		1	
NARCOTICS	180a	М		2															2	2			
		F											1						1	1			
MARIJUANA	180b	М		1										1					2	2			
		F											1						1			1	
SYNTHETIC NARC	180c	М																					
		F																					
OTHER/NON- NARC	180d	М																					
		F											1						1	1			
DRUG/POSSESSIO	185	М	1	3	1	1	4	1	1	12	2	1	2	1	2		1		33	31		1	1
		F	2			1			2	1	1	2	7	2			1		19	18		1	
NARCOTICS	185e	М								1				1					2	2			
		F	2							1		1	1	1					6	6			
MARIJUANA	185f	М	1	2	1		4	1		6	2	1	1				1		20	18		1	1
		F										1	2	1			1		5	4		1	
SYNTHETIC NARC	185g	М		1					1	3					2				7	7			
NAICO		F				1			2										3	3			
OTHER/NON- NARC	185h	М				1				2			1						4	4			
NARC		F									1		4						5	5			
GAMBLING	19	М																					
		F																					
BOOKMAKING	19a	М																					
		F																					
NUMBERS	19b	М																					
		F																					
OTHER	19c	М																					
GAMBLING		F																					
FAMILY/CHILD	20	М								3									3	3			
		F											1						1			1	
DRIVING	21	М	2		1		1	3	3	8	10	6	7	5	8	1	3	2	60	52		8	
INFLUENCE		F	1		1		2		1	1	1	2	2	4	5			1	21	20		1	
					<u> </u>				L <u>'</u>	<u> </u>	<u> </u>	_			Ľ			Ľ	_'			'	

### AGENCY: PALMER POLICE DEPARTMENT Calendar Year: 2010

									10 Teal	AGE		r C i									RA	CF	
																	1						
CLASSIFICATIONS OF OFFENSES	UCR	SEX	18	19	20	21	22	23	24	25 29	30 34	35 39	40 44	45 49	50 54	55 59	60 64	65 OV	тот	WHT	BLK	IND	ASN
LIQUOR LAWS	22	М	2	5	7		1			3									18	15		3	
		F	1		1														2	1			1
DRUNKENNESS	23	М																					
		F																					
DISORDERLY CONDUCT	24	М	2	1				3		3		2	2	1	3	1			18	13		5	
		F					2			1				2					5	3	1	1	
VAGRANCY	25	М																					
		F																					
ALL OTHER	26	М	8	12	14	9	12	11	21	21	22	11	17	12	15	1	2	2	190	162	5	19	4
		F	4	5	3	4	2	3	9	16	11	16	9	5	2	2		1	92	69	1	21	1
SUSPICION	27	М																					
		F																					
CURFEW	28	М																					
		F																					
TOTAL BY SEX		М	23	40	37	30	29	32	40	87	47	30	38	27	32	6	8	5	511	438	12	56	5
		F	14	8	6	6	9	4	23	30	20	24	32	16	12	3	3	2	212	170	3	37	2
GRAND TOTAL			37	48	43	36	38	36	63	117	67	54	70	43	44	9	11	7	723	608	15	93	7

	UCR SEX Under 10-12 13-14 15 16										RA	CE	
CLASSIFICATIONS OF OFFENSES	UCR	SEX	Under 10	10-12	13-14	15	16	17	тот	WHT	BLK	IND	ASN
MURDER/NONNEG MANSLAUGHTER	01A	М											
		F											
MANSLAUGHTER BY NEGLIGENCE	01B	М											
		F											
RAPE BY FORCE	02	М											
		F											
ROBBERY	03	М						1	1	1			
		F					2		2	2			
AGGRAVATED ASSAULT	04	М					1	2	3	3			
		F					1		1	1			
BURGLARY	05	М			2				2	2			
		F											
LARCENY	06	М			6	1		2	9	7		2	
		F		4	2	5	2	4	17	8		9	
MOTOR VEHICLE THEFT	07	М						1	1	1			
		F					1		1			1	
OTHER ASSAULTS	08	М			2		2	2	6	5		1	
		F			1		2	2	5	4	1		
ARSON	09	М											
		F											
FORGERY	10	М											
		F											
FRAUD	11	M											
		F				1			1	1			
EMBEZZLEMENT	12	М											
		F											
STOLEN PROPERTY	13	М											
		F											
VANDALISM	14	М		2	4				6	5		1	
		F					1		1	1			
WEAPONS	15	М											
		F						1	1	1			
PROSTITUTION	16	М											
		F											

		unde	er 18 Ye	ais oi a	AC	25				PΔ	CE		
CLASSIFICATIONS OF OFFENSES	UCR	SEX	Under 10	10-12	13-14	15	16	17	TOT	WHT	BLK	IND	ASN
SEX OFFENSES	17	М			2				2	2			
		F											
DRUG/SALE/MAN	180	М						1	1	1			
		F											
NARCOTICS	180a	М											
		F											
MARIJUANA	180b	М											
		F											
SYNTHETIC NARC	180c	М						1	1	1			
		F											
OTHER/NON-NARC	180d	М											
		F											
DRUG/POSSESSION	185	М			2	5	3	1	11	8		3	
		F						3	3	3			
NARCOTICS	185e	М						1	1	1			
		F											
MARIJUANA	185f	М			2	3	2		7	6		1	
		F						3	3	3			
SYNTHETIC NARC	185g	М				2	1		3	1		2	
		F											
OTHER/NON-NARC	185h	М											
		F											
GAMBLING	19	М											
		F											
BOOKMAKING	19a	М											
		F											
NUMBERS	19b	M											
Nomberio	100	F											
OTHER GAMBLING	19c	M											
OTTEN GAIVIDEING	190												
FAMILY/OUR D		F											
FAMILY/CHILD	20	M											
		F											
DRIVING INFLUENCE	21	М											
		F						1	1	1			

			1010		AG	BE .				RA	CE		
CLASSIFICATIONS OF OFFENSES	UCR	SEX	Under 10	10-12	13-14	15	16	17	тот	WHT	BLK	IND	ASN
LIQUOR LAWS	22	М					2	2	4	3		1	
		F				1	3	1	5	5			
DRUNKENNESS	23	М											
		F											
DISORDERLY CONDUCT	24	М					2	1	3	3			
		F					1		1		1		
VAGRANCY	25	М											
		F											
ALL OTHER	26	М		1	8	3	4	8	24	17	1	6	
		F		2			5	4	11	6	1	4	
SUSPICION	27	М											
		F											
CURFEW	28	М											
		F											
RUN-AWAYS	29	М											
		F											
TOTAL BY SEX		М		3	26	9	14	21	73	58	1	14	
		F		6	3	7	18	16	50	33	3	14	
GRAND TOTAL				9	29	16	32	37	123	91	4	28	

### ARSON OFFENSES KNOWN TO LAW ENFORCEMENT

1	2	3	4	5	6	7	8
Property Classification	Offenses Reported or Known to Police (Include Unfounded and attempts)	Unfounded, i.e. False or Baseless Complaints	Number of Actual Offenses (Column 2 Minus Column 3) (Include Attempts)	Total Offenses Cleared by Arrest or Exceptional Means (Include Column 6)	Number of Clearances Involving Only Persons Under 18 Years of Age	Offenses Where Structures Uninhabited, Abandoned, or not Normally in Use	Estimated Value of Property Damage
STRUCTURAL							
A. Single Occupancy Residential: Houses, Townhouses, Duplexes, etc.	2		2	1			\$1,037
B. Other Residential: Apartments, Tenements, Flats, Hotels, Motels, Inns, Dormitories, Boarding Houses, etc.							
C. Storage: Barns, Garages, Warehouses, etc.							
D. Industrial/Manufacturing:							
E. Other Commercial: Stores, Restaurants, Offices, etc.							
F. Community/Public: Churches, Jails, Schools, Colleges, Hosptials, etc.	2		2				\$200
G. All Other Structure: Out Buildings, Monuments, Buildings Under Constructions, etc.							
TOTAL	4		4	1			\$1,237
MOBILE							
H. Motor Vehicles: Automoblies, Trucks, Buses, Motorcycles, etc. UCR Definition							
Other Mobile Property:     Trailers, Recreational Vehicles,     Airplanes, Boats, etc.							
TOTAL							
OTHER							
J. TOTAL OTHER Crops, Timber, Fences, Signs, etc.							
TOTAL							
GRAND TOTAL	4		4	1			\$1,237

### Calendar Year: 2010

### LAW ENFORCEMENT OFFICERS KILLED OR ASSAULTED

		Ту	pe of W	/eapon				Туре	of Assig	nment			
	Total		Knife or	Other	Hands, fists,	Two-	One-o veh		Detection Special	tive or assgn.	Oti	her	Officer
	assaults by weapon	Firearm	other cutting instru- ment	danger -ous weapon	feet, etc.	officer vehicle	Alone	Asst	Alone	Ast	Alone	Asst	assaults cleared
Type of Activity	А	В	С	D	Е	F	G	Н	- 1	J	K	L	М
Responding to disturbance calls (family quarrels, person with firearm, etc.													
2. Burglaries in progress or pursuing burglary suspects													
3. Robberies in progress or pursuing robbery suspects													
4. Attempting other arrests													
5. Civil disorder (riot, mass disobedience, etc.)													
6. Handling, transporting, custody of prisoners													
7. Investigating suspicious persons or circumstances													
8. Ambush – no warning													
9. Mentally deranged													
10. Traffic pursuits and stops													
11. All other													
12. TOTAL (1-11)													
13. Number with person injury													
14. Number without personal injury													
		-	•			•							
15. TIME OF ASSAULTS	12 AM	2 AM	4 AM	6 AM	8 AM	10 AM	NOON	2 PM	4 PM	6 PM	8 PM	10 PM	UNK

THIS PAGE INTENTIONALLY LEFT BLANK

#### OFFENSES KNOWN TO LAW ENFORCEMENT

(1)	(2)	(3)	(4)	(5)	(6)
Classification of Offense	Offenses Reported	Unfounded Offenses	Actual Offenses	Offenses Cleared	Juveniles Only
CRIMINAL HOMICIDE					
MURDER/NONNEG MANSLAUGHTER					
MANSLAUGHTER BY NEGLIGENCE					
TOTAL					
FORCIBLE RAPE					
RAPE BY FORCE					
ATTEMPTED FORCIBLE RAPE					
TOTAL					
ROBBERY					
FIREARM					
KNIFE/CUTTING INSTRUMENT					
OTHER DANGEROUS WEAPON					
STRONG-ARM (HANDS, FISTS)					
TOTAL					
ASSAULT					
FIREARM					
KNIFE OR CUTTING INSTRUMENT	3		3	2	
OTHER DANGEROUS WEAPON	2		2	2	
HANDS, FIST, FEET, AGGRAVATED	15		15	14	2
OTHER ASSAULTS - SIMPLE	5		5	1	
TOTAL	25		25	19	2
BURGLARY					
FORCIBLE ENTRY	8		8		
UNLAWFUL ENTRY - NO FORCE	3		3		
ATTEMPTED FORCIBLE ENTRY					
TOTAL	11		11		
LARCENY-THEFT					
THEFT (EX MOTOR VEHICLE)	62		62	2	1
TOTAL	62		62	2	1
MOTOR VEHICLE THEFT					
AUTOS	1		1		
TRUCKS AND BUSES					
OTHER VEHICLES					
TOTAL	1		1		
GRAND TOTAL	99		99	21	3

# AGENCY: PETERSBURG POLICE DEPARTMENT PROPERTY STOLEN BY CLASSIFICATION

CLASSIFICATION OF OFFENSES	NUMBER OFFE		VALUE OF P	
MURDER/NONNEG MANSLAUGHTER				
FORCIBLE RAPE				
ROBBERY				
HIGHWAY (STREET, ALLEYS, ETC.)				
COMMERCIAL HOUSE				
GAS OR SERVICE STATION				
CONVENIENCE STORE				
RESIDENCE				
BANK				
MISCELLANEOUS				
TOTAL ROBBERY				
BURGLARY				
RESIDENCE (DWELLING)				
NIGHT (6PM-6AM)	5		\$ 18,100	
DAY (6AM-6PM)	1			
UNKNOWN				
NON-RESIDENCE (STORE ETC.)				
NIGHT (6PM-6AM)	4		\$ 5,400	
DAY (6AM-6PM)	1		\$ 690	
UNKNOWN				
TOTAL BURGLARY	11		\$ 24,190	
LARCENY-THEFT			, , , , ,	
\$200 AND OVER	23		\$ 14,472	
\$50 TO \$200	24		\$ 2,600	
UNDER \$50	15		\$ 306	
TOTAL	62		\$ 17,378	
6X. NATURE OF LARCENIES UNDER ITEM 6			+ 11,510	
POCKET-PICKING				
PURSE-SNATCHING				
SHOPLIFTING		1		
FROM MOTOR VEHICLE		12		\$ 2,595
MOTOR VEHICLE PARTS & ACCESSORIES		2		\$ 2,550
BICYCLES		17		\$ 4,450
FROM BUILDING(EX C&H)		13		\$ 3,481
FROM COIN-OP MACHINES				Ψ 0, 10 1
ALL OTHER		17		\$ 4,302
TOTAL LARCENY		62		\$ 17,378
MOTOR VEHICLE THEFT	1	32	\$ 500	ψ 11,010
STOLEN & RECOVERED LOCALLY	1		<b>4</b> 000	
STOLEN LOCALLY & RECOVERED OTHER	'			
TOTAL STOLEN OTHER & RECOVERED LOCAL	1			
STOLEN OTHER & RECOVERED LOCALLY	'			
TOTAL MOTOR VEHICLE THEFT	1		\$ 500	
GRAND TOTAL	74		\$ 42,068	
GIVAIND LOTAL			Ψ -12,000	

### PROPERTY BY TYPE AND VALUE

Type of Property	Monetary Value of Property	Stolen in Your Jurisdiction
(1)	STOLEN (2)	RECOVERED (3)
CURRENCY, NOTES, ETC.	\$ 1,292	
JEWELRY & PRECIOUS METALS	\$ 3,000	
CLOTHING AND FURS	\$ 100	
LOCALLY STOLEN MOTOR VEHICLE	\$ 500	\$ 500
OFFICE EQUIPMENT	\$ 1,500	
TV, RADIOS, CAMERAS, ETC.	\$ 2,820	\$ 100
FIREARMS	\$ 500	
HOUSEHOLD GOODS		
CONSUMABLE GOODS	\$ 1,188	
LIVESTOCK		
MISCELLANEOUS	\$ 31,168	\$ 1,550
GRAND TOTAL	\$ 42,068	\$ 2,150

OF OFFENSES MURDER/NONNEG MANSLAUGHTER	01A 01B	<b>SEX</b>	18	19	20	21																	
MURDER/NONNEG MANSLAUGHTER  MANSLAUGHTER		М				21	22	23	24	25 29	30 34	35 39	40 44	45 49	50 54	55 59	60 64	65 OV	тот	WHT	BLK	IND	ASN
MANSLAUGHTER (	01B									23	34	33	77	73	34	33	04	OV					
MANSLAUGHTER BY NEGLIGENCE	01B	F																					
DI NEGLIGENCE	- 1	М																					
•	f	F																					
RAPE BY FORCE	02	М																					
	Ī	F																					
ROBBERY	03	М																					
	Ī	F																					
AGGRAVATED ASSAULT	04	М				1		2		2	2	1		1	1			1	11	10		1	
	Ī	F	2		1					1				1					5	5			
BURGLARY	05	М																					
		F																					
LARCENY	06	М									1								1	1			
		F																					
MOTOR VEHICLE THEFT	07	М																					
		F																					
OTHER ASSAULTS	08	М				1													1	1			
		F																					
ARSON	09	М																					
		F																					
FORGERY	10	M																					
FRAUD	11	F M																					
TRAOD	`` <b> </b>	F																					
EMBEZZLEMENT	12	M																					
	ŀ	F																					
STOLEN	13	М																					
PROPERTY	ŀ	F																					
VANDALISM	14	М																					
	ŀ	F																					
WEAPONS	15	М																					
	ł	F																					
PROSTITUTION	16	М																					
	ł	F																					

									18 Year	rs of age		/er									RA	CE	
CLASSIFICATIONS	UCR	SEV	18	19	20	21	22	23	24	25	30	35	40	45	50	55	60	65	тот	WHT	BLK	IND	ASN
OF OFFENSES			10	19	20	21	22	23	24	29	34	39	44	49	54	55 59	64	ον	101		BER	IND	ASIN
SEX OFFENSES	17	М																					
		F																					
DRUG/SALE/MAN	180	М		3						1		3	1	1					9	7	2		
		F		5						5									10	10			
NARCOTICS	180a	М										3	1						4	2	2		
		F		3						1									4	4			
MARIJUANA	180b	М		2						1				1					4	4			
		F		1						2									3	3			
SYNTHETIC NARC	180c	М																					
		F		1						1									2	2			
OTHER/NON-	180d	М		1															1	1			
NARC		F								1									1	1			
DRUG/POSSESSIO	185	М																					
N		F																					
NARCOTICS	185e																						
TWINGS TIES	1000	F																					
MARIJUANA	185f																						
IMARIJUANA	1001	F																					
OVALTIJETIO	105																						
SYNTHETIC NARC	185g																						
		F																					
OTHER/NON- NARC	185h	М																					
		F																					
GAMBLING	19	М																					
		F																					
BOOKMAKING	19a	М																					
		F																					
NUMBERS	19b	М																					
		F																					
OTHER	19c	М																					
GAMBLING		F																					
FAMILY/CHILD	20	М																					
		F																					
DRIVING	21	М	1	1			2				3	1							8	7			1
INFLUENCE		F						1							1		1		3	3			
				<u> </u>		<u> </u>	<u> </u>				<u> </u>												

										AGE	s and o										RA	CE	
CLASSIFICATIONS OF OFFENSES	UCR	SEX	18	19	20	21	22	23	24	25 29	30 34	35 39	40 44	45 49	50 54	55 59	60 64	65 OV	тот	WHT	BLK	IND	ASN
LIQUOR LAWS	22	М				1		1			1				1				4	3	1		
		F																					
DRUNKENNESS	23	М																					
		F																					
DISORDERLY CONDUCT	24	М								6	1				1				8	8			
		F																					
VAGRANCY	25	М																					
		F																					
ALL OTHER	26	М		2	1		7	2	2	5	2		1	1	2				25	21		4	
		F		2	1			2							1				6	6			
SUSPICION	27	М																					
		F																					
CURFEW	28	М																					
		F																					
TOTAL BY SEX		М	1	6	1	3	9	5	2	14	10	5	2	3	5			1	67	58	3	5	1
		F	2	7	2			3		6				1	2		1		24	24			
GRAND TOTAL			3	13	3	3	9	8	2	20	10	5	2	4	7		1	1	91	82	3	5	1

CLASSIFICATIONS OF OFFENSES   UCR   SEX   Undee   10-12   13-14   15   16   17   TOT   WHT   BLX   ND   AS				10 10		AC	GE					RA	CE	
F	CLASSIFICATIONS OF OFFENSES	UCR	SEX	Under 10	10-12	13-14	15	16	17	тот	WHT	BLK	IND	ASN
MANSLAUGHTER BY NEGLIGENCE  01B M F F RAPE BY FORCE  02 M F F ROBBERY  03 M F F AGGRAVATED ASSAULT  04 M F F 1 1 1 1 1 1 1 1 1 1 1 1 1 1 1 1 1 1 1	MURDER/NONNEG MANSLAUGHTER	01A	М											
F			F											
RAPE BY FORCE  02  M F F ROBBERY  03  M F ROBBERY  04  M F R ROBBERY  05  M F R ROBBERY  05  M F R ROBBERY  06  M R R R R R R R R R R R R R R R R R R	MANSLAUGHTER BY NEGLIGENCE	01B	М											
F			F											
ROBBERY	RAPE BY FORCE	02	М											
AGGRAVATED ASSAULT  04			F											
AGGRAVATED ASSAULT  04  M F	ROBBERY	03	М											
F			F											
BURGLARY  05	AGGRAVATED ASSAULT	04	М											
F			F						1	1	1			
LARCENY         06         M         1         1         2         2         1         1         2         2         1         1         1         2         2         1<	BURGLARY	05	М											
F			F											
MOTOR VEHICLE THEFT  07  M  F  07  M  F  08  M  F  08  M  F  09  M  D  D  D  D  D  D  D  D  D  D  D  D	LARCENY	06	М	1	1					2	2			
F			F											
OTHER ASSAULTS         08         M         Image: square	MOTOR VEHICLE THEFT	07	М											
F			F											
ARSON 09 M	OTHER ASSAULTS	08	М											
FORGERY  10 M  F  F  FRAUD  11 M  F  EMBEZZLEMENT  12 M  F  STOLEN PROPERTY  13 M  F  10 M  F  10 M  F  11 M  F  12 M  F  13 M  14 M  15 M  16 M  17 M  18 M  18 M  19 M  10 M  10 M  11 M  11 M  12 M  13 M  14 M  15 M  16 M  17 M  18 M			F											
FORGERY 10 M	ARSON	09	М											
F			F											
FRAUD  11	FORGERY	10	М											
F			F											
EMBEZZLEMENT         12         M         Image: Market of the control of th	FRAUD	11	М											
F STOLEN PROPERTY 13 M			F											
STOLEN PROPERTY 13 M	EMBEZZLEMENT	12	М											
			F											
F	STOLEN PROPERTY	13	М											
			F											
VANDALISM 14 M	VANDALISM	14	М											
F			F											
WEAPONS 15 M	WEAPONS	15	М											
F			F											
PROSTITUTION 16 M	PROSTITUTION	16	М											
F			F											

		unu	1 10 16	ears of a									
					AC	GE					RA	CE	
CLASSIFICATIONS OF OFFENSES	UCR	SEX	Under 10	10-12	13-14	15	16	17	тот	WHT	BLK	IND	ASN
SEX OFFENSES	17	М											
		F											
DRUG/SALE/MAN	180	М											
		F											
NARCOTICS	180a	М											
		F											
MARIJUANA	180b	М											
		F											
SYNTHETIC NARC	180c	М											
		F											
OTHER/NON-NARC	180d	М											
		F											
DRUG/POSSESSION	185	М											
		F											
NARCOTICS	185e	М											
		F											
MARIJUANA	185f	М											
		F											
SYNTHETIC NARC	185g	М											
		F											
OTHER/NON-NARC	185h	М											
		F											
GAMBLING	19	М											
		F											
BOOKMAKING	19a	М											
		F											
NUMBERS	19b	М											
		F											
OTHER GAMBLING	19c	М											
		F											
FAMILY/CHILD	20	М											
		F											
DRIVING INFLUENCE	21	М					2		2	2			
		F											

					AG	SE.					RA	CE	
CLASSIFICATIONS OF OFFENSES	UCR	SEX	Under 10	10-12	13-14	15	16	17	тот	WHT	BLK	IND	ASN
LIQUOR LAWS	22	М						2	2	2			
		F											
DRUNKENNESS	23	М											
		F											
DISORDERLY CONDUCT	24	М											
		F											
VAGRANCY	25	М											
		F											
ALL OTHER	26	М					2	2	4	4			
		F						1	1	1			
SUSPICION	27	М											
		F											
CURFEW	28	М											
		F											
RUN-AWAYS	29	М											
		F											
TOTAL BY SEX		М	1	1			4	4	10	10			
		F						2	2	2			
GRAND TOTAL			1	1			4	6	12	12			

### ARSON OFFENSES KNOWN TO LAW ENFORCEMENT

1	2	3	4	5	6	7	8
Property Classification	Offenses Reported or Known to Police (Include Unfounded and attempts)	Unfounded, i.e. False or Baseless Complaints	Number of Actual Offenses (Column 2 Minus Column 3) (Include Attempts)	Total Offenses Cleared by Arrest or Exceptional Means (Include Column 6)	Number of Clearances Involving Only Persons Under 18 Years of Age	Offenses Where Structures Uninhabited, Abandoned, or not Normally in Use	Estimated Value of Property Damage
STRUCTURAL							
A. Single Occupancy Residential: Houses, Townhouses, Duplexes, etc.							
B. Other Residential: Apartments, Tenements, Flats, Hotels, Motels, Inns, Dormitories, Boarding Houses, etc.							
C. Storage: Barns, Garages, Warehouses, etc.							
D. Industrial/Manufacturing:							
E. Other Commercial: Stores, Restaurants, Offices, etc.	1		1			1	\$250
F. Community/Public: Churches, Jails, Schools, Colleges, Hosptials, etc.							
G. All Other Structure: Out Buildings, Monuments, Buildings Under Constructions, etc.							
TOTAL	1		1			1	\$250
MOBILE							
H. Motor Vehicles: Automoblies, Trucks, Buses, Motorcycles, etc. UCR Definition							
Other Mobile Property:     Trailers, Recreational Vehicles,     Airplanes, Boats, etc.							
TOTAL							
OTHER							
J. TOTAL OTHER Crops, Timber, Fences, Signs, etc.							
TOTAL							
GRAND TOTAL	1		1			1	\$250

#### LAW ENFORCEMENT OFFICERS KILLED OR ASSAULTED

		Ту	pe of V	Veapon	ı			Туре	of Assig	nment			
	Total		Knife or	Other	Hands, fists,	Two-	One-o veh		Detection Special	tive or assgn.	Oti	her	Officer
	assaults by weapon	Firearm	other cutting instru- ment	danger -ous weapon	feet, etc.	officer vehicle	Alone	Asst	Alone	Ast	Alone	Asst	assaults cleared
Type of Activity	А	В	С	D	Е	F	G	Н	- 1	J	K	L	М
Responding to disturbance calls (family quarrels, person with firearm, etc.	3		2		1	2	1						2
2. Burglaries in progress or pursuing burglary suspects													
3. Robberies in progress or pursuing robbery suspects													
4. Attempting other arrests													
5. Civil disorder (riot, mass disobedience, etc.)													
6. Handling, transporting, custody of prisoners													
7. Investigating suspicious persons or circumstances	1				1		1						1
8. Ambush – no warning													
9. Mentally deranged													
10. Traffic pursuits and stops													
11. All other													
12. TOTAL (1-11)	4		2		2	2	2						3
13. Number with person injury	2				2								
14. Number without personal injury	2		2										
						ı							
15. TIME OF ASSAULTS	12 AM	2 AM	4 AM	6 AM	8 AM	10 AM	NOON	2 PM	4 PM	6 PM	8 PM	10 PM	UNK
	2				2								

15. TIME OF ASSAULTS	12 AM	2 AM	4 AM	6 AM	8 AM	10 AM	NOON	2 PM	4 PM	6 PM	8 PM	10 PM	UNK
	2				2								

THIS PAGE INTENTIONALLY LEFT BLANK

### OFFENSES KNOWN TO LAW ENFORCEMENT

(1)	(2)	(3)	(4)	(5)	(6)
Classification of Offense	Offenses Reported	Unfounded Offenses	Actual Offenses	Offenses Cleared	Juveniles Only
CRIMINAL HOMICIDE					
MURDER/NONNEG MANSLAUGHTER					
MANSLAUGHTER BY NEGLIGENCE					
TOTAL					
FORCIBLE RAPE					
RAPE BY FORCE					
ATTEMPTED FORCIBLE RAPE					
TOTAL					
ROBBERY					
FIREARM					
KNIFE/CUTTING INSTRUMENT					
OTHER DANGEROUS WEAPON					
STRONG-ARM (HANDS, FISTS)					
TOTAL					
ASSAULT					
FIREARM					
KNIFE OR CUTTING INSTRUMENT					
OTHER DANGEROUS WEAPON					
HANDS, FIST, FEET, AGGRAVATED	6		6	6	
OTHER ASSAULTS - SIMPLE	18		18	12	
TOTAL	24		24	18	
BURGLARY					
FORCIBLE ENTRY					
UNLAWFUL ENTRY - NO FORCE					
ATTEMPTED FORCIBLE ENTRY					
TOTAL					
LARCENY-THEFT					
THEFT (EX MOTOR VEHICLE)	1		1		
TOTAL	1		1		
MOTOR VEHICLE THEFT					
AUTOS					
TRUCKS AND BUSES					
OTHER VEHICLES					
TOTAL					
GRAND TOTAL	25		25	18	

PROPERTY STOLEN BY CLASSIFICATION

Calendar Year: 2010

CLASSIFICATION OF OFFENSES	NUMBER ACTUAL	VALUE OF PR	
AMURRER MANAGEMENTER	OFFENSES	STOLE	=N
MURDER/NONNEG MANSLAUGHTER			
FORCIBLE RAPE			
ROBBERY			
HIGHWAY (STREET, ALLEYS, ETC.)			
COMMERCIAL HOUSE			
GAS OR SERVICE STATION		<del>                                     </del>	
CONVENIENCE STORE			
RESIDENCE			
BANK			
MISCELLANEOUS			
TOTAL ROBBERY			
BURGLARY		1	
RESIDENCE (DWELLING)		1	
NIGHT (6PM-6AM)			
DAY (6AM-6PM)			
UNKNOWN			
NON-RESIDENCE (STORE ETC.)			
NIGHT (6PM-6AM)			
DAY (6AM-6PM)			
UNKNOWN			
TOTAL BURGLARY			
LARCENY-THEFT			
\$200 AND OVER	1	\$ 1,500	
\$50 TO \$200			
UNDER \$50			
TOTAL	1	\$ 1,500	
6X. NATURE OF LARCENIES UNDER ITEM 6			
POCKET-PICKING			
PURSE-SNATCHING			
SHOPLIFTING			
FROM MOTOR VEHICLE			
MOTOR VEHICLE PARTS & ACCESSORIES			
BICYCLES			
FROM BUILDING(EX C&H)			
FROM COIN-OP MACHINES			
ALL OTHER	1		\$ 1,500
TOTAL LARCENY	1		\$ 1,500
MOTOR VEHICLE THEFT			
STOLEN & RECOVERED LOCALLY			
STOLEN LOCALLY & RECOVERED OTHER			
TOTAL STOLEN OTHER & RECOVERED LOCAL			
STOLEN IN OTHER JURIS & RECOVERED LOCALLY			
TOTAL MOTOR VEHICLE THEFT			
GRAND TOTAL	1	\$ 1,500	

### PROPERTY BY TYPE AND VALUE

Type of Property	Monetary Value of Property	Stolen in Your Jurisdiction
(1)	STOLEN (2)	RECOVERED (3)
CURRENCY, NOTES, ETC.	\$ 1,500	
JEWELRY & PRECIOUS METALS		
CLOTHING AND FURS		
LOCALLY STOLEN MOTOR VEHICLE		
OFFICE EQUIPMENT		
TV, RADIOS, CAMERAS, ETC.		
FIREARMS		
HOUSEHOLD GOODS		
CONSUMABLE GOODS		
LIVESTOCK		
MISCELLANEOUS		
GRAND TOTAL	\$ 1,500	

CLASSIFICATIONS UCR SEX 18 19 20 21 22 23 24 28 34 39 40 45 50 50 60 60 70 WIT BLK IND ASM MARGINERAL CONTROL  MARGINERAL CONTROL  F  G  G  G  G  G  G  G  G  G  G  G  G					18 Years of age and over  AGE															DA	re .		
MARSHAUGHTER OTH MARSHA										-													
MANSALACHTER	OF OFFENSES			18	19	20	21	22	23	24									тот	WHT	BLK	IND	ASN
MANSLAUCHTER OYNECLICENCE OR O	MURDER/NONNEG MANSLAUGHTER	01A																					
## APPERINGENCE   F																							
RAPE BY FORCE    Columbia   Colum	MANSLAUGHTER BY NEGLIGENCE	01B	М																				
F			F																				
ROBERY 03 M F	RAPE BY FORCE	02	М																				
AGGRAVATED ASSAULT F F BURGLARY O5 M F F BURGLARY O6 M F F BURGLARY O7 F			F																				
AGGRAVATED AGSAULT  OF F BURGLARY  O	ROBBERY	03	М																				
ASSAULT    F			F																				
BURGLARY 05 M F	AGGRAVATED ASSAULT	04	М	2						2			3						7			7	
F			F																				
LARCENY 06 M F	BURGLARY	05	М																				
MOTOR VEHICLE THEFT  THEFT  TO M M M M M M M M M M M M M M M M M			F																				
MOTOR VEHICLE THEFT  THEFT  TO M  THEFT  THE	LARCENY	06	М																				
THEFT  F  OTHER ASSAULTS  OB  M  OTHER ASSAULTS  OTHER ASSAU			F																				
F	MOTOR VEHICLE THEFT	07	М																				
F			F																				
ARSON 09 M	OTHER ASSAULTS	08	М							3	8		6						17			17	
FORGERY  10 M			F				1			1			1			1			4			4	
FORGERY 10 M F	ARSON	09	М																				
FRAUD  11			F																				
FRAUD  11	FORGERY	10	М																				
F			F																				
EMBEZZLEMENT 12 M	FRAUD	11	М																				
F			F																				
STOLEN PROPERTY    13   M	EMBEZZLEMENT	12	М																				
PROPERTY         F         Image: square squa			F																				
VANDALISM         14         M	STOLEN PROPERTY	13	М																				
F			F																				
WEAPONS         15         M	VANDALISM	14	М																				
F PROSTITUTION 16 M			F																				
PROSTITUTION 16 M	WEAPONS	15	М																				
			F																				
	PROSTITUTION	16	М																				
			F																				

									18 Yeai		e and ov	/er										<b>~</b>	
										AGE											RA		
CLASSIFICATIONS OF OFFENSES	UCR		18	19	20	21	22	23	24	25 29	30 34	35 39	40 44	45 49	50 54	55 59	60 64	65 OV	тот	WHT	BLK	IND	ASN
SEX OFFENSES	17	М																					
		F																					
DRUG/SALE/MAN	180	М																					
		F																					
NARCOTICS	180a	М																					
		F																					
MARIJUANA	180b	М																					
		F																					
SYNTHETIC NARC	180c	М																					
NAKO		F																					
OTHER/NON-	180d	М																					
NARC		F																					
DRUG/POSSESSIO	185	М																					
N		F																					
NARCOTICS	185e																						
		F																					
MARIJUANA	185f																						
		F																					
SYNTHETIC	185g																						
NARC	loog	F																					
OTHER/NON-	185h																						
NARC	16511																						
		F																					
GAMBLING	19	М																					
		F																					
BOOKMAKING	19a	М																					
		F																					
NUMBERS	19b	М																					
		F																					
OTHER GAMBLING	19c	М																					
		F																					
FAMILY/CHILD	20	М																					
		F																					
DRIVING INFLUENCE	21	М										1							1			1	
		F									1								1			1	

### AGENCY: ST. PAUL POLICE DEPARTMENT Calendar Year: 2010

									18 Year			/ei										05	
										AGE											RA	CE	
CLASSIFICATIONS OF OFFENSES	UCR	SEX	18	19	20	21	22	23	24	25 29	30 34	35 39	40 44	45 49	50 54	55 59	60 64	65 OV	тот	WHT	BLK	IND	ASN
LIQUOR LAWS	22	М																					
		F																					
DRUNKENNESS	23	М																					
		F																					
DISORDERLY CONDUCT	24	М																					
		F										1							1			1	
VAGRANCY	25	М																					
		F																					
ALL OTHER	26	М										1			1	1			3		1	2	
		F										1							1			1	
SUSPICION	27	М																					
		F																					
CURFEW	28	М																					
		F																					
TOTAL BY SEX		М	2						5	8		11			1	1			28		1	27	
		F				1			1		1	3			1				7			7	
GRAND TOTAL			2			1			6	8	1	14			2	1			35		1	34	

CLASSIFICATIONS OF OFFENSES   UCR   SEX   Unique   10-12   13-14   15   16   17   TOT   WHT   BLX   NO   ASN			unde	er 18 Ye	ars or a	AC	GE.					RA	CE	
MURDERNONNEG MANSLAUGHTER  D1A  MANSLAUGHTER BY NEGLIGENCE  D1B  M  F  M  M  F  M  M  M  M  M  M  M  M	CLASSIFICATIONS OF OFFENSES	UCR	SEX	Under 10	10-12	13-14	15	16	17	тот	WHT			ASN
MANSLAUGHTER BY NEGLIGENCE    M	MURDER/NONNEG MANSLAUGHTER	01A	М											
F			F											
RAPE BY FORCE  22	MANSLAUGHTER BY NEGLIGENCE	01B	М											
ROBBERY  O3			F											
ROBBERY	RAPE BY FORCE	02	М											
AGGRAVATED ASSAULT  104			F											
AGGRAVATED ASSAULT	ROBBERY	03	М											
BURGLARY  55  M F S S S S S S S S S S S S S S S S S			F											
BURGLARY  05  M F 07  M F 08	AGGRAVATED ASSAULT	04	М											
F			F											
LARCENY  06  M F  07  M  08  F  08  M   BURGLARY	05	М												
F			F											
MOTOR VEHICLE THEFT  07  M 08  M 09  M 00	LARCENY	06	М											
F			F											
OTHER ASSAULTS  08  M  F  08  M  R  R	MOTOR VEHICLE THEFT	07	М											
FORGERY  10  M  M  M  M  M  M  M  M  M  M  M  M  M			F											
ARSON  OP  M  F  OP  N  F  OP  N  OP  N  OP  N  OP  N  OP  N  OP  OP	OTHER ASSAULTS	08	М											
FORGERY  10  M  F  10  M  F  10  M  F  10  M  F  10  M  M  M  M  M  M  M  M  M  M  M  M  M			F											
FORGERY FORGERY  10  M  N  N  N  N  N  N  N  N  N  N  N  N	ARSON	09	М											
FRAUD    F			F											
FRAUD  11	FORGERY	10	М											
F			F											
EMBEZZLEMENT  12  M  F  N  N  N  N  N  N  N  N  N  N  N  N	FRAUD	11	М											
F			F											
STOLEN PROPERTY  13	EMBEZZLEMENT	12	М											
F       M			F											
VANDALISM  14  M  F  N  N  N  N  N  N  N  N  N  N  N  N	STOLEN PROPERTY	13	М											
WEAPONS       15       M<			F											
WEAPONS         15         M         III         III <td>VANDALISM</td> <td>14</td> <td>М</td> <td></td>	VANDALISM	14	М											
F         M			F											
PROSTITUTION 16 M S S S S S S S S S S S S S S S S S S	WEAPONS	15	М											
			F											
F	PROSTITUTION	16	М											
			F											

SEX OFFENSES  180			unde	er 18 Ye	ears of a									
SEX OFFENSES  180						AC	3E					RA	.CE	
F	CLASSIFICATIONS OF OFFENSES	UCR	SEX	Under 10	10-12	13-14	15	16	17	тот	WHT	BLK	IND	ASN
DRUG/SALE/MAN	SEX OFFENSES	17	М											
F														
NARCOTICS    180a   M	DRUG/SALE/MAN	180												
MARIJUANA   180b   M			F											
MARUJUANA    180b   M	NARCOTICS	180a												
SYNTHETIC NARC  180c  F  M  M  M  M  M  M  M  M  M  M  M  M														
SYNTHETIC NARC    180c	MARIJUANA	180b												
F   M   M   M   M   M   M   M   M   M			F											
OTHER/NON-NARC  180  M  F  N  N  N  N  N  N  N  N  N  N  N  N	SYNTHETIC NARC	180c												
F			F											
DRUG/POSSESSION  185	OTHER/NON-NARC	180d	М											
NARCOTICS  1856			F											
NARCOTICS  1856	DRUG/POSSESSION	185	М											
MARIJUANA   185f   M			F											
MARIJUANA  1851	NARCOTICS	185e												
F			F											
SYNTHETIC NARC  1859 M F OTHER/NON-NARC  1859 M F OTHER/NON-NARC  1859 M F OTHER/NON-NARC  1859 M F OTHER/NON-NARC  1859 M OTHER/NON-NARC  1859 M OTHER/NON-NARC  1859 M OTHER/NON-NARC  1859 M OTHER/NON-NARC  1950 M OTHER/NON-NARC  1960 M OTHER/NON-NARC  1970 M OTHER/NON-NARC  1980 M OTHER/NON-NARC	MARIJUANA	185f	М											
F			F											
OTHER/NON-NARC  185h	SYNTHETIC NARC	185g	М											
F			F											
GAMBLING         19         M         IIIIIIIIIIIIIIIIIIIIIIIIIIIIIIIIIIII	OTHER/NON-NARC	185h	М											
F			F											
BOOKMAKING  19a  M F I I I I I I I I I I I I I I I I I	GAMBLING	19	М											
NUMBERS   19b   M			F											
NUMBERS  19b  M  F  0  0  0  0  0  0  0  0  0  0  0  0	BOOKMAKING	19a	М											
F			F											
OTHER GAMBLING  19c  M  F  OTHER GAMBLING  19c  F  OTHER GAMBLING  19c  F  OTHER GAMBLING  19c  OTHER GAMBLING  19c  OTHER GAMBLING  OTHER GAM	NUMBERS	19b	М											
FAMILY/CHILD 20 M			F											
FAMILY/CHILD 20 M	OTHER GAMBLING	19c	М											
F         I			F											
DRIVING INFLUENCE 21 M	FAMILY/CHILD	20	М											
			F											
	DRIVING INFLUENCE	21	М											
			F											

		unac	AGE								RA	CE	
CLASSIFICATIONS OF OFFENSES	UCR	SEX	Under 10	10-12	13-14	15	16	17	тот	WHT	BLK	IND	ASN
LIQUOR LAWS	22	М											
		F											
DRUNKENNESS	23	М											
		F											
DISORDERLY CONDUCT	24	М											
		F											
VAGRANCY	25	М											
		F											
ALL OTHER	26	М											
		F											
SUSPICION	27	М											
		F											
CURFEW	28	М											
		F											
RUN-AWAYS	29	М											
		F											
TOTAL BY SEX		М											
		F											
GRAND TOTAL													

### ARSON OFFENSES KNOWN TO LAW ENFORCEMENT

1	2	3	4	5	6	7	8
Property Classification	Offenses Reported or Known to Police (Include Unfounded and attempts)	Unfounded, i.e. False or Baseless Complaints	Number of Actual Offenses (Column 2 Minus Column 3) (Include Attempts)	Total Offenses Cleared by Arrest or Exceptional Means (Include Column 6)	Number of Clearances Involving Only Persons Under 18 Years of Age	Offenses Where Structures Uninhabited, Abandoned, or not Normally in Use	Estimated Value of Property Damage
STRUCTURAL							
A. Single Occupancy Residential: Houses, Townhouses, Duplexes, etc.							
B. Other Residential: Apartments, Tenements, Flats, Hotels, Motels, Inns, Dormitories, Boarding Houses, etc.							
C. Storage: Barns, Garages, Warehouses, etc.							
D. Industrial/Manufacturing:							
E. Other Commercial: Stores, Restaurants, Offices, etc.							
F. Community/Public: Churches, Jails, Schools, Colleges, Hosptials, etc.							
G. All Other Structure: Out Buildings, Monuments, Buildings Under Constructions, etc.							
TOTAL							
MOBILE							
H. Motor Vehicles: Automoblies, Trucks, Buses, Motorcycles, etc. UCR Definition							
Other Mobile Property:     Trailers, Recreational Vehicles,     Airplanes, Boats, etc.							
TOTAL							
OTHER							
J. TOTAL OTHER Crops, Timber, Fences, Signs, etc.	_						
TOTAL							
GRAND TOTAL							

### Calendar Year: 2010

### LAW ENFORCEMENT OFFICERS KILLED OR ASSAULTED

		Type of Weapon						Туре	of Assig	nment			
	Total		Knife or	Other	Hands, fists,	Two-	One-o veh		Detection Special	tive or assgn.	Oti	her	Officer
	assaults by weapon	Firearm	other cutting instru- ment	danger -ous weapon	feet, etc.	officer vehicle	Alone	Asst	Alone	Ast	Alone	Asst	assaults cleared
Type of Activity	А	В	С	D	Е	F	G	Н	- 1	J	K	L	М
Responding to disturbance calls (family quarrels, person with firearm, etc.													
2. Burglaries in progress or pursuing burglary suspects													
3. Robberies in progress or pursuing robbery suspects													
4. Attempting other arrests													
5. Civil disorder (riot, mass disobedience, etc.)													
6. Handling, transporting, custody of prisoners													
7. Investigating suspicious persons or circumstances													
8. Ambush – no warning													
9. Mentally deranged													
10. Traffic pursuits and stops													
11. All other													
12. TOTAL (1-11)													
13. Number with person injury													
14. Number without personal injury													
		-	•			•							
15. TIME OF ASSAULTS	12 AM	2 AM	4 AM	6 AM	8 AM	10 AM	NOON	2 PM	4 PM	6 PM	8 PM	10 PM	UNK

THIS PAGE INTENTIONALLY LEFT BLANK

### OFFENSES KNOWN TO LAW ENFORCEMENT

(1)	(2)	(3)	(4)	(5)	(6)
Classification of Offense	Offenses Reported	Unfounded Offenses	Actual Offenses	Offenses Cleared	Juveniles Only
CRIMINAL HOMICIDE					
MURDER/NONNEG MANSLAUGHTER					
MANSLAUGHTER BY NEGLIGENCE					
TOTAL					
FORCIBLE RAPE					
RAPE BY FORCE					
ATTEMPTED FORCIBLE RAPE					
TOTAL					
ROBBERY					
FIREARM					
KNIFE/CUTTING INSTRUMENT					
OTHER DANGEROUS WEAPON					
STRONG-ARM (HANDS, FISTS)					
TOTAL					
ASSAULT					
FIREARM	1		1		
KNIFE OR CUTTING INSTRUMENT	2		2		
OTHER DANGEROUS WEAPON					
HANDS, FIST, FEET, AGGRAVATED					
OTHER ASSAULTS - SIMPLE	48		48	18	
TOTAL	51		51	18	
BURGLARY					
FORCIBLE ENTRY	3		3		
UNLAWFUL ENTRY - NO FORCE	7		7	4	1
ATTEMPTED FORCIBLE ENTRY					
TOTAL	10		10	4	1
LARCENY-THEFT					
THEFT (EX MOTOR VEHICLE)	91		91	9	1
TOTAL	91		91	9	1
MOTOR VEHICLE THEFT					
AUTOS	1		1		
TRUCKS AND BUSES					
OTHER VEHICLES					
TOTAL	1		1		
GRAND TOTAL	153		153	31	2

### PROPERTY STOLEN BY CLASSIFICATION

CLASSIFICATION OF OFFENSES	NUMBER OFFE		VALUE OF P	
MURDER/NONNEG MANSLAUGHTER				
FORCIBLE RAPE				
ROBBERY				
HIGHWAY (STREET, ALLEYS, ETC.)				
COMMERCIAL HOUSE				
GAS OR SERVICE STATION				
CONVENIENCE STORE				
RESIDENCE				
BANK				
MISCELLANEOUS				
TOTAL ROBBERY				
BURGLARY				
RESIDENCE (DWELLING)				
NIGHT (6PM-6AM)				
DAY (6AM-6PM)	1			
UNKNOWN				
NON-RESIDENCE (STORE ETC.)				
NIGHT (6PM-6AM)	4		\$ 25	
DAY (6AM-6PM)	5		\$ 1,719	
UNKNOWN			, , -	
TOTAL BURGLARY	10		\$ 1,744	
LARCENY-THEFT			Ψ 1,1 11	
\$200 AND OVER	16		\$ 21,073	
\$50 TO \$200	12		\$ 1,162	
UNDER \$50	63		\$ 201	
TOTAL	91		\$ 22,436	
6X. NATURE OF LARCENIES UNDER ITEM 6			Ψ ==, .σσ	
POCKET-PICKING				
PURSE-SNATCHING				
SHOPLIFTING		1		
FROM MOTOR VEHICLE		14		\$ 2,945
MOTOR VEHICLE PARTS & ACCESSORIES		4		\$ 15
BICYCLES				Ψ.0
FROM BUILDING(EX C&H)		30		\$ 12,644
FROM COIN-OP MACHINES		- 00		Ψ 12,011
ALL OTHER		42		\$ 6,832
		91		\$ 22,436
MOTOR VEHICLE THEFT	1	31		Ψ 22,730
STOLEN & RECOVERED LOCALLY	'			
STOLEN & RECOVERED LOCALLY STOLEN LOCALLY & RECOVERED OTHER				
TOTAL STOLEN OTHER & RECOVERED LOCAL				
STOLEN IN OTHER JURIS & RECOVERED LOCALLY	4			
TOTAL MOTOR VEHICLE THEFT	1		<b>6.04.400</b>	
GRAND TOTAL	102		\$ 24,180	

### PROPERTY BY TYPE AND VALUE

Type of Property	Monetary Value of Property	Stolen in Your Jurisdiction
(1)	STOLEN (2)	RECOVERED (3)
CURRENCY, NOTES, ETC.	\$ 11,098	\$ 8,030
JEWELRY & PRECIOUS METALS	\$ 2,404	
CLOTHING AND FURS		
LOCALLY STOLEN MOTOR VEHICLE		
OFFICE EQUIPMENT	\$ 100	
TV, RADIOS, CAMERAS, ETC.	\$ 1,249	
FIREARMS		
HOUSEHOLD GOODS	\$ 770	
CONSUMABLE GOODS	\$ 413	
LIVESTOCK		
MISCELLANEOUS	\$ 8,146	\$ 210
GRAND TOTAL	\$ 24,180	\$ 8,240

									18 Year	rs of age		/er									RA	CF	
CLASSIFICATIONS OF OFFENSES	UCR		18	19	20	21	22	23	24	25 29	30 34	35 39	40 44	45 49	50 54	55 59	60 64	65 OV	тот	WHT	BLK	IND	ASN
MURDER/NONNEG MANSLAUGHTER	01A	М																					
		F																					
MANSLAUGHTER BY NEGLIGENCE	01B	М																					
		F																					
RAPE BY FORCE	02	М																					
		F																					
ROBBERY	03	М																					
		F																					
AGGRAVATED ASSAULT	04	М				1													1	1			
		F																					
BURGLARY	05	М																					
		F																					
LARCENY	06	М			1					2					1				4	4			
		F				1							1						2	1		1	
MOTOR VEHICLE THEFT	07	М																					
		F																					
OTHER ASSAULTS	08	М			6	4	6	1	1	2	4	1	1	2	1		1		30	19		11	
		F									1	1			1	1			4	3		1	
ARSON	09	М																					
		F																					
FORGERY	10	М																					
		F																					
FRAUD	11	М																					
		F																					
EMBEZZLEMENT	12	М																					
		F																					
STOLEN PROPERTY	13	М																					
I Kol EKI		F																					
VANDALISM	14	М			1		1		1		3								6	6			
		F																					
WEAPONS	15	М								1	1		1			1			4	4			
		F																					
PROSTITUTION	16	М																					
		F																					
	<u> </u>	l	<u> </u>	l	l	ļ	L	L	L	<u> </u>			<u> </u>			<b>I</b>		Ь			l		لـــــا

									18 Year		e and ov	/er										<b>~</b>	
										AGE											RA		
CLASSIFICATIONS OF OFFENSES	UCR		18	19	20	21	22	23	24	25 29	30 34	35 39	40 44	45 49	50 54	55 59	60 64	65 OV	тот	WHT	BLK	IND	ASN
SEX OFFENSES	17	М		1	5														6	6			
		F																					
DRUG/SALE/MAN	180	М																					
		F																					
NARCOTICS	180a	М																					
		F																					
MARIJUANA	180b	М																					
		F																					
SYNTHETIC NARC	180c	М																					
		F																					
OTHER/NON- NARC	180d	М																					
		F																					
DRUG/POSSESSIO N	185	М	2	1								1			1				5	5			
		F	1							1	1								3	1		2	
NARCOTICS	185e	М																					
		F																					
MARIJUANA	185f	М	2	1								1			1				5	5			
		F	1							1	1								3	1		2	
SYNTHETIC NARC	185g	М																					
		F																					
OTHER/NON- NARC	185h	М																					
		F																					
GAMBLING	19	М																					
		F																					
BOOKMAKING	19a	М																					
		F																					
NUMBERS	19b	М																					
		F																					
OTHER GAMBLING	19c	М																					
		F																					
FAMILY/CHILD	20	М				1			1		1								3	2		1	
		F					1			1									2		1		1
DRIVING INFLUENCE	21	М	1	1		2		1		2	4	3	4	5	1	1	1		26	21		5	
		F					1	1		1	1			2	3				9	9			

#### AGENCY: SEWARD POLICE DEPARTMENT Calendar Year: 2010

										AGE											RA	CE	
CLASSIFICATIONS OF OFFENSES	UCR	SEX	18	19	20	21	22	23	24	25 29	30 34	35 39	40 44	45 49	50 54	55 59	60 64	65 OV	тот	WHT	BLK	IND	ASN
LIQUOR LAWS	22	М			1		1						1						3	3			
		F		1						1									2			2	
DRUNKENNESS	23	М																					
		F																					
DISORDERLY CONDUCT	24	М			1		1			2	2		1						7	4		3	
		F								1									1			1	
VAGRANCY	25	М																					
		F																					
ALL OTHER	26	М	2	3	5	4		3	2	3	4	2	4	4	8				44	33	3	8	
		F	1		2			1		4	1	1	1		1	1			13	11		2	
SUSPICION	27	М																					
		F																					
CURFEW	28	М																					
		F																					
TOTAL BY SEX		М	5	6	20	12	9	5	5	12	19	7	12	11	12	2	2		139	108	3	28	
		F	2	1	2	1	2	2		9	4	2	2	2	5	2			36	25	1	9	1
GRAND TOTAL			7	7	22	13	11	7	5	21	23	9	14	13	17	4	2		175	133	4	37	1

F			AGE								RACE					
F	CLASSIFICATIONS OF OFFENSES	UCR	SEX	Under 10	10-12	13-14	15	16	17	тот	WHT	BLK	IND	ASN		
MANSLAUGHTER BY NEGLIGENCE  O1B  M  F  O2  M  F  O3  M  F  O4  M  F  O5  M  O5  M  O5  M  O5  M  O7  O7	MURDER/NONNEG MANSLAUGHTER	01A	М													
F			F													
RAPE BY FORCE  02	MANSLAUGHTER BY NEGLIGENCE	01B	М													
F			F													
ROBBERY  03	RAPE BY FORCE	02	М													
AGGRAVATED ASSAULT  04  M F F BURGLARY  05  M 1 1 2 3 3 3  F F BURGLARY  06  M F BURGLARY  07  M F BURGLARY  08  M 1 1 2 3 3 3  D F BURGLARY  09  M F BURGLARY  09  M F BURGLARY  09  M F BURGLARY  09  M F BURGLARY  09  M F BURGLARY  09  M F BURGLARY  09  M F BURGLARY  09  M F BURGLARY  09  M F BURGLARY  09  M F BURGLARY  09  M F BURGLARY  09  M F BURGLARY  09  M F BURGLARY  09  M BURGLARY  11  M			F													
AGGRAVATED ASSAULT  04	ROBBERY	03	М													
BURGLARY  05			F													
BURGLARY  05	AGGRAVATED ASSAULT	04	М													
F			F													
ARCENY  06	BURGLARY	05	М					1	2	3	3					
F			F													
MOTOR VEHICLE THEFT  07	LARCENY	06	М					1	2	3	3					
THE ASSAULTS  OTHER ASSAULTS			F													
OTHER ASSAULTS  08	MOTOR VEHICLE THEFT	07	М													
F 1 1 1 1 1 1			F													
ARSON  09  M  F  09  M  M  M  M  M  M  M  M  M  M  M  M  M	OTHER ASSAULTS	08	М			1		1	1	3	3					
FORGERY  10 M  F  F  F  F  F  F  F  F  F  F  F  F  F			F					1		1	1					
FORGERY  10  M  F  F  11  M  F  11  M  F  12  M  F  13  M  F  STOLEN PROPERTY  13  M  F  VANDALISM  14  M  F  M  F  M  F  M  M  F  M  M  M  M	ARSON	09	М													
FRAUD  11			F													
FRAUD  11	FORGERY	10	М													
F			F													
EMBEZZLEMENT         12         M         Image: square s	FRAUD	11	М													
F			F													
STOLEN PROPERTY	EMBEZZLEMENT	12	М													
F			F													
VANDALISM         14         M         Image: Market of the content of the c	STOLEN PROPERTY	13	М													
F			F													
WEAPONS         15         M         Image: Market of the control of the con	VANDALISM	14	М													
PROSTITUTION 16 M			F													
PROSTITUTION 16 M	WEAPONS	15	М													
			F													
F	PROSTITUTION	16	М													
			F													

		dilde	er 18 Ye	ais 0i 6	AC	20				RACE					
				l				<u> </u>							
CLASSIFICATIONS OF OFFENSES	UCR	SEX	10	10-12	13-14	15	16	17	TOT	WHT	BLK	IND	ASN		
SEX OFFENSES	17	M													
		F													
DRUG/SALE/MAN	180	M													
		F													
NARCOTICS	180a	M													
		F													
MARIJUANA	180b	M													
		F													
SYNTHETIC NARC	180c	M													
		F													
OTHER/NON-NARC	180d	M													
		F													
DRUG/POSSESSION	185	M													
		F						1	1	1					
NARCOTICS	185e	M													
		F													
MARIJUANA	185f	M													
		F						1	1	1					
SYNTHETIC NARC	185g	M													
		F													
OTHER/NON-NARC	185h	M													
		F													
GAMBLING	19	M													
		F													
BOOKMAKING	19a	M													
		F													
NUMBERS	19b	M													
NOWBERG	190	F													
OTHER CAMPLING	40-														
OTHER GAMBLING	19c	М													
544W.V/QLW.D		F													
FAMILY/CHILD	20	М													
		F													
DRIVING INFLUENCE	21	М						1	1			1			
		F													

				.ar5 0r a	AG	BE			RACE					
CLASSIFICATIONS OF OFFENSES	UCR	SEX	Under 10	10-12	13-14	15	16	17	тот	WHT	BLK	IND	ASN	
LIQUOR LAWS	22	М												
		F												
DRUNKENNESS	23	М												
		F												
DISORDERLY CONDUCT	24	М												
		F												
VAGRANCY	25	М												
		F												
ALL OTHER	26	М			1		1		2	2				
		F												
SUSPICION	27	М												
		F												
CURFEW	28	М												
		F												
RUN-AWAYS	29	М												
		F												
TOTAL BY SEX		М			2		4	6	12	11		1		
		F					1	1	2	2				
GRAND TOTAL					2		5	7	14	13		1		

### ARSON OFFENSES KNOWN TO LAW ENFORCEMENT

1	2	3	4	5	6	7	8
Property Classification	Offenses Reported or Known to Police (Include Unfounded and attempts)	Unfounded, i.e. False or Baseless Complaints	Number of Actual Offenses (Column 2 Minus Column 3) (Include Attempts)	Total Offenses Cleared by Arrest or Exceptional Means (Include Column 6)	Number of Clearances Involving Only Persons Under 18 Years of Age	Offenses Where Structures Uninhabited, Abandoned, or not Normally in Use	Estimated Value of Property Damage
STRUCTURAL							
A. Single Occupancy Residential: Houses, Townhouses, Duplexes, etc.							
B. Other Residential: Apartments, Tenements, Flats, Hotels, Motels, Inns, Dormitories, Boarding Houses, etc.							
C. Storage: Barns, Garages, Warehouses, etc.							
D. Industrial/Manufacturing:							
E. Other Commercial: Stores, Restaurants, Offices, etc.							
F. Community/Public: Churches, Jails, Schools, Colleges, Hosptials, etc.							
G. All Other Structure: Out Buildings, Monuments, Buildings Under Constructions, etc.							
TOTAL							
MOBILE							
H. Motor Vehicles: Automoblies, Trucks, Buses, Motorcycles, etc. UCR Definition							
Other Mobile Property:     Trailers, Recreational Vehicles,     Airplanes, Boats, etc.							
TOTAL							
OTHER							
J. TOTAL OTHER Crops, Timber, Fences, Signs, etc.							
TOTAL							
GRAND TOTAL							

### LAW ENFORCEMENT OFFICERS KILLED OR ASSAULTED

		Ту	pe of W	/eapon		Type of Assignment							
	Total		Knife or	Other	Hands, fists,	Two-	One-o veh		Detection Special	tive or assgn.	Oti	her	Officer
	assaults by weapon	Firearm	other cutting instru- ment	danger -ous weapon	feet, etc.	officer vehicle	Alone	Asst	Alone	Ast	Alone	Asst	assaults cleared
Type of Activity	А	В	С	D	Е	F	G	Н	- 1	J	K	L	М
Responding to disturbance calls (family quarrels, person with firearm, etc.													
2. Burglaries in progress or pursuing burglary suspects													
3. Robberies in progress or pursuing robbery suspects													
4. Attempting other arrests													
5. Civil disorder (riot, mass disobedience, etc.)													
6. Handling, transporting, custody of prisoners													
7. Investigating suspicious persons or circumstances													
8. Ambush – no warning													
9. Mentally deranged													
10. Traffic pursuits and stops													
11. All other													
12. TOTAL (1-11)													
13. Number with person injury													
14. Number without personal injury													
		-	•			•							
15. TIME OF ASSAULTS	12 AM	2 AM	4 AM	6 AM	8 AM	10 AM	NOON	2 PM	4 PM	6 PM	8 PM	10 PM	UNK

THIS PAGE INTENTIONALLY LEFT BLANK

### OFFENSES KNOWN TO LAW ENFORCEMENT

(1)	(2)	(3)	(4)	(5)	(6)
Classification of Offense	Offenses Reported	Unfounded Offenses	Actual Offenses	Offenses Cleared	Juveniles Only
CRIMINAL HOMICIDE					
MURDER/NONNEG MANSLAUGHTER					
MANSLAUGHTER BY NEGLIGENCE					
TOTAL					
FORCIBLE RAPE					
RAPE BY FORCE	6	3	3	1	
ATTEMPTED FORCIBLE RAPE					
TOTAL	6	3	3	1	
ROBBERY					
FIREARM	1		1		
KNIFE/CUTTING INSTRUMENT					
OTHER DANGEROUS WEAPON					
STRONG-ARM (HANDS, FISTS)	1		1		
TOTAL	2		2		
ASSAULT					
FIREARM	9		9	9	
KNIFE OR CUTTING INSTRUMENT	6		6	5	1
OTHER DANGEROUS WEAPON	11		11	8	1
HANDS, FIST, FEET, AGGRAVATED	2		2	2	
OTHER ASSAULTS - SIMPLE	49	1	48	31	7
TOTAL	77	1	76	55	9
BURGLARY					
FORCIBLE ENTRY	10		10		
UNLAWFUL ENTRY - NO FORCE	8		8	1	
ATTEMPTED FORCIBLE ENTRY	1		1	1	
TOTAL	19		19	2	
LARCENY-THEFT					
THEFT (EX MOTOR VEHICLE)	190	8	182	38	12
TOTAL	190	8	182	38	12
MOTOR VEHICLE THEFT					
AUTOS	16	4	12	5	
TRUCKS AND BUSES	2		2		
OTHER VEHICLES	7		7	1	
TOTAL	25	4	21	6	
GRAND TOTAL	319	16	303	102	21

### PROPERTY STOLEN BY CLASSIFICATION

CLASSIFICATION OF OFFENSES	NUMBER OFFE		VALUE OF PI STOL	
MURDER/NONNEG MANSLAUGHTER				
FORCIBLE RAPE	3			
ROBBERY				
HIGHWAY (STREET, ALLEYS, ETC.)				
COMMERCIAL HOUSE				
GAS OR SERVICE STATION				
CONVENIENCE STORE				
RESIDENCE	1			
BANK				
MISCELLANEOUS	1		\$ 70	
TOTAL ROBBERY	2		\$ 70	
BURGLARY				
RESIDENCE (DWELLING)				
NIGHT (6PM-6AM)	4		\$ 1,300	
DAY (6AM-6PM)	5		\$ 1,359	
UNKNOWN				
NON-RESIDENCE (STORE ETC.)				
NIGHT (6PM-6AM)	5		\$ 764	
DAY (6AM-6PM)	5		\$ 1,000	
UNKNOWN				
TOTAL BURGLARY	19		\$ 4,423	
LARCENY-THEFT				
\$200 AND OVER	62		\$ 45,213	
\$50 TO \$200	31		\$ 3,102	
UNDER \$50	89		\$ 400	
TOTAL	182		\$ 48,715	
6X. NATURE OF LARCENIES UNDER ITEM 6				
POCKET-PICKING		3		\$ 789
PURSE-SNATCHING				
SHOPLIFTING		20		\$ 391
FROM MOTOR VEHICLE		32		\$ 16,551
MOTOR VEHICLE PARTS & ACCESSORIES		4		\$ 4,030
BICYCLES		35		\$ 7,016
FROM BUILDING(EX C&H)		40		\$ 10,284
FROM COIN-OP MACHINES				
ALL OTHER		48		\$ 9,654
TOTAL LARCENY		182		\$ 48,715
MOTOR VEHICLE THEFT	21		\$ 95,522	, -
STOLEN & RECOVERED LOCALLY	11		. ,-	
STOLEN LOCALLY & RECOVERED OTHER				
TOTAL STOLEN OTHER & RECOVERED LOCAL	11			
STOLEN IN OTHER JURIS & RECOVERED LOCALLY	• • •			
TOTAL MOTOR VEHICLE THEFT	21		\$ 95,522	

### PROPERTY BY TYPE AND VALUE

Type of Property	Monetary Value of Property	Stolen in Your Jurisdiction
(1)	STOLEN (2)	RECOVERED (3)
CURRENCY, NOTES, ETC.	\$ 5,011	\$ 800
JEWELRY & PRECIOUS METALS	\$ 2,895	\$ 10
CLOTHING AND FURS	\$ 1,610	\$ 439
LOCALLY STOLEN MOTOR VEHICLE	\$ 91,500	\$ 76,500
OFFICE EQUIPMENT		
TV, RADIOS, CAMERAS, ETC.	\$ 6,549	\$ 890
FIREARMS	\$ 3,100	
HOUSEHOLD GOODS	\$ 400	
CONSUMABLE GOODS	\$ 990	\$ 20
LIVESTOCK		
MISCELLANEOUS	\$ 36,675	\$ 3,036
GRAND TOTAL	\$ 148,730	\$ 81,695

				AGE													RA	CE					
CLASSIFICATIONS OF OFFENSES	UCR	SEX	18	19	20	21	22	23	24	25 29	30 34	35 39	40 44	45 49	50 54	55 59	60 64	65 OV	тот	WHT	BLK	IND	ASN
MURDER/NONNEG MANSLAUGHTER	01A	М								23	34	39	44	49	34	33	04	OV					
IW WOLKOOTT ER		F												1					1				1
MANSLAUGHTER BY NEGLIGENCE	01B	М																					
		F																					
RAPE BY FORCE	02	М																					
		F																					
ROBBERY	03	М																					
		F																					
AGGRAVATED ASSAULT	04	M				2		2		3	2		1	1	1				12	7		5	
		F												1					1			1	
BURGLARY	05	М																					
		F																					
LARCENY	06	М			1		2			2	2			2		1			10	5		5	
		F								2		2		1					5	2		3	
MOTOR VEHICLE THEFT	07	М				2		1			1					1			5	2		3	
		F																					
OTHER ASSAULTS	08	М	1		1	2	1	1		7	3	1	5	4	5	2			33	18		14	1
12001		F	1	1						6	1	3	2	1	1				16	9		7	
ARSON	09	М																					
FORGERY	10	F M																					
PORGERT	10	F								1									1			1	
FRAUD	11	M								'												,	
	''	F								1									1			1	
EMBEZZLEMENT	12	М																					
		F																					
STOLEN	13	М																					
PROPERTY		F																					
VANDALISM	14	М												1					1			1	
		F																					
WEAPONS	15	М		1						1	1		2					1	6	6			
		F												1					1			1	
PROSTITUTION	16	М																					
		F																					
				l	<b>!</b>	L		Ь	<u> </u>	ı			<b>!</b>	<b>!</b>	I		l						

		1	18 Years of age and over  AGE																				
										AGE											RA	CE	
CLASSIFICATIONS OF OFFENSES	UCR		18	19	20	21	22	23	24	25 29	30 34	35 39	40 44	45 49	50 54	55 59	60 64	65 OV	тот	WHT	BLK	IND	ASN
SEX OFFENSES	17	М																					
		F																					
DRUG/SALE/MAN	180	М																					
		F																					
NARCOTICS	180a	М																					
		F																					
MARIJUANA	180b	М																					
		F																					
SYNTHETIC NARC	180c	М																					
		F																					
OTHER/NON- NARC	180d	М																					
NAICO		F																					
DRUG/POSSESSIO N	185	М	4	4	1		2		1	1		1		1	1				16	11		5	
IN I		F	1							2		1				1			5	1		4	
NARCOTICS	185e	М																					
		F																					
MARIJUANA	185f	М	4	2	1		2		1	1		1		1	1				14	10		4	
		F	1							1		1				1			4	1		3	
SYNTHETIC	185g	М		2															2	1		1	
NARC		F								1									1			1	
OTHER/NON-	185h	М																					
NARC		F																					
GAMBLING	19	М																					
		F																					
BOOKMAKING	19a	М																					
		F																					
NUMBERS	19b	М																					
		F																					
OTHER	19c	М																					
GAMBLING		F																					
FAMILY/CHILD	20	M																					
	20	F																					
DRIVING	21	М				1		6	2	6	9	7	1	2	5	3	2	3	47	36		11	
INFLUENCE	- '							U							3								
		F				1				3	3	3	1			1	1	1	14	7		7	

### AGENCY: SITKA POLICE DEPARTMENT Calendar Year: 2010

										AGE											RA	CE	
CLASSIFICATIONS OF OFFENSES	UCR	SEX	18	19	20	21	22	23	24	25 29	30 34	35 39	40 44	45 49	50 54	55 59	60 64	65 OV	тот	WHT	BLK	IND	ASN
LIQUOR LAWS	22	М	7	10	15			1		1			1	3			1		39	20		18	1
		F	4	4	4							1							13	5		8	
DRUNKENNESS	23	М																					
		F																					
DISORDERLY CONDUCT	24	М	1			1	3				1	1	1	3			1		12	4		8	
		F								3				1					4	1		3	
VAGRANCY	25	М																					
		F																					
ALL OTHER	26	М		4	2	3	5	7	3	8	10		8	9	6	4	5	4	78	43	2	33	
		F		1		1			1	7	2	2				1			15	10		5	
SUSPICION	27	М																					
		F																					
CURFEW	28	М																					
		F																					
TOTAL BY SEX		М	13	19	20	11	13	18	6	29	29	10	19	26	18	11	9	8	259	152	2	103	2
		F	6	6	4	2			1	25	6	12	3	6	1	3	1	1	77	35		41	1
GRAND TOTAL			19	25	24	13	13	18	7	54	35	22	22	32	19	14	10	9	336	187	2	144	3

F			under 18 Years of age  AGE									RA	CE	
F	CLASSIFICATIONS OF OFFENSES	UCR	SEX	Under 10	10-12	13-14	15	16	17	тот	WHT	BLK	IND	ASN
MANSLAUGHTER BY NEGLIGENCE 01B M F	MURDER/NONNEG MANSLAUGHTER	01A	М											
F			F											
RAPE BY FORCE  02	MANSLAUGHTER BY NEGLIGENCE	01B	М											
F			F											
ROBBERY  03	RAPE BY FORCE	02	М											
AGGRAVATED ASSAULT  04  M F F BURGLARY  05  M F F 1 1 1 1 1 3 11 8 3 3 1 2 2 1 1 5 5 5 1 1 1 1 1 1 1 1 1 1 1 1			F											
AGGRAVATED ASSAULT  04	ROBBERY	03	М											
BURGLARY  05			F											
BURGLARY  05  M  F  10  11  13  11  33  11  33  11  2  MOTOR VEHICLE THEFT  07  M  F  11  11  11  11  11  11  11  11	AGGRAVATED ASSAULT	04	М											
F			F											
ARCENY  06	BURGLARY	05	М											
F 1 1 1 1 1 2			F											
MOTOR VEHICLE THEFT  07	LARCENY	06	М		1	3	1	3	3	11	8		3	
THE ASSAULTS  OTHER ASSAULTS			F			1	1	1		3	1		2	
OTHER ASSAULTS  08	MOTOR VEHICLE THEFT	07	М											
F 1 1 2 1 5 5 5 1 1 1 2 1 5 5 5 1 1 1 1 2 1 5 5 5 1 1 1 1			F											
ARSON  09  M  F  09  M  F  00  M  M  M  M  M  M  M  M  M  M  M  M	OTHER ASSAULTS	08	М			1	1	1	1	4	1	1	2	
FORGERY  10  M  F  F  10  M  F  F  11  M  F  12  M  F  13  M  F  14  M  14  M  14  M  15  M  16  M  M  16  M  M  18  M  19  M  10  M  1			F			1	1	2	1	5			5	
FORGERY  10  M  F  F  11  M  F  11  M  F  12  M  F  13  M  F  13  M  F  14  M  F  15  M  M  M  M  M  M  M  M  M  M  M  M  M	ARSON	09	М											
FRAUD  11			F											
FRAUD  11	FORGERY	10	М											
F			F											
EMBEZZLEMENT  12	FRAUD	11	М											
F			F											
STOLEN PROPERTY         13         M         Image: square squar	EMBEZZLEMENT	12	М											
F			F											
VANDALISM         14         M         2         2         2           F         Internal of the state of the	STOLEN PROPERTY	13	М											
F			F											
WEAPONS         15         M         Image: Market of the control of the con	VANDALISM	14	М					2		2			2	
PROSTITUTION 16 M STATE OF THE			F											
PROSTITUTION 16 M	WEAPONS	15	М											
			F											
F	PROSTITUTION	16	М											
			F											

		unde	er 18 Ye	ais oi a	AC	25					DΛ	CE	
0, 100,510,1510,10,05,055,1050		051/	Under	<u> </u>						\A(! !=			100
CLASSIFICATIONS OF OFFENSES	UCR	SEX	10	10-12		15	16	17	тот	WHT	BLK	IND	ASN
SEX OFFENSES	17	М			1				1	1			
		F											
DRUG/SALE/MAN	180	М											
		F											
NARCOTICS	180a	М											
		F											
MARIJUANA	180b	М											
		F											
SYNTHETIC NARC	180c	М											
		F											
OTHER/NON-NARC	180d	М											
		F											
DRUG/POSSESSION	185	М						4	4	3		1	
		F			1			1	2			2	
NARCOTICS	185e	М											
		F											
MARIJUANA	185f	М						4	4	3		1	
		F			1			1	2			2	
SYNTHETIC NARC	185g	М											
		F											
OTHER/NON-NARC	185h	М											
		F											
GAMBLING	19	М											
		F											
BOOKMAKING	19a	М											
		F											
NUMBERS	19b	М											
		F											
OTHER GAMBLING	19c	M											
S.HER GAMBERTO	1.50	F											
FAMILY/CHILD	20	М											
I AWILI/OHILD	20												
DDIVINO INFLUENCE	1 2	F											
DRIVING INFLUENCE	21	M											
		F						1	1	1			

			10 10		AG	BE .					RA	CE	
CLASSIFICATIONS OF OFFENSES	UCR	SEX	Under 10	10-12	13-14	15	16	17	тот	WHT	BLK	IND	ASN
LIQUOR LAWS	22	М			1		3	4	8	6		2	
		F			2	4	1	3	10			10	
DRUNKENNESS	23	М											
		F											
DISORDERLY CONDUCT	24	М											
		F											
VAGRANCY	25	М											
		F											
ALL OTHER	26	М		2		3	3	3	11	10		1	
		F		1				2	3	2		1	
SUSPICION	27	М											
		F											
CURFEW	28	М											
		F											
RUN-AWAYS	29	М											
		F											
TOTAL BY SEX		М		3	6	5	12	15	41	29	1	11	
		F		1	5	6	4	8	24	4		20	
GRAND TOTAL				4	11	11	16	23	65	33	1	31	

### ARSON OFFENSES KNOWN TO LAW ENFORCEMENT

1	2	3	4	5	6	7	8
Property Classification	Offenses Reported or Known to Police (Include Unfounded and attempts)	Unfounded, i.e. False or Baseless Complaints	Number of Actual Offenses (Column 2 Minus Column 3) (Include Attempts)	Total Offenses Cleared by Arrest or Exceptional Means (Include Column 6)	Number of Clearances Involving Only Persons Under 18 Years of Age	Offenses Where Structures Uninhabited, Abandoned, or not Normally in Use	Estimated Value of Property Damage
STRUCTURAL							
A. Single Occupancy Residential: Houses, Townhouses, Duplexes, etc.	1		1			1	\$2,000
B. Other Residential: Apartments, Tenements, Flats, Hotels, Motels, Inns, Dormitories, Boarding Houses, etc.							
C. Storage: Barns, Garages, Warehouses, etc.							
D. Industrial/Manufacturing:							
E. Other Commercial: Stores, Restaurants, Offices, etc.							
F. Community/Public: Churches, Jails, Schools, Colleges, Hosptials, etc.							
G. All Other Structure: Out Buildings, Monuments, Buildings Under Constructions, etc.							
TOTAL	1		1			1	\$2,000
MOBILE							
H. Motor Vehicles: Automoblies, Trucks, Buses, Motorcycles, etc. UCR Definition							
I. Other Mobile Property: Trailers, Recreational Vehicles, Airplanes, Boats, etc.							
TOTAL							
OTHER							
J. TOTAL OTHER Crops, Timber, Fences, Signs, etc.							
TOTAL							
GRAND TOTAL	1		1			1	\$2,000

#### LAW ENFORCEMENT OFFICERS KILLED OR ASSAULTED

		Ту	pe of W	/eapon				Туре	of Assig	nment			
	Total		Knife or	Other	Hands, fists,	Two-	One-o veh		Detec special	tive or assgn.	Oti	her	Officer
	assaults by weapon	Firearm	other cutting instru- ment	danger -ous weapon	feet, etc.	officer vehicle	Alone	Asst	Alone	Ast	Alone	Asst	assaults cleared
Type of Activity	Α	В	С	D	Е	F	G	Н	I	J	K	L	М
Responding to disturbance calls (family quarrels, person with firearm, etc.													
2. Burglaries in progress or pursuing burglary suspects													
3. Robberies in progress or pursuing robbery suspects													
4. Attempting other arrests	5			1	4		3	2					4
5. Civil disorder (riot, mass disobedience, etc.)													
6. Handling, transporting, custody of prisoners													
7. Investigating suspicious persons or circumstances													
8. Ambush – no warning													
9. Mentally deranged													
10. Traffic pursuits and stops													
11. All other	1				1		1						1
12. TOTAL (1-11)	6			1	5		4	2					5
13. Number with person injury	2				2								
14. Number without personal injury	4			1	3								
						ı							
15. TIME OF ASSAULTS	12 AM	2 AM	4 AM	6 AM	8 AM	10 AM	NOON	2 PM	4 PM	6 PM	8 PM	10 PM	UNK
	4									1	1		

THIS PAGE INTENTIONALLY LEFT BLANK

#### OFFENSES KNOWN TO LAW ENFORCEMENT

(1)	(2)	(3)	(4)	(5)	(6)
Classification of Offense	Offenses Reported	Unfounded Offenses	Actual Offenses	Offenses Cleared	Juveniles Only
CRIMINAL HOMICIDE					
MURDER/NONNEG MANSLAUGHTER					
MANSLAUGHTER BY NEGLIGENCE					
TOTAL					
FORCIBLE RAPE					
RAPE BY FORCE					
ATTEMPTED FORCIBLE RAPE					
TOTAL					
ROBBERY					
FIREARM					
KNIFE/CUTTING INSTRUMENT					
OTHER DANGEROUS WEAPON					
STRONG-ARM (HANDS, FISTS)					
TOTAL					
ASSAULT					
FIREARM					
KNIFE OR CUTTING INSTRUMENT					
OTHER DANGEROUS WEAPON					
HANDS, FIST, FEET, AGGRAVATED	3		3		
OTHER ASSAULTS - SIMPLE					
TOTAL	3		3		
BURGLARY					
FORCIBLE ENTRY	2		2		
UNLAWFUL ENTRY - NO FORCE	2		2		
ATTEMPTED FORCIBLE ENTRY	1		1		
TOTAL	5		5		
LARCENY-THEFT					
THEFT (EX MOTOR VEHICLE)	26	5	21		
TOTAL	26	5	21		
MOTOR VEHICLE THEFT					
AUTOS	3	2	1		
TRUCKS AND BUSES					
OTHER VEHICLES					
TOTAL	3	2	1		
GRAND TOTAL	37	7	30		

# AGENCY: SKAGWAY POLICE DEPARTMENT PROPERTY STOLEN BY CLASSIFICATION

CLASSIFICATION OF OFFENSES	NUMBER OFFE		VALUE OF PI STOL	
MURDER/NONNEG MANSLAUGHTER				
FORCIBLE RAPE				
ROBBERY				
HIGHWAY (STREET, ALLEYS, ETC.)				
COMMERCIAL HOUSE				
GAS OR SERVICE STATION				
CONVENIENCE STORE				
RESIDENCE				
BANK				
MISCELLANEOUS				
TOTAL ROBBERY				
BURGLARY				
RESIDENCE (DWELLING)				
NIGHT (6PM-6AM)	1		\$ 357	
DAY (6AM-6PM)				
UNKNOWN	4		\$ 1,120	
NON-RESIDENCE (STORE ETC.)				
NIGHT (6PM-6AM)				
DAY (6AM-6PM)				
UNKNOWN				
TOTAL BURGLARY	5		\$ 1,477	
LARCENY-THEFT				
\$200 AND OVER	11		\$ 16,879	
\$50 TO \$200	6		\$ 567	
UNDER \$50	4		\$ 90	
TOTAL	21		\$ 17,536	
6X. NATURE OF LARCENIES UNDER ITEM 6				
POCKET-PICKING		2		\$ 850
PURSE-SNATCHING				
SHOPLIFTING		9		\$ 8,506
FROM MOTOR VEHICLE		3		\$ 305
MOTOR VEHICLE PARTS & ACCESSORIES				
BICYCLES				
FROM BUILDING(EX C&H)		2		\$ 6,628
FROM COIN-OP MACHINES				
ALL OTHER		5		\$ 1,247
TOTAL LARCENY		21		\$ 17,536
MOTOR VEHICLE THEFT	1		\$ 1,300	·
STOLEN & RECOVERED LOCALLY				
STOLEN LOCALLY & RECOVERED OTHER				
TOTAL STOLEN OTHER & RECOVERED LOCAL				
STOLEN IN OTHER JURIS & RECOVERED LOCALLY				
TOTAL MOTOR VEHICLE THEFT	1		\$ 1,300	
GRAND TOTAL	27		\$ 20,313	

### PROPERTY BY TYPE AND VALUE

Type of Property	Monetary Value of Property	Stolen in Your Jurisdiction
(1)	STOLEN (2)	RECOVERED (3)
CURRENCY, NOTES, ETC.	\$ 842	
JEWELRY & PRECIOUS METALS	\$ 7,674	\$ 6,203
CLOTHING AND FURS	\$ 180	\$ 150
LOCALLY STOLEN MOTOR VEHICLE	\$ 1,300	\$ 1,300
OFFICE EQUIPMENT	\$ 1,000	
TV, RADIOS, CAMERAS, ETC.	\$ 725	
FIREARMS		
HOUSEHOLD GOODS		
CONSUMABLE GOODS	\$ 107	
LIVESTOCK		
MISCELLANEOUS	\$ 8,485	\$ 1,650
GRAND TOTAL	\$ 20,313	\$ 9,303

				18 Years of age and over  AGE																RA	CF		
CLASSIFICATIONS OF OFFENSES	UCR		18	19	20	21	22	23	24	25 29	30 34	35 39	40 44	45 49	50 54	55 59	60 64	65 OV	тот	WHT	BLK	IND	ASN
MURDER/NONNEG MANSLAUGHTER	01A	М																					
		F																					
MANSLAUGHTER BY NEGLIGENCE	01B	М																					
		F																					
RAPE BY FORCE	02	М																					
		F																					
ROBBERY	03	М																					
		F																					
AGGRAVATED ASSAULT	04	М										1				1			2	1	1		
		F																					
BURGLARY	05	М																					
		F																					
LARCENY	06	М																					
		F																					
MOTOR VEHICLE THEFT	07	М																					
		F																					
OTHER ASSAULTS	08	М																					
		F																					
ARSON	09	М																					
		F																					
FORGERY	10	М																					
		F																					
FRAUD	11	М																					
		F																					
EMBEZZLEMENT	12	М																					
		F																					
STOLEN PROPERTY	13	М																					
I KOI EKI I		F																					
VANDALISM	14	М																					
		F																					
WEAPONS	15	М																					
		F																					
PROSTITUTION	16	М																					
		F																					
	<u> </u>					L	L	L	L	L				<u> </u>	ļ	L							ш

									18 Yea	rs of age		/er									RA	CE.	
CLASSIFICATIONS OF OFFENSES			18	19	20	21	22	23	24	25 29	30 34	35 39	40 44	45 49	50 54	55 59	60 64	65 OV	тот	WHT	BLK	IND	ASN
SEX OFFENSES	17	М																					
		F																					
DRUG/SALE/MAN	180	М																					
		F																					
NARCOTICS	180a	М																					
		F																					
MARIJUANA	180b	М																					
		F																					
SYNTHETIC NARC	180c	М																					
		F																					
OTHER/NON- NARC	180d	М																					
		F																					
DRUG/POSSESSIO N	185	М																					
		F																					
NARCOTICS	185e	М																					
		F																					
MARIJUANA	185f	М																					
		F																					
SYNTHETIC NARC	185g	М																					
		F																					
OTHER/NON- NARC	185h	М																					
		F																					
GAMBLING	19	М																					
		F																					
BOOKMAKING	19a	М																					
		F																					
NUMBERS	19b	М																					
		F																					
OTHER GAMBLING	19c	М																					
O/ WIDEII4O		F																					
FAMILY/CHILD	20	М																					
		F																					
DRIVING INFLUENCE	21	М							1	1									2	2			
IIVI LULINGE		F								1									1	1			
	<u> </u>	L									<u> </u>					L	L	L					

#### AGENCY: SKAGWAY POLICE DEPARTMENT Calendar Year: 2010

									10 Teal	s or age		/61										05	
										AGE											RA	CE	
CLASSIFICATIONS OF OFFENSES	UCR	SEX	18	19	20	21	22	23	24	25 29	30 34	35 39	40 44	45 49	50 54	55 59	60 64	65 OV	тот	WHT	BLK	IND	ASN
LIQUOR LAWS	22	М	3	1															4	4			
		F																					
DRUNKENNESS	23	М																					
		F																					
DISORDERLY CONDUCT	24	М																					
		F									1								1	1			
VAGRANCY	25	М																					
		F																					
ALL OTHER	26	М				1			1		1								3	2	1		
		F											1			1			2	2			
SUSPICION	27	М																					
		F																					
CURFEW	28	М																					
		F																					
TOTAL BY SEX		М	3	1		1			2	1	1	1				1			11	9	2		
		F								1	1		1			1			4	4			
GRAND TOTAL			3	1		1			2	2	2	1	1			2			15	13	2		

F			unde	er 18 Ye	ars or a	AC	SE .					RA	CE	
F	CLASSIFICATIONS OF OFFENSES	UCR	SEX	Under 10	10-12	13-14	15	16	17	тот	WHT	BLK	IND	ASN
MANSLAUGHTER BY NEGLIGENCE  OIB  M  F  OID  RAPE BY FORCE  O2  M  F  O3  M  F  O4  ASGRAVATED ASSAULT  O4  M  F  O5  M  F  O7  M  O7  M  O7  M  O7  M  O7  M  O7  M  F  O7  M  O7  O7	MURDER/NONNEG MANSLAUGHTER	01A	M											
F			F											
RAPE BY FORCE  02	MANSLAUGHTER BY NEGLIGENCE	01B	М											
F			F											
ROBBERY  03	RAPE BY FORCE	02	М											
F			F											
AGGRAVATED ASSAULT  04	ROBBERY	03	М											
BURGLARY  05			F											
BURGLARY  05  M  F  06  M  F  07  M  MOTOR VEHICLE THEFT  07  M  F  08  M  F  09  M  F  00  F	AGGRAVATED ASSAULT	04	М											
F			F											
ARSON 09 M	BURGLARY	05	М											
F			F											
MOTOR VEHICLE THEFT  07  M  F  07  M  F  07  M  F  08  M  F  ARSON  09  M  F  07  M  09  M  07  08  M  08  09  09  09  09  09  09  09  09  09	LARCENY	06	М											
F			F											
OTHER ASSAULTS  08	MOTOR VEHICLE THEFT	07	М											
F			F											
ARSON 09 M	OTHER ASSAULTS	08	М											
FORGERY  10 M F F F F F F F F F F F F F F F F F F F			F											
FORGERY  10  M  F  F  11  M  F  11  M  F  12  M  F  13  M  F  STOLEN PROPERTY  13  M  F  VANDALISM  14  M  F  WEAPONS  15  M  F  PROSTITUTION  16  M  M  M  M  M  M  M  M  M  M  M  M  M	ARSON	09	М											
FRAUD  11			F											
FRAUD  11	FORGERY	10	М											
F			F											
EMBEZZLEMENT  12  M  F  STOLEN PROPERTY  13  M  F  VANDALISM  14  M  F  WEAPONS  15  M  F  PROSTITUTION  16  M  M  M  M  M  M  M  M  M  M  M  M  M	FRAUD	11	М											
F			F											
STOLEN PROPERTY	EMBEZZLEMENT	12	М											
F			F											
VANDALISM         14         M         F         IIIIIIIIIIIIIIIIIIIIIIIIIIIIIIIIIIII	STOLEN PROPERTY	13	М											
F			ŀ											
WEAPONS 15 M F PROSTITUTION 16 M	VANDALISM	14												
PROSTITUTION 16 M			F											
PROSTITUTION 16 M	WEAPONS	15	М											
			F											
	PROSTITUTION	16	М											
			F											

SEX OFFENSES  180			unde	er 18 Ye	ears of a									
SEX OFFENSES  180						AC	3E					RA	CE	
F	CLASSIFICATIONS OF OFFENSES	UCR	SEX	Under 10	10-12	13-14	15	16	17	тот	WHT	BLK	IND	ASN
DRUG/SALE/MAN	SEX OFFENSES	17	М											
F														
NARCOTICS    180a   M	DRUG/SALE/MAN	180												
MARIJUANA   180b   M			F											
MARUJUANA    180b   M	NARCOTICS	180a												
SYNTHETIC NARC  180c  F  M  M  M  M  M  M  M  M  M  M  M  M														
SYNTHETIC NARC    180c	MARIJUANA	180b												
F   M   M   M   M   M   M   M   M   M			F											
OTHER/NON-NARC  180  M  F  N  N  N  N  N  N  N  N  N  N  N  N	SYNTHETIC NARC	180c												
F			F											
DRUG/POSSESSION  185	OTHER/NON-NARC	180d	М											
NARCOTICS  1856			F											
NARCOTICS  1856	DRUG/POSSESSION	185	М											
MARIJUANA   185f			F											
MARIJUANA  1851	NARCOTICS	185e												
F			F											
SYNTHETIC NARC  1859 M F OTHER/NON-NARC  1859 M F OTHER/NON-NARC  1859 M F OTHER/NON-NARC  1859 M F OTHER/NON-NARC  1859 M OTHER/NON-NARC  1859 M OTHER/NON-NARC  1859 M OTHER/NON-NARC  1859 M OTHER/NON-NARC  1950 M OTHER/NON-NARC  1960 M OTHER/NON-NARC  1970 M OTHER/NON-NARC  1980 M OTHER/NON-NARC	MARIJUANA	185f	М											
F			F											
OTHER/NON-NARC  185h	SYNTHETIC NARC	185g	М											
F			F											
GAMBLING         19         M         IIIIIIIIIIIIIIIIIIIIIIIIIIIIIIIIIIII	OTHER/NON-NARC	185h	М											
F			F											
BOOKMAKING  19a  M F I I I I I I I I I I I I I I I I I	GAMBLING	19	М											
NUMBERS   19b   M			F											
NUMBERS  19b  M  F  0  0  0  0  0  0  0  0  0  0  0  0	BOOKMAKING	19a	М											
F			F											
OTHER GAMBLING  19c  M  F  OTHER GAMBLING  19c  F  OTHER GAMBLING  19c  F  OTHER GAMBLING  19c  OTHER GAMBLING  19c  OTHER GAMBLING  OTHER GAM	NUMBERS	19b	М											
FAMILY/CHILD 20 M			F											
FAMILY/CHILD 20 M	OTHER GAMBLING	19c	М											
F         I			F											
DRIVING INFLUENCE 21 M	FAMILY/CHILD	20	М											
			F											
	DRIVING INFLUENCE	21	М											
			F											

			AGE								RA	CE	
CLASSIFICATIONS OF OFFENSES	UCR	SEX	Under 10	10-12	13-14	15	16	17	тот	WHT	BLK	IND	ASN
LIQUOR LAWS	22	М						1	1	1			
		F											
DRUNKENNESS	23	М											
		F											
DISORDERLY CONDUCT	24	М											
		F											
VAGRANCY	25	М											
		F											
ALL OTHER	26	М											
		F											
SUSPICION	27	М											
		F											
CURFEW	28	М											
		F											
RUN-AWAYS	29	М											
		F											
TOTAL BY SEX		М						1	1	1			
		F											
GRAND TOTAL								1	1	1			

### ARSON OFFENSES KNOWN TO LAW ENFORCEMENT

1	2	3	4	5	6	7	8
Property Classification	Offenses Reported or Known to Police (Include Unfounded and attempts)	Unfounded, i.e. False or Baseless Complaints	Number of Actual Offenses (Column 2 Minus Column 3) (Include Attempts)	Total Offenses Cleared by Arrest or Exceptional Means (Include Column 6)	Number of Clearances Involving Only Persons Under 18 Years of Age	Offenses Where Structures Uninhabited, Abandoned, or not Normally in Use	Estimated Value of Property Damage
STRUCTURAL							
A. Single Occupancy Residential: Houses, Townhouses, Duplexes, etc.							
B. Other Residential: Apartments, Tenements, Flats, Hotels, Motels, Inns, Dormitories, Boarding Houses, etc.							
C. Storage: Barns, Garages, Warehouses, etc.							
D. Industrial/Manufacturing:							
E. Other Commercial: Stores, Restaurants, Offices, etc.							
F. Community/Public: Churches, Jails, Schools, Colleges, Hosptials, etc.							
G. All Other Structure: Out Buildings, Monuments, Buildings Under Constructions, etc.							
TOTAL							
MOBILE							
H. Motor Vehicles: Automoblies, Trucks, Buses, Motorcycles, etc. UCR Definition							
Other Mobile Property:     Trailers, Recreational Vehicles,     Airplanes, Boats, etc.							
TOTAL							
OTHER							
J. TOTAL OTHER Crops, Timber, Fences, Signs, etc.	_						
TOTAL							
GRAND TOTAL							

### LAW ENFORCEMENT OFFICERS KILLED OR ASSAULTED

		Ту	pe of V	/eapon									
	Total		Knife or	Other	Hands, fists,	Two-	One-o veh		Detection Special		Oti	her	Officer
	assaults by weapon	Firearm	other cutting instru- ment	danger -ous weapon	feet, etc.	officer vehicle	Alone	Asst	Alone	Ast	Alone	Asst	assaults cleared
Type of Activity	А	В	С	D	Е	F	G	Н	- 1	J	K	L	М
Responding to disturbance calls (family quarrels, person with firearm, etc.													
2. Burglaries in progress or pursuing burglary suspects													
3. Robberies in progress or pursuing robbery suspects													
4. Attempting other arrests													
5. Civil disorder (riot, mass disobedience, etc.)													
6. Handling, transporting, custody of prisoners													
7. Investigating suspicious persons or circumstances													
8. Ambush – no warning													
9. Mentally deranged													
10. Traffic pursuits and stops													
11. All other													
12. TOTAL (1-11)													
13. Number with person injury													
14. Number without personal injury													
		-	•			•							
15. TIME OF ASSAULTS	12 AM	2 AM	4 AM	6 AM	8 AM	10 AM	NOON	2 PM	4 PM	6 PM	8 PM	10 PM	UNK

THIS PAGE INTENTIONALLY LEFT BLANK

#### OFFENSES KNOWN TO LAW ENFORCEMENT

(1)	(2)	(3)	(4)	(5)	(6)
Classification of Offense	Offenses Reported	Unfounded Offenses	Actual Offenses	Offenses Cleared	Juveniles Only
CRIMINAL HOMICIDE					
MURDER/NONNEG MANSLAUGHTER					
MANSLAUGHTER BY NEGLIGENCE					
TOTAL					
FORCIBLE RAPE					
RAPE BY FORCE					
ATTEMPTED FORCIBLE RAPE					
TOTAL					
ROBBERY					
FIREARM					
KNIFE/CUTTING INSTRUMENT					
OTHER DANGEROUS WEAPON	1		1	1	
STRONG-ARM (HANDS, FISTS)	1		1	1	
TOTAL	2		2	2	
ASSAULT					
FIREARM	1		1	1	1
KNIFE OR CUTTING INSTRUMENT	1		1	1	
OTHER DANGEROUS WEAPON	1		1	1	
HANDS, FIST, FEET, AGGRAVATED	15		15	13	2
OTHER ASSAULTS - SIMPLE	59		59	47	4
TOTAL	77		77	63	7
BURGLARY					
FORCIBLE ENTRY	10		10	6	
UNLAWFUL ENTRY - NO FORCE	14		14	8	
ATTEMPTED FORCIBLE ENTRY	2		2	1	
TOTAL	26		26	15	
LARCENY-THEFT					
THEFT (EX MOTOR VEHICLE)	217		217	106	41
TOTAL	217		217	106	41
MOTOR VEHICLE THEFT					
AUTOS	5		5	3	
TRUCKS AND BUSES					
OTHER VEHICLES	1		1	1	
TOTAL	6		6	4	
GRAND TOTAL	328		328	190	48

# AGENCY: SOLDOTNA POLICE DEPARTMENT PROPERTY STOLEN BY CLASSIFICATION

SHOPLIFTING         61         \$ 14,772           FROM MOTOR VEHICLE         42         \$ 19,321           MOTOR VEHICLE PARTS & ACCESSORIES         2         \$ 412           BICYCLES         15         \$ 3,495           FROM BUILDING(EX C&H)         52         \$ 82,458           FROM COIN-OP MACHINES         35         \$ 27,201           ALL OTHER         35         \$ 27,201           MOTOR VEHICLE THEFT         6         \$ 17,750           STOLEN & RECOVERED LOCALLY         2         \$ 17,750           STOLEN LOCALLY & RECOVERED OTHER         2         \$ 17,750           STOLEN IN OTHER & RECOVERED LOCALLY         2         \$ 17,750	CLASSIFICATION OF OFFENSES	NUMBER OFFE		VALUE OF F	
ROBBERY HIGHWAY (STREET, ALLEYS, ETC.) COMMERCIAL HOUSE GAS OR SERVICE STATION CONVENIENCE STORE RESIDENCE BANK MISCELLANEOUS TOTAL ROBBERY RESIDENCE (DWELLING) NIGHT (6PM-6AM) 3 \$ 3,356 DAY (6AM-6PM) 3 \$ 4,153 UNKNOWN 3 \$ 15,521 NON-RESIDENCE (STORE ETC.) NIGHT (6PM-6AM) 4 \$ 5,240 DAY (6AM-6PM) 6 \$ 1,063 UNKNOWN 7 \$ 2,024  LARCENY-THEFT S200 AND OVER 500 TOTAL BURGLARY 26 \$ \$1,176 LARCENY-THEFT S200 AND OVER 501 TOTAL BURGLARY 502 TOTAL BURGLARY 104 \$ 156,466 UNDER \$50 UNDER \$50 TOTAL 6 \$ 1,063 UNDER \$50 UNDER \$50 TOTAL 6 \$ 1,063 UNDER \$50 TOTAL 6 \$ 1,063 UNDER \$50 TOTAL 6 \$ 1,063 UNDER \$50 TOTAL 6 \$ 1,063 UNDER \$50 TOTAL 6 \$ 1,063 UNDER \$50 TOTAL 6 \$ 1,063 UNDER \$50 TOTAL 6 \$ 1,063 UNDER \$50 U	MURDER/NONNEG MANSLAUGHTER				
HIGHWAY (STREET, ALLEYS, ETC.)   COMMERCIAL HOUSE   GAS OR SERVICE STATION     CONVENENCE STORE	FORCIBLE RAPE				
COMMERCIAL HOUSE   GAS OR SERVICE STATION   CONVENIENCE STATION   CONVENIENCE STATION   CONVENIENCE STATION   CONVENIENCE STATION   CONVENIENCE STORE	ROBBERY				
GAS OR SERVICE STATION   CONVENIENCE STORE	HIGHWAY (STREET, ALLEYS, ETC.)				
CONVENIENCE STORE   RESIDENCE   1   \$ 325	COMMERCIAL HOUSE				
RESIDENCE	GAS OR SERVICE STATION				
BANK MISCELLANEOUS  TOTAL ROBBERY 2 \$ 345  BURGLARY  RESIDENCE (DWELLING) NIGHT (6PM-6AM) 3 \$ \$ 3,506 DAY (6AM-6PM) 3 \$ \$ 15,521  NON-RESIDENCE (STORE ETC.) NIGHT (6PM-6AM) 4 \$ \$ 5,240 DAY (6AM-6PM) 4 \$ \$ 5,240 DAY (6AM-6PM) 5 UNKNOWN 7 \$ \$ 2,024  TOTAL BURGLARY 26 \$ \$ 31,527  LARCENY-THEFT \$ 200 AND OVER 104 \$ \$ 143,647 \$ \$ 50 TO \$ 200  UNDER \$ 50 UNDER \$ 50  UNDER \$ 50  TOTAL  6X. NATURE OF LARCENIES UNDER ITEM 6 POCKET-PICKING PURSE-SNATCHING SHOPLIFTING FROM MOTOR VEHICLE FROM MOTOR VEHICLE BICYCLES FROM BUILDING(EX C&H) FROM BUILDING(EX C&H) FROM BUILDING(EX C&H) FROM COIN-OP MACHINES ALL OTHER TOTAL LARCENY BOTOR VEHICLE THEFT  STOLEN & RECOVERED LOCALLY TOTAL MOTOR VEHICLE THER & \$ 17,750  STOLEN & RECOVERED LOCALLY TOTAL STOLEN OF THER RECOVERED LOCALLY TOTAL MOTOR VEHICLE THER & \$ 17,750  STOLEN IN OTHER JURIS & RECOVERED LOCALLY TOTAL MOTOR VEHICLE THERFT  6 \$ \$ 17,750	CONVENIENCE STORE				
MISCELLANEOUS	RESIDENCE	1		\$ 325	
TOTAL ROBBERY   2   \$ 345	BANK				
BURGLARY  RESIDENCE (DWELLING)  NIGHT (6PM-6AM)  DAY (6AM-6PM)  3 \$ 3,506  DAY (6AM-6PM)  3 \$ 15,521  NON-RESIDENCE (STORE ETC.)  NIGHT (6PM-6AM)  DAY (6AM-6PM)  TOTAL BURGLARY  DAY (6AM-6PM)  DAY (15-24)  DAY (15-2	MISCELLANEOUS	1		\$ 20	
RESIDENCE (DWELLING) NIGHT (6PM-6AM) 3 \$ 3,506 DAY (6AM-6PM) 3 \$ \$4,153 UNKNOWN 3 \$ \$15,521 NON-RESIDENCE (STORE ETC.) NIGHT (6PM-6AM) 4 \$ \$5,240 DAY (6AM-6PM) 4 \$ \$5,240 DAY (6AM-6PM) 6 \$ \$1,083 UNKNOWN 7 \$ \$2,024  TOTAL BURGLARY 26 \$ \$31,527 LARCENY-THEFT \$200 AND OVER \$200 AND OVER \$50 TO \$200 \$54 \$ \$5,646 UNDER \$50 UNDER \$50  UNDER \$50  TOTAL 217 \$ \$150,469  6X. NATURE OF LARCENIES UNDER ITEM 6 POCKET-PICKING PURSE-SNATCHING \$HOPLIFTING 61 \$ \$14,772 FROM MOTOR VEHICLE MOTOR VEHICLE PARTS & ACCESSORIES 2 \$ \$412 BICYCLES FROM BUILDING(EX C&H) FROM BUILDING(EX C&H) FROM COIN-OP MACHINES ALL OTHER  **TOTAL LARCENY** **TOTAL LARCENY** **TOTAL LARCENY** **TOTAL LARCENY** **TOTAL LARCENY** **TOTAL LARCENY** **TOTAL STOLEN THERE \$ \$ \$2,7,201  **TOTAL LARCENY** **TOTAL STOLEN THERE \$ \$ \$150,469  **TOTAL STOLEN RECOVERED LOCALLY** **TOTAL STOLEN THERE \$ \$ \$17,750  **TOTAL STOLEN OTHER & RECOVERED LOCALLY** **TOTAL STOLEN OTHER & RECOVERED LOCALLY** **TOTAL STOLEN THERE \$ \$17,750  **TOTAL STOLEN THERE \$ \$ \$17,750  **TOTAL STOLEN THERE \$ \$ \$17,750  **TOTAL STOLEN THERE \$ \$ \$ \$17,750  **TOTAL STOLEN THERE \$ \$ \$ \$ \$17,750  **TOTAL STOLEN THERE \$ \$ \$ \$ \$ \$ \$ \$ \$ \$ \$ \$ \$ \$ \$ \$ \$ \$	TOTAL ROBBERY	2		\$ 345	
NIGHT (6PM-6AM)   3   \$ 3,506     DAY (6AM-6PM)   3   \$ 4,153     UNKNOWN   3   \$ 15,521     NON-RESIDENCE (STORE ETC.)       NIGHT (6PM-6AM)   4   \$ 5,240     DAY (6AM-6PM)   6   \$ 1,083     UNKNOWN   7   \$ 2,024     TOTAL BURGLARY   26   \$ 31,527     LARCENY-THEFT	BURGLARY				
DAY (6AM-6PM)  UNKNOWN  3 \$ \$15,521  NON-RESIDENCE (STORE ETC.)  NIGHT (6PM-6AM)  A \$ \$5,240  DAY (6AM-6PM)  A \$ \$2,024  TOTAL BURGLARY  B \$ \$31,527  LARCENY-THEFT  \$200 AND OVER  A \$ \$143,647  \$50 TO \$200  A \$ \$1,176  TOTAL  B \$ \$1,176  TOTAL  B \$ \$1,176  TOTAL  B \$ \$150,469  B \$ \$1,176  B \$ \$150,469  B \$ \$1,1776  B \$ \$150,469  B \$ \$1,1776  B \$ \$ \$1,1776  B \$ \$1,	RESIDENCE (DWELLING)				
UNKNOWN 3 \$ \$15,521  NON-RESIDENCE (STORE ETC.)  NIGHT (6PM-6AM) 4 \$5,240  DAY (6AM-6PM) 6 \$1,083  UNKNOWN 7 \$2,024  TOTAL BURGLARY 26 \$31,527  LARCENY-THEFT \$200 AND OVER 104 \$143,647  \$50 TO \$200 54 \$5,646  UNDER \$50 59 \$1,176  EXAMPLE OF LARCENIES UNDER ITEM 6 POCKET-PICKING 10 \$2,810  SHOPLIFTING 10 \$150,469  6X. NATURE OF LARCENIES UNDER ITEM 6 POCKET-PICKING 10 \$2,810  SHOPLIFTING 61 \$11,7750  MOTOR VEHICLE PARTS & ACCESSORIES 2 \$412  BICYCLES 15 \$3,495  FROM BUILDING(EX C&H) 52 \$82,458  FROM COIN-OP MACHINES 10 \$17,750  MOTOR VEHICLE THEFT 6 \$17,750  STOLEN & RECOVERED LOCALLY 570 \$17,750  STOLEN & RECOVERED LOCALLY 570 \$17,750  STOLEN IN OTHER JURIS & RECOVERED LOCALLY TOTAL MOTOR VEHICLE THEFT 6 \$17,750	NIGHT (6PM-6AM)	3		\$ 3,506	
NON-RESIDENCE (STORE ETC.)  NIGHT (6PM-6AM)  DAY (6AM-6PM)  0	DAY (6AM-6PM)	3		\$ 4,153	
NIGHT (6PM-6AM)	UNKNOWN	3		\$ 15,521	
DAY (6AM-6PM)         6         \$ 1,083           UNKNOWN         7         \$ 2,024           TOTAL BURGLARY         26         \$ 31,527           LARCENY-THEFT         \$ 31,527           \$200 AND OVER         104         \$ 143,647           \$50 TO \$200         54         \$ 5,646           UNDER \$50         59         \$ 1,176           6X. NATURE OF LARCENIES UNDER ITEM 6         POCKET-PICKING           PURSE-SNATCHING         10         \$ 2,810           SHOPLIFTING         61         \$ 14,772           FROM MOTOR VEHICLE         42         \$ 19,321           MOTOR VEHICLE PARTS & ACCESSORIES         2         \$ 412           BICYCLES         15         \$ 3,495           FROM BUILDING(EX C&H)         52         \$ 82,458           FROM COIN-OP MACHINES         35         \$ 27,201           ALL OTHER         35         \$ 27,201           STOLEN & RECOVERED LOCALLY         2         \$ 150,469           MOTOR VEHICLE THEFT         6         \$ 17,750           STOLEN LOCALLY & RECOVERED LOCALLY         2         \$ 150,469           MOTOR LOCALLY & RECOVERED LOCALLY         2         \$ 150,469           MOTOR LOCALLY & RECOVERED LOCALLY	NON-RESIDENCE (STORE ETC.)				
UNKNOWN	NIGHT (6PM-6AM)	4		\$ 5,240	
TOTAL BURGLARY 26 \$31,527  LARCENY-THEFT \$200 AND OVER 104 \$143,647 \$50 TO \$200 54 \$5,646  UNDER \$50 59 \$1,176  TOTAL 217 \$150,469  6X. NATURE OF LARCENIES UNDER ITEM 6 POCKET-PICKING PURSE-SNATCHING 10 \$2,810 SHOPLIFTING 61 \$14,772 FROM MOTOR VEHICLE 42 \$19,321 MOTOR VEHICLE PARTS & ACCESSORIES 2 \$412 BICYCLES 15 \$3,495 FROM BUILDING(EX C&H) 52 \$82,458 FROM COIN-OP MACHINES ALL OTHER 35 \$27,201  MOTOR VEHICLE THEFT 6 \$17,750  STOLEN & RECOVERED LOCALLY 2 STOLEN LOCALLY & RECOVERED LOCAL STOLEN IN OTHER JURIS & RECOVERED LOCALLY TOTAL MOTOR VEHICLE THEFT 6 \$17,750	DAY (6AM-6PM)	6		\$ 1,083	
LARCENY-THEFT \$200 AND OVER \$104 \$143,647 \$55 TO \$200 54 \$5,646 UNDER \$50 59 \$1,176  TOTAL 217 \$150,469  6X. NATURE OF LARCENIES UNDER ITEM 6 POCKET-PICKING PURSE-SNATCHING SHOPLIFTING 61 \$14,772 FROM MOTOR VEHICLE 42 \$19,321 MOTOR VEHICLE PARTS & ACCESSORIES 52 \$412 BICYCLES 53 FROM BUILDING(EX C&H) 52 \$82,458 FROM COIN-OP MACHINES ALL OTHER TOTAL LARCENY 217 \$150,469 MOTOR VEHICLE THEFT 6 \$17,750 STOLEN & RECOVERED LOCALLY STOLEN IN OTHER & RECOVERED LOCALLY TOTAL MOTOR VEHICLE THEFT  54 \$17,750 \$17,750 \$17,750 \$17,750	UNKNOWN	7		\$ 2,024	
\$200 AND OVER	TOTAL BURGLARY	26		\$ 31,527	
\$50 TO \$200  UNDER \$50  UNDER \$50  TOTAL  TOTAL  217  \$ 150,469  6X. NATURE OF LARCENIES UNDER ITEM 6  POCKET-PICKING  PURSE-SNATCHING  SHOPLIFTING  FROM MOTOR VEHICLE  MOTOR VEHICLE PARTS & ACCESSORIES  EICYCLES  FROM BUILDING(EX C&H)  FROM COIN-OP MACHINES  ALL OTHER  TOTAL LARCENY  MOTOR VEHICLE THEFT  STOLEN & RECOVERED LOCALLY  STOLEN & RECOVERED LOCALLY  STOLEN IN OTHER JURIS & RECOVERED LOCALLY  STOLEN IN OTHER JURIS & RECOVERED LOCALLY  TOTAL MOTOR VEHICLE THEFT  TOTAL MOTOR VEHICLE THEFT  TOTAL MOTOR VEHICLE THEFT  TOTAL STOLEN OTHER & RECOVERED LOCALLY  STOLEN IN OTHER JURIS & RECOVERED LOCALLY  TOTAL MOTOR VEHICLE THEFT  TOTAL MOTOR VEHICLE THEFT  TOTAL MOTOR VEHICLE THEFT  TOTAL STOLEN OTHER & RECOVERED LOCALLY  TOTAL MOTOR VEHICLE THEFT  TOTAL MOTOR VEHI	LARCENY-THEFT				
UNDER \$50  UNDER \$50  TOTAL  TOTAL  217  \$ 150,469  6X. NATURE OF LARCENIES UNDER ITEM 6  POCKET-PICKING  PURSE-SNATCHING  SHOPLIFTING  FROM MOTOR VEHICLE  MOTOR VEHICLE PARTS & ACCESSORIES  BICYCLES  FROM BUILDING(EX C&H)  FROM COIN-OP MACHINES  ALL OTHER  TOTAL LARCENY  MOTOR VEHICLE THEFT  STOLEN & RECOVERED LOCALLY  STOLEN & RECOVERED LOCALLY  STOLEN IN OTHER JURIS & RECOVERED LOCALLY  STOLEN IN OTHER JURIS & RECOVERED LOCALLY  STOLEN IN OTHER JURIS & RECOVERED LOCALLY  TOTAL MOTOR VEHICLE THEFT  6 \$ \$17,750	\$200 AND OVER	104		\$ 143,647	
TOTAL         217         \$ 150,469           6X. NATURE OF LARCENIES UNDER ITEM 6         POCKET-PICKING         10         \$ 2,810           PURSE-SNATCHING         10         \$ 2,810           SHOPLIFTING         61         \$ 14,772           FROM MOTOR VEHICLE         42         \$ 19,321           MOTOR VEHICLE PARTS & ACCESSORIES         2         \$ 412           BICYCLES         15         \$ 3,495           FROM BUILDING(EX C&H)         52         \$ 82,458           FROM COIN-OP MACHINES         35         \$ 27,201           ALL OTHER         35         \$ 27,201           MOTOR VEHICLE THEFT         6         \$ 17,750           STOLEN & RECOVERED LOCALLY         2           STOLEN LOCALLY & RECOVERED LOCAL         2           STOLEN IN OTHER & RECOVERED LOCALLY         2           STOLEN IN OTHER JURIS & RECOVERED LOCALLY         6         \$ 17,750	\$50 TO \$200	54		\$ 5,646	
6X. NATURE OF LARCENIES UNDER ITEM 6       POCKET-PICKING         PURSE-SNATCHING       10       \$ 2,810         SHOPLIFTING       61       \$ 14,772         FROM MOTOR VEHICLE       42       \$ 19,321         MOTOR VEHICLE PARTS & ACCESSORIES       2       \$ 412         BICYCLES       15       \$ 3,495         FROM BUILDING(EX C&H)       52       \$ 82,458         FROM COIN-OP MACHINES       35       \$ 27,201         ALL OTHER       35       \$ 27,201         MOTOR VEHICLE THEFT       6       \$ 17,750         STOLEN & RECOVERED LOCALLY       2       \$ 17,750         STOLEN LOCALLY & RECOVERED LOCAL       2       \$ 17,750         STOLEN IN OTHER & RECOVERED LOCALLY       2       \$ 17,750         STOLEN IN OTHER JURIS & RECOVERED LOCALLY       2       \$ 17,750	UNDER \$50	59		\$ 1,176	
POCKET-PICKING         10         \$ 2,810           PURSE-SNATCHING         10         \$ 2,810           SHOPLIFTING         61         \$ 14,772           FROM MOTOR VEHICLE         42         \$ 19,321           MOTOR VEHICLE PARTS & ACCESSORIES         2         \$ 412           BICYCLES         15         \$ 3,495           FROM BUILDING(EX C&H)         52         \$ 82,458           FROM COIN-OP MACHINES         35         \$ 27,201           ALL OTHER         35         \$ 27,201           MOTOR VEHICLE THEFT         6         \$ 17,750           STOLEN & RECOVERED LOCALLY         2         \$ 150,469           TOTAL STOLEN OTHER & RECOVERED LOCAL         2         \$ 17,750           STOLEN IN OTHER JURIS & RECOVERED LOCALLY         2         \$ 17,750	TOTAL	217		\$ 150,469	
PURSE-SNATCHING         10         \$ 2,810           SHOPLIFTING         61         \$ 14,772           FROM MOTOR VEHICLE         42         \$ 19,321           MOTOR VEHICLE PARTS & ACCESSORIES         2         \$ 412           BICYCLES         15         \$ 3,495           FROM BUILDING(EX C&H)         52         \$ 82,458           FROM COIN-OP MACHINES         35         \$ 27,201           ALL OTHER         35         \$ 27,201           MOTOR VEHICLE THEFT         6         \$ 17,750           STOLEN & RECOVERED LOCALLY         2         \$ 17,750           STOLEN LOCALLY & RECOVERED LOCAL         2         \$ 17,750           STOLEN IN OTHER & RECOVERED LOCALLY         2         \$ 17,750	6X. NATURE OF LARCENIES UNDER ITEM 6				
SHOPLIFTING         61         \$ 14,772           FROM MOTOR VEHICLE         42         \$ 19,321           MOTOR VEHICLE PARTS & ACCESSORIES         2         \$ 412           BICYCLES         15         \$ 3,495           FROM BUILDING(EX C&H)         52         \$ 82,458           FROM COIN-OP MACHINES         35         \$ 27,201           ALL OTHER         35         \$ 27,201           MOTOR VEHICLE THEFT         6         \$ 17,750           STOLEN & RECOVERED LOCALLY         2         \$ 17,750           STOLEN LOCALLY & RECOVERED OTHER         2         \$ 17,750           STOLEN IN OTHER & RECOVERED LOCALLY         2         \$ 17,750	POCKET-PICKING				
FROM MOTOR VEHICLE         42         \$ 19,321           MOTOR VEHICLE PARTS & ACCESSORIES         2         \$ 412           BICYCLES         15         \$ 3,495           FROM BUILDING(EX C&H)         52         \$ 82,458           FROM COIN-OP MACHINES         35         \$ 27,201           ALL OTHER         35         \$ 17,750           MOTOR VEHICLE THEFT         6         \$ 17,750           STOLEN & RECOVERED LOCALLY         2           STOLEN LOCALLY & RECOVERED OTHER         2           TOTAL STOLEN OTHER & RECOVERED LOCAL         2           STOLEN IN OTHER JURIS & RECOVERED LOCALLY         2           TOTAL MOTOR VEHICLE THEFT         6         \$ 17,750	PURSE-SNATCHING		10		\$ 2,810
FROM MOTOR VEHICLE         42         \$ 19,321           MOTOR VEHICLE PARTS & ACCESSORIES         2         \$ 412           BICYCLES         15         \$ 3,495           FROM BUILDING(EX C&H)         52         \$ 82,458           FROM COIN-OP MACHINES         35         \$ 27,201           ALL OTHER         35         \$ 17,750           MOTOR VEHICLE THEFT         6         \$ 17,750           STOLEN & RECOVERED LOCALLY         2           STOLEN LOCALLY & RECOVERED OTHER         2           TOTAL STOLEN OTHER & RECOVERED LOCAL         2           STOLEN IN OTHER JURIS & RECOVERED LOCALLY         2           TOTAL MOTOR VEHICLE THEFT         6         \$ 17,750	SHOPLIFTING		61		\$ 14,772
BICYCLES	FROM MOTOR VEHICLE		42		\$ 19,321
FROM BUILDING(EX C&H)         52         \$ 82,458           FROM COIN-OP MACHINES         35         \$ 27,201           ALL OTHER         35         \$ 150,469           MOTOR VEHICLE THEFT         6         \$ 17,750           STOLEN & RECOVERED LOCALLY         2           STOLEN LOCALLY & RECOVERED OTHER         2           TOTAL STOLEN OTHER & RECOVERED LOCAL         2           STOLEN IN OTHER JURIS & RECOVERED LOCALLY         2           TOTAL MOTOR VEHICLE THEFT         6         \$ 17,750	MOTOR VEHICLE PARTS & ACCESSORIES		2		\$ 412
FROM COIN-OP MACHINES  ALL OTHER  TOTAL LARCENY  TOTAL LARCENY  MOTOR VEHICLE THEFT  STOLEN & RECOVERED LOCALLY  STOLEN LOCALLY & RECOVERED OTHER  TOTAL STOLEN OTHER & RECOVERED LOCAL  STOLEN IN OTHER JURIS & RECOVERED LOCALLY  TOTAL MOTOR VEHICLE THEFT  6 \$17,750	BICYCLES		15		\$ 3,495
ALL OTHER 35 \$27,201  TOTAL LARCENY 217 \$150,469  MOTOR VEHICLE THEFT 6 \$17,750  STOLEN & RECOVERED LOCALLY 2  STOLEN LOCALLY & RECOVERED OTHER  TOTAL STOLEN OTHER & RECOVERED LOCAL 2  STOLEN IN OTHER JURIS & RECOVERED LOCALLY  TOTAL MOTOR VEHICLE THEFT 6 \$17,750	FROM BUILDING(EX C&H)		52		\$ 82,458
TOTAL LARCENY 217 \$ 150,469  MOTOR VEHICLE THEFT 6 \$ 17,750  STOLEN & RECOVERED LOCALLY 2  STOLEN LOCALLY & RECOVERED OTHER 5 TOTAL STOLEN OTHER & RECOVERED LOCAL 5 STOLEN IN OTHER JURIS & RECOVERED LOCALLY 5 TOTAL MOTOR VEHICLE THEFT 6 \$ 17,750	FROM COIN-OP MACHINES				
MOTOR VEHICLE THEFT 6 \$ 17,750  STOLEN & RECOVERED LOCALLY 2  STOLEN LOCALLY & RECOVERED OTHER  TOTAL STOLEN OTHER & RECOVERED LOCAL 2  STOLEN IN OTHER JURIS & RECOVERED LOCALLY  TOTAL MOTOR VEHICLE THEFT 6 \$ 17,750	ALL OTHER		35		\$ 27,201
MOTOR VEHICLE THEFT 6 \$ 17,750  STOLEN & RECOVERED LOCALLY 2  STOLEN LOCALLY & RECOVERED OTHER  TOTAL STOLEN OTHER & RECOVERED LOCAL 2  STOLEN IN OTHER JURIS & RECOVERED LOCALLY  TOTAL MOTOR VEHICLE THEFT 6 \$ 17,750	TOTAL LARCENY		217		\$ 150,469
STOLEN & RECOVERED LOCALLY  STOLEN LOCALLY & RECOVERED OTHER  TOTAL STOLEN OTHER & RECOVERED LOCAL  STOLEN IN OTHER JURIS & RECOVERED LOCALLY  TOTAL MOTOR VEHICLE THEFT  6 \$17,750		6		\$ 17,750	
STOLEN LOCALLY & RECOVERED OTHER  TOTAL STOLEN OTHER & RECOVERED LOCAL  STOLEN IN OTHER JURIS & RECOVERED LOCALLY  TOTAL MOTOR VEHICLE THEFT  6 \$17,750		2			
TOTAL STOLEN OTHER & RECOVERED LOCAL 2 STOLEN IN OTHER JURIS & RECOVERED LOCALLY TOTAL MOTOR VEHICLE THEFT 6 \$ 17,750					
STOLEN IN OTHER JURIS & RECOVERED LOCALLY  TOTAL MOTOR VEHICLE THEFT 6 \$17,750		2			
TOTAL MOTOR VEHICLE THEFT 6 \$ 17,750					
		6		\$ 17,750	
	GRAND TOTAL	251		\$ 200,091	

### PROPERTY BY TYPE AND VALUE

Type of Property	Monetary Value of Property	Stolen in Your Jurisdiction
(1)	STOLEN (2)	RECOVERED (3)
CURRENCY, NOTES, ETC.	\$ 48,853	\$ 336
JEWELRY & PRECIOUS METALS	\$ 17,360	\$ 1,392
CLOTHING AND FURS	\$ 3,289	\$ 2,305
LOCALLY STOLEN MOTOR VEHICLE	\$ 17,750	\$ 16,000
OFFICE EQUIPMENT	\$ 10,146	\$ 226
TV, RADIOS, CAMERAS, ETC.	\$ 39,804	\$ 2,690
FIREARMS	\$ 6,000	\$ 1,350
HOUSEHOLD GOODS	\$ 480	\$ 130
CONSUMABLE GOODS	\$ 5,969	\$ 790
LIVESTOCK		
MISCELLANEOUS	\$ 50,440	\$ 14,898
GRAND TOTAL	\$ 200,091	\$ 40,117

		18 Years of age and over  AGE RACE													CE.								
CLASSIFICATIONS OF OFFENSES	UCR		18	19	20	21	22	23	24	25 29	30 34	35 39	40 44	45 49	50 54	55 59	60 64	65 OV	тот	WHT	BLK	IND	ASN
MURDER/NONNEG MANSLAUGHTER	01A	М																					
		F																					
MANSLAUGHTER BY NEGLIGENCE	01B	М																					
		F																					
RAPE BY FORCE	02	М																					
		F																					
ROBBERY	03	М																					
		F								1		1							2	1		1	
AGGRAVATED ASSAULT	04	М			1		1			2	1	5	1	1					12	10		2	
		F				1													1	1			
BURGLARY	05	М		1		1	1				2								5	5			
		F									1								1	1			
LARCENY	06	М	4	4	3	3		3	3	4	3	8	1	3	2	1			42	37	1	4	
		F	1	3	2	4	4		2	6	9	3	2	3	1		1		41	34		7	
MOTOR VEHICLE THEFT	07	М																					
		F																					
OTHER ASSAULTS	08	М	1	1	1			1	3	6	5	4	3	1	1		2		29	27		2	
		F	1		1	1				2	2		4	1		1		1	14	13		1	
ARSON	09	М																					
		F																					
FORGERY	10	М								1		1							2	2			
		F																					
FRAUD	11	М																					
		F							1			1							2	2			
EMBEZZLEMENT	12	М																					
		F																					
STOLEN PROPERTY	13	М																					
		F																					
VANDALISM	14	М										1							1	1			
		F																					
WEAPONS	15	М		1						1		1			2				5	5			
		F																					
PROSTITUTION	16	М																					
		F												1					1	1			
		l	L	L	I	L	L	L	L	<u> </u>	l		L	ļ	ļ	L	l	I					لـــــا

			18 Years of age and over  AGE  X 18 19 20 21 22 23 24 25 30 35 40 45 50 55 60															RA	CE				
CLASSIFICATIONS	UCR	SEX	18	19	20	21	22	23	24			35		45	50	55	60	65	тот	WHT	BLK	IND	ASN
OF OFFENSES SEX OFFENSES	17	М							1	29	34	39	44	<b>49</b>	54	59	64	ΟV	3	3			
		F																					
DRUG/SALE/MAN	180	М			1	1				2		1							5	4	1		
		F			1								1						2	2			
NARCOTICS	180a	М																					
		F																					
MARIJUANA	180b	М																					
		F																					
SYNTHETIC NARC	180c	М																					
TV/IICO		F			1														1	1			
OTHER/NON- NARC	180d	М			1	1				2		1							5	4	1		
TWW.CO		F											1						1	1			
DRUG/POSSESSIO	185	М	5	4		3				2		2			1				17	17			
"		F			1		1			2		1	2						7	7			
NARCOTICS	185e	М																					
		F																					
MARIJUANA	185f	М	5	4		2				2					1				14	14			
		F					1			1			2						4	4			
SYNTHETIC NARC	185g	М				1						1							2	2			
		F										1							1	1			
OTHER/NON- NARC	185h	М										1							1	1			
		F			1					1									2	2			
GAMBLING	19	М																					
		F																					
BOOKMAKING	19a	М																					
		F																					
NUMBERS	19b	M																					
OTHER	10-	F																					
OTHER GAMBLING	19c	М																					
EAMILY/OUT 5	00	F										4							4	4			
FAMILY/CHILD	20	М										1							1	1			
DRIVING	21	F M		1		1		2	2	5	2	4	7	4	4	6	1	1	40	38		2	
INFLUENCE	21								2				/	4		0							
		F			2					3	1	2			1			2	11	9		1	1

									10 100	AGE	e and ov	701									RA	CE	
CLASSIFICATIONS OF OFFENSES	UCR	SEX	18	19	20	21	22	23	24	25 29	30 34	35 39	40 44	45 49	50 54	55 59	60 64	65 OV	тот	WHT	BLK	IND	ASN
LIQUOR LAWS	22	М		2		3	1	1		1			1						9	7		2	
		F									1		1						2	2			
DRUNKENNESS	23	М																					
		F																					
DISORDERLY CONDUCT	24	М	1	2	3	2	2	1	1	2	2	3	4	1					24	20		4	
		F		2						1	1								4	4			
VAGRANCY	25	М																					
		F																					
ALL OTHER	26	М	3	1		1	1			7	4	2				1			20	16	1	3	
		F			1		1			1	4	2	1						10	9		1	
SUSPICION	27	М																					
		F																					
CURFEW	28	М																					
		F																					
TOTAL BY SEX		М	14	17	9	15	6	8	10	33	19	33	17	12	10	8	3	1	215	193	3	19	
		F	2	5	8	6	6		3	16	19	10	11	5	2	1	1	3	98	86		11	1
GRAND TOTAL			16	22	17	21	12	8	13	49	38	43	28	17	12	9	4	4	313	279	3	30	1

					AC				RA	CE			
CLASSIFICATIONS OF OFFENSES	UCR	SEX	Under 10	10-12	13-14	15	16	17	тот	WHT	BLK	IND	ASN
MURDER/NONNEG MANSLAUGHTER	01A	M											
		F											
MANSLAUGHTER BY NEGLIGENCE	01B	М											
		F											
RAPE BY FORCE	02	М											
		F											
ROBBERY	03	М				1		2	3	3			
		F											
AGGRAVATED ASSAULT	04	М			1				1	1			
		F											
BURGLARY	05	М			1		1	2	4	4			
		F						2	2	2			
LARCENY	06	М			2	10	14	8	34	34			
		F			3		1	4	8	8			
MOTOR VEHICLE THEFT	07	М											
		F											
OTHER ASSAULTS	08	М			2				2	2			
		F			1		2	1	4	3		1	
ARSON	09	М											
		F											
FORGERY	10	М											
		F											
FRAUD	11	М											
		F											
EMBEZZLEMENT	12	М											
		F											
STOLEN PROPERTY	13	М											
		F											
VANDALISM	14	М			1	1			2	2			
		F											
WEAPONS	15	М											
		F											
PROSTITUTION	16	М											
		F											

10			unde	er 18 Ye	ears of a									
SEX OFFENSES						AG	3E					RA	.CE	
F	CLASSIFICATIONS OF OFFENSES	UCR	SEX	Under 10	10-12	13-14	15	16	17	тот	WHT	BLK	IND	ASN
DRUG/SALE/MAN	SEX OFFENSES	17												
F														
NARCOTICS	DRUG/SALE/MAN	180												
F														
MARIJUANA	NARCOTICS	180a												
F														
SYNTHETIC NARC	MARIJUANA	180b												
F														
OTHER/NON-NARC         180d         M         Image: square squa	SYNTHETIC NARC	180c												
F			F											
DRUG/POSSESSION	OTHER/NON-NARC	180d	М											
F			F											
NARCOTICS	DRUG/POSSESSION	185				2	2	1	1		6			
F			F				1	1		2	2			
MARIJUANA  185f M 2 2 1 1 1 6 6 1	NARCOTICS	185e												
F			F											
SYNTHETIC NARC	MARIJUANA	185f	М			2	2	1	1	6	6			
F			F				1			1	1			
OTHER/NON-NARC  185h	SYNTHETIC NARC	185g	М											
F			F					1		1	1			
GAMBLING         19         M         Image: Market of the control of the co	OTHER/NON-NARC	185h	М											
F			F											
BOOKMAKING 19a M F	GAMBLING	19												
F			F											
	BOOKMAKING	19a	М											
L NUMBERO														
	NUMBERS	19b	М											
			F											
OTHER GAMBLING 19c M	OTHER GAMBLING	19c												
			F	L					L			L		
FAMILY/CHILD 20 M S S S S S S S S S S S S S S S S S S	FAMILY/CHILD	20	М											
F			F											
DRIVING INFLUENCE 21 M 1 1 1	DRIVING INFLUENCE	21							1	1	1			
F			F											

					AG	ŝΕ					RA	CE	
CLASSIFICATIONS OF OFFENSES	UCR	SEX	Under 10	10-12	13-14	15	16	17	тот	WHT	BLK	IND	ASN
LIQUOR LAWS	22	М											
		F											
DRUNKENNESS	23	М											
		F											
DISORDERLY CONDUCT	24	М				1	3		4	4			
		F			1	1			2	2			
VAGRANCY	25	М											
		F											
ALL OTHER	26	М				2	2	2	6	6			
		F											
SUSPICION	27	М											
		F											
CURFEW	28	М											
		F											
RUN-AWAYS	29	М											
		F											
TOTAL BY SEX		М			9	17	21	16	63	63			
		F			5	2	4	7	18	17		1	
GRAND TOTAL					14	19	25	23	81	80		1	

### ARSON OFFENSES KNOWN TO LAW ENFORCEMENT

1	2	3	4	5	6	7	8
Property Classification	Offenses Reported or Known to Police (Include Unfounded and attempts)	Unfounded, i.e. False or Baseless Complaints	Number of Actual Offenses (Column 2 Minus Column 3) (Include Attempts)	Total Offenses Cleared by Arrest or Exceptional Means (Include Column 6)	Number of Clearances Involving Only Persons Under 18 Years of Age	Offenses Where Structures Uninhabited, Abandoned, or not Normally in Use	Estimated Value of Property Damage
STRUCTURAL							
A. Single Occupancy Residential: Houses, Townhouses, Duplexes, etc.							
B. Other Residential: Apartments, Tenements, Flats, Hotels, Motels, Inns, Dormitories, Boarding Houses, etc.							
C. Storage: Barns, Garages, Warehouses, etc.							
D. Industrial/Manufacturing:							
E. Other Commercial: Stores, Restaurants, Offices, etc.							
F. Community/Public: Churches, Jails, Schools, Colleges, Hosptials, etc.							
G. All Other Structure: Out Buildings, Monuments, Buildings Under Constructions, etc.							
TOTAL							
MOBILE							
H. Motor Vehicles: Automoblies, Trucks, Buses, Motorcycles, etc. UCR Definition							
Other Mobile Property:     Trailers, Recreational Vehicles,     Airplanes, Boats, etc.							
TOTAL							
OTHER							
J. TOTAL OTHER Crops, Timber, Fences, Signs, etc.							
TOTAL							
GRAND TOTAL							

#### LAW ENFORCEMENT OFFICERS KILLED OR ASSAULTED

		Ту	pe of W	/eapon				Туре	of Assig	nment			
	Total		Knife or	Other	Hands, fists,	Two-	One-o veh	fficer icle	Detect special		Ot	her	Officer
	assaults by weapon	Firearm	other cutting instru- ment	danger -ous weapon	feet, etc.	officer vehicle	Alone	Asst	Alone	Ast	Alone	Asst	assaults cleared
Type of Activity	А	В	С	D	Е	F	G	Н	I	J	K	L	М
Responding to disturbance calls (family quarrels, person with firearm, etc.	1				1			1					1
2. Burglaries in progress or pursuing burglary suspects													
3. Robberies in progress or pursuing robbery suspects													
4. Attempting other arrests	2				2		1	1					2
5. Civil disorder (riot, mass disobedience, etc.)													
6. Handling, transporting, custody of prisoners													
7. Investigating suspicious persons or circumstances													
8. Ambush – no warning													
9. Mentally deranged													
10. Traffic pursuits and stops													
11. All other	1				1			1					1
12. TOTAL (1-11)	4				4		1	3					4
13. Number with person injury													
14. Number without personal injury	4				4								
						ı							
15. TIME OF ASSAULTS	12 AM	2 AM	4 AM	6 AM	8 AM	10 AM	NOON	2 PM	4 PM	6 PM	8 PM	10 PM	UNK
			1			1	1				1		

THIS PAGE INTENTIONALLY LEFT BLANK

#### OFFENSES KNOWN TO LAW ENFORCEMENT

(1)	(2)	(3)	(4)	(5)	(6)
Classification of Offense	Offenses Reported	Unfounded Offenses	Actual Offenses	Offenses Cleared	Juveniles Only
CRIMINAL HOMICIDE					
MURDER/NONNEG MANSLAUGHTER					
MANSLAUGHTER BY NEGLIGENCE					
TOTAL					
FORCIBLE RAPE					
RAPE BY FORCE	2		2		
ATTEMPTED FORCIBLE RAPE					
TOTAL	2		2		
ROBBERY					
FIREARM					
KNIFE/CUTTING INSTRUMENT					
OTHER DANGEROUS WEAPON					
STRONG-ARM (HANDS, FISTS)					
TOTAL					
ASSAULT					
FIREARM					
KNIFE OR CUTTING INSTRUMENT	2		2	2	
OTHER DANGEROUS WEAPON	2		2	1	
HANDS, FIST, FEET, AGGRAVATED	3		3	2	
OTHER ASSAULTS - SIMPLE	129	8	121	62	
TOTAL	136	8	128	67	
BURGLARY					
FORCIBLE ENTRY	7		7	1	
UNLAWFUL ENTRY - NO FORCE	9		9	1	
ATTEMPTED FORCIBLE ENTRY					
TOTAL	16		16	2	
LARCENY-THEFT					
THEFT (EX MOTOR VEHICLE)	62	5	57	4	
TOTAL	62	5	57	4	
MOTOR VEHICLE THEFT					
AUTOS	7	1	6		
TRUCKS AND BUSES	10	2	8	2	
OTHER VEHICLES					
TOTAL	17	3	14	2	
GRAND TOTAL	233	16	217	75	

# AGENCY: UNALASKA POLICE DEPARTMENT PROPERTY STOLEN BY CLASSIFICATION

CLASSIFICATION OF OFFENSES	NUMBER OFFE		VALUE OF P	
MURDER/NONNEG MANSLAUGHTER				
FORCIBLE RAPE	2			
ROBBERY				
HIGHWAY (STREET, ALLEYS, ETC.)				
COMMERCIAL HOUSE				
GAS OR SERVICE STATION				
CONVENIENCE STORE				
RESIDENCE				
BANK				
MISCELLANEOUS				
TOTAL ROBBERY				
BURGLARY				
RESIDENCE (DWELLING)				
NIGHT (6PM-6AM)	2		\$ 8,350	
DAY (6AM-6PM)	4		\$ 10,002	
UNKNOWN				
NON-RESIDENCE (STORE ETC.)				
NIGHT (6PM-6AM)	6		\$ 2,710	
DAY (6AM-6PM)	4		\$ 755	
UNKNOWN				
TOTAL BURGLARY	16		\$ 21,817	
LARCENY-THEFT				
\$200 AND OVER	25		\$ 126,469	
\$50 TO \$200	10		\$ 1,241	
UNDER \$50	22		\$ 135	
TOTAL	57		\$ 127,845	
6X. NATURE OF LARCENIES UNDER ITEM 6				
POCKET-PICKING		5		\$ 1,203
PURSE-SNATCHING		1		\$ 52
SHOPLIFTING		2		\$ 73
FROM MOTOR VEHICLE		3		\$ 153
MOTOR VEHICLE PARTS & ACCESSORIES		1		\$ 200
BICYCLES		4		\$ 1,251
FROM BUILDING(EX C&H)		15		\$ 11,266
FROM COIN-OP MACHINES				
ALL OTHER		26		\$ 113,647
TOTAL LARCENY		57		\$ 127,845
MOTOR VEHICLE THEFT	14		\$ 22,406	
STOLEN & RECOVERED LOCALLY	12		\$ 14,902	
STOLEN LOCALLY & RECOVERED OTHER				
TOTAL STOLEN OTHER & RECOVERED LOCAL	12		\$ 14,902	
STOLEN IN OTHER JURIS & RECOVERED LOCALLY				
TOTAL MOTOR VEHICLE THEFT	14		\$ 22,406	
GRAND TOTAL	89		\$ 172,068	

### PROPERTY BY TYPE AND VALUE

Type of Property	Monetary Value of Property	Stolen in Your Jurisdiction
(1)	STOLEN (2)	RECOVERED (3)
CURRENCY, NOTES, ETC.	\$ 12,602	\$ 60
JEWELRY & PRECIOUS METALS	\$ 7,450	
CLOTHING AND FURS	\$ 261	
LOCALLY STOLEN MOTOR VEHICLE	\$ 112,407	\$ 97,406
OFFICE EQUIPMENT	\$ 4	\$ 1
TV, RADIOS, CAMERAS, ETC.	\$ 5,785	\$ 3
FIREARMS		
HOUSEHOLD GOODS	\$ 790	
CONSUMABLE GOODS	\$ 276	
LIVESTOCK		
MISCELLANEOUS	\$ 32,493	\$ 1,612
GRAND TOTAL	\$ 172,068	\$ 99,082

									18 Year	rs of age	e and ov	/er									RA	CE	
CLASSIFICATIONS OF OFFENSES	UCR	SEX	18	19	20	21	22	23	24	25 29	30 34	35 39	40 44	45 49	50 54	55 59	60 64	65 OV	тот	WHT	BLK	IND	ASN
MURDER/NONNEG MANSLAUGHTER	01A	М									<u> </u>												
		F																					
MANSLAUGHTER BY NEGLIGENCE	01B	М																					
		F																					
RAPE BY FORCE	02	М																					
		F																					
ROBBERY	03	М																					
		F																					
AGGRAVATED ASSAULT	04	М								1		2		1					4	3	1		
		F																					
BURGLARY	05	М									1								1	1			
		F																					
LARCENY	06	М					2										1		3	2		1	
		F																					
MOTOR VEHICLE THEFT	07	М							1										1	1			
		F																					
OTHER ASSAULTS	08	М		1	1	3	2	2	1	7	5	5	9	4	3				43	27	1	2	13
ADOON		F				1				1	2			3					7	2	1	2	2
ARSON	09	M F																					
FORGERY	10	М																					
I OKOLKI		F											1						1	1			
FRAUD	11	M				1													1	1			
		F											1						1				1
EMBEZZLEMENT	12	М																					
		F													1				1	1			
STOLEN	13	М																					
PROPERTY		F																					
VANDALISM	14	М						1	2		1	1							5	3	1	1	
		F																					
WEAPONS	15	М																					
		F																					
PROSTITUTION	16	М																					
		F																					

									18 Yea	rs of age	e and ov	/er									RA	CE.	
		v	- 10																	NA(1) T			100
CLASSIFICATIONS OF OFFENSES	UCR			19	20	21	22	23	24	25 29	30 34	35 39	40 44	45 49	50 54	55 59	60 64	65 OV	тот	WHT	BLK	IND	ASN
SEX OFFENSES	17	M F	1											1					2				2
DRUG/SALE/MAN	180	M		1		2		1		6		5		2					17	10		3	4
DIOG/OALL/MAIN	100	F		'		2		'		o o		1		2		3			6	3		1	2
NARCOTICS	180a			1				1		2		2		1		J			7	3		2	2
10.1100	1000	F		•				,		_		-		1		3			4	1		1	2
MARIJUANA	180b	М				1				1		3							5	4		1	
		F										1		1					2	2			
SYNTHETIC	180c	М				1				3				1					5	3			2
NARC		F																					
OTHER/NON-	180d	М																					
NARC		F																					
DRUG/POSSESSIO	185	М				1	3	1	1	2					2				10	10			
N 		F									1								1	1			
NARCOTICS	185e	М					1												1	1			
		F									1								1	1			
MARIJUANA	185f	М					2	1	1	2					2				8	8			
		F																					
SYNTHETIC NARC	185g	М				1													1	1			
		F																					
OTHER/NON- NARC	185h	М																					
		F																					
GAMBLING	19	М																					
		F																					
BOOKMAKING	19a	М																					
		F																					
NUMBERS	19b	М																					
		F																					
OTHER GAMBLING	19c	М																					
		F																					
FAMILY/CHILD	20	М																					
		F																					
DRIVING INFLUENCE	21	М		1		1	1		1	7	1	2	2	1	3	3		1	24	21		2	1
		F			1	1		2	1	1	1		2	1	1				11	5		6	

### AGENCY: UNALASKA POLICE DEPARTMENT Calendar Year: 2010

									10 1001	s of age		701									RΔ	CE	
CLASSIFICATIONS OF OFFENSES	UCR	SEX	18	19	20	21	22	23	24	25 29	30 34	35 39	40 44	45 49	50 54	55 59	60 64	65 OV	тот	WHT	BLK	IND	ASN
LIQUOR LAWS	22	М	1	1	6	1			1	1				1					12	4		4	4
		F	1	1	1	2			1										6	2		3	1
DRUNKENNESS	23	М									1								1			1	
		F																					
DISORDERLY CONDUCT	24	М										2		1					3	3			
		F																					
VAGRANCY	25	М																					
		F																					
ALL OTHER	26	М			3	3	4		2	13	10	8	6	1	2	2			54	41	2	9	2
		F				4					1		1	1					7	7			
SUSPICION	27	М																					
		F																					
CURFEW	28	М																					
		F																					
TOTAL BY SEX		М	2	4	10	12	12	5	9	37	19	25	17	12	10	5	1	1	181	127	5	23	26
		F	1	1	2	8		2	2	2	5	1	5	7	2	3			41	22	1	12	6
GRAND TOTAL			3	5	12	20	12	7	11	39	24	26	22	19	12	8	1	1	222	149	6	35	32

F			unde	er 18 Ye	ars or a	AC	GE .					RA	CE	
F	CLASSIFICATIONS OF OFFENSES	UCR	SEX	Under 10	10-12	13-14	15	16	17	тот	WHT	BLK	IND	ASN
MANSLAUGHTER BY NEGLIGENCE  OIB  M  F  OID  RAPE BY FORCE  O2  M  F  O3  M  F  O4  ASGRAVATED ASSAULT  O4  M  F  O5  M  F  O7  M  O7  M  O7  M  O7  M  O7  M  O7  M  F  O7  M  O7  O7	MURDER/NONNEG MANSLAUGHTER	01A	M											
F			F											
RAPE BY FORCE  02	MANSLAUGHTER BY NEGLIGENCE	01B	М											
F			F											
ROBBERY  03	RAPE BY FORCE	02	М											
F			F											
AGGRAVATED ASSAULT  04	ROBBERY	03	М											
BURGLARY  05			F											
BURGLARY  05  M  F  06  M  F  07  M  MOTOR VEHICLE THEFT  07  M  F  08  M  F  09  M  F  00  F	AGGRAVATED ASSAULT	04	М											
F			F											
ARSON 09 M	BURGLARY	05	М											
F			F											
MOTOR VEHICLE THEFT  07  M  F  07  M  F  07  M  F  08  M  F  ARSON  09  M  F  07  M  09  M  07  08  M  08  09  09  09  09  09  09  09  09  09	LARCENY	06	М											
F			F											
OTHER ASSAULTS  08	MOTOR VEHICLE THEFT	07	М											
F			F											
ARSON 09 M	OTHER ASSAULTS	08	М											
FORGERY  10 M F F F F F F F F F F F F F F F F F F F			F											
FORGERY  10  M  F  F  11  M  F  11  M  F  12  M  F  13  M  F  STOLEN PROPERTY  13  M  F  VANDALISM  14  M  F  WEAPONS  15  M  F  PROSTITUTION  16  M  M  M  M  M  M  M  M  M  M  M  M  M	ARSON	09	М											
FRAUD  11			F											
FRAUD  11	FORGERY	10	М											
F			F											
EMBEZZLEMENT  12  M  F  STOLEN PROPERTY  13  M  F  VANDALISM  14  M  F  WEAPONS  15  M  F  PROSTITUTION  16  M  M  M  M  M  M  M  M  M  M  M  M  M	FRAUD	11	М											
F			F											
STOLEN PROPERTY	EMBEZZLEMENT	12	М											
F			F											
VANDALISM         14         M         F         IIIIIIIIIIIIIIIIIIIIIIIIIIIIIIIIIIII	STOLEN PROPERTY	13	М											
F			L											
WEAPONS 15 M F PROSTITUTION 16 M	VANDALISM	14												
PROSTITUTION 16 M			F											
PROSTITUTION 16 M	WEAPONS	15	М											
			F											
	PROSTITUTION	16	М											
			F											

F			unde	er 18 Ye	ears of a									
SEX OFFENSES  17						AC	3E					RA	CE	
F	CLASSIFICATIONS OF OFFENSES	UCR	SEX	Under 10	10-12	13-14	15	16	17	тот	WHT	BLK	IND	ASN
NARCOTICS	SEX OFFENSES	17												
F														
NARCOTICS  180a  M F  MARIJUANA  180b M F  SYNTHETIC NARC  180c M F  OTHER, NON-NARC  180d M F  ORUGYPOSSESSION  185 M F  NARCOTICS  1856 M F  SYNTHETIC NARC  1859 M F  OTHER, NON-NARC  1859 M F  SYNTHETIC NARC  1859 M F  SYNTHETIC NARC  1859 M F  OTHER, NON-NARC  190 M F  OTHER, NON-NARC  190 M F  OTHER, NON-NARC  190 M F  OTHER, NON-NARC  190 M F  OTHER, OTHER, NON-NARC  190 M F  OTHER, OTHER, OTHER, NON-NARC  190 M F  OTHER, OTHER	DRUG/SALE/MAN	180												
F														
MARIJUANA 180b M F	NARCOTICS	180a												
F														
SYNTHETIC NARC  1806	MARIJUANA	180b												
F														
OTHER/NON-NARC  180d M F F DRUG/POSSESSION  185 M F F NARCOTICS  185e M F F NARIJUANA  185f M F F SYNTHETIC NARC  185g M F F SYNTHETIC NARC  185h M F F SOMBLING  190 M F SOMB	SYNTHETIC NARC	180c												
F			F											
185   M	OTHER/NON-NARC	180d	М											
F														
NARCOTICS  185e  M F  MARIJUANA  186f M F  SYNTHETIC NARC  185g M F  OTHER/NON-NARC  185h M F  OTHER/NON-MARC  199 M F  NUMBERS  190 M F  OTHER GAMBLING  190 M F  OTHER GA	DRUG/POSSESSION	185												
F														
MARIJUANA  185f M F F SYNTHETIC NARC  185g M F F OTHER/NON-NARC  185h M F F SAMBLING  19 M F NUMBERS  19b M F OTHER GAMBLING  19c M F SAMILY/CHILD  20 M DRIVING INFLUENCE  21 M	NARCOTICS	185e												
F			F											
SYNTHETIC NARC  1859	MARIJUANA	185f	М											
F			F											
OTHER/NON-NARC  185h M	SYNTHETIC NARC	185g	М											
F			F											
19   M	OTHER/NON-NARC	185h	М											
F			F											
BOOKMAKING	GAMBLING	19												
F			F											
NUMBERS 19b M	BOOKMAKING	19a	М											
F			F											
OTHER GAMBLING 19c M F	NUMBERS	19b												
F F F F F F F F F F F F F F F F F F F			F											
FAMILY/CHILD  20 M  F  DRIVING INFLUENCE  21 M	OTHER GAMBLING	19c												
F DRIVING INFLUENCE 21 M			F											
DRIVING INFLUENCE 21 M	FAMILY/CHILD	20	М											
			F											
F	DRIVING INFLUENCE	21	М											
			F											

					AG	SE.					RA	CE	
CLASSIFICATIONS OF OFFENSES	UCR	SEX	Under 10	10-12	13-14	15	16	17	тот	WHT	BLK	IND	ASN
LIQUOR LAWS	22	М				2	1		3			3	
		F						1	1				1
DRUNKENNESS	23	М											
		F											
DISORDERLY CONDUCT	24	М						1	1	1			
		F											
VAGRANCY	25	М											
		F											
ALL OTHER	26	М						1	1	1			
		F						1	1				1
SUSPICION	27	М											
		F											
CURFEW	28	М											
		F											
RUN-AWAYS	29	М											
		F											
TOTAL BY SEX		М				2	1	2	5	2		3	
		F						2	2				2
GRAND TOTAL						2	1	4	7	2		3	2

### ARSON OFFENSES KNOWN TO LAW ENFORCEMENT

1	2	3	4	5	6	7	8
Property Classification	Offenses Reported or Known to Police (Include Unfounded and attempts)	Unfounded, i.e. False or Baseless Complaints	Number of Actual Offenses (Column 2 Minus Column 3) (Include Attempts)	Total Offenses Cleared by Arrest or Exceptional Means (Include Column 6)	Number of Clearances Involving Only Persons Under 18 Years of Age	Offenses Where Structures Uninhabited, Abandoned, or not Normally in Use	Estimated Value of Property Damage
STRUCTURAL							
A. Single Occupancy Residential: Houses, Townhouses, Duplexes, etc.							
B. Other Residential: Apartments, Tenements, Flats, Hotels, Motels, Inns, Dormitories, Boarding Houses, etc.							
C. Storage: Barns, Garages, Warehouses, etc.							
D. Industrial/Manufacturing:							
E. Other Commercial: Stores, Restaurants, Offices, etc.							
F. Community/Public: Churches, Jails, Schools, Colleges, Hosptials, etc.							
G. All Other Structure: Out Buildings, Monuments, Buildings Under Constructions, etc.							
TOTAL							
MOBILE							
H. Motor Vehicles: Automoblies, Trucks, Buses, Motorcycles, etc. UCR Definition							
Other Mobile Property:     Trailers, Recreational Vehicles,     Airplanes, Boats, etc.							
TOTAL							
OTHER							
J. TOTAL OTHER Crops, Timber, Fences, Signs, etc.							
TOTAL							
GRAND TOTAL							

### LAW ENFORCEMENT OFFICERS KILLED OR ASSAULTED

		Ту	pe of V	/eapon									
	Total		Knife or	Other	Hands, fists,	Two-	One-o	fficer icle		tive or assgn.	Otl	ner	Officer
	assaults by weapon	Firearm	other cutting instru- ment	danger -ous weapon	feet, etc.	officer vehicle	Alone	Asst	Alone	Ast	Alone	Asst	assaults cleared
Type of Activity	А	В	С	D	Е	F	G	Н	I	J	K	L	М
Responding to disturbance calls (family quarrels, person with firearm, etc.	1				1		1						1
2. Burglaries in progress or pursuing burglary suspects													
3. Robberies in progress or pursuing robbery suspects													
4. Attempting other arrests													
5. Civil disorder (riot, mass disobedience, etc.)													
6. Handling, transporting, custody of prisoners													
7. Investigating suspicious persons or circumstances													
8. Ambush – no warning													
9. Mentally deranged													
10. Traffic pursuits and stops													
11. All other													
12. TOTAL (1-11)	1				1		1						1
13. Number with person injury													
14. Number without personal injury	1				1								
						,							
15. TIME OF ASSAULTS	12 AM	2 AM	4 AM	6 AM	8 AM	10 AM	NOON	2 PM	4 PM	6 PM	8 PM	10 PM	UNK
										1			

THIS PAGE INTENTIONALLY LEFT BLANK

### OFFENSES KNOWN TO LAW ENFORCEMENT

(1)	(2)	(3)	(4)	(5)	(6)
Classification of Offense	Offenses Reported	Unfounded Offenses	Actual Offenses	Offenses Cleared	Juveniles Only
CRIMINAL HOMICIDE					
MURDER/NONNEG MANSLAUGHTER					
MANSLAUGHTER BY NEGLIGENCE					
TOTAL					
FORCIBLE RAPE					
RAPE BY FORCE					
ATTEMPTED FORCIBLE RAPE					
TOTAL					
ROBBERY					
FIREARM					
KNIFE/CUTTING INSTRUMENT					
OTHER DANGEROUS WEAPON					
STRONG-ARM (HANDS, FISTS)					
TOTAL					
ASSAULT					
FIREARM					
KNIFE OR CUTTING INSTRUMENT					
OTHER DANGEROUS WEAPON					
HANDS, FIST, FEET, AGGRAVATED	1		1	1	
OTHER ASSAULTS - SIMPLE	5		5	3	
TOTAL	6		6	4	
BURGLARY					
FORCIBLE ENTRY	2		2	1	1
UNLAWFUL ENTRY - NO FORCE					
ATTEMPTED FORCIBLE ENTRY					
TOTAL	2		2	1	1
LARCENY-THEFT					
THEFT (EX MOTOR VEHICLE)	113	2	111	17	2
TOTAL	113	2	111	17	2
MOTOR VEHICLE THEFT					
AUTOS	2		2		
TRUCKS AND BUSES					
OTHER VEHICLES					
TOTAL	2		2		
GRAND TOTAL	123	2	121	22	3

# AGENCY: UNIVERSITY OF ALASKA ANCHORAGE PROPERTY STOLEN BY CLASSIFICATION

CLASSIFICATION OF OFFENSES	NUMBER OFFE		VALUE OF P	
MURDER/NONNEG MANSLAUGHTER				
FORCIBLE RAPE				
ROBBERY				
HIGHWAY (STREET, ALLEYS, ETC.)				
COMMERCIAL HOUSE				
GAS OR SERVICE STATION				
CONVENIENCE STORE				
RESIDENCE				
BANK				
MISCELLANEOUS				
TOTAL ROBBERY				
BURGLARY				
RESIDENCE (DWELLING)				
NIGHT (6PM-6AM)	1		\$ 1,100	
DAY (6AM-6PM)				
UNKNOWN				
NON-RESIDENCE (STORE ETC.)				
NIGHT (6PM-6AM)	1			
DAY (6AM-6PM)				
UNKNOWN				
TOTAL BURGLARY	2		\$ 1,100	
LARCENY-THEFT				
\$200 AND OVER	69		\$ 43,154	
\$50 TO \$200	19		\$ 1,927	
UNDER \$50	23		\$ 309	
TOTAL	111		\$ 45,390	
6X. NATURE OF LARCENIES UNDER ITEM 6				
POCKET-PICKING				
PURSE-SNATCHING				
SHOPLIFTING				
FROM MOTOR VEHICLE		21		\$ 8,784
MOTOR VEHICLE PARTS & ACCESSORIES		1		\$ 150
BICYCLES		18		\$ 7,299
FROM BUILDING(EX C&H)		60		\$ 24,857
FROM COIN-OP MACHINES				
ALL OTHER		11		\$ 4,300
TOTAL LARCENY		111		\$ 45,390
MOTOR VEHICLE THEFT	2		\$ 4,500	<u> </u>
STOLEN & RECOVERED LOCALLY				
STOLEN LOCALLY & RECOVERED OTHER				
TOTAL STOLEN OTHER & RECOVERED LOCAL				
STOLEN IN OTHER JURIS & RECOVERED LOCALLY				
TOTAL MOTOR VEHICLE THEFT	2		\$ 4,500	
GRAND TOTAL	115		\$ 50,990	

### PROPERTY BY TYPE AND VALUE

Type of Property	Monetary Value of Property	Stolen in Your Jurisdiction
(1)	STOLEN (2)	RECOVERED (3)
CURRENCY, NOTES, ETC.	\$ 6,736	
JEWELRY & PRECIOUS METALS	\$ 500	
CLOTHING AND FURS	\$ 2,560	\$ 355
LOCALLY STOLEN MOTOR VEHICLE	\$ 4,500	\$ 4,500
OFFICE EQUIPMENT		
TV, RADIOS, CAMERAS, ETC.	\$ 5,429	\$ 1,199
FIREARMS		
HOUSEHOLD GOODS	\$ 105	
CONSUMABLE GOODS	\$ 65	\$ 35
LIVESTOCK		
MISCELLANEOUS	\$ 31,095	\$ 6,970
GRAND TOTAL	\$ 50,990	\$ 13,059

									18 Yea	rs of age		/er									RA	CF	
CL ASSISIONS	шев	CEV	40	10	1 20	24	1 22	1 22	1 24			25	40	A.E.	<b>50</b>	EE	60	C.E.	тот	WHT	BLK		ACN
CLASSIFICATIONS OF OFFENSES	UCR		18	19	20	21	22	23	24	25 29	30 34	35 39	40 44	45 49	50 54	55 59	60 64	65 OV	тот	VVIII	BLK	IND	ASN
MURDER/NONNEG MANSLAUGHTER	01A	М																					
		F																					
MANSLAUGHTER BY NEGLIGENCE	01B	М																					
		F																					
RAPE BY FORCE	02	М																					
		F																					
ROBBERY	03	М																					
		F																					
AGGRAVATED ASSAULT	04	М																					
1,100,1021		F																					
BURGLARY	05	М																					
		F																					
LARCENY	06	М	1	2			1	1		1	9								15	13		2	
		F					1			1									2	2			
MOTOR VEHICLE THEFT	07	М																					
		F																					
OTHER ASSAULTS	08	М								3	1				1				5	1		4	
		F													1				1			1	
ARSON	09	М																					
		F																					
FORGERY	10	М																					
		F																					
FRAUD	11	М																					
		F																					
EMBEZZLEMENT	12	М																					
		F																					
STOLEN PROPERTY	13	М																					
T KOI EKTI		F																					
VANDALISM	14	М	1	1		2													4	3			1
		F																					
WEAPONS	15	М				1	1			1									3	2	1		
		F																					
PROSTITUTION	16	М																					
		F																					
	<u> </u>			<u> </u>	<u> </u>			<u> </u>	<u> </u>	<u> </u>			<u> </u>		<u> </u>					<u> </u>	l		ш

									18 Yea	rs of age		/er									RA	CE	
CLASSIFICATIONS	UCR	SEV	18	19	20	21	22	23	24	25	30	35	40	45	50	55	60	65	тот	WHT	BLK	IND	ASN
OF OFFENSES			10	19	20	21	22	23	24	29	34	39	44	49	54	59	64	ον	101	****	DER	IND	ASIN
SEX OFFENSES	17	М																					
		F																					
DRUG/SALE/MAN	180	М																					
		F																					
NARCOTICS	180a																						
		F																					
MARIJUANA	180b	М																					
		F																					
SYNTHETIC NARC	180c	М																					
		F																					
OTHER/NON- NARC	180d	М																					
NAICO		F																					
DRUG/POSSESSIO N	185	М	2	1	3	3	3												12	11			1
, N		F	2																2	1		1	
NARCOTICS	185e	М																					
		F																					
MARIJUANA	185f	М	1	1	3	1	2												8	8			
		F	2																2	1		1	
SYNTHETIC NARC	185g	М																					
NAICO		F																					
OTHER/NON- NARC	185h	М	1			2	1												4	3			1
NAICO		F																					
GAMBLING	19	М																					
		F																					
BOOKMAKING	19a	М																					
		F																					
NUMBERS	19b	М																					
		F																					
OTHER	19c	М																					
GAMBLING		F																					
FAMILY/CHILD	20	М																					
		F																					
DRIVING	21	М			2	4	1	4		1	1	2	1			1			17	11	3	2	1
INFLUENCE		F		1			1	1	1	2		1							7	4		2	1

									10 1001	AGE		701									RA	CE	
										AGE											KA	GE	
CLASSIFICATIONS OF OFFENSES	UCR	SEX	18	19	20	21	22	23	24	25 29	30 34	35 39	40 44	45 49	50 54	55 59	60 64	65 OV	тот	WHT	BLK	IND	ASN
LIQUOR LAWS	22	М	13	25	26	5				1									70	42	5	21	2
		F	17	27	20					1									65	36	3	25	1
DRUNKENNESS	23	М																					
		F																					
DISORDERLY CONDUCT	24	М						1											1	1			
		F																					
VAGRANCY	25	М																					
		F																					
ALL OTHER	26	М		2	7	2	2	2	1	5	3	6	4	7	2	1	1		45	18	9	17	1
		F			1		1			1	1								4	1		3	
SUSPICION	27	М																					
		F																					
CURFEW	28	М																					
		F																					
TOTAL BY SEX		М	17	31	38	17	8	8	1	12	14	8	5	7	3	2	1		172	102	18	46	6
		F	19	28	21		3	1	1	5	1	1			1				81	44	3	32	2
GRAND TOTAL			36	59	59	17	11	9	2	17	15	9	5	7	4	2	1		253	146	21	78	8

F			under 18 Years of age AGE									RA	CE	
F	CLASSIFICATIONS OF OFFENSES	UCR	SEX	Under 10	10-12	13-14	15	16	17	тот	WHT	BLK	IND	ASN
MANSLAUGHTER BY NEGLIGENCE 01B M F	MURDER/NONNEG MANSLAUGHTER	01A	М											
F			F											
RAPE BY FORCE  02	MANSLAUGHTER BY NEGLIGENCE	01B	М											
F			F											
ROBBERY  03 M F F AGGRAVATED ASSAULT  04 M F F BURGLARY  05 M 1 1 1 1 1 1 1 1 1 1 1 1 1 1 1 1 1 1 1	RAPE BY FORCE	02	М											
AGGRAVATED ASSAULT  04  M F F BURGLARY  05  M 1 1 1 1 1 1 1 1 1 1 1 1 1 1 1 1 1 1			F											
AGGRAVATED ASSAULT  04	ROBBERY	03	М											
BURGLARY  05			F											
BURGLARY  05	AGGRAVATED ASSAULT	04	М											
F			F											
ARSON 09 M	BURGLARY	05	М			1				1	1			
F 3 3 6 6 6  MOTOR VEHICLE THEFT 07 M			F											
MOTOR VEHICLE THEFT  07  M  F  07  M  F  07  M  F  08  M  F  08  M  F  09  M  M  F  09  M  M  M  M  M  M  M  M  M  M  M  M  M	LARCENY	06	М											
F			F		3				3	6		6		
OTHER ASSAULTS  08	MOTOR VEHICLE THEFT	07	М											
ARSON 09 M			F											
ARSON 09 M	OTHER ASSAULTS	08	М											
FORGERY  10 M  F  F  F  F  F  F  F  F  F  F  F  F  F			F											
FORGERY  10  M  F  F  11  M  F  12  M  F  13  M  F  14  M  F  15  M  F  16  M  M  M  M  M  M  M  M  M  M  M  M  M	ARSON	09	М											
FRAUD  11			F											
FRAUD  11	FORGERY	10	М											
F			F											
EMBEZZLEMENT  12  M  F  STOLEN PROPERTY  13  M  F  VANDALISM  14  M  F  WEAPONS  15  M  F  PROSTITUTION  16  M  M  M  M  M  M  M  M  M  M  M  M  M	FRAUD	11	М											
F			F											
STOLEN PROPERTY	EMBEZZLEMENT	12	М											
F			F											
VANDALISM         14         M         F         Image: Control of the control of	STOLEN PROPERTY	13	М											
F			F											
WEAPONS         15         M         Image: Market of the control of the con	VANDALISM	14	М											
PROSTITUTION 16 M			F											
PROSTITUTION 16 M	WEAPONS	15	М											
			F											
F	PROSTITUTION	16	М											
			F											

under 18 Years of age  AGE										1			
					AC	3E					RA	CE	
CLASSIFICATIONS OF OFFENSES	UCR	SEX	Under 10	10-12	13-14	15	16	17	тот	WHT	BLK	IND	ASN
SEX OFFENSES	17	М											
		F											
DRUG/SALE/MAN	180	М											
		F											
NARCOTICS	180a	М											
		F											
MARIJUANA	180b	М											
		F											
SYNTHETIC NARC	180c	М											
		F											
OTHER/NON-NARC	180d	М											
		F											
DRUG/POSSESSION	185	М					1		1	1			
		F											
NARCOTICS	185e	М											
		F											
MARIJUANA	185f	М					1		1	1			
		F											
SYNTHETIC NARC	185g	М											
		F											
OTHER/NON-NARC	185h	М											
		F											
GAMBLING	19	М											
		F											
BOOKMAKING	19a	М											
		F											
NUMBERS	19b	М											
		F											
OTHER GAMBLING	19c	М											
		F											
FAMILY/CHILD	20	М											
		F											
DRIVING INFLUENCE	21	М											
		F											
	-						-			_		-	

			1010		AG	BE .					RA	CE	
CLASSIFICATIONS OF OFFENSES	UCR	SEX	Under 10	10-12	13-14	15	16	17	тот	WHT	BLK	IND	ASN
LIQUOR LAWS	22	М						7	7	4		2	1
		F				2	1	3	6	1		5	
DRUNKENNESS	23	М											
		F											
DISORDERLY CONDUCT	24	М											
		F											
VAGRANCY	25	М											
		F											
ALL OTHER	26	М											
		F											
SUSPICION	27	М											
		F											
CURFEW	28	М											
		F											
RUN-AWAYS	29	М											
		F											
TOTAL BY SEX		М			1		1	7	9	6		2	1
		F		3		2	1	6	12	1	6	5	
GRAND TOTAL				3	1	2	2	13	21	7	6	7	1

### ARSON OFFENSES KNOWN TO LAW ENFORCEMENT

1	2	3	4	5	6	7	8
Property Classification	Offenses Reported or Known to Police (Include Unfounded and attempts)	Unfounded, i.e. False or Baseless Complaints	Number of Actual Offenses (Column 2 Minus Column 3) (Include Attempts)	Total Offenses Cleared by Arrest or Exceptional Means (Include Column 6)	Number of Clearances Involving Only Persons Under 18 Years of Age	Offenses Where Structures Uninhabited, Abandoned, or not Normally in Use	Estimated Value of Property Damage
STRUCTURAL							
A. Single Occupancy Residential: Houses, Townhouses, Duplexes, etc.							
B. Other Residential: Apartments, Tenements, Flats, Hotels, Motels, Inns, Dormitories, Boarding Houses, etc.							
C. Storage: Barns, Garages, Warehouses, etc.							
D. Industrial/Manufacturing:							
E. Other Commercial: Stores, Restaurants, Offices, etc.							
F. Community/Public: Churches, Jails, Schools, Colleges, Hosptials, etc.							
G. All Other Structure: Out Buildings, Monuments, Buildings Under Constructions, etc.							
TOTAL							
MOBILE							
H. Motor Vehicles: Automoblies, Trucks, Buses, Motorcycles, etc. UCR Definition							
I. Other Mobile Property: Trailers, Recreational Vehicles, Airplanes, Boats, etc.							
TOTAL							
OTHER							
J. TOTAL OTHER Crops, Timber, Fences, Signs, etc.							
TOTAL							
GRAND TOTAL							

### LAW ENFORCEMENT OFFICERS KILLED OR ASSAULTED

		Ту	pe of V	/eapon	ı	Type of Assignment							
	Total		Knife or	Other	Hands, fists,	Two-	One-o		Detection Special		Ot	her	Officer
	assaults by weapon	Firearm	other cutting instru- ment	danger -ous weapon	feet, etc.	officer vehicle	Alone	Asst	Alone	Ast	Alone	Asst	assaults cleared
Type of Activity	А	В	С	D	Е	F	G	Н	- 1	J	K	L	М
Responding to disturbance calls (family quarrels, person with firearm, etc.													
2. Burglaries in progress or pursuing burglary suspects													
3. Robberies in progress or pursuing robbery suspects													
4. Attempting other arrests													
5. Civil disorder (riot, mass disobedience, etc.)													
6. Handling, transporting, custody of prisoners													
7. Investigating suspicious persons or circumstances													
8. Ambush – no warning													
9. Mentally deranged													
10. Traffic pursuits and stops													
11. All other													
12. TOTAL (1-11)													
13. Number with person injury													
14. Number without personal injury													
						•							
15. TIME OF ASSAULTS	12 AM	2 AM	4 AM	6 AM	8 AM	10 AM	NOON	2 PM	4 PM	6 PM	8 PM	10 PM	UNK

THIS PAGE INTENTIONALLY LEFT BLANK

#### OFFENSES KNOWN TO LAW ENFORCEMENT

(1)	(2)	(3)	(4)	(5)	(6)
Classification of Offense	Offenses Reported	Unfounded Offenses	Actual Offenses	Offenses Cleared	Juveniles Only
CRIMINAL HOMICIDE					
MURDER/NONNEG MANSLAUGHTER					
MANSLAUGHTER BY NEGLIGENCE					
TOTAL					
FORCIBLE RAPE					
RAPE BY FORCE	2		2		
ATTEMPTED FORCIBLE RAPE					
TOTAL	2		2		
ROBBERY					
FIREARM					
KNIFE/CUTTING INSTRUMENT					
OTHER DANGEROUS WEAPON					
STRONG-ARM (HANDS, FISTS)	1	1			
TOTAL	1	1			
ASSAULT					
FIREARM					
KNIFE OR CUTTING INSTRUMENT					
OTHER DANGEROUS WEAPON					
HANDS, FIST, FEET, AGGRAVATED	3		3		
OTHER ASSAULTS - SIMPLE	22	1	21	4	
TOTAL	25	1	24	4	
BURGLARY					
FORCIBLE ENTRY	3		3		
UNLAWFUL ENTRY - NO FORCE	4		4		
ATTEMPTED FORCIBLE ENTRY					
TOTAL	7		7		
LARCENY-THEFT					
THEFT (EX MOTOR VEHICLE)	81	7	74	14	
TOTAL	81	7	74	14	
MOTOR VEHICLE THEFT					
AUTOS				2	
TRUCKS AND BUSES					
OTHER VEHICLES					
TOTAL				2	
GRAND TOTAL	116	9	107	20	

# AGENCY: UNIVERSITY OF ALAKSA FAIRBANKS PROPERTY STOLEN BY CLASSIFICATION

CLASSIFICATION OF OFFENSES	NUMBER OFFE		VALUE OF P	
MURDER/NONNEG MANSLAUGHTER				
FORCIBLE RAPE	2			
ROBBERY				
HIGHWAY (STREET, ALLEYS, ETC.)				
COMMERCIAL HOUSE				
GAS OR SERVICE STATION				
CONVENIENCE STORE				
RESIDENCE				
BANK				
MISCELLANEOUS				
TOTAL ROBBERY				
BURGLARY				
RESIDENCE (DWELLING)				
NIGHT (6PM-6AM)	2		\$ 2,225	
DAY (6AM-6PM)				
UNKNOWN				
NON-RESIDENCE (STORE ETC.)				
NIGHT (6PM-6AM)	2			
DAY (6AM-6PM)	2			
UNKNOWN	1		\$ 200	
TOTAL BURGLARY	7		\$ 2,425	
LARCENY-THEFT				
\$200 AND OVER	25		\$ 22,172	
\$50 TO \$200	9		\$ 1,122	
UNDER \$50	40		\$ 394	
TOTAL	74		\$ 23,688	
6X. NATURE OF LARCENIES UNDER ITEM 6				
POCKET-PICKING				
PURSE-SNATCHING				
SHOPLIFTING				
FROM MOTOR VEHICLE		10		\$ 185
MOTOR VEHICLE PARTS & ACCESSORIES				
BICYCLES		3		\$ 490
FROM BUILDING(EX C&H)		51		\$ 20,313
FROM COIN-OP MACHINES				
ALL OTHER		10		\$ 2,700
TOTAL LARCENY		74		\$ 23,688
MOTOR VEHICLE THEFT				. , -
STOLEN & RECOVERED LOCALLY				
STOLEN LOCALLY & RECOVERED OTHER				
TOTAL STOLEN OTHER & RECOVERED LOCAL				
STOLEN IN OTHER JURIS & RECOVERED LOCALLY				
TOTAL MOTOR VEHICLE THEFT				
GRAND TOTAL	83		\$ 26,113	
CIAND TOTAL			<b>4 20,110</b>	

### PROPERTY BY TYPE AND VALUE

Type of Property	Monetary Value of Property	Stolen in Your Jurisdiction
(1)	STOLEN (2)	RECOVERED (3)
CURRENCY, NOTES, ETC.	\$ 429	\$ 50
JEWELRY & PRECIOUS METALS		
CLOTHING AND FURS	\$ 125	\$ 100
LOCALLY STOLEN MOTOR VEHICLE		
OFFICE EQUIPMENT	\$ 15,002	\$ 1,500
TV, RADIOS, CAMERAS, ETC.	\$ 4,759	\$ 1,225
FIREARMS		
HOUSEHOLD GOODS	\$ 994	\$ 500
CONSUMABLE GOODS		
LIVESTOCK		
MISCELLANEOUS	\$ 4,804	\$ 619
GRAND TOTAL	\$ 26,113	\$ 3,994

			18 Years of age and over  AGE															RA	CE				
CLASSIFICATIONS	UCR	SEX	18	19	20	21	22	23	24	25	30	35	40	45	50	55	60	65	тот	WHT	BLK	IND	ASN
OF OFFENSES MURDER/NONNEG	01A	M								29	34	39	44	49	54	59	64	οv					
MANSLAUGHTER		F																					
MANOLALIQUEED	045																						
MANSLAUGHTER BY NEGLIGENCE	01B	М																					
		F																					
RAPE BY FORCE	02	М																					
		F																					
ROBBERY	03	М																					
		F																					
AGGRAVATED ASSAULT	04	М																					
		F																					
BURGLARY	05	М	1	1	1														3	2	1		
		F																					
LARCENY	06	М	1	2	1	4													8	7	1		
		F																					
MOTOR VEHICLE THEFT	07	М								1									1			1	
I		F																					
OTHER ASSAULTS	08	М	1	1				1	1	1									5	1		4	
		F					1			1									2	1		1	
ARSON	09	М																					
		F																					
FORGERY	10	М																					
		F																					
FRAUD	11	М				2													2	2			
		F																					
EMBEZZLEMENT	12	М																					
		F																					
STOLEN	13	М																					
PROPERTY		F																					
VANDALISM	14	М																					
VAINDALISIVI	'*	F																					
MEADONS	45		4							1										-0			
WEAPONS	15	М	1	4						1									2	2			
DD 0 07:: :: - : :		F		1															1	1			
PROSTITUTION	16	M																					
		F																					

									18 Yea	rs of age		/er									RA	CE	
																	<u> </u>						
CLASSIFICATIONS OF OFFENSES			18	19	20	21	22	23	24	25 29	30 34	35 39	40 44	45 49	50 54	55 59	60 64	65 OV	тот	WHT	BLK	IND	ASN
SEX OFFENSES	17	М																					
		F																					
DRUG/SALE/MAN	180	М		1															1	1			
		F																					
NARCOTICS	180a	М																					
		F																					
MARIJUANA	180b	М		1															1	1			
		F																					
SYNTHETIC NARC	180c	М																					
		F																					
OTHER/NON- NARC	180d	М																					
		F																					
DRUG/POSSESSIO N	185	М	8	7	3			1	2	3	2	4		1	2				33	27		4	2
		F		1		1				2	2								6	5		1	
NARCOTICS	185e	М								1									1			1	
		F																					
MARIJUANA	185f	М	8	7	3			1	2	2	2	4			2				31	26		3	2
		F		1		1				2	2								6	5		1	
SYNTHETIC NARC	185g	М																					
		F																					
OTHER/NON- NARC	185h	М												1					1	1			
TWITE		F																					
GAMBLING	19	М																					
		F																					
BOOKMAKING	19a	М																					
		F																					
NUMBERS	19b	М																					
		F																					
OTHER GAMBLING	19c	М																					
GAIVIDLING		F																					
FAMILY/CHILD	20	М																					
		F											1						1			1	
DRIVING INFLUENCE	21	М	4	2	1	4	6	5	2	11	4	4	2	2	6				53	36	3	12	2
INFLUENCE		F			3		2		1	6	8	4	3	2					29	23	1	5	
		l .						L		L			<u> </u>	<u> </u>	<u> </u>	L	I	l .			L		ш

									io real														
										AGE											RA	CE	
CLASSIFICATIONS OF OFFENSES	UCR	SEX	18	19	20	21	22	23	24	25 29	30 34	35 39	40 44	45 49	50 54	55 59	60 64	65 OV	тот	WHT	BLK	IND	ASN
LIQUOR LAWS	22	М	1	2	1	3		1											8	5		3	
		F		1															1			1	
DRUNKENNESS	23	М																					
		F																					
DISORDERLY CONDUCT	24	М							1		1		1						3		1	2	
		F					1												1			1	
VAGRANCY	25	М																					
		F																					
ALL OTHER	26	М	2	2	3	1	1	5	2	10	6	1	3	2	6			1	45	27	7	10	1
		F			2		1	1		3			1		1				9	5	1	3	
SUSPICION	27	М																					
		F																					
CURFEW	28	М																					
		F																					
TOTAL BY SEX		М	19	18	10	14	7	13	8	27	13	9	6	5	14			1	164	110	13	36	5
		F		3	5	1	5	1	1	12	10	4	5	2	1				50	35	2	13	
GRAND TOTAL			19	21	15	15	12	14	9	39	23	13	11	7	15			1	214	145	15	49	5

CLASSIFICATIONS OF OFFENSES   UCR   SEX   Unique   10-12   13-14   15   16   17   TOT   WHT   BLX   NO   ASN			unde	er 18 Ye	ars or a	AC	GE.				RACE				
MURDERNONNEG MANSLAUGHTER  D1A  MANSLAUGHTER BY NEGLIGENCE  D1B  M  F  M  M  F  M  M  M  M  M  M  M  M	CLASSIFICATIONS OF OFFENSES	UCR	SEX	Under 10	10-12	13-14	15	16	17	тот	WHT			ASN	
MANSLAUGHTER BY NEGLIGENCE    M	MURDER/NONNEG MANSLAUGHTER	01A	М												
F			F												
RAPE BY FORCE  22	MANSLAUGHTER BY NEGLIGENCE	01B	М												
ROBBERY  O3			F												
ROBBERY	RAPE BY FORCE	02	М												
AGGRAVATED ASSAULT  104			F												
AGGRAVATED ASSAULT	ROBBERY	03	М												
BURGLARY  55  M F S S S S S S S S S S S S S S S S S			F												
BURGLARY  05  M F 07  M F 08	AGGRAVATED ASSAULT	04	М												
F			F												
LARCENY  06  M F  07  M  08  M	BURGLARY	05	М												
F			F												
MOTOR VEHICLE THEFT  07  M 08  M 09  M 09  M 00	LARCENY	06	М												
F			F												
OTHER ASSAULTS  08  M  F  08  M  R  R	MOTOR VEHICLE THEFT	07	М												
FORGERY  10  M  M  M  M  M  M  M  M  M  M  M  M  M			F												
ARSON  OP  M  F  OP  N  F  OP  N  OP  N  OP  N  OP  N  OP  N  OP  OP	OTHER ASSAULTS	08	М												
FORGERY  10  M  F  10  M  F  10  M  F  10  M  F  10  M  M  M  M  M  M  M  M  M  M  M  M  M			F												
FORGERY FORGERY  10  M  N  N  N  N  N  N  N  N  N  N  N  N	ARSON	09	М												
FRAUD    F			F												
FRAUD  11	FORGERY	10	М												
F			F												
EMBEZZLEMENT  12  M  F  N  N  N  N  N  N  N  N  N  N  N  N	FRAUD	11	М												
F			F												
STOLEN PROPERTY  13	EMBEZZLEMENT	12	М												
F       M			F												
VANDALISM  14  M  F  N  N  N  N  N  N  N  N  N  N  N  N	STOLEN PROPERTY	13	М												
WEAPONS       15       M<			F												
WEAPONS         15         M         III         III <td>VANDALISM</td> <td>14</td> <td>М</td> <td></td>	VANDALISM	14	М												
F         M			F												
PROSTITUTION 16 M S S S S S S S S S S S S S S S S S S	WEAPONS	15	М												
			F												
F	PROSTITUTION	16	М												
			F												

CLASSIFICATIONS OF OFFENSES  17	under 18 Years of age  AGE RACE													
SEX OFFENSES  17						AC	3E					RA	CE	
F	CLASSIFICATIONS OF OFFENSES	UCR	SEX	Under 10	10-12	13-14	15	16	17	тот	WHT	BLK	IND	ASN
NARCOTICS	SEX OFFENSES	17												
F														
NARCOTICS  180a  M F  MARIJUANA  180b M F  SYNTHETIC NARC  180c M F  OTHER, NON-NARC  180d M F  ORUGYPOSSESSION  185 M F  NARCOTICS  1856 M F  SYNTHETIC NARC  1859 M F  OTHER, NON-NARC  1859 M F  SYNTHETIC NARC  1859 M F  SYNTHETIC NARC  1859 M F  OTHER, NON-NARC  190 M F  OTHER, NON-NARC  190 M F  OTHER, NON-NARC  190 M F  OTHER, NON-NARC  190 M F  OTHER, OTHER, NON-NARC  190 M F  OTHER, OTHER, OTHER, NON-NARC  190 M F  OTHER, OTHER	DRUG/SALE/MAN	180												
F														
MARIJUANA 180b M F	NARCOTICS	180a												
F	144 R. W. W. W.	4001												
SYNTHETIC NARC  1806	MARIJUANA	180b												
F														
OTHER/NON-NARC  180d M F F DRUG/POSSESSION  185 M F F NARCOTICS  185e M F F NARIJUANA  185f M F F SYNTHETIC NARC  185g M F F SYNTHETIC NARC  185h M F F SOMBLING  190 M F SOMB	SYNTHETIC NARC	180c												
F			F											
185   M	OTHER/NON-NARC	180d	М											
F														
NARCOTICS  185e  M F  MARIJUANA  186f M F  SYNTHETIC NARC  185g M F  OTHER/NON-NARC  185h M F  OTHER/NON-NARC  199 M F  NUMBERS  190 M F  OTHER GAMBLING  190 M F  OTHER GA	DRUG/POSSESSION	185												
F														
MARIJUANA  185f M F F SYNTHETIC NARC  185g M F F OTHER/NON-NARC  185h M F F SAMBLING  19 M F NUMBERS  19b M F OTHER GAMBLING  19c M F SAMILY/CHILD  20 M DRIVING INFLUENCE  21 M	NARCOTICS	185e												
F			F											
SYNTHETIC NARC  1859	MARIJUANA	185f	М											
F			F											
OTHER/NON-NARC  185h M	SYNTHETIC NARC	185g	М											
F			F											
19   M	OTHER/NON-NARC	185h	М											
F			F											
BOOKMAKING	GAMBLING	19												
F			F											
NUMBERS 19b M	BOOKMAKING	19a	М											
F			F											
OTHER GAMBLING 19c M F	NUMBERS	19b												
F F F F F F F F F F F F F F F F F F F			F											
FAMILY/CHILD  20 M  F  DRIVING INFLUENCE  21 M	OTHER GAMBLING	19c												
F DRIVING INFLUENCE 21 M			F											
DRIVING INFLUENCE 21 M	FAMILY/CHILD	20	М											
			F											
F	DRIVING INFLUENCE	21	М											
			F											

					AG	SE.					RA	CE	
CLASSIFICATIONS OF OFFENSES	UCR	SEX	Under 10	10-12	13-14	15	16	17	тот	WHT	BLK	IND	ASN
LIQUOR LAWS	22	М						1	1			1	
		F											
DRUNKENNESS	23	М											
		F											
DISORDERLY CONDUCT	24	М											
		F											
VAGRANCY	25	М											
		F											
ALL OTHER	26	М						1	1			1	
		F				1			1	1			
SUSPICION	27	М											
		F											
CURFEW	28	М											
		F											
RUN-AWAYS	29	М											
		F											
TOTAL BY SEX		М						2	2			2	
		F				1			1	1			
GRAND TOTAL						1		2	3	1		2	

### ARSON OFFENSES KNOWN TO LAW ENFORCEMENT

1	2	3	4	5	6	7	8
Property Classification	Offenses Reported or Known to Police (Include Unfounded and attempts)	Unfounded, i.e. False or Baseless Complaints	Number of Actual Offenses (Column 2 Minus Column 3) (Include Attempts)	Total Offenses Cleared by Arrest or Exceptional Means (Include Column 6)	Number of Clearances Involving Only Persons Under 18 Years of Age	Offenses Where Structures Uninhabited, Abandoned, or not Normally in Use	Estimated Value of Property Damage
STRUCTURAL							
A. Single Occupancy Residential: Houses, Townhouses, Duplexes, etc.							
B. Other Residential: Apartments, Tenements, Flats, Hotels, Motels, Inns, Dormitories, Boarding Houses, etc.							
C. Storage: Barns, Garages, Warehouses, etc.							
D. Industrial/Manufacturing:							
E. Other Commercial: Stores, Restaurants, Offices, etc.							
F. Community/Public: Churches, Jails, Schools, Colleges, Hosptials, etc.							
G. All Other Structure: Out Buildings, Monuments, Buildings Under Constructions, etc.							
TOTAL							
MOBILE							
H. Motor Vehicles: Automoblies, Trucks, Buses, Motorcycles, etc. UCR Definition							
Other Mobile Property:     Trailers, Recreational Vehicles,     Airplanes, Boats, etc.							
TOTAL							
OTHER							
J. TOTAL OTHER Crops, Timber, Fences, Signs, etc.							
TOTAL							
GRAND TOTAL							

### Calendar Year: 2010

### LAW ENFORCEMENT OFFICERS KILLED OR ASSAULTED

		Type of Weapon					Type of Assignment							
	Total		Knife or	Other	Hands, fists,	Two-	One-o		Detection Special		Ot	her	Officer	
	assaults by weapon	Firearm	other cutting instru- ment	danger -ous weapon	feet, etc.	officer vehicle	Alone	Asst	Alone	Ast	Alone	Asst	assaults cleared	
Type of Activity	А	В	С	D	Е	F	G	Н	- 1	J	K	L	М	
Responding to disturbance calls (family quarrels, person with firearm, etc.														
2. Burglaries in progress or pursuing burglary suspects														
3. Robberies in progress or pursuing robbery suspects														
4. Attempting other arrests														
5. Civil disorder (riot, mass disobedience, etc.)														
6. Handling, transporting, custody of prisoners														
7. Investigating suspicious persons or circumstances														
8. Ambush – no warning														
9. Mentally deranged														
10. Traffic pursuits and stops														
11. All other														
12. TOTAL (1-11)														
13. Number with person injury														
14. Number without personal injury														
						•								
15. TIME OF ASSAULTS	12 AM	2 AM	4 AM	6 AM	8 AM	10 AM	NOON	2 PM	4 PM	6 PM	8 PM	10 PM	UNK	

THIS PAGE INTENTIONALLY LEFT BLANK

#### OFFENSES KNOWN TO LAW ENFORCEMENT

(1)	(2)	(3)	(4)	(5)	(6)
Classification of Offense	Offenses Reported	Unfounded Offenses	Actual Offenses	Offenses Cleared	Juveniles Only
CRIMINAL HOMICIDE					
MURDER/NONNEG MANSLAUGHTER					
MANSLAUGHTER BY NEGLIGENCE					
TOTAL					
FORCIBLE RAPE					
RAPE BY FORCE	2		2	2	
ATTEMPTED FORCIBLE RAPE					
TOTAL	2		2	2	
ROBBERY					
FIREARM					
KNIFE/CUTTING INSTRUMENT					
OTHER DANGEROUS WEAPON					
STRONG-ARM (HANDS, FISTS)					
TOTAL					
ASSAULT					
FIREARM	1		1	1	
KNIFE OR CUTTING INSTRUMENT	2		2	2	
OTHER DANGEROUS WEAPON	2		2	1	
HANDS, FIST, FEET, AGGRAVATED	15	2	13	10	1
OTHER ASSAULTS - SIMPLE	43	5	38	32	
TOTAL	63	7	56	46	1
BURGLARY					
FORCIBLE ENTRY	3		3	2	
UNLAWFUL ENTRY - NO FORCE	7	1	6	3	
ATTEMPTED FORCIBLE ENTRY	5		5		
TOTAL	15	1	14	5	
LARCENY-THEFT					
THEFT (EX MOTOR VEHICLE)	102	3	99	11	
TOTAL	102	3	99	11	
MOTOR VEHICLE THEFT					
AUTOS	3		3	2	
TRUCKS AND BUSES	1		1	1	
OTHER VEHICLES	3	1	2		
TOTAL	7	1	6	3	
GRAND TOTAL	189	12	177	67	1

### PROPERTY STOLEN BY CLASSIFICATION

CLASSIFICATION OF OFFENSES	NUMBER OFFE		VALUE OF P	
MURDER/NONNEG MANSLAUGHTER				
FORCIBLE RAPE	2			
ROBBERY				
HIGHWAY (STREET, ALLEYS, ETC.)				
COMMERCIAL HOUSE				
GAS OR SERVICE STATION				
CONVENIENCE STORE				
RESIDENCE				
BANK				
MISCELLANEOUS				
TOTAL ROBBERY				
BURGLARY				
RESIDENCE (DWELLING)				
NIGHT (6PM-6AM)	9		\$ 8,915	
DAY (6AM-6PM)	4		\$ 360	
UNKNOWN				
NON-RESIDENCE (STORE ETC.)				
NIGHT (6PM-6AM)	1			
DAY (6AM-6PM)				
UNKNOWN				
TOTAL BURGLARY	14		\$ 9,275	
LARCENY-THEFT	• • • • • • • • • • • • • • • • • • • •		Ψ 0,210	
\$200 AND OVER	54		\$ 44,643	
\$50 TO \$200	28		\$ 2,701	
UNDER \$50	17		\$ 251	
TOTAL	99		\$ 47,595	
6X. NATURE OF LARCENIES UNDER ITEM 6	99		Ψ 47,595	
POCKET-PICKING				
PURSE-SNATCHING		1		\$ 75
SHOPLIFTING		4		\$ 121
FROM MOTOR VEHICLE		5		\$ 5,805
MOTOR VEHICLE PARTS & ACCESSORIES		1		\$ 500
		10		\$ 5,650
BICYCLES  FROM PLIII DING/FX COLD		10		\$ 5,030
FROM BUILDING(EX C&H)				<b>\$411</b>
FROM COIN-OP MACHINES		77		Ф ол ооо
ALL OTHER		77		\$ 35,033
TOTAL LARCENY	-	99	¢ 00 500	\$ 47,595
MOTOR VEHICLE THEFT	6		\$ 29,500	
STOLEN & RECOVERED LOCALLY	2			
STOLEN LOCALLY & RECOVERED OTHER				
TOTAL STOLEN OTHER & RECOVERED LOCAL	2			
STOLEN IN OTHER JURIS & RECOVERED LOCALLY			A 22	
TOTAL MOTOR VEHICLE THEFT	6		\$ 29,500	
GRAND TOTAL	121		\$ 86,370	

### PROPERTY BY TYPE AND VALUE

Type of Property	Monetary Value of Property	Stolen in Your Jurisdiction
(1)	STOLEN (2)	RECOVERED (3)
CURRENCY, NOTES, ETC.	\$ 7,737	\$ 200
JEWELRY & PRECIOUS METALS	\$ 2,200	
CLOTHING AND FURS	\$ 4,291	\$ 506
LOCALLY STOLEN MOTOR VEHICLE	\$ 29,500	\$ 22,000
OFFICE EQUIPMENT	\$ 7,399	\$ 3,200
TV, RADIOS, CAMERAS, ETC.	\$ 3,192	\$ 399
FIREARMS	\$ 1,578	\$ 500
HOUSEHOLD GOODS	\$ 734	
CONSUMABLE GOODS	\$ 2,282	\$ 74
LIVESTOCK		
MISCELLANEOUS	\$ 27,457	\$ 7,335
GRAND TOTAL	\$ 86,370	\$ 34,214

				AGE								RA	CE										
CLASSIFICATIONS	UCR	SEX	18	19	20	21	22	23	24	25	30	35	40	45	50	55	60	65	тот	WHT	BLK	IND	ASN
OF OFFENSES MURDER/NONNEG	01A	М								29	34	39	44	49	54	59	64	ov					
MANSLAUGHTER		F																					
MANSLAUGHTER	01B	М																					
BY NEGLIGENCE		F																					
RAPE BY FORCE	02	М									1								1			1	
		F																					
ROBBERY	03	М																					
		F																					
AGGRAVATED ASSAULT	04	М								1	1		1	1					4	4			
NOONOLI		F				1					1								2	2			
BURGLARY	05	М	1					1					1						3	3			
		F							1										1	1			
LARCENY	06	М	1		1			1		3									6	4		2	
		F	1						1										2	2			
MOTOR VEHICLE THEFT	07	М						1						1					2	2			
		F												1					1	1			
OTHER ASSAULTS	08	М			1	1	1			4	3	2	3	2	2				19	16	1	2	
		F						1			1	5	1						8	7		1	
ARSON	09	М																					
		F																					
FORGERY	10	М																					
		F																					
FRAUD	11	M																					
EMBEZZLEMENT	12	F M				1													1	1			
EMBEZZLEMENT	12	F																					
STOLEN	13	M																					
PROPERTY	10	F																					
VANDALISM	14	M		1			1				2								4	3		1	
V, II VD, ILIOIVI		F							1										1	1			
WEAPONS	15	M								1	1				1				3	3			
		F																					
PROSTITUTION	16	M																					
		F																					
						<u> </u>	<u> </u>	<u> </u>	<u> </u>	<u> </u>													Ш

				18 Years of age and over  AGE																RA	CE		
CLASSIFICATIONS	UCR	erv	18	19	20	21	22	23	24			25	40	45	E0.	FF	60	65	тот	WHT	BLK	IND	ASN
OF OFFENSES			18	19	20	21	22	23	24	25 29	30 34	35 39	40 44	45 49	50 54	55 59	60 64	OV	101	WITT	BLK	טאו	ASN
SEX OFFENSES	17	М																					
		F				1													1	1			
DRUG/SALE/MAN	180	М																					
		F																					
NARCOTICS	180a	М																					
		F																					
MARIJUANA	180b	М																					
		F																					
SYNTHETIC NARC	180c	М																					
		F																					
OTHER/NON- NARC	180d	М																					
		F																					
DRUG/POSSESSIO	185	М								1		1	1	1					4	4			
		F									1								1	1			
NARCOTICS	185e	М																					
		F																					
MARIJUANA	185f	М								1				1					2	2			
		F									1								1	1			
SYNTHETIC	185g	М																					
NARC		F																					
OTHER/NON-	185h	М										1	1						2	2			
NARC		F																					
GAMBLING	19	М																					
		F																					
BOOKMAKING	19a	М																					
		F																					
NUMBERS	19b	М																					
		F																					
OTHER	19c	М																					
GAMBLING		F																					
FAMILY/CHILD	20	M																					
		F										1							1			1	
DRIVING	21	M	2		1	2	1		1	9	1	3	4	2	3				29	26		2	1
INFLUENCE	-'	F	_										T									_	
		r					1		2	1	1								5	5			

### AGENCY: VALDEZ POLICE DEPARTMENT Calendar Year: 2010

									18 Yeai	AGE											RA	CE	
CLASSIFICATIONS OF OFFENSES	UCR	SEX	18	19	20	21	22	23	24	25 29	30 34	35 39	40 44	45 49	50 54	55 59	60 64	65 OV	тот	WHT	BLK	IND	ASN
LIQUOR LAWS	22	М	8	5	2	1				1									17	14		3	
		F	5	1	1														7	7			
DRUNKENNESS	23	М																					
		F																					
DISORDERLY CONDUCT	24	М									1	1							2	2			
		F																					
VAGRANCY	25	М																					
		F																					
ALL OTHER	26	М	3	3	1	7	7	2	7	20	12	8	9	3	3		3	4	92	84	2	6	
		F	1	2		4	1	3	4	4		4	3	1	1	2			30	28		2	
SUSPICION	27	М																					
		F																					
CURFEW	28	М																					
		F																					
TOTAL BY SEX		М	15	9	6	11	10	5	8	40	22	15	19	10	9		3	4	186	165	3	17	1
		F	7	3	1	7	2	4	9	5	4	10	4	2	1	2			61	57		4	
GRAND TOTAL			22	12	7	18	12	9	17	45	26	25	23	12	10	2	3	4	247	222	3	21	1

			AGE							RA	CE		
CLASSIFICATIONS OF OFFENSES	UCR	SEX	Under 10	10-12	13-14	15	16	17	тот	WHT	BLK	IND	ASN
MURDER/NONNEG MANSLAUGHTER	01A	М											
		F											
MANSLAUGHTER BY NEGLIGENCE	01B	М											
		F											
RAPE BY FORCE	02	М						1	1	1			
		F											
ROBBERY	03	М											
		F											
AGGRAVATED ASSAULT	04	М						1	1	1			
		F											
BURGLARY	05	М											
		F											
LARCENY	06	М			1	1			2	2			
		F											
MOTOR VEHICLE THEFT	07	М											
		F											
OTHER ASSAULTS	08	М											
		F											
ARSON	09	М											
		F											
FORGERY	10	М											
		F											
FRAUD	11	М											
		F											
EMBEZZLEMENT	12	М											
		F											
STOLEN PROPERTY	13	М											
		F											
VANDALISM	14	М				1			1	1			
		F		3	3				6	6			
WEAPONS	15	М											
		F											
PROSTITUTION	16	М											
		F											

		una	10 10	ars of a									
					AC	3E					RA	CE	
CLASSIFICATIONS OF OFFENSES	UCR	SEX	Under 10	10-12	13-14	15	16	17	тот	WHT	BLK	IND	ASN
SEX OFFENSES	17	М											
		F											
DRUG/SALE/MAN	180	М											
		F											
NARCOTICS	180a	М											
		F											
MARIJUANA	180b	М											
		F											
SYNTHETIC NARC	180c	М											
		F											
OTHER/NON-NARC	180d	М											
		F											
DRUG/POSSESSION	185	М											
		F											
NARCOTICS	185e	М											
		F											
MARIJUANA	185f	М											
		F											
SYNTHETIC NARC	185g	М											
		F											
OTHER/NON-NARC	185h	М											
		F											
GAMBLING	19	М											
		F											
BOOKMAKING	19a	М											
		F											
NUMBERS	19b	М											
		F											
OTHER GAMBLING	19c	М											
		F											
FAMILY/CHILD	20	М											
		F											
DRIVING INFLUENCE	21	М						1	1	1			
		F						1	1	1			

			AGE								RA	CE	
CLASSIFICATIONS OF OFFENSES	UCR	SEX	Under 10	10-12	13-14	15	16	17	тот	WHT	BLK	IND	ASN
LIQUOR LAWS	22	М						4	4	4			
		F				1	3	1	5	5			
DRUNKENNESS	23	М											
		F											
DISORDERLY CONDUCT	24	М			2				2	2			
		F											
VAGRANCY	25	М											
		F											
ALL OTHER	26	М					1	1	2	2			
		F											
SUSPICION	27	М											
		F											
CURFEW	28	М						1	1	1			
		F											
RUN-AWAYS	29	М											
		F											
TOTAL BY SEX		М			3	2	1	9	15	15			
		F		3	3	1	3	2	12	12			
GRAND TOTAL				3	6	3	4	11	27	27			

### ARSON OFFENSES KNOWN TO LAW ENFORCEMENT

1	2	3	4	5	6	7	8
Property Classification	Offenses Reported or Known to Police (Include Unfounded and attempts)	Unfounded, i.e. False or Baseless Complaints	Number of Actual Offenses (Column 2 Minus Column 3) (Include Attempts)	Total Offenses Cleared by Arrest or Exceptional Means (Include Column 6)	Number of Clearances Involving Only Persons Under 18 Years of Age	Offenses Where Structures Uninhabited, Abandoned, or not Normally in Use	Estimated Value of Property Damage
STRUCTURAL							
A. Single Occupancy Residential: Houses, Townhouses, Duplexes, etc.							
B. Other Residential: Apartments, Tenements, Flats, Hotels, Motels, Inns, Dormitories, Boarding Houses, etc.							
C. Storage: Barns, Garages, Warehouses, etc.							
D. Industrial/Manufacturing:							
E. Other Commercial: Stores, Restaurants, Offices, etc.							
F. Community/Public: Churches, Jails, Schools, Colleges, Hosptials, etc.	1		1			1	\$2,100
G. All Other Structure: Out Buildings, Monuments, Buildings Under Constructions, etc.							
TOTAL	1		1			1	\$2,100
MOBILE							
H. Motor Vehicles: Automoblies, Trucks, Buses, Motorcycles, etc. UCR Definition	1		1				\$27,000
Other Mobile Property:     Trailers, Recreational Vehicles,     Airplanes, Boats, etc.							
TOTAL	1		1				\$27,000
OTHER							
J. TOTAL OTHER Crops, Timber, Fences, Signs, etc.							
TOTAL							
GRAND TOTAL	2		2			1	\$29,100

### LAW ENFORCEMENT OFFICERS KILLED OR ASSAULTED

		Ту	pe of V	/eapon		Type of Assignment							
	Total		Knife or	Other	Hands, fists,	Two-	One-o veh		Detection Special	tive or assgn.	Oti	her	Officer
	assaults by weapon	Firearm	other cutting instru- ment	danger -ous weapon	feet, etc.	officer vehicle	Alone	Asst	Alone	Ast	Alone	Asst	assaults cleared
Type of Activity	А	В	С	D	Е	F	G	Н	- 1	J	K	L	М
Responding to disturbance calls (family quarrels, person with firearm, etc.													
2. Burglaries in progress or pursuing burglary suspects													
3. Robberies in progress or pursuing robbery suspects													
4. Attempting other arrests													
5. Civil disorder (riot, mass disobedience, etc.)													
6. Handling, transporting, custody of prisoners													
7. Investigating suspicious persons or circumstances													
8. Ambush – no warning													
9. Mentally deranged													
10. Traffic pursuits and stops													
11. All other													
12. TOTAL (1-11)													
13. Number with person injury													
14. Number without personal injury													
		-	•			•							
15. TIME OF ASSAULTS	12 AM	2 AM	4 AM	6 AM	8 AM	10 AM	NOON	2 PM	4 PM	6 PM	8 PM	10 PM	UNK

THIS PAGE INTENTIONALLY LEFT BLANK

### OFFENSES KNOWN TO LAW ENFORCEMENT

(1)	(2)	(3)	(4)	(5)	(6)
Classification of Offense	Offenses Reported	Unfounded Offenses	Actual Offenses	Offenses Cleared	Juveniles Only
CRIMINAL HOMICIDE					
MURDER/NONNEG MANSLAUGHTER					
MANSLAUGHTER BY NEGLIGENCE					
TOTAL					
FORCIBLE RAPE					
RAPE BY FORCE					
ATTEMPTED FORCIBLE RAPE					
TOTAL					
ROBBERY					
FIREARM	4		4		
KNIFE/CUTTING INSTRUMENT					
OTHER DANGEROUS WEAPON	1		1		
STRONG-ARM (HANDS, FISTS)	3		3	2	
TOTAL	8		8	2	
ASSAULT					
FIREARM	8		8	2	
KNIFE OR CUTTING INSTRUMENT	3		3	2	
OTHER DANGEROUS WEAPON	18		18	9	
HANDS, FIST, FEET, AGGRAVATED	23		23	12	
OTHER ASSAULTS - SIMPLE	39	1	38	17	4
TOTAL	91	1	90	42	4
BURGLARY					
FORCIBLE ENTRY	22		22	1	
UNLAWFUL ENTRY - NO FORCE	10		10	2	1
ATTEMPTED FORCIBLE ENTRY					
TOTAL	32		32	3	1
LARCENY-THEFT					
THEFT (EX MOTOR VEHICLE)	264	1	263	62	26
TOTAL	264	1	263	62	-
MOTOR VEHICLE THEFT					
AUTOS	13		13	1	
TRUCKS AND BUSES	10		10		
OTHER VEHICLES	8		8		
TOTAL	31		31	1	
GRAND TOTAL	426	2	424	110	31

CLASSIFICATION OF OFFENSES	NUMBER OFFE		VALUE OF P	_
MURDER/NONNEG MANSLAUGHTER				
FORCIBLE RAPE				
ROBBERY				
HIGHWAY (STREET, ALLEYS, ETC.)				
COMMERCIAL HOUSE	4		\$ 1,301	
GAS OR SERVICE STATION				
CONVENIENCE STORE				
RESIDENCE	2			
BANK				
MISCELLANEOUS	2		\$ 160	
TOTAL ROBBERY	8		\$ 1,461	
BURGLARY				
RESIDENCE (DWELLING)				
NIGHT (6PM-6AM)	3		\$ 4,400	
DAY (6AM-6PM)	13		\$ 28,652	
UNKNOWN	2		\$ 2,500	
NON-RESIDENCE (STORE ETC.)				
NIGHT (6PM-6AM)	3			
DAY (6AM-6PM)	11		\$ 7,268	
UNKNOWN				
TOTAL BURGLARY	32		\$ 42,820	
LARCENY-THEFT			. ,	
\$200 AND OVER	107		\$ 97,753	
\$50 TO \$200	46		\$ 4,912	
UNDER \$50	110		\$ 1,100	
TOTAL	263		\$ 103,765	
6X. NATURE OF LARCENIES UNDER ITEM 6			+ 100,100	
POCKET-PICKING				
PURSE-SNATCHING		2		\$ 100
SHOPLIFTING		115		\$ 30,791
FROM MOTOR VEHICLE		51		\$ 26,164
MOTOR VEHICLE PARTS & ACCESSORIES		2		\$ 2,302
BICYCLES		2		\$ 1,157
FROM BUILDING(EX C&H)		64		\$ 33,919
FROM COIN-OP MACHINES		01		Ψ 00,010
ALL OTHER		27		\$ 9,332
TOTAL LARCENY		263		\$ 103,765
MOTOR VEHICLE THEFT	31	200	\$ 275,369	Ψ 100,100
STOLEN & RECOVERED LOCALLY	12		\$ 3,500	
STOLEN & RECOVERED LOCALLY STOLEN LOCALLY & RECOVERED OTHER	5		Ψ 0,000	
TOTAL STOLEN OTHER & RECOVERED LOCAL	17		\$ 3,500	
STOLEN OTHER & RECOVERED LOCALLY	17		ψ 3,300	
TOTAL MOTOR VEHICLE THEFT	31		\$ 275,369	
	334		\$ 275,369 <b>\$ 423,415</b>	
GRAND TOTAL	334		\$ 423,415	

### PROPERTY BY TYPE AND VALUE

Type of Property	Monetary Value of Property	Stolen in Your Jurisdiction
(1)	STOLEN (2)	RECOVERED (3)
CURRENCY, NOTES, ETC.	\$ 9,976	\$ 70
JEWELRY & PRECIOUS METALS	\$ 4,142	\$ 72
CLOTHING AND FURS	\$ 2,394	\$ 1,914
LOCALLY STOLEN MOTOR VEHICLE	\$ 251,724	\$ 55,933
OFFICE EQUIPMENT	\$ 10,533	\$ 2,325
TV, RADIOS, CAMERAS, ETC.	\$ 39,822	\$ 4,114
FIREARMS	\$ 2,016	
HOUSEHOLD GOODS	\$ 1,166	\$ 606
CONSUMABLE GOODS	\$ 2,230	\$ 602
LIVESTOCK		
MISCELLANEOUS	\$ 99,412	\$ 17,672
GRAND TOTAL	\$ 423,415	\$ 83,308

									10 Teal	AGE		701									RA	CE	
CLASSIFICATIONS OF OFFENSES	UCR	SEX	18	19	20	21	22	23	24	25 29	30 34	35 39	40 44	45 49	50 54	55 59	60 64	65 OV	тот	WHT	BLK	IND	ASN
MURDER/NONNEG MANSLAUGHTER	01A	М																					
		F																					
MANSLAUGHTER BY NEGLIGENCE	01B	М																					
		F																					
RAPE BY FORCE	02	М						1											1	1			
		F																					
ROBBERY	03	М							1		3								4	4			
		F																					
AGGRAVATED ASSAULT	04	М	1		2	2	1			1	2	1							10	8	1	1	
		F																					
BURGLARY	05	М		1							1								2	2			
		F																					
LARCENY	06	М	2	3	3	3		3	1	5	4		4						28	25	2	1	
		F	2	4	2	1	2		4	5		4	3						27	24	1	2	
MOTOR VEHICLE THEFT	07	М							1	2									3	3			
		F																					
OTHER ASSAULTS	08	М				2		1	1	5	3		3	1		1			17	15		2	
		F		1						1		1	1					1	5	4	1		
ARSON	09	М																					
		F																					
FORGERY	10	М		1							1	1		1					4	4			
		F																					
FRAUD	11	М								1									1	1			
		F																					
EMBEZZLEMENT	12	М																					
		F																					
STOLEN PROPERTY	13	М																					
		F																					
VANDALISM	14	М				1			1	1		1		1					5	5			
		F					1												1	1			
WEAPONS	15	М								1	1								2	2			
		F																					
PROSTITUTION	16	М																					
		F																					

				18 Years of age and over  AGE															RA	CE			
CLASSIFICATIONS	UCR	SEV	18	19	20	21	22	23	24	25	30	35	40	45	50	55	60	65	тот	WHT	BLK	IND	ASN
OF OFFENSES			16		20	21	22	23	24	29	34	39	44	45 49	54	59	64	OV			BLK	טאו	ASIN
SEX OFFENSES	17	М		1															1	1			
		F																					
DRUG/SALE/MAN	180	М	1			1				1				1				1	5	5			
		F																					
NARCOTICS	180a	М				1													1	1			
		F																					
MARIJUANA	180b	М	1							1				1				1	4	4			
		F																					
SYNTHETIC NARC	180c	М																					
		F																					
OTHER/NON- NARC	180d	М																					
		F																					
DRUG/POSSESSIO N	185	М	2	1			1		1	2	4	1					1		13	11	1	1	
		F	2	1		1			1	1				1					7	7			
NARCOTICS	185e	М	1				1			2		1							5	5			
		F	1						1	1									3	3			
MARIJUANA	185f	М	1	1					1		4								7	5	1	1	
		F	1	1										1					3	3			
SYNTHETIC NARC	185g	М																					
		F				1													1	1			
OTHER/NON- NARC	185h	М															1		1	1			
		F																					
GAMBLING	19	М																					
		F																					
BOOKMAKING	19a	М																					
		F																					
NUMBERS	19b	М																					
		F																					
OTHER	19c	М																					
GAMBLING		F																					
FAMILY/CHILD	20	М																					
		F										1							1		1		
DRIVING	21	М	2	3	3	5	6	4	2	18	21	9	12	8	9	3	2		107	98	1	6	2
INFLUENCE		F		1		2	6			6	6	11	8	1	3	3	1		48	46		2	
L						<u> </u>		<u> </u>	<u> </u>	<u> </u>			<u> </u>	<u> </u>	<u> </u>		<u> </u>				<u> </u>		

### AGENCY: WASILLA POLICE DEPARTMENT Calendar Year: 2010

									10 1 001	AGE		701									RA	CE	
CLASSIFICATIONS	UCR	SEV	18	19	20	21	22	23	24	25	30	35	40	45	50	55	60	65	тот	WHT	BLK	IND	ASN
OF OFFENSES	UCK	SEX	10	19	20	21	22	23	24	29	34	39	44	49	54	59	64	ΟV	101	*****	DER	IND	ASI
LIQUOR LAWS	22	М	2	2	3	2	1				1								11	8	2	1	
		F	1																1			1	
DRUNKENNESS	23	М																					
		F																					
DISORDERLY CONDUCT	24	М					1			4	1	2							8	6	1	1	
		F									1	1							2	2			
VAGRANCY	25	М																					
		F																					
ALL OTHER	26	М	10	6	12	8	4	11	6	53	23	17	12	13	8		4	3	190	168	9	10	3
		F	1	5	7	6		3	4	18	4	7	5	3		2			65	58		6	1
SUSPICION	27	М																					
		F																					
CURFEW	28	М																					
		F																					
TOTAL BY SEX		М	20	18	23	24	14	20	14	94	65	32	31	25	17	4	7	4	412	367	17	23	5
		F	6	12	9	10	9	3	9	31	11	25	17	5	3	5	1	1	157	142	3	11	1
GRAND TOTAL			26	30	32	34	23	23	23	125	76	57	48	30	20	9	8	5	569	509	20	34	6

				ars or a	AC	SE.					RA	CE	
CLASSIFICATIONS OF OFFENSES	UCR	SEX	Under 10	10-12	13-14	15	16	17	тот	WHT	BLK	IND	ASN
MURDER/NONNEG MANSLAUGHTER	01A	M											
		F											
MANSLAUGHTER BY NEGLIGENCE	01B	М											
		F											
RAPE BY FORCE	02	М											
		F											
ROBBERY	03	М											
		F											
AGGRAVATED ASSAULT	04	М											
		F											
BURGLARY	05	М			1	1			2	2			
		F											
LARCENY	06	М		2	9	6	3	2	22	20		2	
		F			5	4	1	4	14	11	1	2	
MOTOR VEHICLE THEFT	07	М											
		F											
OTHER ASSAULTS	08	М			1				1	1			
		F					1		1	1			
ARSON	09	М											
		F											
FORGERY	10	М						1	1	1			
		F											
FRAUD	11	М											
		F											
EMBEZZLEMENT	12	М											
		F											
STOLEN PROPERTY	13	М											
		L											
VANDALISM	14	М											
		F											
WEAPONS	15	М											
		F											
PROSTITUTION	16	М											
		F											

AGE	ACE IND A	AS
10	IND #	AS
F		
DRUG/SALE/MAN		
NARCOTICS		
NARCOTICS  180a  M  F  N  M  N  N  N  N  N  N  N  N  N  N  N		
MARIJUANA   180b   M		
MARIJUANA  180b  M  F  M  F  M  M  M  M  M  M  M  M  M		
F		
SYNTHETIC NARC  180c  M  F  OTHER/NON-NARC  180d  M  F  OTHER/NON-NARC  180d  F  OTHER/NON-NARC  180d  F  OTHER/NON-NARC  180d  F  OTHER/NON-NARC  185e  M  OTHER/NON-NARC  185e  OTHER/NON-NARC  18		
F		
OTHER/NON-NARC  180d		
DRUG/POSSESSION       185       M       2       1       1       1       5       4         NARCOTICS       185e       M		
DRUG/POSSESSION  185  M 2 1 1 1 5 4  F		
NARCOTICS		
NARCOTICS 185e M F	1	
F I I I I I I I I I I I I I I I I I I I		
MARIJUANA 185f M 2 1 1 1 5 4		
	1	
SYNTHETIC NARC 185g M		
F		
OTHER/NON-NARC 185h M		
F		
GAMBLING 19 M		
BOOKMAKING 19a M		
F		
NUMBERS 19b M		
F I I I I I I I I I I I I I I I I I I I		
OTHER GAMBLING 19c M		
F		
FAMILY/CHILD 20 M		
F		
DRIVING INFLUENCE         21         M         1         1         1         3         3	1 1	
F 1 1 1		

			AGE								RA	CE	
CLASSIFICATIONS OF OFFENSES	UCR	SEX	Under 10	10-12	13-14	15	16	17	тот	WHT	BLK	IND	ASN
LIQUOR LAWS	22	M					3	2	5	4		1	
		F			1	3		2	6	5		1	
DRUNKENNESS	23	М											
		F											
DISORDERLY CONDUCT	24	М											
		F											
VAGRANCY	25	М											
		F											
ALL OTHER	26	M	1				2	4	7	7			
		F					1	4	5	5			
SUSPICION	27	М											
		F											
CURFEW	28	M											
		F											
RUN-AWAYS	29	M											
		F											
TOTAL BY SEX		М	1	4	13	7	10	11	46	42		4	
		F			6	7	3	11	27	23	1	3	
GRAND TOTAL			1	4	19	14	13	22	73	65	1	7	

### ARSON OFFENSES KNOWN TO LAW ENFORCEMENT

1	2	3	4	5	6	7	8
Property Classification	Offenses Reported or Known to Police (Include Unfounded and attempts)	Unfounded, i.e. False or Baseless Complaints	Number of Actual Offenses (Column 2 Minus Column 3) (Include Attempts)	Total Offenses Cleared by Arrest or Exceptional Means (Include Column 6)	Number of Clearances Involving Only Persons Under 18 Years of Age	Offenses Where Structures Uninhabited, Abandoned, or not Normally in Use	Estimated Value of Property Damage
STRUCTURAL							
A. Single Occupancy Residential: Houses, Townhouses, Duplexes, etc.	1		1			1	
B. Other Residential: Apartments, Tenements, Flats, Hotels, Motels, Inns, Dormitories, Boarding Houses, etc.							
C. Storage: Barns, Garages, Warehouses, etc.							
D. Industrial/Manufacturing:							
E. Other Commercial:     Stores, Restaurants, Offices, etc.	2		2			2	
F. Community/Public: Churches, Jails, Schools, Colleges, Hosptials, etc.							
G. All Other Structure: Out Buildings, Monuments, Buildings Under Constructions, etc.							
TOTAL	3		3			3	
MOBILE							
H. Motor Vehicles: Automoblies, Trucks, Buses, Motorcycles, etc. UCR Definition							
I. Other Mobile Property: Trailers, Recreational Vehicles, Airplanes, Boats, etc.							
TOTAL							
OTHER							
J. TOTAL OTHER Crops, Timber, Fences, Signs, etc.							-
TOTAL							
GRAND TOTAL	3		3			3	

#### LAW ENFORCEMENT OFFICERS KILLED OR ASSAULTED

		Ту	pe of W	/eapon									
	Total		Knife or	Other	Hands, fists,	Two-	One-o veh		Detection Special		Oti	her	Officer
	assaults by weapon	Firearm	other cutting instru- ment	danger -ous weapon	feet, etc.	officer vehicle	Alone	Asst	Alone	Ast	Alone	Asst	assaults cleared
Type of Activity	А	В	С	D	Е	F	G	Н	-	J	K	L	М
Responding to disturbance calls (family quarrels, person with firearm, etc.													
2. Burglaries in progress or pursuing burglary suspects													
3. Robberies in progress or pursuing robbery suspects													
4. Attempting other arrests													
5. Civil disorder (riot, mass disobedience, etc.)													
6. Handling, transporting, custody of prisoners													
7. Investigating suspicious persons or circumstances													
8. Ambush – no warning													
9. Mentally deranged													
10. Traffic pursuits and stops													
11. All other													
12. TOTAL (1-11)													
13. Number with person injury													
14. Number without personal injury													
						J							
15. TIME OF ASSAULTS	12 AM	2 AM	4 AM	6 AM	8 AM	10 AM	NOON	2 PM	4 PM	6 PM	8 PM	10 PM	UNK

15. TIME OF ASSAULTS	12 AM	2 AM	4 AM	6 AM	8 AM	10 AM	NOON	2 PM	4 PM	6 PM	8 PM	10 PM	UNK

THIS PAGE INTENTIONALLY LEFT BLANK

#### OFFENSES KNOWN TO LAW ENFORCEMENT

(1)	(2)	(3)	(4)	(5)	(6)
Classification of Offense	Offenses Reported	Unfounded Offenses	Actual Offenses	Offenses Cleared	Juveniles Only
CRIMINAL HOMICIDE					
MURDER/NONNEG MANSLAUGHTER					
MANSLAUGHTER BY NEGLIGENCE					
TOTAL					
FORCIBLE RAPE					
RAPE BY FORCE					
ATTEMPTED FORCIBLE RAPE					
TOTAL					
ROBBERY					
FIREARM					
KNIFE/CUTTING INSTRUMENT					
OTHER DANGEROUS WEAPON					
STRONG-ARM (HANDS, FISTS)					
TOTAL					
ASSAULT					
FIREARM					
KNIFE OR CUTTING INSTRUMENT					
OTHER DANGEROUS WEAPON					
HANDS, FIST, FEET, AGGRAVATED					
OTHER ASSAULTS - SIMPLE	20		20	19	1
TOTAL	20		20	19	1
BURGLARY					
FORCIBLE ENTRY	3		3		
UNLAWFUL ENTRY - NO FORCE	3		3		
ATTEMPTED FORCIBLE ENTRY	1		1		
TOTAL	7		7		
LARCENY-THEFT					
THEFT (EX MOTOR VEHICLE)	36		36	3	
TOTAL	36		36	3	
MOTOR VEHICLE THEFT					
AUTOS					
TRUCKS AND BUSES					
OTHER VEHICLES					
TOTAL					
GRAND TOTAL	63		63	22	1

CLASSIFICATION OF OFFENSES	NUMBER OFFE		VALUE OF P	
MURDER/NONNEG MANSLAUGHTER				
FORCIBLE RAPE				
ROBBERY				
HIGHWAY (STREET, ALLEYS, ETC.)				
COMMERCIAL HOUSE				
GAS OR SERVICE STATION				
CONVENIENCE STORE				
RESIDENCE				
BANK				
MISCELLANEOUS				
TOTAL ROBBERY				
BURGLARY				
RESIDENCE (DWELLING)				
NIGHT (6PM-6AM)				
DAY (6AM-6PM)				
UNKNOWN	1		\$ 2,300	
NON-RESIDENCE (STORE ETC.)				
NIGHT (6PM-6AM)				
DAY (6AM-6PM)	1		\$ 80	
UNKNOWN	5		\$ 2,100	
TOTAL BURGLARY	7		\$ 4,480	
LARCENY-THEFT	<u> </u>		Ψ 1,100	
\$200 AND OVER	20		\$ 26,950	
\$50 TO \$200	8		\$ 879	
UNDER \$50	8		\$ 79	
TOTAL	36		\$ 27,908	
6X. NATURE OF LARCENIES UNDER ITEM 6			<b>4</b> 2.1,000	
POCKET-PICKING				
PURSE-SNATCHING				
SHOPLIFTING				
FROM MOTOR VEHICLE		2		\$ 330
MOTOR VEHICLE PARTS & ACCESSORIES				Ψ 000
BICYCLES		1		\$ 400
FROM BUILDING(EX C&H)		15		\$ 4,654
FROM COIN-OP MACHINES		10		Ψ +,00+
ALL OTHER		18		\$ 22,524
-		36		\$ 27,908
TOTAL LARCENY		30		ψ ∠1,908
MOTOR VEHICLE THEFT				
STOLEN & RECOVERED LOCALLY				
STOLEN LOCALLY & RECOVERED OTHER				
TOTAL STOLEN OTHER & RECOVERED LOCAL				
STOLEN IN OTHER JURIS & RECOVERED LOCALLY				
TOTAL MOTOR VEHICLE THEFT				
GRAND TOTAL	43		\$ 32,388	

### PROPERTY BY TYPE AND VALUE

Type of Property	Monetary Value of Property	Stolen in Your Jurisdiction
(1)	STOLEN (2)	RECOVERED (3)
CURRENCY, NOTES, ETC.	\$ 4,000	
JEWELRY & PRECIOUS METALS	\$ 1,500	
CLOTHING AND FURS	\$ 230	
LOCALLY STOLEN MOTOR VEHICLE		
OFFICE EQUIPMENT	\$ 500	
TV, RADIOS, CAMERAS, ETC.	\$ 2,050	\$ 50
FIREARMS		
HOUSEHOLD GOODS	\$ 5	
CONSUMABLE GOODS	\$ 11,679	\$ 50
LIVESTOCK		
MISCELLANEOUS	\$ 12,424	\$ 620
GRAND TOTAL	\$ 32,388	\$ 720

									18 Year	s of age	e and ov	/er									RA	CE	
CLASSIFICATIONS	UCR	SEX	18	19	20	21	22	23	24	25	30	35	40	45	50	55	60	65	тот	WHT	BLK	IND	ASN
OF OFFENSES MURDER/NONNEG	01A	М								29	34	39	44	49	54	59	64	οv					
MANSLAUGHTER	0171	F																					
MANSLAUGHTER	01B	М																					
BY NEGLIGENCE	UIB																						
		F																					
RAPE BY FORCE	02	M																					
		F																					
ROBBERY	03	М																					
		F																					
AGGRAVATED ASSAULT	04	М																					
		F																					
BURGLARY	05	М																					
		F																					
LARCENY	06	М			1							1					1		3	2		1	
		F												1					1			1	
MOTOR VEHICLE THEFT	07	М																					
		F																					
OTHER ASSAULTS	08	М			1			1		3	1	1		2	3				12	7		5	
		F	1	1						3				2					7	4		3	
ARSON	09	М																					
		F																					
FORGERY	10	М																					
		F																					
FRAUD	11	М								1									1	1			
		F																					
EMBEZZLEMENT	12	М																					
		F																					
STOLEN PROPERTY	13	М																					
		F																					
VANDALISM	14	М						1			1					1			3	2		1	
		F																					
WEAPONS	15	М												1					1	1			
		F																					
PROSTITUTION	16	М																					
1	l .	F																					

									18 Yea	rs of age		/er									RA	^E	
																	<u> </u>						
CLASSIFICATIONS OF OFFENSES			18	19	20	21	22	23	24	25 29	30 34	35 39	40 44	45 49	50 54	55 59	60 64	65 OV	тот	WHT	BLK	IND	ASN
SEX OFFENSES	17	М										1							1	1			
		F																					
DRUG/SALE/MAN	180	М																					
		F																					
NARCOTICS	180a	М																					
		F																					
MARIJUANA	180b	М																					
		F																					
SYNTHETIC NARC	180c	М																					
		F																					
OTHER/NON- NARC	180d	М																					
		F																					
DRUG/POSSESSIO N	185	М	1											1	1				3	3			
		F																					
NARCOTICS	185e	М																					
		F																					
MARIJUANA	185f	М	1											1	1				3	3			
		F																					
SYNTHETIC NARC	185g	М																					
		F																					
OTHER/NON- NARC	185h	М																					
- Wille		F																					
GAMBLING	19	М																					
		F																					
BOOKMAKING	19a	М																					
		F																					
NUMBERS	19b	М																					
		F																					
OTHER GAMBLING	19c	М																					
OAMBLING		F																					
FAMILY/CHILD	20	М																					
		F																					
DRIVING INFLUENCE	21	М						3	1		1	1		2	1		1	1	11	10		1	
III LOLINOL		F									1		1		1		1		4	4			
		L					<u> </u>							<u> </u>		l	l	l .					1

### AGENCY: WRANGELL POLICE DEPARTMENT Calendar Year: 2010

									18 Yeaı	s of age	e and ov	/er											
										AGE											RA	CE	
CLASSIFICATIONS OF OFFENSES	UCR	SEX	18	19	20	21	22	23	24	25 29	30 34	35 39	40 44	45 49	50 54	55 59	60 64	65 OV	тот	WHT	BLK	IND	ASN
LIQUOR LAWS	22	М	2																2	2			
		F																					
DRUNKENNESS	23	М																					
		F																					
DISORDERLY CONDUCT	24	М																					
		F																					
VAGRANCY	25	М																					
		F																					
ALL OTHER	26	М	6	6	8	6	7	8	3	15	11	6	7	15	13	6	10	14	141	123	1	17	
		F	6	3	4			1		6	6	6	5	6	3	7	2	4	59	52		7	
SUSPICION	27	М																					
		F																					
CURFEW	28	М																					
		F																					
TOTAL BY SEX		М	9	6	10	6	7	13	4	19	14	10	7	21	18	7	12	15	178	152	1	25	
		F	7	4	4			1		9	7	6	6	9	4	7	3	4	71	60		11	
GRAND TOTAL			16	10	14	6	7	14	4	28	21	16	13	30	22	14	15	19	249	212	1	36	

		unde	AGE AGE							RACE				
CLASSIFICATIONS OF OFFENSES	UCR	SEX	Under 10	10-12	13-14	15	16	17	тот	WHT	BLK	IND	ASN	
MURDER/NONNEG MANSLAUGHTER	01A	M												
		F												
MANSLAUGHTER BY NEGLIGENCE	01B	М												
		F												
RAPE BY FORCE	02	М												
		F												
ROBBERY	03	М												
		F												
AGGRAVATED ASSAULT	04	М												
		F												
BURGLARY	05	М												
		F												
LARCENY	06	М												
		F												
MOTOR VEHICLE THEFT	07	М												
		F												
OTHER ASSAULTS	08	М			1				1	1				
		F												
ARSON	09	М												
		F												
FORGERY	10	М												
		F												
FRAUD	11	М												
		F												
EMBEZZLEMENT	12	М												
		F												
STOLEN PROPERTY	13	М												
		F												
VANDALISM	14	М												
		F												
WEAPONS	15	М												
		F												
PROSTITUTION	16	М												
		F												
			•				•			•				

F		1	unde	er 18 Ye	ars of a									
SEX OFFENSES  17						AC	3E					RA	CE	
F	CLASSIFICATIONS OF OFFENSES	UCR	SEX	Under 10	10-12	13-14	15	16	17	тот	WHT	BLK	IND	ASN
Table	SEX OFFENSES	17	М				1			1			1	
F			F											
NARCOTICS	DRUG/SALE/MAN	180	М											
F			F											
MARIJUANA  180b	NARCOTICS	180a	М											
F			F											
SYNTHETIC NARC  1806	MARIJUANA	180b												
F			F											
OTHER/NON-NARC         180d         M         I	SYNTHETIC NARC	180c	М											
F			F											
185   M	OTHER/NON-NARC	180d	М											
F			F											
NARCOTICS  1856	DRUG/POSSESSION	185	М			1				1			1	
F			F											
MARIJUANA  185f M 1 1 1 1 1 1 1 1 1 1 1 1 1 1 1 1 1 1	NARCOTICS	185e	М											
F			F											
SYNTHETIC NARC  1859	MARIJUANA	185f	М			1				1			1	
F			F											
OTHER/NON-NARC  185h M F	SYNTHETIC NARC	185g	М											
F			F											
19   M	OTHER/NON-NARC	185h	М											
F			F											
BOOKMAKING	GAMBLING	19	М											
F			F											
NUMBERS         19b         M         Image: square squar	BOOKMAKING	19a	М											
F			F											
OTHER GAMBLING         19c         M         Image: Minimal content of the c	NUMBERS	19b	М											
F			F											
FAMILY/CHILD         20         M         F         Image: Control of the control	OTHER GAMBLING	19c	М											
DRIVING INFLUENCE 21 M			F											
DRIVING INFLUENCE 21 M	FAMILY/CHILD	20	М											
			F											
F	DRIVING INFLUENCE	21	М											
			F											

				.013 01 0	BE .			RACE					
CLASSIFICATIONS OF OFFENSES	UCR	SEX	Under 10	10-12	13-14	15	16	17	тот	WHT	BLK	IND	ASN
LIQUOR LAWS	22	М			1			1	2	2			
		F											
DRUNKENNESS	23	М											
		F											
DISORDERLY CONDUCT	24	М											
		F											
VAGRANCY	25	М											
		F											
ALL OTHER	26	М		1			4	4	9	9			
		F	1				1	1	3	3			
SUSPICION	27	М											
		F											
CURFEW	28	М											
		F											
RUN-AWAYS	29	М											
		F											
TOTAL BY SEX		М		1	3	1	4	5	14	12		2	
		F	1				1	1	3	3			
GRAND TOTAL			1	1	3	1	5	6	17	15		2	

### ARSON OFFENSES KNOWN TO LAW ENFORCEMENT

1	2	3	4	5	6	7	8
Property Classification	Offenses Reported or Known to Police (Include Unfounded and attempts)	Unfounded, i.e. False or Baseless Complaints	Number of Actual Offenses (Column 2 Minus Column 3) (Include Attempts)	Total Offenses Cleared by Arrest or Exceptional Means (Include Column 6)	Number of Clearances Involving Only Persons Under 18 Years of Age	Offenses Where Structures Uninhabited, Abandoned, or not Normally in Use	Estimated Value of Property Damage
STRUCTURAL							
A. Single Occupancy Residential: Houses, Townhouses, Duplexes, etc.							
B. Other Residential: Apartments, Tenements, Flats, Hotels, Motels, Inns, Dormitories, Boarding Houses, etc.							
C. Storage: Barns, Garages, Warehouses, etc.							
D. Industrial/Manufacturing:							
E. Other Commercial: Stores, Restaurants, Offices, etc.							
F. Community/Public: Churches, Jails, Schools, Colleges, Hosptials, etc.							
G. All Other Structure: Out Buildings, Monuments, Buildings Under Constructions, etc.							
TOTAL							
MOBILE							
H. Motor Vehicles: Automoblies, Trucks, Buses, Motorcycles, etc. UCR Definition							
Other Mobile Property:     Trailers, Recreational Vehicles,     Airplanes, Boats, etc.							
TOTAL							
OTHER							
J. TOTAL OTHER Crops, Timber, Fences, Signs, etc.							
TOTAL							
GRAND TOTAL		_					

### LAW ENFORCEMENT OFFICERS KILLED OR ASSAULTED

		Ту	pe of W	/eapon		Type of Assignment							
	Total		Knife or	Other	Hands, fists,	Two-	One-o veh		Detection Special	tive or assgn.	Oti	her	Officer
	assaults by weapon	Firearm	other cutting instru- ment	danger -ous weapon	feet, etc.	officer vehicle	Alone	Asst	Alone	Ast	Alone	Asst	assaults cleared
Type of Activity	А	В	С	D	Е	F	G	Н	- 1	J	K	L	М
Responding to disturbance calls (family quarrels, person with firearm, etc.													
2. Burglaries in progress or pursuing burglary suspects													
3. Robberies in progress or pursuing robbery suspects													
4. Attempting other arrests													
5. Civil disorder (riot, mass disobedience, etc.)													
6. Handling, transporting, custody of prisoners													
7. Investigating suspicious persons or circumstances													
8. Ambush – no warning													
9. Mentally deranged													
10. Traffic pursuits and stops													
11. All other													
12. TOTAL (1-11)													
13. Number with person injury													
14. Number without personal injury													
		-	•			•							
15. TIME OF ASSAULTS	12 AM	2 AM	4 AM	6 AM	8 AM	10 AM	NOON	2 PM	4 PM	6 PM	8 PM	10 PM	UNK

THIS PAGE INTENTIONALLY LEFT BLANK

### OFFENSES IN UNIFORM CRIME REPORTING8

The Uniform Crime Reporting (UCR) Program divides offenses into two groups, Part I and Part II crimes. Each month, participating law enforcement agencies submit information on the number of Part I offenses known to them; those offenses cleared by arrest or exceptional means; and the age, sex, and race of persons arrested for each of the offenses. Contributors provide only arrest data for Part II offenses.

The UCR Program collects data about Part I offenses in order to measure the level and scope of crime occurring throughout the Nation. The Program's founders chose these offenses because they are serious crimes, they occur with regularity in all areas of the country, and they are likely to be reported to police.

#### The Part I offenses are:

Criminal homicide - a.) Murder and nonnegligent manslaughter: the willful (nonnegligent) killing of one human being by another. Deaths caused by negligence, attempts to kill, assaults to kill, suicides, and accidental deaths are excluded. The Program classifies justifiable homicides separately and limits the definition to: (1) the killing of a felon by a law enforcement officer in the line of duty; or (2) the killing of a felon, during the commission of a felony, by a private citizen. b.) Manslaughter by negligence: the killing of another person through gross negligence. Deaths of persons due to their own negligence, accidental deaths not resulting from gross negligence, and traffic fatalities are not included in the category Manslaughter by Negligence.

Forcible rape – The carnal knowledge of a female forcibly and against her will. Rapes by force and attempts or assaults to rape, regardless of the age of the victim, are included. Statutory offenses (no force used – victim under age of consent) are excluded. Robbery – The taking or attempting to take anything of value from the care, custody, or

control of a person or persons by force or threat of force or violence and/or by putting the victim in fear.

**Aggravated assault** – An unlawful attack by one person upon another for the purpose of inflicting severe or aggravated bodily injury. This type of assault usually is accompanied by the use of a weapon or by means likely to produce death or great bodily harm. Simple assaults are excluded.

**Burglary (breaking or entering)** – The unlawful entry of a structure to commit a felony or a theft. Attempted forcible entry is included.

Larceny-theft (except motor vehicle theft) – The unlawful taking, carrying, leading, or riding away of property from the possession or constructive possession of another. Examples are thefts of bicycles, motor vehicle parts and accessories, shoplifting, pocket-picking, or the stealing of any property or article that is not taken by force and violence or by fraud. Attempted larcenies are included. Embezzlement, confidence games, forgery, check fraud, etc., are excluded.

**Motor vehicle theft** – The theft or attempted theft of a motor vehicle. A motor vehicle is self-propelled and runs on land surface and not on rails. Motorboats, construction equipment, airplanes, and farming equipment are specifically excluded from this category.

**Arson** – Any willful or malicious burning or attempt to burn, with or without intent to defraud, a dwelling house, public building, motor vehicle or aircraft, personal property of another, etc.

#### The Part II offenses are:

<sup>8 .</sup> 

<sup>&</sup>lt;sup>8</sup> Crime in the United States 2009, http://www2.fbi.gov/ucr/cius2009/about/offense\_definitions.html

Other assaults (simple) – Assaults and attempted assaults which are not of an aggravated nature and do not result in serious injury to the victim. Stalking, intimidation, coercion, and hazing are included.

Forgery and counterfeiting – The altering, copying or imitating of something, without authority or right, with the intent to deceive or defraud by passing the copy or thing altered or imitated as that which is the original or genuine; or the selling, buying, or possession of an altered, copied, or imitated thing with the intent to deceive or defraud. Attempts are included.

**Fraud** – The intentional perversion of the truth for the purpose or including another person or other entity in reliance upon it to part with something of value or to surrender a legal right. Fraudulent conversion and obtaining money or property by false pretenses. Confidence games and bad checks, except forgeries and counterfeiting, are included.

**Embezzlement** – The unlawful misappropriation or misapplication by an offender to his/her own use or purpose of money, property, or some other thing of value entrusted to his/her care, custody, or control.

Stolen property; buying, receiving, possessing – Buying, receiving, possessing, selling, concealing, or transporting any property with the knowledge that it has been unlawfully taken, as by burglary, embezzlement, fraud, larceny, robbery, ect. Attempts are included.

Vandalism – To willfully or maliciously destroy, injure, disfigure, or deface any public or private property, real or personal, without the consent of the owner or person having custody or control by cutting, tearing, breaking, marking, painting, drawing, covering with filth, or any other such means as may be specified by local law. Attempts are included.

**Weapons: carrying, possessing, etc.** – The violation of laws or ordinances prohibit-

ing the manufacture, sale purchase, transportation, possession, concealment, or use of firearms, cutting instruments, explosives, incendiary devices, or other deadly weapons. Attempts are included.

Prostitution and commercialized vice – The unlawful promotion of or participation in sexual activities for profit, including attempts. To solicit customers or transport persons for prostitution purposes; to own, manage, or operate a dwelling or other establishment for the purpose or providing a place where prostitution is performed; or to otherwise assist or promote prostitution.

Sex offenses (except forcible rape, prostitution, and commercialized vice) - Offenses against chastity, common decency, morals, and the like. Incest, indecent exposure, and statutory rape are included. Attempts are included.

Drug abuse violation - The violation of laws prohibiting the production, distribution, and/or use of certain controlled substances. The unlawful cultivation, manufacture, distribution, sale, purchase, use, possession, transportation, or importation of any controlled drug or narcotic substance. Arrests for violations of state and local laws, specifically those relating to the unlawful possession, sale, use, growing, manufacturing and making of narcotic drugs. The following drug categories are specified: opium or cocaine and their derivatives (morphine, heroin, codeine); marijuana; synthetic narcotics - manufactured narcotics that can cause true addiction (demerol, methadone); and dangerous non-narcotic drugs (barbiturates, benzedrine).

**Gambling** – To unlawfully bet or wager money or something else of value; assist, promote, or operate a game of chance for money or some other stake; possess or transmit wagering information; manufacture, sell, purchase, possess, or transport gambling equipment, devices, or goods; or tamper with the outcome of a sporting event or contest to gain a gambling advantage.

Offenses against family and children – Unlawful nonviolent acts by a family mem-

ber (or legal guardian) that threaten the physical, mental, or economic well-being or morals or another family member and are not classifiable as other offenses, such as Assault or Sex Offenses. Attempts are included.

**Driving under the influence** – Driving or operating a motor vehicle or common carrier while mentally or physically impaired as the result of consuming an alcoholic beverage or using a drug or narcotic.

**Liquor laws** – The violation of state or local laws or ordinances prohibiting the manufacture, sale, purchase, transportation, possession, or use of alcoholic beverages, not including driving under the influence and drunkenness. Federal violations are excluded.

**Drunkenness** – To drink alcoholic beverages to the extent that one's mental faculties and physical coordination are substantially impaired. Driving under the influence in excluded.

**Disorderly conduct** – Any behavior that tends to disturb the public peace or deco-

rum, scandalize the community, or shock the public sense of morality.

Vagrancy – The violation of a court order, regulation, ordinance, or law requiring the withdrawal of persons from the streets or other specified areas; prohibiting persons from remaining in an area or place in an idle or aimless manner; or prohibiting persons from going from place to place without visible means of support.

**All other offenses** – All violations of state or local laws not specifically identified as Part I or Part II offenses, except traffic violations.

**Suspicion** – Arrested for no specific offense and released without formal charges being placed.

Curfew and loitering laws (persons under age 18) – Violations by juveniles of local curfew or loitering ordinances.

Runaways (persons under age 18) – Limited to juveniles taken into protective custody under the provisions of local statutes.

