

Department of Public Safety

Division of Statewide Services CJIS Programs Unit Uniform Crime Reporting (UCR) Program

> 5700 East Tudor Road Anchorage, Alaska 99507-1225 Main: 907.269.5790

Fax: 907.338-1051

October 2, 2018

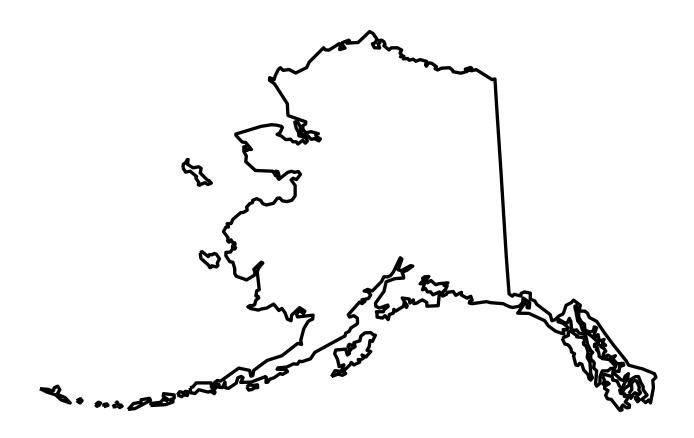
Re: Updates to the 2013 Crime in Alaska Report

This document has been updated to correct an error in the Crime in Alaska 2012 Aggravated Assault figures. The original document displayed 3,115 Aggravated Assaults reported to law enforcement in 2012. The corrected number is 3,146 Aggravated Assaults reported to law enforcement in 2012.

The 2012-2015 Crime in Alaska reports have been updated to reflect the corrected information. This includes an update of the Aggravated Assault offenses reported to law enforcement for 2012, an updated overall crime rate and violent crime rate for 2012, an updated Crime Index and Crime Rate change for 2012 and 2013, and an updated Crime Clock for 2012. The 2014 and 2015 reports were updated to correct the references to the incorrect 2012 aggravated assault figures.

Please direct any questions to the Department of Public Safety, Criminal Justice Information Services (CJIS) Program Unit at dpsapsinsecurity@alaska.gov.

CRIME IN ALASKA 2013



UNIFORM CRIME REPORTING



Department of Public Safety

CRIME IN ALASKA

2013

UNIFORM CRIME REPORTING PROGRAM

DEPARTMENT OF PUBLIC SAFETY

Prepared By: Rebecca Roenfanz Statewide Services Division Criminal Records & Identification Bureau Kathy Monfreda, Bureau Chief

GENERAL INFORMATION	
Uniform Crime Reporting Program	7
Alaska Map	8
Contributing Agencies	9
Non Contributing Agencies	11
Previous Contributing Agencies	12
Reporting Agency Population	13
Law Enforcement Employee Count	14
Officers Killed in the Line of Duty	15
Reported Crime Frequency	18
UCR CRIME INDEX	
Definition	19
Summary	19
Crime Index and Rate Variance 2012 - 2013	20
Crime Index Offense Summary 2009 - 2013	21
Crime Rate Summary 2009 - 2013	22
Crime Index Offense Distribution	23
Violent Crime vs. Property Crime	23
Crime by Offense Category	23
Violent Crime by Offense Category	24
Property Crime by Offense Category	24
CRIME INDEX OFFENSES	
Murder	26
Definition	26
Summary	26
Index and Rate Variance 2009 - 2013	26
Variance 2009 - 2013	27
Summary by Calendar Month	27
Summary by Weapon Type	28
Relationship of Victim to Offender	29
Offender Distribution by Age, Sex, and Race	30
Victim Distribution by Age, Sex, and Race	31

Rape	33
Definition	33
Summary	33
Index and Rate Variance 2009 - 2013	33
Variance 2009 - 2013	34
Summary by Calendar Month	34
Rape vs. Attempted Rape	35
Arrest Distribution by Age, Sex, and Race	36
Robbery	37
Definition	37
Summary	37
Index and Rate Variance 2009 - 2013	37
Variance 2009 - 2013	38
Summary by Calendar Month	38
Summary by Weapon Type	39
Summary by Place of Occurrence	40
Arrest Distribution by Age, Sex, and Race	41
Aggravated Assault	43
Definition	43
Summary	43
Index and Rate Variance 2009 - 2013	43
Variance 2009 - 2013	44
Summary by Calendar Month	44
Summary by Weapon Type	45
Arrest Distribution by Age, Sex, and Race	46

Burglary	47
Definition	47
Summary	47
Index and Rate Variance 2009 - 2013	47
Variance 2009 - 2013	48
Summary by Calendar Month	48
Summary by Type of Entry	49
Summary by Place and Time of Occurrence	50
Arrest Distribution by Age, Sex, and Race	51
Larceny-Theft	53
Definition	53
Summary	53
Index and Rate Variance 2009 - 2013	53
Variance 2009 - 2013	54
Summary by Calendar Month	54
Summary by Larceny-Theft Type	55
Arrest Distribution by Age, Sex, and Race	56
Motor Vehicle Theft	57
Definition	57
Summary	57
Index and Rate Variance 2009 - 2013	57
Variance 2009 - 2013	58
Summary by Calendar Month	58
Arrest Distribution by Age, Sex, and Race	59

TABLES FOR CONTRIBUTING AGENCIES

Statewide Totals	61
Offenses Known to Law Enforcement	61
Property Stolen by Classification	62
Property Stolen by Type and Value	63
Law Enforcement Officers Killed or Assaulted	64
Age, Sex, and Race of Persons Arrested 18 Years of Age and Over	65
Age, Sex, and Race of Persons Arrested Under 18 Years of Age	68
Arson Offenses Known to Law Enforcement	71
Alaska State Troopers	72
Anchorage Airport Police	75
Anchorage Police Department	84
Bethel Police Department	95
Bristol Bay Borough Police Department	106
Cordova Police Department	115
Craig Police Department	124
Dillingham Police Department	132
Fairbanks Airport Police	142
Fairbanks Police Department	151
Haines Police Department	162
Homer Police Department	171
Juneau Police Department	182
Kenai Police Department	193
Ketchikan Police Department	202
Kodiak Police Department	212
Kotzebue Police Department	223
Nome Police Department	234
North Pole Police Department	243
North Slope Borough Police Department	253
Palmer Police Department	264
Petersburg Police Department	269
Seward Police Department	278

	Sitka Police Department	287
	Skagway Police Department	298
	Soldotna Police Department	305
	Unalaska Police Department	316
	University of Alaska - Anchorage	327
	University of Alaska - Fairbanks	336
	Valdez Police Department	345
	Wasilla Police Department	354
	Wrangell Police Department	365
ΑP	PENDIX	
	Offenses in Uniform Crime Reporting	374

THIS PAGE INTENTIONALLY LEFT BLANK

UNIFORM CRIME REPORTING PROGRAM

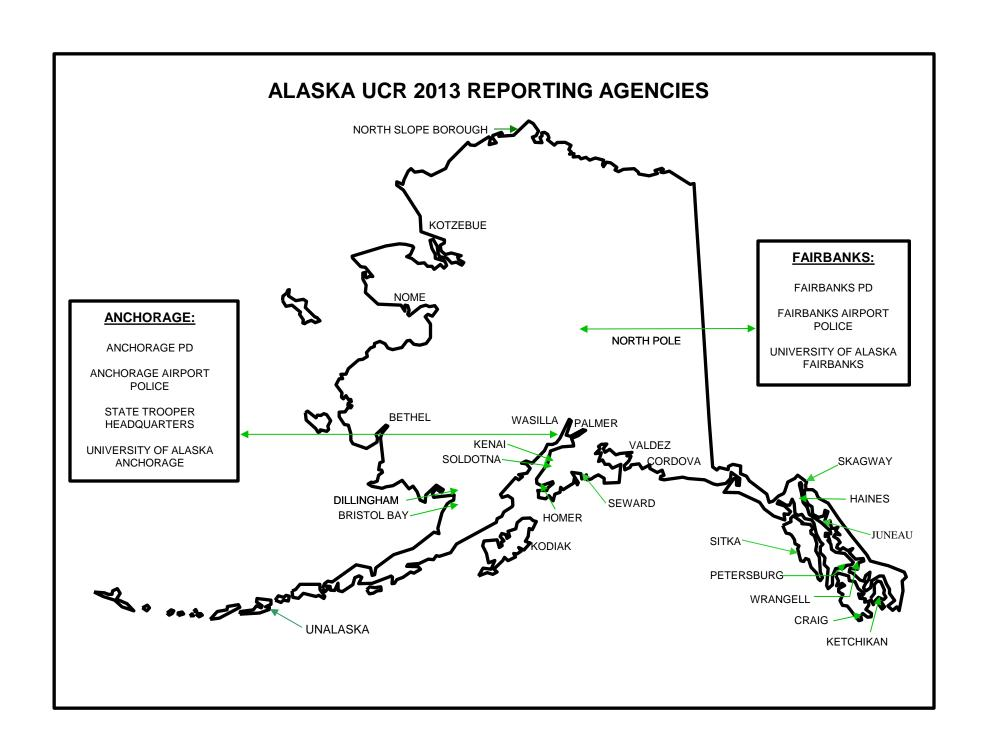
In 1930 the FBI assumed administrative responsibility for the Uniform Crime Reporting (UCR) Program. The UCR Program is a nationwide cooperative effort by city, state, and county law enforcement agencies to report data on crimes reported to them. The International Association of Chiefs of Police (IACP) developed this methodology for crime reporting in response to the need for national crime statistics. The data provides the information necessary to gain a basic understanding of the nature and scope of the nation's crime problem.

Since June of 1982, the Department of Public Safety (DPS) has administered the UCR Program for the State of Alaska. The Criminal Records and Identification Bureau, located within the Division of Statewide Services, is responsible for collecting, tabulating, reporting, and publishing the UCR data provided by local criminal justice agencies participating in the program; however, the submitting agencies retain responsibility for the accuracy of their data. The submission of data regarding crimes committed within the agency's jurisdiction is required by Alaska Statute.

The Federal Bureau of Investigation (FBI) identified eight offense categories, selected because of their seriousness and frequency, as crime index offenses. These eight offenses are referred to as Part I offenses by the FBI. The UCR Program collects offense and arrest data on all Part I offenses that become known to law enforcement whether or not they involve arrests. Offenses which do not fit into the Part I offense classification are considered Part II offenses. The UCR Program only collects arrest data for Part II offenses.

Part I offenses contain both violent crimes (crimes against people) and property crimes. The FBI's crime index includes murder, rape, and aggravated assault in the violent crime category and robbery, burglary, larceny-theft, motor vehicle theft, and arson in the property crime category. The state UCR Program categorizes robbery as a violent crime.

In 2013, 32 agencies reported crime data to DPS. All 32 agencies provided 12 months of crime data to the department. The agencies who reported 12 months of crime data represented 99.4 percent of the state's population. Monthly crime statistics are forwarded to the FBI for inclusion in its annual report and are used to compile the annual *Crime in Alaska* publication. This document is a major resource for measuring the trend and distribution of crime in Alaska.



2013 CONTRIBUTING AGENCIES

SUMMARY BASED DATA	PARTICIPATION
Alaska Department of Public Safety	1976 – 2013
Anchorage Airport Police & Fire Department	1989 – 2013
Anchorage Police Department	1976 – 2013
Bethel Police Department	1987 – 1995
	1999 – 2013
Bristol Bay Borough Police Department	
Cordova Police Department	1978 – 1997
	1999 – 2013
Craig Police Department	1978 – 2013
Dillingham Police Department	1981 – 1987
	1994 – 2013
Fairbanks Airport Police & Fire Department	1998 – 2013
Fairbanks Police Department	1976 – 2013
Haines Police Department	1985 – 2013
Homer Police Department	1976 – 2013
Juneau Police Department	1976 – 1994
	2002 - 2013
Kenai Police Department	1976 – 2013
Ketchikan Police Department	1976 – 1987
	1989 – 2013
Kodiak Police Department	1980 – 2013
Kotzebue Police Department	1980 – 1983
	2000 – 2001
	2004 – 2006
	2008 – 2013
North Pole Police Department	1978 – 2013
North Slope Borough Police Department	
	1999 – 2013
Nome Police Department	1978 – 1991
	2009 - 2013
Palmer Police Department	1977 – 2013
Petersburg Police Department	1976 – 2013

Seward Police Department	1978 – 2013
Sitka Police Department	1976 – 1988
	2000 - 2013
Skagway Police Department	1977 – 1997
	2000 – 2013
Soldotna Police Department	1977 – 2013
Unalaska Police Department	1980 – 1981
	1983
	2000 - 2013
University of Alaska Anchorage	1993 – 2013
University of Alaska Fairbanks	1993 – 2013
Valdez Police Department	1976 – 1983
	1999 – 2002
	2008 – 2013
Wasilla Police Department	1993 – 2005
	2006 (2+mo)
	2007 – 2013
Wrangell Police Department	1976 - 2013

2013 NON-CONTRIBUTING MUNICIPAL AGENCIES*

Alcohol Beverage Control Board

Galena Police Department

Hoonah Police Department

Hooper Bay Police Department

Houston Police Department

Kake Police Department

Ketchikan Airport Police

King Cove Police Department

Klawock Department of Public Safety

Metlakatla Police Department

Nenana Department of Public Safety

Saint Paul Police Department

Sand Point Department of Public Safety

Seldovia Police Department

Tanana Department of Public Safety

Togiak Police Department

Unalakleet Department of Public Safety

Whittier Police Department

Yakutat Police Department

^{*}Non-contributing agencies are defined as those law enforcement agencies listed in the current year (2013) Journal of the Alaska Peace Officers and Associates, current members of the Alaska Police Standards Council, and/or those agencies that have previously contributed their Uniform Crime Reporting (UCR) statistics.

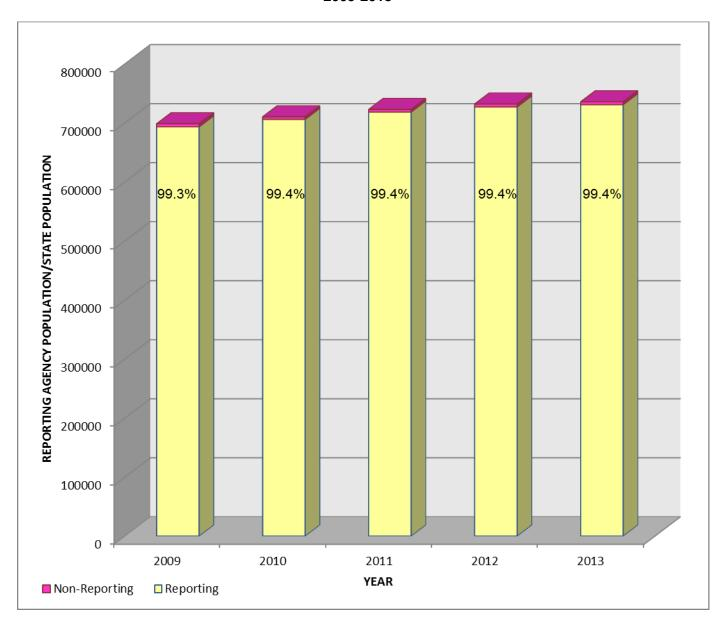
PREVIOUS PARTICIPATION BY 2013 NON-CONTRIBUTING MUNICIPAL AGENCIES

YEARS OF PARTICIPATION

Alcohol Beverage Control Board	2005 – 2011
(ABC Board is no longer part of the Department of Public Safety)	
Hoonah Police Department of Public Safety	1978
Houston Police Department	2004 - 2010
Kake Police Department	1999
King Cove Police Department	1999
Klawock Police Department	1987 – 1989
	1991 – 2000
Nenana Department of Public Safety	2000 - 2003
	2005 (8 mo)
Saint Paul Police Department	1987 – 1989
	1997 – 2012
	2012 (7 mo)
Sand Point Police Department	1989
Togiak Police Department	1994 – 1995
Whittier Police Department	1978

REPORTING AGENCY POPULATION

2009-2013



The FBI estimates population figures. They are calculated by using the state totals available to the Bureau of the Census and applying the state's rate of growth for the current year over the previous year to each agency.

2013 LAW ENFORCEMENT EMPLOYEE COUNT AS OF 10/31/2013

AGENCY	AGENCY HEAD	ENFOR	LAW ENFORCEMENT OFFICERS		CIVILIAN EMPLOYEES	
		MALE	FEMALE	MALE	FEMALE	
Alaska Department of Public Safety	Commissioner Gary Folger	435	19	51	138	643
Alcohol Beverage Control Board		00	4	0	0	00
Anchorage Airport Police	Chief Jesse Davis	60	4	0	2	66
Anchorage Police Department	Chief Mark Mew	297	47	26	109	479
Anvik Police Department	Chief Larry Elarton	10	4	3	5	22
Bethel Police Department	•					
Bristol Bay Police Department	Chief Rodney Enevoldon	4	0	0	6	10
Cordova Police Department	Chief George Wintle	6	0	2	5	13
Craig Police Department	Chief R.J. Ely	4	0	1	5	10
Dillingham Dept of Public Safety	Chief Dan Pasquariello	8	0	7	4	19
Emmonak Police Department	Chief Bartholomew Agathluk	0	1	0	1	2
Fairbanks Airport Police	Chief Moses Villalobos	24	4	0	6	34
Fairbanks Police Department	Chief Laren Zager	46	2	0	3	51
Fort Yukon Police Department	City Manager Paul Shewfelt	2	0	0	0	2
Galena Police Department	Currently Hiring for Police Chief					
Haines Police Department	Chief Simon Ford	3	0	0	5	8
Homer Police Department	Chief Mark Robl	12	0	5	6	23
Hoonah Police Department	Chief Cory Rowley	3	0	0	3	6
Juneau Police Department	Chief Greg Browning	41	4	11	26	82
Kake Police Department						
Kenai Police Department	Chief Gus Sandahl	15	3	3	6	27
Ketchikan Police Department	Chief Alan Bengaard	24	0	5	7	36
King Cove Police Department	Chief Robert Gould	4	0	1	0	5
Klawock Police Department	Chief Terry Stonecipher	2	0	0	0	2
Kodiak Police Department	Chief Ronda Wallace	12	5	12	10	39
Kotzebue Police Department	Chief Eric Swisher	6	1	8	2	17
Metlakatla Police Department	Chief Nicholas Yliniemi	6	0	1	3	10
Nome Police Department	Chief John Papasodora	8	0	4	2	14
North Pole Police Department	Chief Steve Dutra	11	3	0	1	15
North Slope Borough DPS	Chief Leon Boyea	37	3	15	12	67
Palmer Police Department	Chief Thomas Remaley	11	2	2	14	29
Petersburg Police Department	Chief Kelly Swihart	8	1	3	3	15
Saint Paul Dept. of Public Safety	No Police Department					
Sand Point Police Department	Chief John Lucking, Jr	3	0	1	0	4
Seldovia Police Department	Chief Shad Haller	1	0	0	0	1
Seward Police Department	Chief Thomas Clemons	9	1	1	6	17
Sitka Police Department	Chief Sheldon Schmitt	14	0	5	8	27
Skagway Police Department	Chief Ray Leggett	4	0	1	5	10
Soldotna Police Department	Chief Pete Mlynarik	12	1	0	2	15
Togiak Police Department	oo. i oloy.iai		·	Ŭ	_	.0
Unalaska Dept. of Public Safety	Director Jamie Sunderland	10	2	10	6	28
University of Alaska Anchorage PD	Chief Rick Shell	14	2	5	3	24
University of Alaska Fairbanks PD	Chief Sean McGee	8	1	3	3	15
Valdez Police Department	Chief William Comer	11	0	0	0	11
Wasilla Police Department	Chief Gene Belden	20	1	3	18	42
vvasila i viice depatitietti	Onici Oche Deluch					42
	Chief David Schofield	Λ	(1)	(1)	(1)	
Whittier Police Department	Chief David Schofield	4 7	0	0	0 7	
	Chief David Schofield Chief Doug McCloskey Chief Robert Baty	4 7 4	0 0 0	0 0 0	0 7 1	14 5

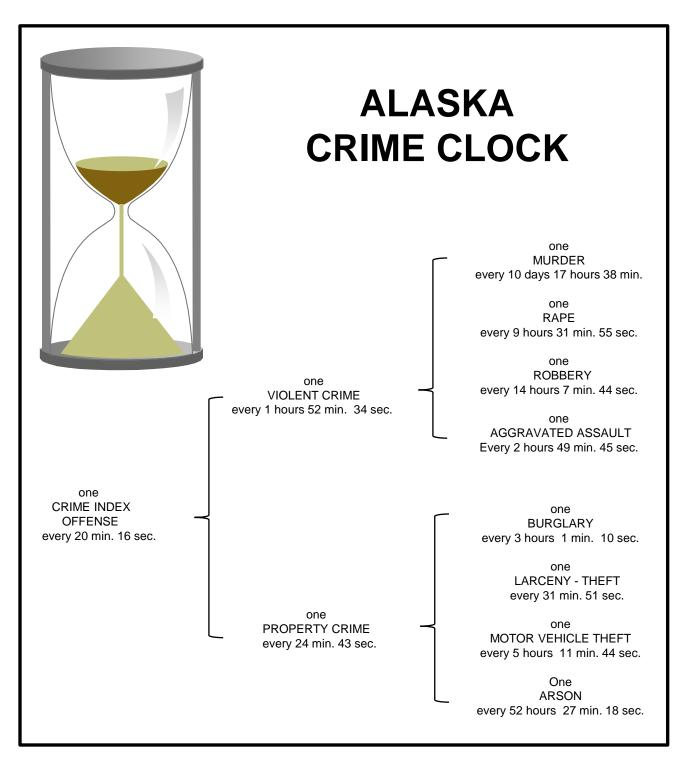
OFFICERS KILLED IN THE LINE OF DUTY

DATE	NAME	AGENCY	LOCATION	
July 28, 1960	Doris W. Barber	Sitka Police Dept.	Sitka	
March 5, 1964	Gary G. Wohfeil	Alaska Dept. of Fish & Game	Turnagain Pass	
March 5, 1964	Leroy G. Bohuslov	Alaska Dept. of Fish & Game	Turnagain Pass	
October 19, 1964	Donald T. Dull	Juneau Police Dept.	Juneau	
January 30, 1966	Kenneth G Nauska	Craig Police Dept.	Craig	
January 4, 1968	Benjamin F. Strong	Anchorage Police Dept.	Anchorage	
December 26, 1970	William G. Pfalmer, Jr	Anchorage Police Dept.	Anchorage	
November 19, 1972	Thomas C. Dillon	Bethel Police Dept.	Bethel	
February 18, 1974	Dennis F. Cronin	Alaska State Troopers	Anchorage	
March 30, 1974	Earl R. Hoggard	Ketchikan Police Dept.	Ketchikan	
December 11, 1974	Larry R. Carr	Alaska State Troopers	Kodiak	
December 11, 1974	Frank S. Rodman	Alaska State Troopers	Kodiak	
September 8, 1975	Jonathon P. Flora	Anchorage Police Dept.	Anchorage	
April 17, 1979	Richard J. Adair	Juneau Police Dept.	Juneau	
April 17, 1979	Jimmy E. Kennedy	Juneau Police Dept.	Juneau	
October 28, 1980	Harry E. Kier	Anchorage Police Dept.	Anchorage	
April 4, 1982	Roland E. Chevalier, Jr.	Alaska State Troopers	Fairbanks	
January 14, 1983	John D. Stimson	AST – Fish & Wildlife Protection	Cordova	
January 15, 1983	Gordon B. Bartel	Kodiak Police Dept.	Kodiak	
May 19, 1984	Troy L. Duncan	Alaska State Troopers	Fairbanks	
July 23, 1984	David C. Harris	Ft. Rich. Military Police	Anchorage	
May 10, 1985	Ignatius J. Charlie	Alakanuk Police Dept.	Alakanuk	
July 17, 1986	Harry B. Hanson, Jr.	Anchorage Police Dept.	Anchorage	
June 5, 1989	Louie G. Mizelle	Anchorage Police Dept.	Anchorage	
February 12, 1992	Anthony C. Jones	Dillingham Police Dept.	Dillingham	
May 4, 1992	Karl W. Reishus	Juneau Police Dept.	Juneau	
October 11, 1994	C. E. Swackhammer	Alaska Dept. of Public Safety	Yukon Territory	
October 11, 1994	Robert L. Bittick	Alaska State Troopers	Yukon Territory	
October 26, 1996	Dan R. Seely	Anchorage Police Dept	Anchorage	

DATE	NAME	AGENCY	LOCATION	
January 10, 1997	Bruce A. Heck	Alaska State Troopers	Glennallen	
January 1, 1998	John K. Lamm	Fairbanks Police Dept.	Fairbanks	
September 16, 1998	David C. Churchill	AST – Fish & Wildlife Protection	King Salmon	
May 15, 1999	James A. Rowland, Jr.	Palmer Police Dept.	Palmer	
June 25, 2001	James A. Moen	AST – Fish & Wildlife Protection	Iliamna	
July 9, 2001	Justin T. Wollam	Anchorage Police Dept.	Anchorage	
November 24, 2001	Hans-Peter L. Roelle	Alaska State Troopers	Palmer	
November 19, 2002	James C. Hesterberg	Alaska Dept. of Corrections	Anchorage	
December 19, 2002	Thomas P. O'Hara	National Park Service	King Salmon	
December 25, 2003	John P. Watson	Kenai Police Dept.	Kenai	
August 28, 2010	Anthony M. Wallace	Hoonah Police Dept.	Hoonah	
August 28, 2010	Matthew D. Tokuoka	Hoonah Police Dept. Hoonah		
March 30, 2013	Tage B. Toll	Alaska State Trooper	Talkeetna	

THIS PAGE LEFT BLANK INTENTIONALLY

2013 REPORTED CRIME FREQUENCY



The Crime Clock should be viewed with care. Being the most aggregate representation of UCR data, it is designed to convey the annual reported crime experience by showing the relative frequency of occurrence of the Index Offenses. This mode of display should not be taken to imply a regularity in the commission of the Crime Index Offenses; rather, it represents the annual ratio of crime to fixed time intervals.

2013 UCR CRIME INDEX

DEFINITION

The crime index is composed of selected offenses used to gauge fluctuations in the overall volume and rate of crime reported to law enforcement. The offenses included are the violent crimes of murder and non-negligent manslaughter, rape, robbery, and aggravated assault and the property crimes of burglary, larceny-theft, motor vehicle theft, and arson. *Crime in Alaska* defines all violent crime as involving force or threat of force whereas the object of property crime is the taking of money or property without force or threat of force against the victim.

The FBI began collecting arson data in 1979. Because national population coverage for arson data is lower than other Crime Index offenses, the FBI tabulates arson data separately from the other index offenses in *Crime in the United States*. Beginning in 2012, Alaska has decided to include arson in the state crime index and rate calculations. In previous years, arson was not included in the calculations however the data was included at the agency level.

SUMMARY

The calculations represented in *Crime in Alaska* are made utilizing the index offense totals for the current and previous year, as well as population estimates provided by the FBI. Offense totals only include agencies who have reported crime data for all 12 months. The overall violent crime index totals increased in 2013. The overall property crime index totals increased in 2013. The crime rate, which relates the incidence of crime to population, likewise experienced similar fluctuations as the index totals. Caution should be exercised when comparing data from year to year and making conclusions.

In 2013, the percentage of the population represented by the 32, 12-month, reporting agencies remained steady at 99.4 percent. All facts are important to consider when reviewing the fluctuations in the crime index and rate variances between 2012 and 2013, as well as changes in the crime index offense totals and their distributions.

CRIME INDEX AND RATE VARIANCE 2012 - 2013

	POPULATION	TOTAL OFFENSES	VIOLENT CRIMES	PROPERTY CRIMES
CRIME INDEX	0.5%	5.9%	6.6%	5.8%
CRIME RATE	-	5.4%	6.1%	5.2%

VIOLENT CRIMES BREAKDOWN

	MURDER	RAPE	ROBBERY	AGGRAVATED ASSAULT
CRIME INDEX	I 13.3%	59.6%	-1.0%	-1.6%
CRIME RATE	I 14.6%	**	-1.5%	-2.1%

^{**}Based on the National UCR Program revised Rape definition that went into effect in 2013. The revised definition includes both male and female victims of this offense, as well as male and female offenders. While the revised definition is no longer limited to female population, prior year definition for this offense was limited.

PROPERTY CRIMES BREAKDOWN

			MOTOR	
		LARCENY-	VEHICLE	
	BURGLARY	THEFT	THEFT	ARSON
CRIME INDEX	-1 1%	6.8%	11.2%	-10.7%
CRIME RATE	-1 6%	6.2%	10.7%	-10.9%

- The crime index is composed of selected offenses used to gauge fluctuations in the volume and rate of crime reported to law enforcement.
- The crime rate compares the incidence of crime to the total reporting agency population.

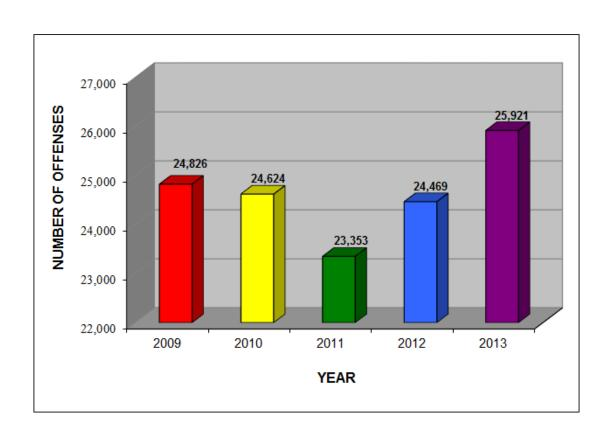
CRIME INDEX OFFENSE SUMMARY

2009 - 2013

	TOTAL OFFENSES	VIOLENT CRIMES	PROPERTY CRIMES	MURDER*	RAPE	ROBBERY	AGGRAVATED ASSAULT*	BURGLARY	LARCENY- THEFT	MOTOR VEHICLE THEFT	ARSON
2009	24,826	4,524	20,302	21	503	643	3,357	3,498	15,133	1,671	**
2010	24,624	4,522	20,102	32	528	592	3,370	3,083	15,412	1,607	**
2011	23,353	4,392	18,961	31	434	576	3,351	2,841	14,742	1,378	**
2012	24,469	4,378	20,091	30	576	626	3,146	2,934	15,454	1,516	187
2013	25,921	4,669	21,252	34	919***	620	3,096	2,901	16,498	1,686	167

^{*}Negligent manslaughter and simple assault omitted from totals.

^{***}In 2013 the National UCR Program revised the definition of Rape that now includes male and female victims/offenders. The State UCR Program implemented this change in 2013. Offenses previously reported under Other Sex Offenses are now reported as Rape under the revised definition.



^{**}Prior to 2012 crime data for Arson was not included in the index and rate calculations.

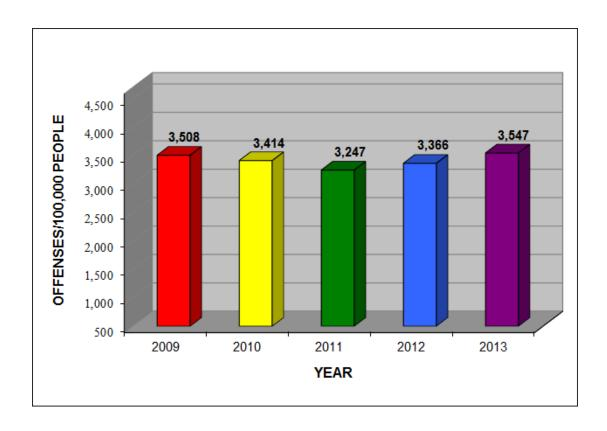
CRIME RATE SUMMARY

2009 - 2013

	POPULATION	TOTAL OFFENSES	VIOLENT CRIMES	PROPERTY CRIMES	MURDER	RAPE	ROBBERY	AGGRAVATED ASSAULT	BURGLARY	LARCENY- THEFT	MOTOR VEHICLE THEFT	ARSON
2009	693,296	3,508	580	2,928	3.0	*	92.8	484.2	504.6	2,182.8	241.0	**
2010	705,910	3,414	566	2,848	4.5	*	83.8	477.3	436.7	2,183.2	227.6	**
2011	718,303	3,247	561	2,686	4.4	*	81.6	475.0	402.5	2,088.4	195.2	**
2012	726,997	3,366	602	2,764	4.1	*	86.1	432.7	403.6	2,125.7	208.5	25.7
2013	730,730	3,547	639	2,908	4.7	125.8	84.8	423.7	397.0	2,257.7	230.7	22.9

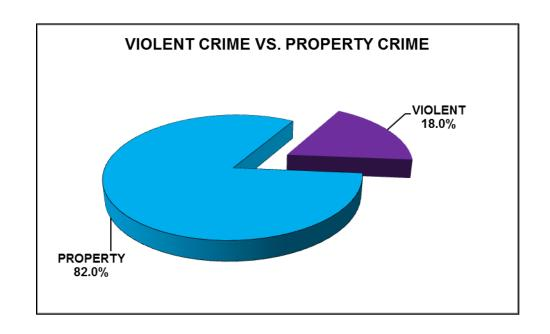
^{*}Revised definition of Rape implemented in 2013 now allows for female and male victims, however, prior year definition was limited to female population numbers.

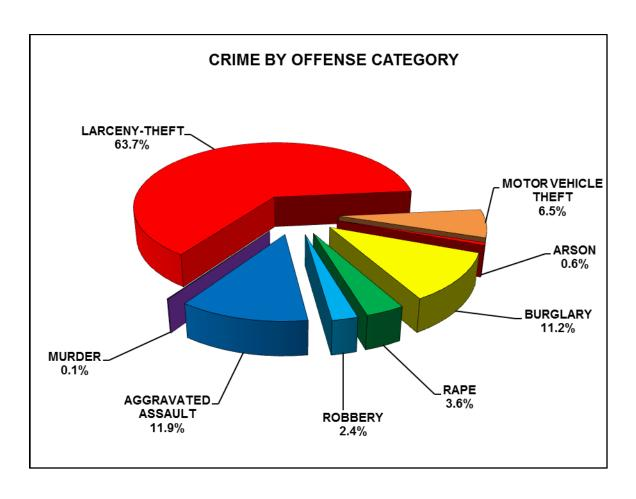
^{**}Prior to 2012 crime data for Arson was not included in the index and rate calculations.



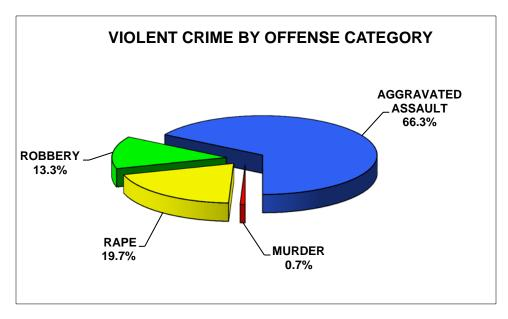
The crime rate relates the incidence of crime to population. It is commonly expressed as the number of crime index offenses for each 100,000 inhabitants.

2013 CRIME INDEX OFFENSE DISTRIBUTION

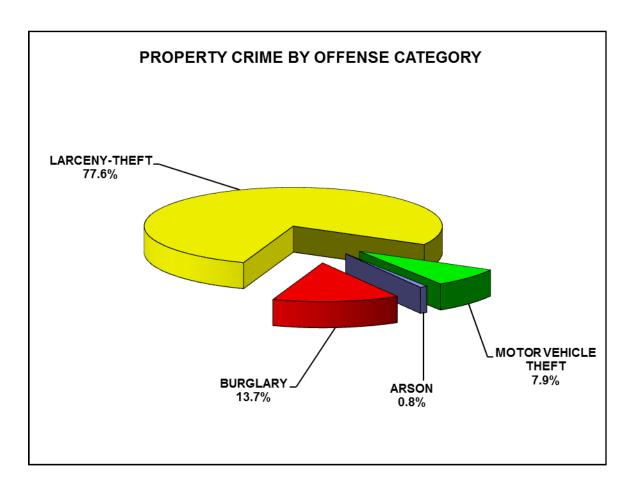




2013 CRIME INDEX OFFENSE DISTRIBUTION



^{*}Rape increase is due in part to the State UCR Program implementing the National UCR Program's revised definition of this offense in 2013. Beginning in 2013, offenses previously reported as Other Sex Offenses are now reportable as Rape.



THIS PAGE INTENTIONALLY LEFT BLANK

2013 MURDER AND NON-NEGLIGENT MANSLAUGHTER

DEFINITION

The National Uniform Crime Reporting (UCR) Program defines murder and non-negligent manslaughter as the willful (non-negligent) killing of one human being by another.

The classification of this offense is based solely on police investigation as opposed to the determination of a court, medical examiner, coroner, jury, or other judicial body. The UCR Program does not include the following situations in this offense classification: deaths caused by negligence, suicide, or accident; justifiable homicides; and attempts to murder or assaults to murder, which are scored as aggravated assaults.¹

SUMMARY

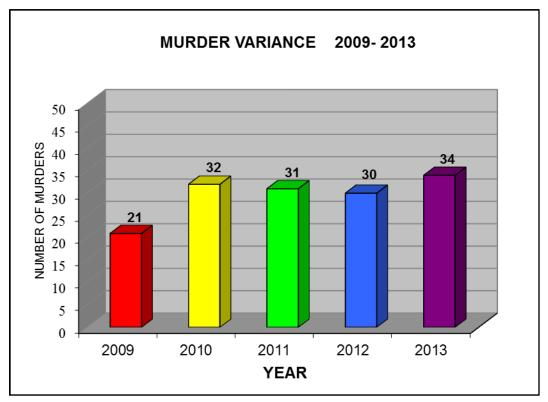
A total of 34 murders were recorded in 2013. This represents 0.7 percent of the violent crimes and 0.1 percent of the total crime index offenses. The number of murders increased 13.3 percent between 2012 and 2013. Monthly figures show that more persons were murdered in May than any other month in 2013. July was the only month in which there were no reports of murder. There were 5.8 percent identified offenders under 18 years of age, 82.4 percent were 18 and over, and an additional 11.8 percent were unknown offenders. Seventeen point six (17.6) percent of the victims were under 18 years of age and 82.4 percent were 18 and over. Eighty-eight point two (88.2) percent of the offenders were identified. Of the 34 murders recorded, 38.2 percent had a firearm reported as the weapon and 14.7 percent had a knife or cutting instrument reported.

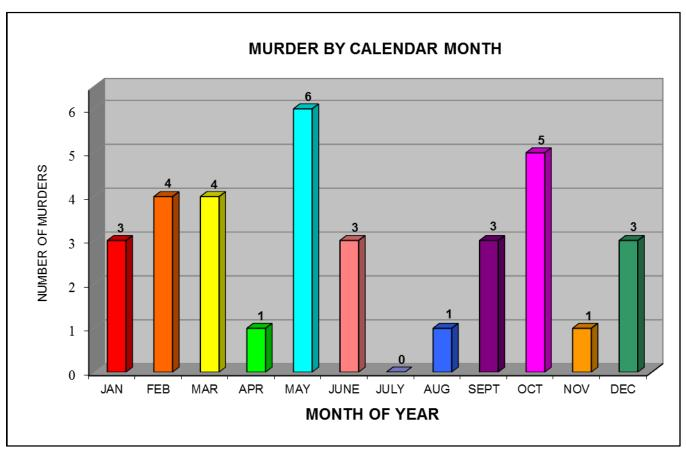
MURDER INDEX AND RATE VARIANCE 2009 - 2013

YEAR	NUMBER	INDEX % CHANGE	RATE % CHANGE
2009	21	-30.0	-31.8
2010	32	52.4	50.0
2011	31	-3.1	-4.6
2012	30	-3.2	-4.7
2013	34	13.3	14.6

¹U.S. Department of Justice, Federal Bureau of Investigation, *Crime in the United States 2013*, http://www.fbi.gov/about-us/cjis/ucr/crime-in-the-u.s/2013/crime-in-the-u.s.-2013/violent-crime/murder

2013 MURDER AND NON-NEGLIGENT MANSLAUGHTER

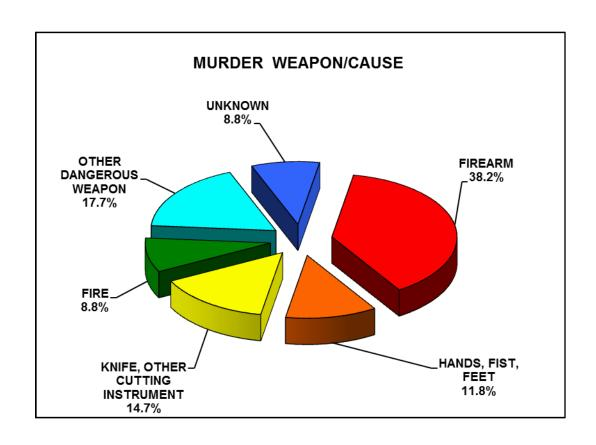




2013 MURDER AND NON-NEGLIGENT MANSLAUGHER

SUMMARY BY WEAPON/CAUSE TYPE

WEAPON/CAUSE	NUMBER	PERCENT
FIREARM	13	38.2%
HANDS/FIST/FEET	4	11.8%
KNIFE/OTHER CUTTING INSTRUMENT	5	14.7%
FIRE	3	8.8%
OTHER DANGEROUS WEAPON	6	17.7%
UNKNOWN	3	8.8%

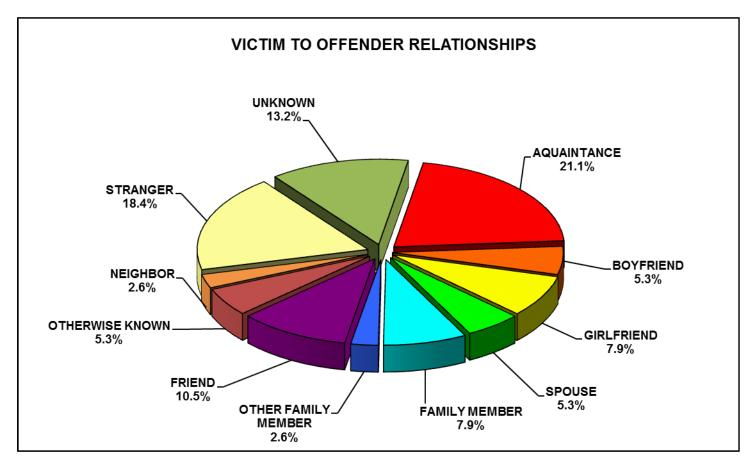


2013 MURDER AND NON-NEGLIGENT MANSLAUGHER

RELATIONSHIP OF VICTIM TO OFFENDER

RELATIONSHIP	NUMBER	PERCENT
ACQUAINTANCE	8	21.1%
BOYFRIEND	2	5.3%
GIRLFRIEND	3	7.9%
SPOUSE	2	5.3%
FAMILY MEMBER	3	7.9%
OTHER FAMILY MEMBER	1	2.6%
FRIEND	4	10.5%
OTHERWISE KNOWN	2	5.3%
NEIGHBOR	1	2.6%
STRANGER	7	18.4%
UNKNOWN	5	13.2%

The sum of all the relationship categories (38) may not equal the murder/victim total (34) or the offender total (34), as several incidents involved multiple offenders or multiple victims and each relationship is counted.



OFFENDER DISTRIBUTION BY AGE, SEX, AND RACE

ACE	NUMBER	DEDCENT		SEX				RACE		
AGE	NUMBER	PERCENT	MALE	FEMALE	UNK	WHITE	BLACK	INDIAN	ASIAN	UNK
Under 12										
13-14	1	2.9%	1							1
15										
16	1	2.9%	1			1				
17										
18	1	2.9%	1			1				
19	1	2.9%	1					1		
20	1	2.9%	1				1			
21	1	2.9%	1				1			
22	3	8.9%	3			2	1			
23										
24	5	14.7%	3	2		2		3		
25-29	2	5.9%	2			1		1		
30-34	3	8.9%	3			2		1		
35-39										
40-44	3	8.9%	3			1		2		
45-49	5	14.7%	4	1		2	1	1	1	
50-54	1	2.9%	1			1				
55-59										
60-64										
65+	2	5.9%	2			1	1			
UNK	4	11.8%			4					4
TOTAL	34	100.0%	27	3	4	14	5	9	1	5

AGE NUMBER		PERCENT	SEX			RACE				
AGE	NOWBER	PERCENT	MALE	FEMALE	UNK	WHITE	BLACK	INDIAN	ASIAN	UNK
0-17	2	5.8%	2			1				1
18+	28	82.4%	25	3		13	5	9	1	
UNK	4	11.8%			4					4
TOTAL	34	100.0%	27	3	4	14	5	9	1	5

VICTIM DISTRIBUTION BY AGE, SEX, AND RACE

				SEX				RACE		
AGE	NUMBER	PERCENT	MALE	FEMALE	UNK	WHITE	BLACK	INDIAN	ASIAN	UNK
Under 12	5	14.70%	4	1		1		3		1
13-14	1	2.9%		1				1		
15										
16										
17										
18										
19										
20										
21	1	2.9%	1			1				
22										
23	1	2.9%	1					1		
24	2	5.9%	1	1			1	1		
25-29	6	17.6%	5	1		2	1	3		
30-34	1	2.9%		1				1		
35-39	3	8.9%	3					2	1	
40-44	2	5.9%	1	1				2		
45-49										
50-54	3	8.9%	3			2			1	
55-59	2	5.9%	2			2				
60-64	2	5.9%	2			2				
65+	5	14.7%	3	2		2		1	2	
UNK										
TOTAL	34	100.0%	26	8		12	2	15	4	1

				SEX			RACE				
AGE	NUMBER	PERCENT	MALE	FEMALE	UNK	WHITE	BLACK	INDIAN	ASIAN	UNK	
0-17	6	17.6%	4	2		1		4		1	
18+	28	82.4%	22	6		11	2	11	4		
UNK											
TOTAL	34	100.0%	26	8		12	2	15	4	1	

THIS PAGE INTENTIONALLY LEFT BLANK

2013 RAPE

DEFINITION

In December 2011, the Criminal Justice Information Services (CJIS) Advisory Board approved, and the National Uniform Crime Reporting (UCR) Program implemented, revisions to the definition of rape. The revised definition went into effect in January 2013. All 32 agencies who contribute UCR data to the State Program reported using the revised definition. Rape, as now defined by the National UCR Program, is penetration, no matter how slight, of the vagina or anus with any body part or object, or oral penetration by a sex organ of another person, without the consent of the victim.² This definition includes either gender of victim or offender. This definition also includes instances in which the victim is incapable of giving consent because of temporary or permanent mental or physical incapacity (including due to the influence of drugs or alcohol) or because of age. Physical resistance is not required to demonstrate lack of consent.

SUMMARY

In 2013, the crime index for Rape has been calculated, but due to the significant difference between the revised definition for 2013 reporting as compared to the legacy definition for 2012 and earlier, the increased rate should be noted with an acknowledgement of that difference. A total of 919 rapes were reported in 2013; sixty-nine (69) attempted rapes were reported and are included in the total. Arrest data submitted by 30 agencies indicated 14.7 percent of the persons arrested for rape were under 18 years of age and 85.3 percent were 18 or over.

The Anchorage Police Department is the only agency that reported Rape offenses under both the legacy definition (2012 and prior), and the revised definition (2013). They reported 408 offenses under the revised definition and 312 under the legacy definition.

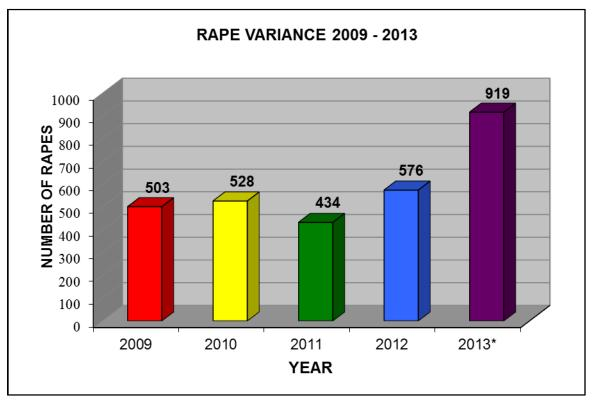
RAPE INDEX AND RATE VARIANCE 2009 – 2013

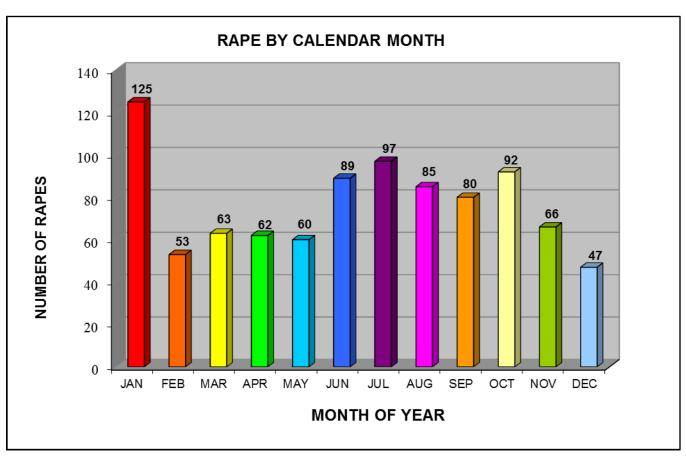
YEAR	NUMBER	INDEX % CHANGE
2009	503	12.8
2010	528	5.0
2011	434	-17.8
2012	576	32.7
2013	919	59.6*

^{*}National UCR program revised the definition of Rape in 2013. Agencies in Alaska implemented the revised definition, and it is a contributing factor to this increase.

² Crime in the United States 2013, http://www.fbi.gov/about-us/cjis/ucr/crime-in-the-u.s/2013/crime-in-the-u.s.-2013/violent-crime/rape


2013 RAPE





2013 RAPE

RAPE TYPE	NUMBER	PERCENT
RAPE	850	92.5%
ATTEMPTED RAPE	69	7.5%



2013 RAPE
ARREST DISTRIBUTION BY AGE, SEX, AND RACE

AGE	NUMBER	PERCENT		SEX
GROUP	NUMBER	PERCENT	MALE	FEMALE*
12 AND UNDER	2	2.0%	2	
13 -14	4	3.9%	4	
15	4	3.9%	4	
16	1	1.0%	1	
17	4	3.9%	4	
18	2	2.0%	2	
19	3	2.9%	3	
20	5	4.9%	5	
21	5	4.9%	5	
22	1	1.0%	1	
23	6	5.9%	5	1
24	5	4.9%	5	
25 - 29	17	16.7%	17	
30 - 34	10	9.8%	9	1
35 - 39	8	7.8%	8	
40 - 44	7	13.1%	7	
45 - 49	8	7.8%	8	
50 - 54	3	2.9%	3	
55 - 59	4	3.9%	4	
60 - 64	2	2.0%	2	
65 AND OVER	1	1.0%	1	
TOTAL	102	100.0%	100	2

RACE	NUMBER	PERCENT
WHITE	47	46.1%
BLACK	9	8.8%
INDIAN	39	38.2%
ASIAN	7	6.9%

DEFINITION

The Uniform Crime Reporting (UCR) Program defines robbery as the taking or attempting to take anything of value from the care, custody, or control of a person or persons by force or threat of force or violence and/or by putting the victim in fear. ³

SUMMARY

A total of 620 robberies were committed in 2013. This represents 13.3 percent of the violent crimes and 2.4 percent of the total crime index offenses. The number of robberies decreased 1.0 percent between 2012 and 2013. Monthly figures indicate that more persons were robbed during August than any other month, while the fewest number were robbed in March. Twenty-two point four (22.4) percent of the robberies were committed using a firearm while 59.5 percent were committed using strong-arm tactics. Arrest data submitted by 30 agencies indicated 5.9 percent of the persons arrested for robbery were under 18 years of age and 94.1 percent were 18 and over. Seventy-nine point four (79.4) percent of the persons arrested for robbery were male.

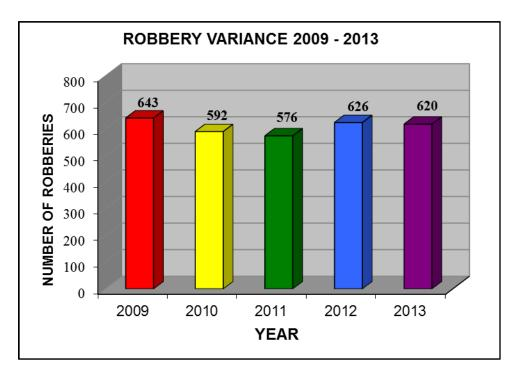
Seventeen (17) agencies reported the offense of robbery occurring within their jurisdiction. Of those 17 agencies, 14 provided additional information regarding location and value of property loss for the robberies they reported. The estimated dollar value of associated property loss was \$356,132. Robberies reported to have occurred on streets or highways accounted for approximately 53.5 percent of the offense total and 45.9 percent of the property loss.

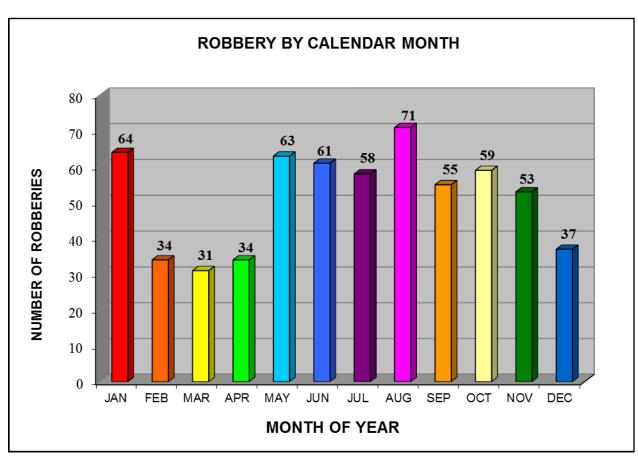
ROBBERY INDEX AND RATE VARIANCE 2009 - 2013

YEAR	NUMBER	INDEX % CHANGE	RATE % CHANGE
2009	643	0.2	-2.1
2010	592	-7.9	-9.6
2011	576	-2.7	-2.7
2012	626	8.7	7.4
2013	620	-1.0	-1.5

37

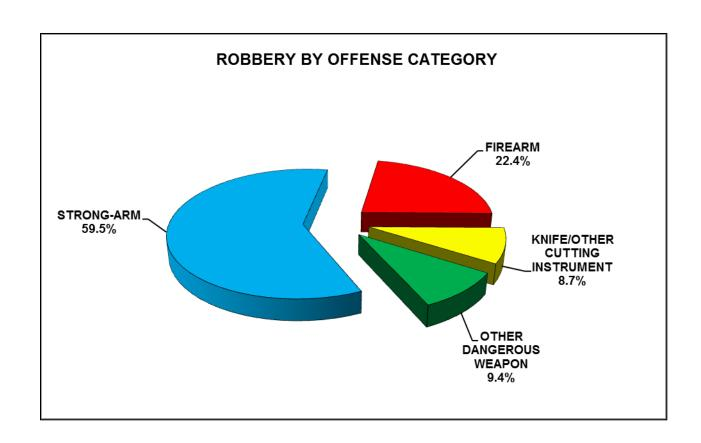
³ Crime in the United States 2013, http://www.fbi.gov/about-us/cjis/ucr/crime-in-the-u.s/2013/crime-in-the-u.s.-2013/violent-crime/robbery





SUMMARY BY WEAPON TYPE

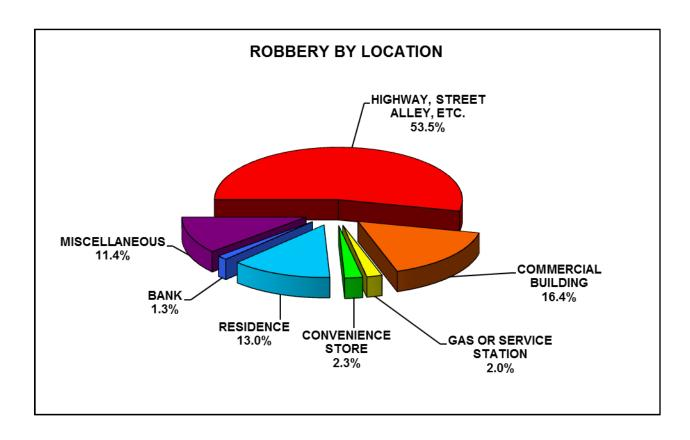
WEAPON	NUMBER	PERCENT
FIREARM	139	22.4%
KNIFE/OTHER CUTTING INSTRUMENT	54	8.7%
OTHER DANGEROUS WEAPON	58	9.4%
STRONG-ARM	369	59.5%



SUMMARY BY PLACE OF OCCURRENCE

PLACE OF OCCURRENCE	NUMBER	PERCENT
HIGHWAY, STREET ALLEY, ETC.	320	53.5%
COMMERCIAL BUILDING	98	16.4%
GAS OR SERVICE STATION	12	2.0%
CONVENIENCE STORE	14	2.3%
RESIDENCE	78	13.0%
BANK	8	1.3%
MISCELLANEOUS	68	11.4%

The robbery miscellaneous category, encompassing those not classified in the first 6 categories, includes robberies occurring on or at waterways, houses of worship, union halls, school buildings, government buildings, subways, trains, airplanes, doctors' and lawyers' offices, wooded areas, etc.



2013 ROBBERY

ARREST DISTRIBUTION BY AGE, SEX, AND RACE

AGE	NUMBER	DEDCEME		SEX
GROUP	NUMBER	PERCENT	MALE	FEMALE
12 AND UNDER				
13 -14	5	2.3%	4	1
15	2	0.9%	2	
16	2	0.9%		2
17	4	1.8%	4	
18	12	5.5%	12	
19	12	5.5%	11	1
20	8	3.7%	6	2
21	11	5.0%	11	
22	16	7.3%	12	4
23	13	6.0%	12	1
24	5	2.3%	4	1
25 - 29	38	17.4%	30	8
30 - 34	35	16.1%	26	9
35 - 39	16	7.3%	9	7
40 - 44	14	6.5%	10	4
45 - 49	13	6.0%	11	2
50 - 54	8	3.7%	6	2
55 - 59	4	1.8%	3	1
60 - 64				
65 AND OVER				
TOTAL	218	100.0%	173	45

RACE	NUMBER	PERCENT
WHITE	93	42.7%
BLACK	47	21.6%
INDIAN	57	26.1%
ASIAN	21	9.6%

THIS PAGE INTENTIONALLY LEFT BLANK

DEFINITION

Aggravated assault is an unlawful attack by one person upon another for the purpose of inflicting severe or aggravated bodily injury. The UCR Program further specifies this type of assault is usually accompanied by the use of a weapon or by other means likely to produce death or great bodily harm. Attempted aggravated assault that involves the display of—or threat to use—a gun, knife, or other weapon is included in this crime category because serious personal injury would likely result if the assault were completed. When aggravated assault and larceny-theft occur together, the offense falls under the category of robbery. ⁴

SUMMARY

A total of 3,096 aggravated assaults were reported in 2013. The crime index for aggravated assaults decreased 1.6 percent between 2012 and 2013. Monthly figures indicate that more persons were assaulted in August than any other month in 2013 while the fewest number were assaulted in April. Arrest data submitted by 30 reporting agencies indicated 7.9 percent of the offenders were under 18 years of age and 92.1 percent were 18 and over. Seventy-six point four (76.4) percent of the persons arrested for aggravated assault were male.

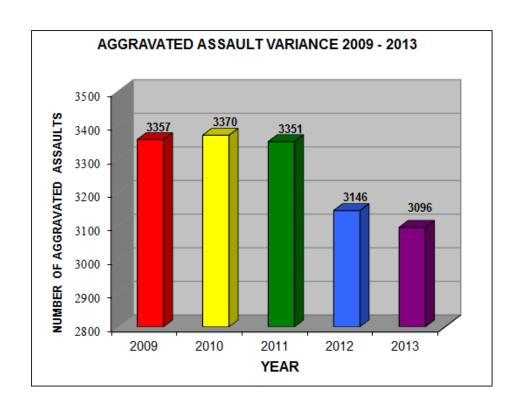
Strong-arm tactics were used in committing 35.5 percent of the aggravated assaults. The use of firearms accounted for 17.7 percent of the aggravated assault offenses, a knife or other cutting instrument 20.1 percent and blunt objects or other dangerous weapons 26.7 percent.

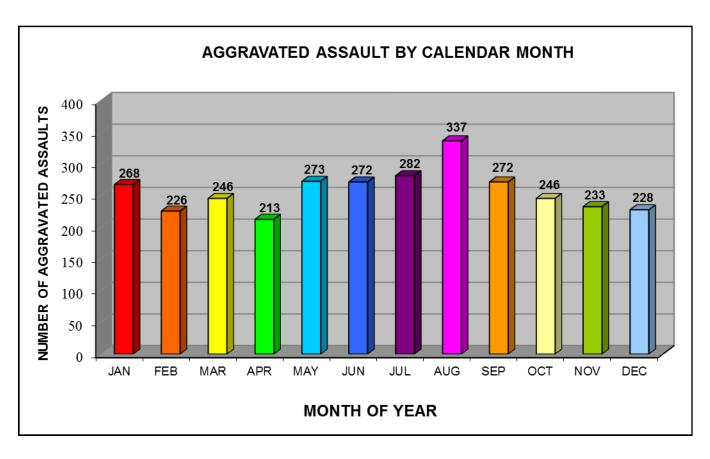
AGGRAVATED ASSAULT INDEX AND RATE VARIANCE 2009 - 2013

YEAR	NUMBER	INDEX % CHANGE	RATE % CHANGE
2009	3357	0.7	-1.6
2010	3370	0.4	-1.4
2011	3351	-0.6	-0.6
2012	3146	-6.1	-7.2
2013	3096	-1.6	-2.1

43

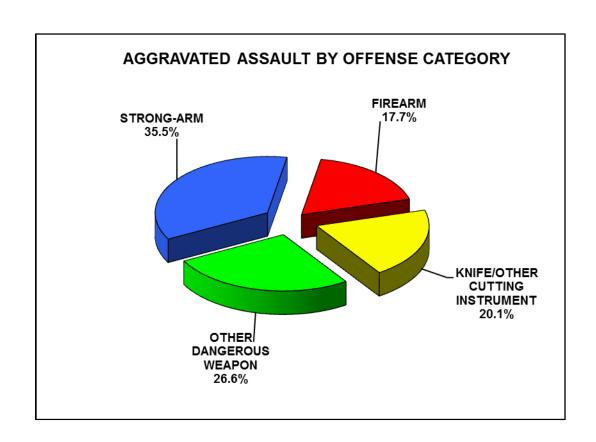
⁴ Crime in the United States 2013, http://www.fbi.gov/about-us/cjis/ucr/crime-in-the-u.s/2013/crime-in-the-u.s.-2013/violent-crime/aggravated-assault





SUMMARY BY WEAPON TYPE

WEAPON	NUMBER	PERCENT
FIREARM	549	17.7%
KNIFE/OTHER CUTTING INSTRUMENT	622	20.1%
OTHER DANGEROUS WEAPON	825	26.6%
STRONG-ARM	1100	35.5%



ARREST DISTRIBUTION BY AGE, SEX, AND RACE

AGE	NUMBER	PERCENT		SEX
GROUP	NOWIDER	PERCENT	MALE	FEMALE
12 and Under	13	1.0%	10	3
13 -14	28	2.2%	21	7
15	17	1.3%	13	4
16	23	1.8%	13	10
17	21	1.6%	14	7
18	26	2.0%	16	10
19	28	2.2%	20	8
20	33	2.6%	25	8
21	61	4.7%	48	13
22	59	4.6%	46	13
23	59	4.6%	44	15
24	52	4.0%	41	11
25 - 29	232	17.9%	178	54
30 - 34	180	13.9%	139	41
35 - 39	103	8.0%	78	25
40 - 44	110	8.5%	89	21
45 - 49	100	7.7%	74	26
50 - 54	65	5.0%	52	13
55 - 59	51	3.9%	40	11
60 - 64	23	1.8%	19	4
65 AND OVER	9	0.7%	8	1
TOTAL	1293	100.0%	988	305

RACE	NUMBER	PERCENT
WHITE	571	44.2%
BLACK	153	11.8%
INDIAN	487	37.7%
ASIAN	82	6.3%

DEFINITION

Burglary is the unlawful entry of a structure to commit a felony or theft. To classify an offense as a burglary, the use of force to gain entry need not have occurred. The UCR Program has three sub classifications for burglary: forcible entry, unlawful entry where no force is used, and attempted forcible entry. The UCR definition of "structure" includes, for example, apartment, barn, house trailer or houseboat when used as a permanent dwelling, office, railroad car (but not automobile), stable, and vessel (i.e., ship). ⁵

SUMMARY

A total of 2,901 burglaries were reported in 2013. This represents 13.7 percent of the property crimes and 11.2 percent of the total crime index offenses. Arrest data submitted by 30 reporting agencies indicated 13.9 percent of the persons arrested for burglary were under 18 years of age, 86.1 percent were 18 or over, and males constituted 84.7 percent of the known offenders.

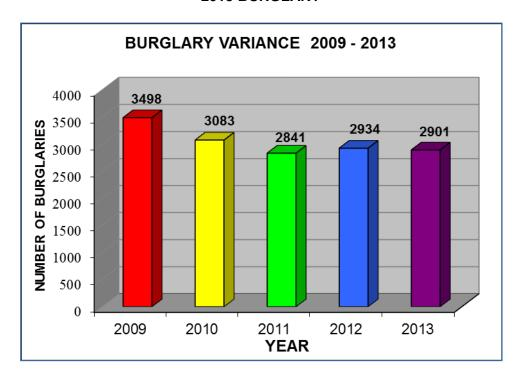
Twenty-nine (29) of the 32 reporting agencies provided more details regarding the place, time of occurrence, and value of property stolen during the burglary. Of the agencies who supplied details regarding the nature of the burglary, 70.6 percent were residential in nature. The estimated value of property loss was \$3,821,752. Thirty point one (30.1) percent of the burglaries were reported as occurring at night. Sixty-seven point seven (67.7) percent of the burglaries involved forcible entry, 27.8 percent were unlawful entries (without force), and 4.5 percent were forcible entry attempts.

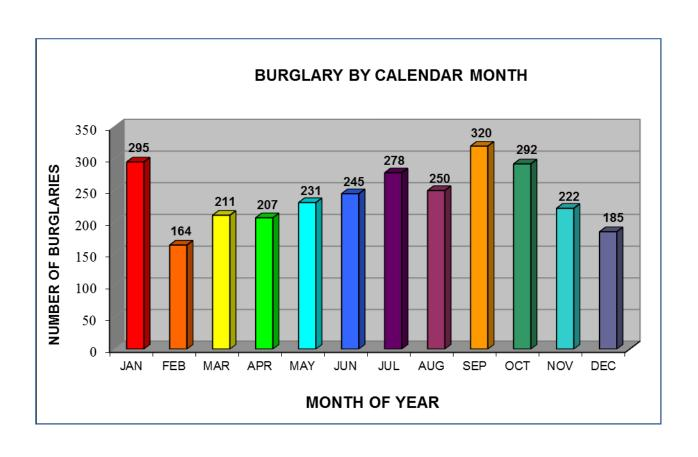
BURGLARY INDEX AND RATE VARIANCE 2009 – 2013

YEAR	NUMBER	INDEX % CHANGE	RATE % CHANGE
2009	3498	10.2	7.7
2010	3083	-12.0	-13.4
2011	2841	-7.8	-7.8
2012	2934	3.3	2.0
2013	2901	-1.1	-1.6

_

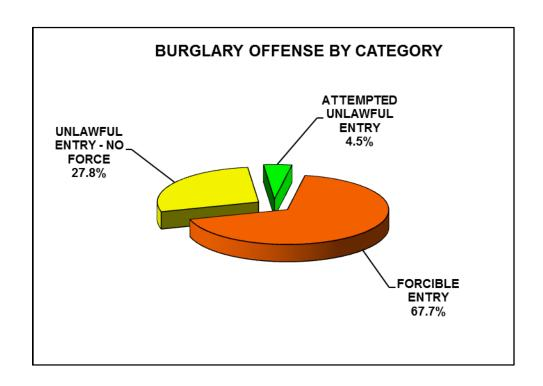
⁵ Crime in the United States 2013, http://www.fbi.gov/about-us/cjis/ucr/crime-in-the-u.s/2013/crime-in-the-u.s.-2013/property-crime/burglary





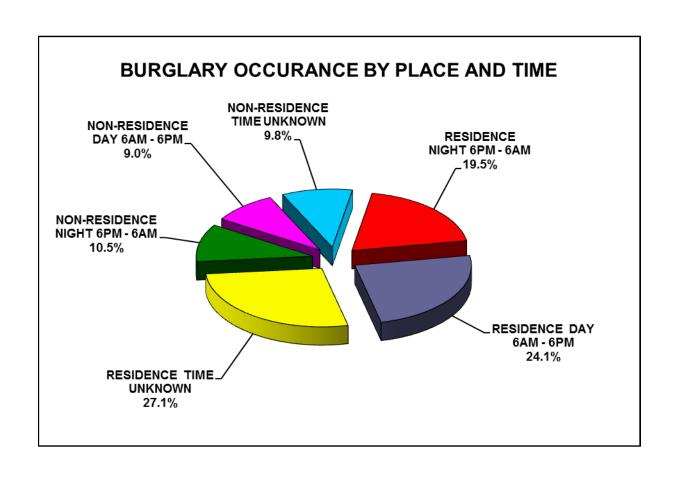
SUMMARY BY TYPE OF ENTRY

ENTRY TYPE	NUMBER	PERCENT
FORCIBLE	1960	67.7%
UNLAWFUL ENTRY – NO FORCE	805	27.8%
ATTEMPTED UNLAWFUL ENTRY	131	4.5%



SUMMARY BY PLACE AND TIME OF OCCURRENCE

PLACE AND TIME OF ENTRY	NUMBER	PERCENT
RESIDENCE (NIGHT 6PM – 6AM)	377	19.5%
RESIDENCE (DAY 6AM - 6PM)	466	24.1%
RESIDENCE (TIME UNKNOWN)	521	27.1%
NON-RESIDENCE (NIGHT 6PM - 6AM)	204	10.5%
NON-RESIDENCE (DAY 6AM - 6PM)	173	9.0%
NON-RESIDENCE (TIME UNKNOWN)	190	9.8%



ARREST DISTRIBUTION BY AGE, SEX, AND RACE

AGE	NUMBER	PERCENT SEX		SEX
GROUP	NUMBER	PERCENT	MALE	FEMALE
12 AND				
UNDER	1	0.4%	1	
13 -14	13	5.0%	10	3
15	11	4.1%	10	1
16	6	2.2%	6	
17	6	2.2%	6	
18	15	5.8%	14	1
19	14	5.4%	10	4
20	14	5.4%	14	
21	13	5.0%	12	1
22	15	5.8%	9	6
23	10	3.8%	8	2
24	9	3.5%	8	1
25 - 29	39	15.0%	32	7
30 - 34	30	11.5%	26	4
35 - 39	17	6.5%	16	1
40 - 44	17	6.5%	15	2
45 - 49	14	5.4%	9	5
50 - 54	7	2.6%	6	1
55 - 59	8	3.1%	7	1
60 - 64	1	0.4%	1	
65 AND OVER	1	0.4%	1	
TOTAL	261	100.0%	221	40

RACE	NUMBER	PERCENT
WHITE	148	56.7%
BLACK	26	9.9%
INDIAN	80	30.7%
ASIAN	7	2.7%

THIS PAGE INTENTIONALLY LEFT BLANK

DEFINITION

Larceny-theft is the unlawful taking, carrying, leading, or riding away of property from the possession or constructive possession of another. Examples are thefts of bicycles, motor vehicle parts and accessories, shoplifting, pocket-picking, or the stealing of any property or article that is not taken by force, violence, or by fraud. Attempted larcenies are included. Embezzlement, confidence games, forgery, check fraud, etc., are excluded. ⁶

SUMMARY

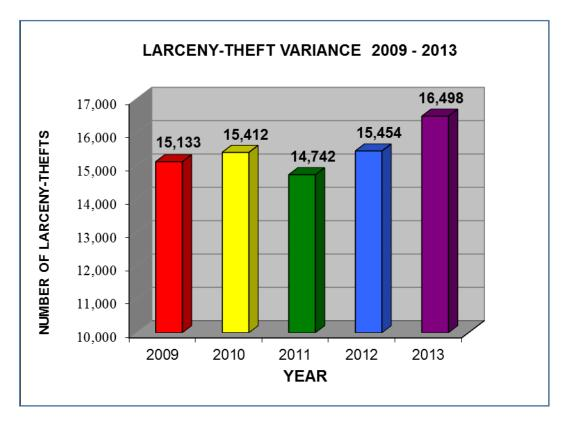
A total of 16,498 larceny-thefts were reported in 2013. This represents 77.6 percent of the property crimes and 63.7 percent of the total crime index offenses. The reported number of larceny-thefts increased 6.8 percent between 2012 and 2013. Larceny-theft was most prevalent during the month of July and least reported in February. Arrest data submitted by 30 reporting agencies indicated 18.9 percent of the people arrested for larceny-theft were under 18 years of age and 81.1 percent were 18 and over. Fifty-eight point two (58.2) percent of the offenders were male.

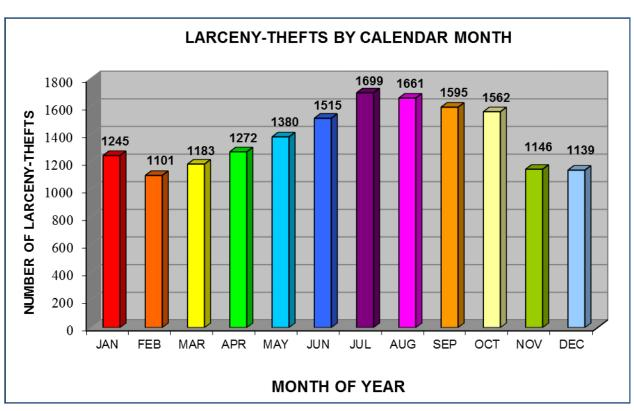
Twenty-nine (29) of the agencies provided information regarding the type and value of larceny. The estimated property loss related to larceny-theft was \$9,575,320. Losses of goods and property reported stolen as a result of pocket-picking totaled \$16,166; purse-snatching, \$4,063; and shoplifting, \$616,800. The value of the property stolen from motor vehicles was \$2,425,748; from buildings, \$3,601,524; and from coin-operated machines, \$5,096. Thefts of motor vehicle accessories totaled \$154,142; and theft of bicycles totaled \$389,313. All other thefts totaled \$2,362,468.

LARCENY-THEFT INDEX AND RATE VARIANCE 2009 – 2013

YEAR	NUMBER	INDEX % CHANGE	RATE % CHANGE
2009	15,133	1.4	-0.9
2010	15,412	2.0	2.4
2011	14,742	-4.3	-4.3
2012	15,454	4.8	3.6
2013	16,498	6.8	6.2

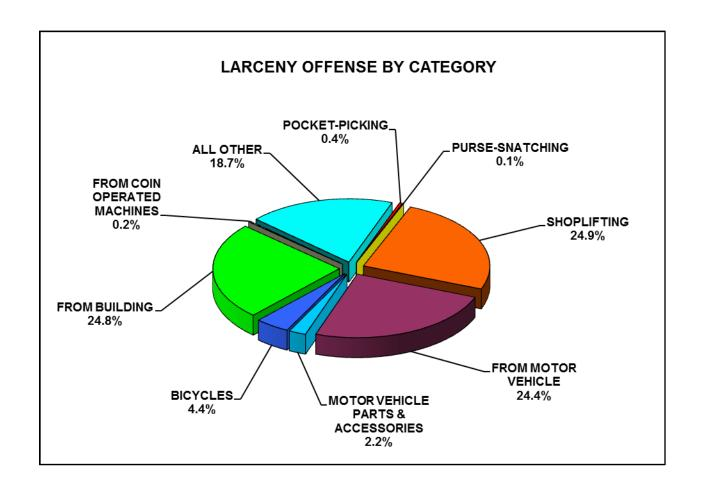
⁶ Crime in the United States 2013, http://www.fbi.gov/about-us/cjis/ucr/crime-in-the-u.s/2013/crime-in-the-u.s.-2013/property-crime/larceny-theft





SUMMARY BY LARCENY-THEFT TYPE

TYPE	NUMBER	PERCENT
POCKET-PICKING	54	0.4%
PURSE-SNATCHING	17	0.1%
SHOPLIFTING	3639	24.9%
FROM MOTOR VEHICLE	3607	24.4%
MOTOR VEHICLE PARTS & ACCESSORIES	318	2.2%
BICYCLES	642	4.4%
FROM BUILDING	3630	24.8%
FROM COIN OPERATED MACHINES	27	0.2%
ALL OTHER	2732	18.7%



ARREST DISTRIBUTION BY AGE, SEX, AND RACE

AGE	NUMBER	PERCENT	SEX	
GROUP	NUMBER	PERCENT	MALE	FEMALE
12 AND UNDER	60	1.8%	38	22
13 -14	169	4.9%	84	85
15	126	3.7%	70	56
16	140	4.0%	78	62
17	155	4.5%	68	87
18	165	4.8%	85	80
19	139	4.0%	81	58
20	139	4.0%	82	57
21	142	4.1%	86	56
22	120	3.5%	71	49
23	115	3.3%	61	54
24	104	3.0%	51	53
25 - 29	510	14.7%	290	220
30 - 34	381	11.0%	217	164
35 - 39	240	6.9%	146	94
40 - 44	233	6.7%	154	79
45 - 49	213	6.2%	153	60
50 - 54	153	4.4%	101	52
55 - 59	105	3.0%	74	31
60 - 64	36	1.0%	20	16
65 AND OVER	17	0.5%	5	12
TOTAL	3462	100.0%	2015	1447

RACE	NUMBER	PERCENT
WHITE	1996	57.7%
BLACK	306	8.8%
INDIAN	969	28.0%
ASIAN	190	5.5%

2013 MOTOR VEHICLE THEFT

DEFINITION

Motor vehicle theft is the theft or attempted theft of a motor vehicle. In the UCR Program, a motor vehicle is a self-propelled vehicle which runs on land surfaces and not on rails. Examples of motor vehicles include sport utility vehicles, automobiles, trucks, buses, motorcycles, motor scooters, all-terrain vehicles, and snowmobiles. Motor vehicle theft does not include farm equipment, bulldozers, airplanes, construction equipment or water craft such as motorboats, sailboats, houseboats, or jet skis. The taking of a motor vehicle for temporary use by persons having lawful access is excluded from this definition. ⁷

SUMMARY

A total of 1,686 motor vehicle thefts were reported during 2013. Monthly figures indicate that more vehicles were stolen in September than any other month in 2013, while the fewest number were stolen in March. Arrest data submitted by 30 reporting agencies indicated 15.3 percent of the persons arrested for motor vehicle thefts were under 18 years of age and 84.7 percent were 18 and over. Eighty point nine (80.9) percent of the arrested offenders were male.

Thirty-one (31) of the 32 agencies reported the offense of motor vehicle theft. The estimated property loss related to motor vehicle theft was \$9,769,828.

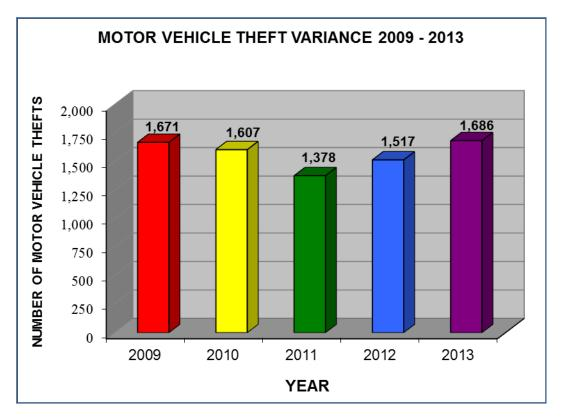
MOTOR VEHICLE THEFT INDEX AND RATE VARIANCE 2009 - 2013

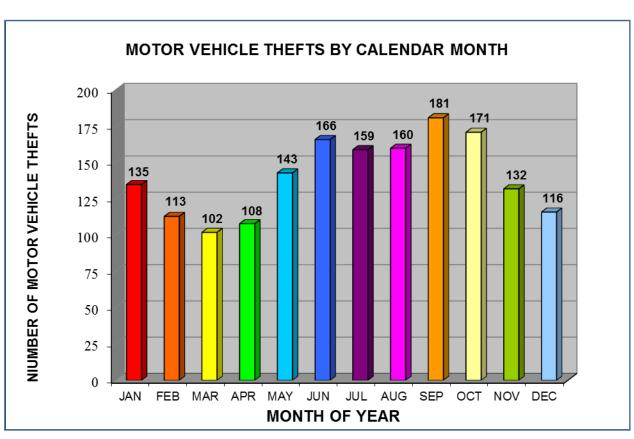
YEAR	NUMBER	INDEX % CHANGE	RATE % CHANGE
2009	1,671	4.8	2.5
2010	1,607	-4.0	-5.5
2011	1,378	-14.3	-14.2
2012	1,516	10.0	8.7
2013	1686	11.2	10.7

57

⁷ Crime in the United States 2013, http://www.fbi.gov/about-us/cjis/ucr/crime-in-the-u.s/2013/crime-in-the-u.s.-2013/property-crime/motor-vehicle-theft

2013 MOTOR VEHICLE THEFT





2013 MOTOR VEHICLE THEFT

ARREST DISTRIBUTION BY AGE, SEX, AND RACE

AGE	NUMBER	DEDCEME		SEX
GROUP	NUMBER	PERCENT	MALE	FEMALE
12 AND UNDER	2	0.8%	2	
13 -14	12	5.6%	9	3
15	7	3.3%	6	1
16	7	3.3%	7	
17	5	2.3%	4	1
18	7	3.3%	6	1
19	12	5.6%	8	4
20	15	7.0%	10	5
21	15	7.0%	14	1
22	15	7.0%	12	3
23	9	4.2%	6	3
24	7	3.3%	5	2
25 - 29	30	14.0%	26	4
30 - 34	18	8.4%	17	1
35 - 39	17	7.9%	13	4
40 - 44	17	7.9%	13	4
45 - 49	12	5.6%	9	3
50 - 54	5	2.3%	4	1
55 - 59	2	0.8%	2	
60 - 64	1	0.4%	1	
65 AND OVER				
TOTAL	215	100.0%	174	41

RACE	NUMBER	PERCENT
WHITE	95	44.2%
BLACK	20	9.3%
INDIAN	86	40.0%
ASIAN	14	6.5%

THIS PAGE INTENTIONALLY LEFT BLANK

RETURN A - MONTHLY RETURN OF OFFENSES KNOWN TO POLICE

(1)	(2)	(3)	(4)	(5)	(6)
Classification of Offense	Offenses Reported	Unfounded Offenses	Actual Offenses	Offenses Cleared	Juveniles Only
CRIMINAL HOMICIDE	-				
MURDER/NONNEG MANSLAUGHTER	38	4	34	30	2
MANSLAUGHTER BY NEGLIGENCE	4		4	5	2
TOTAL	42	4	38	35	4
FORCIBLE RAPE					
RAPE	924	74	850	302	43
ATTEMPTS TO COMMIT RAPE	71	2	69	28	2
TOTAL	995	76	919	330	45
ROBBERY					
FIREARM	141	2	139	48	2
KNIFE/CUTTING INSTRUMENT	56	2	54	19	2
OTHER DANGEROUS WEAPON	59	1	58	19	
STRONG-ARM (HANDS, FISTS)	377	8	369	120	8
TOTAL	633	13	620	206	12
ASSAULT					
FIREARM	556	7	549	371	19
KNIFE OR CUTTING INSTRUMENT	638	16	622	464	43
OTHER DANGEROUS WEAPON	837	12	825	546	42
HANDS, FIST, FEET, AGGRAVATED	1123	23	1100	760	67
OTHER ASSAULTS - SIMPLE	8764	370	8394	5775	418
TOTAL	11918	428	11490	7916	589
BURGLARY					
FORCIBLE ENTRY	1977	14	1963	314	33
UNLAWFUL ENTRY - NO FORCE	828	21	807	139	14
ATTEMPTED FORCIBLE ENTRY	145	14	131	20	3
TOTAL	2950	49	2901	473	50
LARCENY-THEFT					
THEFT (EX MOTOR VEHICLE)	16806	308	16498	3603	488
TOTAL	16806	308	16498	3603	488
MOTOR VEHICLE THEFT					
AUTOS	1089	95	994	231	19
TRUCKS AND BUSES	365	27	338	78	8
OTHER VEHICLES	365	11	354	51	15
TOTAL	1819	133	1686	360	42
GRAND TOTAL	35163	1011	34152	12923	1230

PROPERTY STOLEN BY CLASSIFICATION

CLASSIFICATION OF OFFENSES	NUMBER ACTUAL OFFENSES	VALUE OF PROPERTY STOLEN
MURDER/NONNEG MANSLAUGHTER	16	\$ 10
FORCIBLE RAPE	551	\$ 1,000
ROBBERY		
HIGHWAY (STREET, ALLEYS, ETC.)	321	\$ 164,129
COMMERCIAL HOUSE	98	\$ 34,635
GAS OR SERVICE STATION	12	\$ 2,254
CONVENIENCE STORE	14	\$ 1,516
RESIDENCE	78	\$ 126,348
BANK	8	\$ 881
MISCELLANEOUS	68	\$ 26,884
TOTAL ROBBERY	599	\$ 356,647
BURGLARY		
RESIDENCE (DWELLING)		
NIGHT (6PM-6AM)	378	\$ 427,773
DAY (6AM-6PM)	468	\$ 1,098,513
UNKNOWN	521	\$ 1,162,920
NON-RESIDENCE (STORE ETC.)		
NIGHT (6PM-6AM)	205	\$ 224,760
DAY (6AM-6PM)	174	\$ 313,610
UNKNOWN	190	\$ 606,717
TOTAL BURGLARY	1936	\$ 3,834,293
LARCENY-THEFT		, , ,
\$200 AND OVER	7133	\$ 9,639,964
\$50 TO \$200	3002	\$ 319,223
UNDER \$50	4736	
TOTAL	14871	\$ 10,029,373
6X. NATURE OF LARCENIES UNDER ITEM 6		+ -,,
POCKET-PICKING	56	\$ 16,251
PURSE-SNATCHING	19	\$ 4,113
SHOPLIFTING	3645	\$ 616,824
FROM MOTOR VEHICLE	3607	\$ 2,436,911
MOTOR VEHICLE PARTS & ACCESSORIES	324	
BICYCLES	668	\$ 396,010
FROM BUILDING(EX C&H)	3710	\$ 3,655,308
FROM COIN-OP MACHINES	27	\$ 5,096
ALL OTHER	2814	\$ 2,742,664
TOTAL LARCENY	14870	\$ 10,029,519
MOTOR VEHICLE THEFT	1292	
STOLEN & RECOVERED LOCALLY	828	\$ 1,123,561
STOLEN LOCALLY & RECOVERED OTHER	195	\$ 51,660
TOTAL STOLEN OTHER & RECOVERED LOCAL	1023	\$ 1,175,221
STOLEN IN OTHER JURIS & RECOVERED LOCALLY	20	ψ 1,17 3,221
TOTAL MOTOR VEHICLE THEFT	1292	\$ 9,870,328
GRAND TOTAL	19265	
GRAND IUIAL	19203	φ 24,091,001

PROPERTY BY TYPE AND VALUE

Type of Property	Monetary Value of Property	Stolen in Your Jurisdiction
(1)	STOLEN (2)	RECOVERED (3)
CURRENCY, NOTES, ETC.	\$ 1,293,918	\$ 73,732
JEWELRY & PRECIOUS METALS	\$ 2,248,297	\$ 355,561
CLOTHING AND FURS	\$ 799,307	\$ 163,560
LOCALLY STOLEN MOTOR VEHICLE	\$ 10,308,312	\$ 9,266,570
OFFICE EQUIPMENT	\$ 1,087,809	\$ 127,386
TV, RADIOS, CAMERAS, ETC.	\$ 1,375,792	\$ 254,683
FIREARMS	\$ 557,609	\$ 99,880
HOUSEHOLD GOODS	\$ 277,395	\$ 18,158
CONSUMABLE GOODS	\$ 267,360	\$ 55,860
LIVESTOCK	\$ 2,905	\$ 300
MISCELLANEOUS	\$ 5,714,343	\$ 989,073
GRAND TOTAL	\$ 23,933,047	\$ 11,404,763

AGENCY: STATEWIDE Annual-2013

LAW ENFORCEMENT OFFICERS KILLED OR ASSAULTED

		Ту	pe of V	Veapon	l			Туре	of Assig	nment			
	Total assaults	Firearm	Knife or other cutting	Other danger	Hands, fists, feet,	Two-	One-o veh		Detect special	assign.	Otl	her	Officer assaults
	by weapon		instru- ment	-ous weapon	etc.	vehicle	Alone	Asst	Alone	Ast	Alone	Asst	cleared
Type of activity	Α	В	С	D	Е	F	G	Ι	- 1	7	K	L	M
Responding to disturbance calls (family quarrels, person with firearm, etc.	150	16	4	16	114	4	29	113	1		1	2	138
2. Burglaries in progress or pursuing burglary suspects	2				2		2						2
3. Robberies in progress or pursuing robbery suspects													
4. Attempting other arrests	64	2		6	56		16	44		2		2	61
5. Civil disorder (riot, mass disobedience, etc.)													
6. Handling, transporting, custody of prisoners	93			2	91		18	73		2			90
7. Investigating suspicious persons or circumstances	31	4	3	1	23	2	8	20			1		31
8. Ambush – no warning													
9. Mentally deranged	5			1	4			5					3
10. Traffic pursuits and stops	43	3	1	30	9	1	12	26		4			42
11. All other	38			3	35	6	14	17				1	35
12. TOTAL (1-11)	426	25	8	59	334	13	99	298	1	8	2	5	402
13. Number with person injury	82		2	13	67								
14. Number without personal injury	344	25	6	45	268								

15. Time of assaults	12 AM	2 AM	4 AM	6 AM	8 AM	10 AM	NOON	2 PM	4 PM	6 PM	8 PM	10 PM	UNK
	54	60	35	12	11	17	28	34	36	33	37	69	

AGE, SEX AND RACE OF PERSONS ARRESTED 18 Years of age and over

		AGE												RACE										
CLASSIFICATIONS OF		SE								25	30	35	40	45	50	55	60	65						
OFFENSES MURDER/NONNEG	UCR	Х	18	19	20	21	22	23	24	29	34	39	44	49	54	59	64	ov	тот	WHT	BLK	IND	ASN	PAC
MANSLAUGHTER	01A	М	1		1		3		2	1	1			2				1	12	6	4	2	1	
MANOLALIOLITED DV		F												1					1					
MANSLAUGHTER BY NEGLIGENCE	01B	М		1	1					1	1								4	3	1	2		
		F							1	1									2					
RAPE BY FORCE	02	М	2	3	5	5	1	5	5	17	9	8	7	8	3	4	2	1	85	41	7	35	4	
		F						1			1								2					
ROBBERY	03	М	12	11	6	11	12	12	4	30	26	9	10	11	6	3			163	86	44	55	20	
		F		1	2		4	1	1	8	9	7	4	2	2	1			42					
AGGRAVATED ASSAULT	04	М	16	20	25	48	46	44	41	178	139	78	89	74	52	40	19	8	917	522	137	455	77	
		F	10	8	8	13	13	15	11	54	41	25	21	26	13	11	4	1	274					
BURGLARY	05	М	14	10	14	12	9	8	8	32	26	16	15	9	6	7	1	1	188	124	21	73	6	
		F	1	4		1	6	2	1	7	4	1	2	5	1	1			36					
LARCENY	06	М	85	81	82	86	71	61	51	290	217	146	154	153	101	74	20	5	1677	1666	220	804	121	
		F	80	58	57	56	49	54	53	220	164	94	79	60	52	31	16	12	1135					
MOTOR VEHICLE THEFT	07	М	6	8	10	14	12	6	5	26	17	13	13	9	4	2	1		146	89	18	64	11	
		F	1	4	5	1	3	3	2	4	1	4	4	3	1				36					
OTHER ASSAULTS	08	М	44	68	75	83	101	97	97	462	361	238	217	195	144	62	34	26	2304	1212	337	1629	160	1
		F	30	35	33	75	60	45	55	191	168	87	92	67	58	26	9	5	1036					
ARSON	09	М	1	1		1	2	1		7	4	3	4		1	2		1	28	23	3	13		
		F								3	1		5		2				11					
FORGERY	10	М		3			2	1	2	5	3	5	2	3	1				27	34	4	6	2	
		F					1	2	1	6	1	2		4	1		1		19					
FRAUD	11	М	5	2	2	2	3	2	5	12	18	10	12	11	9		3	4	100	100	11	51	3	
		F	3		1	1	2	3	5	10	10	5	7	6	9	3	1		66					
EMBEZZLEMENT	12	М	4	5	3	3	2	4	1	7	2	2	3	2	3	1	1		43	37	13	10	17	
		F	1	3	4	2	4	2		7	5	3	1		1	1			34					
STOLEN PROPERTY	13	М	1			3	4	1	2	1	2			2				1	17	14	4	4	2	
		F			1			1		1	2		2						7					
VANDALISM	14	М	12	16	34	33	27	24	24	121	74	42	40	29	24	11	3		514	277	86	259	45	
		F	7	6	8	9	10	12	14	24	14	18	11	6	11	3			153					
WEAPONS	15	М	6	5	8	15	7	14	9	28	26	16	8	13	12	6	5	6	184	153	22	33	4	
		F		2	1				3	4	7	2	2	3	2	1	1		28					
PROSTITUTION	16	М					1	1	2	5	1		5		5	4	1	2	27	34	2	6	4	
		F		1	2		1			6	5	1	1	2					19					
PROSTITUTION	16a	М					1	1	1										3	16	1	2	3	
		F		1	2		1			6	5	1	1	2					19					
•	•								•			•												

AGE, SEX AND RACE OF PERSONS ARRESTED 18 Years of age and over

Annual-2013

		18 Years of age and over AGE																						
CI ASSISIOATIONS OF		er.									_	25	40	45	50	<i>EE</i>	cc	C.E.				RACE		
CLASSIFICATIONS OF OFFENSES	UCR	SE X	18	19	20	21	22	23	24	25 29	30 34	35 39	40 44	45 49	50 54	55 59	60 64	65 OV	тот	WHT	BLK	IND	ASN	PAC
ASSISTING OR PROMOTING PROSTITUTION	16b	М																						
		F																						
PURCHASING PROSTITUTION	16c	М							1	5	1		5		5	4	1	2	24	18	1	4	1	
	1	F																						
SEX OFFENSES	17	M	1	2	7	1	6	6	6	24	29	11	21	16	30	11	4	7	182	72	6	108	8	
DRUG/SALE/MAN	.	F	3							1		2	2	1	1	1		1	12					
DRUG/SALE/MAN	180	M	5	8	8	8	8	9	16	50	35	9	20	16	14	6	1	2	215	205	30	48	20	
NARCOTICS		F	3	2	3	8	7	5	6	18	16	3	5	6	1	3	1		87					
NARCOTICS	180a	M	1		2	1	6	2	5	21	17	2	7	6	5	3		1	79	73	19	22	3	
MARIJUANA	180b	F M	2	4	4	3	6	2	5	8	9	3	3	5	3	1		1	38 47	45	3	15	1	
	1005	F	1	1	1	3	1	1		3	1	1	1	2		1		•	17	40		10	•	
SYNTHETIC NARC	180c	М		2	1	4		3	4	14	11	3	12	4	6	2			66	60	4	10	16	
	1000	F		2	1	2		2	4	3	4	1	1	2	1	1	1		23	00	4	10	10	
OTHER/NON-NARC	180d	М	2	2	1		1		2	7	4	1	1	1			1		23	27	4	1		
		F		1					1	4	2					1			9					
DRUG/POSSESSION	185	М	43	54	49	35	37	41	22	155	89	57	41	28	27	16	5	5	704	576	82	238	46	1
		F	16	6	10	11	16	15	12	43	36	18	20	13	9	4	1		230					
NARCOTICS	185e	М	1	4	5	3	7	3	4	21	20	8	7	5	3	3			94	89	23	18	5	
		F		1			2	3	3	10	5	4	8	2	4				42					
MARIJUANA	185f	М	34	44	36	28	23	31	12	94	46	32	26	17	18	11	4	3	459	343	43	171	25	1
		F	16	4	8	7	7	9	4	18	17	10	7	8	4	4	1		124					
SYNTHETIC NARC	185g	М	2	3	4	1	4	5	4	24	12	10	6	2	4		1		82	85	13	21	12	
		F			1	4	4	3	4	10	12	4	4	2	1				49					
OTHER/NON-NARC	185h	М	6	3	4	3	3	2	2	16	11	7	2	4	2	2		2	69	59	3	28	4	
		F		1	1		3		1	5	2		1	1					15					
GAMBLING	19	М																						
		F																						
BOOKMAKING	19a	М																						
		F																						
NUMBERS	19b	М																						
		F																						
OTHER GAMBLING	19c	М																						
		F																						
FAMILY/CHILD	20	М	1		1	3		3	2	14	19	8	9	3	4	4			71	79	13	115	14	
		F	1	1	1	10	2	4	9	42	32	19	17	5	5	1	1		150					

AGE, SEX AND RACE OF PERSONS ARRESTED 18 Years of age and over

											GE											RACE		
CLASSIFICATIONS OF OFFENSES	UCR	SE X	18	19	20	21	22	23	24	25 29	30 34	35 39	40 44	45 49	50 54	55 59	60 64	65 OV	тот	WHT	BLK	IND	ASN	PAC
DRIVING INFLUENCE	21	М	19	42	47	94	94	98	88	362	286	178	162	155	149	99	56	32	1961	1770	177	584	122	
		F	17	15	17	37	33	34	35	121	103	62	69	57	54	26	12	5	697					
LIQUOR LAWS	22	М	117	159	134	12	11	9	7	40	41	19	40	42	19	25	7	1	683	417	44	617	19	
		F	111	81	89	6	7	7	7	26	23	8	8	15	20	2	3	1	414					
DRUNKENNESS	23	М	1	7	7		2	2	1	7	12	2	3	8	7	1	1		61	17	1	70	1	
		F	7	3	2		1			4	2	2	3	3	1				28					
DISORDERLY CONDUCT	24	М	9	12	17	39	28	26	37	120	86	58	64	71	44	21	15	4	651	335	66	493	22	1
		F	5	7	4	18	10	13	13	58	26	36	25	28	11	4	8	1	267					
VAGRANCY	25	М	5	21	19	17	19	13	16	91	55	36	26	34	27	21	11	6	417	311	57	179	33	
		F	4	14	7	11	7	2	10	23	21	14	13	12	8	9	1	7	163					
ALL OTHER	26	М	195	288	288	363	326	317	335	143 9	108 7	687	725	715	530	347	136	100	7878	5671	1114	3553	645	7
		F	70	119	129	178	155	141	136	618	475	315	249	223	139	98	46	25	3116					
SUSPICION	27	М																						
		F																						
HUMAN TRAFFICKING/COMMERCI AL SEX ACTS	30	M																						
		F																						
HUMAN TRAFFICKING/INVOLUNTA RY SERVITUDE	31	M																						
		F																						
TOTAL BY SEX		М	605	827	843	888	835	806	790	353 0	266 7	165 1	169 5	160 9	122 7	771	327	215	19286	13908	2526	9512	1411	10
		F	370	371	386	437	392	362	375	150 6	117 2	729	643	550	402	226	105	58	8084					
GRAND TOTAL			975	119 7	122 7	132 5	122 5	116 7	116 3	502 5	383 3	237 9	233 2	215 8	162 4	993	431	271	27325	13875	2524	9506	1407	10

AGE, SEX AND RACE OF PERSONS ARRESTED under 18 Years of age

	under	18 Year	s or age	,														
					AC	3E						RACE						
CLASSIFICATIONS OF OFFENSES	UCR	SEX	Under 10	10-12	13-14	15	16	17	тот	WHT	BLK	IND	ASN	PAC				
MURDER/NONNEG MANSLAUGHTER	01A	М																
		F																
MANSLAUGHTER BY NEGLIGENCE	01B	М																
		F																
RAPE BY FORCE	02	М		2	4	4	1	4	15	6	2	4	3					
		F																
ROBBERY	03	М			4	2		4	10	7	3	2	1					
		F			1		2		3									
AGGRAVATED ASSAULT	04	М	1	9	21	13	13	14	71	49	16	32	5					
		F		3	7	4	10	7	31									
BURGLARY	05	M		1	10	10	6	6	33	24	5	7	1					
		F			3	1			4			•						
LARCENY	06	M	7	31	84	70	78	68	338	330	86	165	69					
		F	1	21	85	56	62	87	312	000	00	100	00					
MOTOR VEHICLE THEFT	07	М	'	2	9	6	7	4	28	6	2	22	3					
IMOTOR VEHICLE THEFT		F			3	1	'	1	5				J					
OTHER ASSAULTS	08	M	2	18	45	20	32	32	149	110	39	102	10					
OTHER ASSAULTS		F	2	5	31	22	26	29	113	110	39	102	10					
ARSON	09	M		1	4	1	20	3	113	16		5	3					
ANSON	09	F		1	3	2	3	4	13	10		3	3					
FORGERY	10	M		1	3	2	3	1	1		2	1						
PORGERT	10	F			1	1		'	2			•						
FRAUD	11						4		7	4	3	1						
ITRAOD	''	M F			1	1	1		2	4	3	1						
EMBEZZLEMENT	12	M			4	'	'	1	5	5	1	4						
LINELZZELINENT	12	F			4	1				3	'	4						
CTOLEN PROPERTY	12		4		4	1	_	4	5	2		6						
STOLEN PROPERTY	13	M	1		1	2	2		6	2		6						
VANDALICM	4.4	F	4	14	2		10	40	2	F0	10	44	0					
VANDALISM	14	M	1	11	37	8	16	13	86	50	12	44	2					
WEADONG	+-	F	1	3	9		7	2	22	4.0		46						
WEAPONS	15	M		4	5		6	3	18	10		12						
	1	F		1	1		1	1	4									
PROSTITUTION	16	M _																
	+	F																
PROSTITUTION	16a	M																
		F																

AGE, SEX AND RACE OF PERSONS ARRESTED under 18 Years of age

	under	18 Year	s or age	3													
					AC	3E						RACE					
CLASSIFICATIONS OF OFFENSES	UCR	SEX	Under 10	10-12	13-14	15	16	17	тот	WHT	BLK	IND	ASN	PAC			
ASSISTING OR PROMOTING PROSTITUTION	16b	М															
		F															
PURCHASING PROSTITUTION	16c	М															
		F															
SEX OFFENSES	17	М	1		9	1	5	2	18	13	1	4	3				
		F				3			3								
DRUG/SALE/MAN	180	М		1	8	2	8	10	29	30	2		2				
		F			1	2	2		5								
NARCOTICS	180a	М			3	1	7	3	14	14			1				
		F					1		1								
MARIJUANA	180b	М		1	5	1		6	13	14	1						
		F			1		1		2								
SYNTHETIC NARC	180c	М								1			1				
		F				2			2								
OTHER/NON-NARC	180d	М					1	1	2	1	1						
		F															
DRUG/POSSESSION	185	М		11	32	24	33	58	158	137	18	45	8				
		F		7	13	10	7	13	50								
NARCOTICS	185e	М								1							
		F						1	1								
MARIJUANA	185f	М		9	28	21	32	52	142	124	16	36	7				
		F		7	10	7	7	10	41								
SYNTHETIC NARC	185g	М					1	1	2	1	1						
		F															
OTHER/NON-NARC	185h	М		2	4	3		5	14	11	1	9	1				
		F			3	3		2	8								
GAMBLING	19	М															
		F															
BOOKMAKING	19a	М															
		F															
NUMBERS	19b	М															
		F															
OTHER GAMBLING	19c	М															
		F															
FAMILY/CHILD	20	М								1							
		F						1	1								
						·											

					AC	3E						RACE		
CLASSIFICATIONS OF OFFENSES	UCR	SEX	Under 10	10-12	13-14	15	16	17	тот	WHT	BLK	IND	ASN	PAC
DRIVING INFLUENCE	21	М				1	3	11	15	21		6	2	
		F					2	12	14					
LIQUOR LAWS	22	М		1	9	21	34	77	142	127	21	126	9	
		F		2	17	29	43	55	146					
DRUNKENNESS	23	М					1	2	3	1		10		
		F			1		3	4	8					
DISORDERLY CONDUCT	24	М		2	4	3	4	3	16	6	2	8	6	
		F				1	1	4	6					
VAGRANCY	25	М												
		F												
ALL OTHER	26	М	1	4	21	28	60	80	194	132	44	107	18	1
		F		2	12	19	26	50	109					
SUSPICION	27	М												
		F												
CURFEW	28	М			1	1	3	1	6	6				
		F												
RUN-AWAYS	29	М					1		1	1				
		F												
HUMAN TRAFFICKING/COMMERCIAL SEX ACTS	30	М												
		F												
HUMAN TRAFFICKING/INVOLUNTARY SERVITUDE	31	М												
		F												
TOTAL BY SEX		М	14	98	313	219	319	397	1360	1094	259	713	145	1
		F	2	45	190	153	196	274	860					
GRAND TOTAL			16	143	503	372	515	671	2220	1094	259	713	145	1

MONTHLY RETURN OF ARSON OFFENSES KNOWN TO LAW ENFORCEMENT

1	2	3	4	5	6	7	8
PROPERTY CLASSIFICATION	Offenses Reported or Known to Police (Include Unfounded and attempts)	Unfounded, i.e. False or Baseless Complaints	Number of Actual Offenses (Column 2 Minus Column 3) (Include Attempts)	Total Offenses Cleared by Arrest or Exceptional Means (Include Column 6)	Number of Clearances Involving Only Persons Under 18 Years of Age	Offenses Where Structures Uninhabited, Abandoned, or not Normally in Use	Estimated Value of Property Damage
STRUCTURAL							
A. Single Occupancy Residential: Houses, Townhouses, Duplexes, etc.	34		34	8		6	\$1,073,412
B. Other Residential: Apartments, Tenements, Flats, Hotels, Motels, Inns, Dormitories, Boarding Houses, etc.	13		13	6	1	1	\$1,810,900
C. Storage: Barns, Garages, Warehouses, etc.	2		2	2	1	1	\$1,050
D. Industrial/Manufacturing:							
E. Other Commercial: Stores, Restaurants, Offices, etc.	7		7	1		3	\$1,519,600
F. Community/Public: Churches, Jails, Schools, Colleges, Hosptials, etc.	7		7	2	1	1	\$201,301
G. All Other Structure: Out Buildings, Monuments, Buildings Under Constructions, etc.	2		2			1	\$2,370
TOTAL STRUCTURAL	65		65	19	3	13	\$4,608,633
MOBILE							
H. Motor Vehicles: Automoblies, Trucks, Buses, Motorcycles, etc. UCR Definition	65		65	17	3	30	\$334,391
I. Other Mobile Property: Trailers, Recreational Vehicles, Airplanes, Boats, etc.	8		8	3		2	\$13,001
TOTAL MOBILE	73		73	20	3	32	\$347,392
OTHER							
J. TOTAL OTHER Crops, Timber, Fences, Signs, etc.	29		29	5	2	17	\$43,725
TOTAL OTHER	29		29	5	2	17	\$43,725
GRAND TOTAL	167	_	167	44	8	62	\$4,999,750

RETURN A - MONTHLY RETURN OF OFFENSES KNOWN TO POLICE

(1)	(2)	(3)	(4)	(5)	(6)
Classification of Offense	Offenses Reported	Unfounded Offenses	Actual Offenses	Offenses Cleared	Juveniles Only
CRIMINAL HOMICIDE					
MURDER/NONNEG MANSLAUGHTER	19	1	18	16	2
MANSLAUGHTER BY NEGLIGENCE	2		2	2	2
TOTAL	21	1	20	18	4
FORCIBLE RAPE					
RAPE	386	29	357	165	25
ATTEMPTS TO COMMIT RAPE	10		10	6	
TOTAL	396	29	367	171	25
ROBBERY					
FIREARM	11	1	10	5	1
KNIFE/CUTTING INSTRUMENT					
OTHER DANGEROUS WEAPON	4		4	1	
STRONG-ARM (HANDS, FISTS)	7		7	5	1
TOTAL	22	1	21	11	2
ASSAULT					
FIREARM	221	3	218	174	6
KNIFE OR CUTTING INSTRUMENT	158	3	155	111	13
OTHER DANGEROUS WEAPON	224	2	222	155	12
HANDS, FIST, FEET, AGGRAVATED	182	4	178	119	8
OTHER ASSAULTS - SIMPLE	1916	70	1846	1370	78
TOTAL	2701	82	2619	1929	117
BURGLARY		5_	20.0	.020	
FORCIBLE ENTRY	677	1	676	122	19
UNLAWFUL ENTRY - NO FORCE	278	3	275	53	6
ATTEMPTED FORCIBLE ENTRY	21		21	5	2
TOTAL	976	4	972	180	27
LARCENY-THEFT	070		072	100	
	1649	16	1633	101	17
THEFT (EX MOTOR VEHICLE)					
MOTOR VEHICLE THEFT	1649	16	1633	101	17
	440		440	00	
AUTOS	113	1	112	26	1
TRUCKS AND BUSES	100	2	98	20	2
OTHER VEHICLES	187	1	186	22	5
TOTAL	400	4	396	68	8
GRAND TOTAL	6165	137	6028	2478	200

LAW ENFORCEMENT OFFICERS KILLED OR ASSAULTED

		Ту	pe of V	Veapon				Туре	of Assig	nment			
	Total	Finanum	Knife or other	Other	Hands, fists,	Two-	One-o veh		Detect special	ive or assign.	Ot	her	Officer assaults
	assaults by weapon	Firearm	instru- ment	danger -ous weapon	feet, etc.	vehicle	Alone	Asst	Alone	Ast	Alone	Asst	cleared
Type of activity	Α	В	С	D	Е	F	G	Н	- 1	J	K	L	М
Responding to disturbance calls (family quarrels, person with firearm, etc.	24	16	2	3	3		10	12				2	18
2. Burglaries in progress or pursuing burglary suspects													
3. Robberies in progress or pursuing robbery suspects													
4. Attempting other arrests	17				17		6	11					15
5. Civil disorder (riot, mass disobedience, etc.)													
6. Handling, transporting, custody of prisoners	5			1	4		3	2					4
7. Investigating suspicious persons or circumstances	1				1		1						1
8. Ambush – no warning													
9. Mentally deranged													
10. Traffic pursuits and stops	5	2		3			4	1					5
11. All other													
12. TOTAL (1-11)	52	18	2	7	25		24	26				2	43
13. Number with person injury	11		1	1	9								
14. Number without personal injury	41	18	1	6	16								

15. Time of assaults	12 AM	2 AM	4 AM	6 AM	8 AM	10 AM	NOON	2 PM	4 PM	6 PM	8 PM	10 PM	UNK
	2	7	1	2	3		3	8	4	2	3	17	

MONTHLY RETURN OF ARSON OFFENSES KNOWN TO LAW ENFORCEMENT

1	2	3	4	5	6	7	8
PROPERTY CLASSIFICATION	Offenses Reported or Known to Police (Include Unfounded and attempts)	Unfounded, i.e. False or Baseless Complaints	Number of Actual Offenses (Column 2 Minus Column 3) (Include Attempts)	Total Offenses Cleared by Arrest or Exceptional Means (Include Column 6)	Number of Clearances Involving Only Persons Under 18 Years of Age	Offenses Where Structures Uninhabited, Abandoned, or not Normally in Use	Estimated Value of Property Damage
STRUCTURAL							
A. Single Occupancy Residential: Houses, Townhouses, Duplexes, etc.	15		15	3		2	\$807,280
B. Other Residential: Apartments, Tenements, Flats, Hotels, Motels, Inns, Dormitories, Boarding Houses, etc.	1		1	1			
C. Storage: Barns, Garages, Warehouses, etc.							
D. Industrial/Manufacturing:							
E. Other Commercial: Stores, Restaurants, Offices, etc.							
F. Community/Public: Churches, Jails, Schools, Colleges, Hosptials, etc.	3		3	1			\$200,000
G. All Other Structure: Out Buildings, Monuments, Buildings Under Constructions, etc.							
TOTAL STRUCTURAL	19		19	5		2	\$1,007,280
MOBILE							
H. Motor Vehicles: Automoblies, Trucks, Buses, Motorcycles, etc. UCR Definition	9		9	2	1		\$6,340
I. Other Mobile Property: Trailers, Recreational Vehicles, Airplanes, Boats, etc.	5		5	2			\$8,000
TOTAL MOBILE	14		14	4	1		\$14,340
OTHER							
J. TOTAL OTHER Crops, Timber, Fences, Signs, etc.	2		2	1			\$30
TOTAL OTHER	2		2	1			\$30
GRAND TOTAL	35		35	10	1	2	\$1,021,650

RETURN A - MONTHLY RETURN OF OFFENSES KNOWN TO POLICE

(1)	(2)	(3)	(4)	(5)	(6)
Classification of Offense	Offenses Reported	Unfounded Offenses	Actual Offenses	Offenses Cleared	Juveniles Only
CRIMINAL HOMICIDE					
MURDER/NONNEG MANSLAUGHTER					
MANSLAUGHTER BY NEGLIGENCE					
TOTAL					
FORCIBLE RAPE					
RAPE					
ATTEMPTS TO COMMIT RAPE					
TOTAL					
ROBBERY					
FIREARM		1			
KNIFE/CUTTING INSTRUMENT					
OTHER DANGEROUS WEAPON					
STRONG-ARM (HANDS, FISTS)					
TOTAL					
ASSAULT					
FIREARM					
KNIFE OR CUTTING INSTRUMENT					
OTHER DANGEROUS WEAPON					
HANDS, FIST, FEET, AGGRAVATED					
OTHER ASSAULTS - SIMPLE	9	1	8	5	
TOTAL	9	1	8	5	
BURGLARY					
FORCIBLE ENTRY					
UNLAWFUL ENTRY - NO FORCE					
ATTEMPTED FORCIBLE ENTRY					
TOTAL					
LARCENY-THEFT					
THEFT (EX MOTOR VEHICLE)	118	2	116	7	1
TOTAL	118	2	116	7	1
MOTOR VEHICLE THEFT					
AUTOS	7		7	3	
TRUCKS AND BUSES					
OTHER VEHICLES					
TOTAL	7	1	7	3	
GRAND TOTAL	134	3	131	15	1

PROPERTY STOLEN BY CLASSIFICATION

CLASSIFICATION OF OFFENSES	NUMBER ACTUAL OFFENSES	VALUE OF PROPERTY STOLEN
MURDER/NONNEG MANSLAUGHTER		
FORCIBLE RAPE		
ROBBERY		
HIGHWAY (STREET, ALLEYS, ETC.)		
COMMERCIAL HOUSE		
GAS OR SERVICE STATION		
CONVENIENCE STORE		
RESIDENCE		
BANK		
MISCELLANEOUS		
TOTAL ROBBERY		
BURGLARY		
RESIDENCE (DWELLING)		
NIGHT (6PM-6AM)		
DAY (6AM-6PM)		
UNKNOWN		
NON-RESIDENCE (STORE ETC.)		
NIGHT (6PM-6AM)		
DAY (6AM-6PM)		
UNKNOWN		
TOTAL BURGLARY		
LARCENY-THEFT		
\$200 AND OVER	66	\$ 100,156
\$50 TO \$200	15	\$ 1,266
UNDER \$50	35	\$ 92
TOTAL	116	\$ 101,514
6X. NATURE OF LARCENIES UNDER ITEM 6		
POCKET-PICKING		
PURSE-SNATCHING		
SHOPLIFTING		
FROM MOTOR VEHICLE	22	\$ 8,131
MOTOR VEHICLE PARTS & ACCESSORIES		
BICYCLES		
FROM BUILDING(EX C&H)	74	\$ 63,088
FROM COIN-OP MACHINES		
ALL OTHER	20	\$ 30,295
TOTAL LARCENY	116	\$ 101,514
MOTOR VEHICLE THEFT	7	\$ 32,500
STOLEN & RECOVERED LOCALLY	2	\$ 15,000
STOLEN LOCALLY & RECOVERED OTHER		. , , , , , , , , , , , , , , , , , , ,
TOTAL STOLEN OTHER & RECOVERED LOCAL	2	\$ 15,000
STOLEN IN OTHER JURIS & RECOVERED LOCALLY		, , , , , , , , , , , , , , , , , , , ,
TOTAL MOTOR VEHICLE THEFT	7	\$ 32,500
GRAND TOTAL	123	\$ 134,014

PROPERTY BY TYPE AND VALUE

Type of Property	Monetary Value of Property	Stolen in Your Jurisdiction
(1)	STOLEN (2)	RECOVERED (3)
CURRENCY, NOTES, ETC.	\$ 25,195	
JEWELRY & PRECIOUS METALS	\$ 200	
CLOTHING AND FURS	\$ 8,803	
LOCALLY STOLEN MOTOR VEHICLE	\$ 20,500	\$ 18,500
OFFICE EQUIPMENT	\$ 1,350	
TV, RADIOS, CAMERAS, ETC.	\$ 11,629	\$ 1,250
FIREARMS	\$ 2,700	
HOUSEHOLD GOODS	\$ 100	
CONSUMABLE GOODS	\$ 1,000	
LIVESTOCK		
MISCELLANEOUS	\$ 62,537	
GRAND TOTAL	\$ 134,014	\$ 19,750

			18 Years of age and over AGE 25 30 35 40 45 50 55 60 65																					
CLASSIFICATIONS OF		SE								25	GE 30	35	40	45	50	55	60	65				RACE		
OFFENSES MURDER/NONNEG	UCR	X	18	19	20	21	22	23	24	29	34	39	44	49	54	59	64	ον	тот	WHT	BLK	IND	ASN	PAC
MANSLAUGHTER	01A	М																						
		F																						
MANSLAUGHTER BY NEGLIGENCE	01B	М																						
		F																						
RAPE BY FORCE	02	М																						
		F																						
ROBBERY	03	М																						
		F																						
AGGRAVATED ASSAULT	04	М																						
		F																						
BURGLARY	05	М																						
		F																						
LARCENY	06	М		1		1				1							1		4	4	1		1	
		F													1	1			2					
MOTOR VEHICLE THEFT	07	М								1		1	1						3	2		2		
		F					1												1					
OTHER ASSAULTS	08	М					2			1	1			1					5	2		1	2	
		F																						
ARSON	09	М																						
		F																						
FORGERY	10	М																						
		F																						
FRAUD	11	М																		1				
		F													1				1					
EMBEZZLEMENT	12	М																						
		F																						
STOLEN PROPERTY	13	М																						
		F																						
VANDALISM	14	М												1					1	1		1		
		F									1								1					
WEAPONS	15	М			1					1	1	2	1	3	4		1	3	17	16	3	1	1	
		F									2			1		1			4					
PROSTITUTION	16	М																						
		F		L																				
PROSTITUTION	16a	М																						
		F																						

								10	rears	s of ag		over												
CLASSIFICATIONS OF		0.5									GE	۰.	140	45			60	C.F.				RACE		
OFFENSES	UCR	SE X	18	19	20	21	22	23	24	25 29	30 34	35 39	40 44	45 49	50 54	55 59	60 64	65 OV	тот	WHT	BLK	IND	ASN	PAC
ASSISTING OR PROMOTING PROSTITUTION	16b	M																						
		F																						
PURCHASING PROSTITUTION	16c	М																						
		F																						
SEX OFFENSES	17	М						1		1									2			1	1	
		F																						
DRUG/SALE/MAN	180	M F			4	2	1	1	1	1	1	1	1	4					10	11	2	4		
NARCOTICS	180a	М			1	2	1		1	1	1	1	1	1					7 4	5	1	3		
		F				1			1	1	1			1					5					
MARIJUANA	180b	М			1														1	2		1		
		F				1							1						2					
SYNTHETIC NARC	180c	М			1			1	1				1						4	3	1			
		F																						
OTHER/NON-NARC	180d	М			1														1	1				
		F																						
DRUG/POSSESSION	185	М	3	3	4		4	4	2	6	3	4	4	3	2	3	1	2	48	43	4	11	3	
		F	1		1	2		1	1	2			2	2		1			13					
NARCOTICS	185e	М											1		1				2	2				
		F																						
MARIJUANA	185f	М	2	3	4		4	2	1	6	3	2	3	3	1	2	1	1	38	34	2	10	3	
		F	1			2		1	1	1			2	2		1			11					
SYNTHETIC NARC	185g	М						1				1							2	3				
		F								1									1					
OTHER/NON-NARC	185h	М	1					1	1			1				1		1	6	4	2	1		
		F			1														1					
GAMBLING	19	М																						
		F																						
BOOKMAKING	19a	М																						
		F																						
NUMBERS	19b	М																						
		F																						
OTHER GAMBLING	19c	М																						
		F																						
FAMILY/CHILD	20	М										1							1			1		
		F																						

										Α	.GE											RACE		
CLASSIFICATIONS OF OFFENSES	UCR	SE X	18	19	20	21	22	23	24	25 29	30 34	35 39	40 44	45 49	50 54	55 59	60 64	65 OV	тот	WHT	BLK	IND	ASN	PAC
DRIVING INFLUENCE	21	М			1	1	3	1	3	8	4	3	4	4	4	3			39	32	4	13	3	
		F			1		1	2		2	2	1		2		2			13					
LIQUOR LAWS	22	М	2	4	6		1						1						14	13	3	6		
		F	2	4	2														8					
DRUNKENNESS	23	М																						
		F																						
DISORDERLY CONDUCT	24	М								1		1		1					3			2		1
		F																						
VAGRANCY	25	М																						
		F																						
ALL OTHER	26	М	2	6	5	2	11	8	9	14	18	11	10	12	10	3	5	3	129	91	23	42	13	1
		F	1	1	2	3	3	2	1	7	5	1	6	2	3	2	1	1	41					
SUSPICION	27	М																						
		F																						
HUMAN TRAFFICKING/COMMERCI AL SEX ACTS	30	М																						
		F																						
HUMAN TRAFFICKING/INVOLUNTA RY SERVITUDE	31	M																						
		F																						
TOTAL BY SEX		М	7	14	21	4	22	15	15	34	28	24	22	25	20	9	8	8	276	216	40	85	24	2
		F	4	5	6	7	5	5	3	12	11	2	9	8	5	7	1	1	91					
GRAND TOTAL			11	19	27	11	27	20	18	46	39	26	31	33	25	16	9	9	367	216	40	85	24	2

	under	18 Year	rs or age	,										
					AC	3E						RACE		
CLASSIFICATIONS OF OFFENSES	UCR	SEX	Under 10	10-12	13-14	15	16	17	тот	WHT	BLK	IND	ASN	PAC
MURDER/NONNEG MANSLAUGHTER	01A	М												
		F												
MANSLAUGHTER BY NEGLIGENCE	01B	М												
		F												
RAPE BY FORCE	02	М												
		F												
ROBBERY	03	М												
		F												
AGGRAVATED ASSAULT	04	М												
		F												
BURGLARY	05	М												
		F												
LARCENY	06	М						1	1			1		
		F												
MOTOR VEHICLE THEFT	07	M												
	"	F												
OTHER ASSAULTS	08	M												
- THEN NO NOETO		F												
ARSON	09	М												
		F												
FORGERY	10	M												
I SKELKI		F												
FRAUD	11	M												
	'''	F												
EMBEZZLEMENT	12	M												
	'-	F												
STOLEN PROPERTY	13	M												
orozeki koj eki i		F												
VANDALISM	14	М												
VALUE ALIGINI	'-	F												
WEAPONS	15	M												
WEAT ONG	15													
PROCEITITION	10	F												
PROSTITUTION	16	M												
PROSTITUTION	1.5	F												
PROSTITUTION	16a	M												
		F												<u> </u>

	under	18 Year	s of age)										
					AC	3E						RACE		
CLASSIFICATIONS OF OFFENSES	UCR	SEX	Under 10	10-12	13-14	15	16	17	тот	WHT	BLK	IND	ASN	PAC
ASSISTING OR PROMOTING PROSTITUTION	16b	М												
		F												
PURCHASING PROSTITUTION	16c	М												
		F												
SEX OFFENSES	17	М												
		F												
DRUG/SALE/MAN	180	М						1	1	1				
	.55	F						·						
NARCOTICS	180a	M												
IVINOS NOS	1000	F												
MARIJUANA	180b	М						1	1	1				
WALLOCATO	1005	F						'		•				
SYNTHETIC NARC	180c	М												
STATILE IN WARCE	1000	F												
OTHER/NON-NARC	180d	М												
OTTENNONNARC	1800	F												
DRUG/POSSESSION	185	М						4	4	5				
DRUGIFUSSESSION	105	F					4	4		5				
NARCOTICS	185e	М					1		1					
NARCOTICS	1056	F												
MARIJUANA	185f	М						4	4	5				
IVIARIJUAIVA	1651	F					1	4	1	5				
SYNTHETIC NADO	1950						'		•					
SYNTHETIC NARC	185g	M F												
OTHER/NON-NARC	185h													
OTTENNONNARC	10311	F												
GAMBLING	19	М												
GAMBLING	19	F												
DOOMANANO	40-													
BOOKMAKING	19a	M												
NUMBERG	101	F												
NUMBERS	19b	M												
OT ITS O MENUS		F												
OTHER GAMBLING	19c	M												
		F												
FAMILY/CHILD	20	М												
		F												

					AC	βE						RACE		
CLASSIFICATIONS OF OFFENSES	UCR	SEX	Under 10	10-12	13-14	15	16	17	тот	WHT	BLK	IND	ASN	PAC
DRIVING INFLUENCE	21	М												
		F												
LIQUOR LAWS	22	М			1	1	1	1	4	4	1		1	
		F					2		2					
DRUNKENNESS	23	М												
		F												
DISORDERLY CONDUCT	24	М												
		F												
VAGRANCY	25	М												
		F												
ALL OTHER	26	М				1	2	3	6	5	2	1		1
		F					2	1	3					
SUSPICION	27	М												
		F												
CURFEW	28	М												
		F												
RUN-AWAYS	29	М												
		F												
HUMAN TRAFFICKING/COMMERCIAL SEX ACTS	30	М												
		F												
HUMAN TRAFFICKING/INVOLUNTARY SERVITUDE	31	М												
		F												
TOTAL BY SEX		М			1	2	3	10	16	15	3	2	1	1
		F					5	1	6					
GRAND TOTAL					1	2	8	11	22	15	3	2	1	1

RETURN A - MONTHLY RETURN OF OFFENSES KNOWN TO POLICE

(1)	(2)	(3)	(4)	(5)	(6)
Classification of Offense	Offenses Reported	Unfounded Offenses	Actual Offenses	Offenses Cleared	Juveniles Only
CRIMINAL HOMICIDE					
MURDER/NONNEG MANSLAUGHTER	17	3	14	12	
MANSLAUGHTER BY NEGLIGENCE	2		2	3	
TOTAL	19	3	16	15	
FORCIBLE RAPE					
RAPE	369	5	364	72	11
ATTEMPTS TO COMMIT RAPE	44		44	15	2
TOTAL	413	5	408	87	13
ROBBERY					
FIREARM	111		111	38	1
KNIFE/CUTTING INSTRUMENT	47		47	17	1
OTHER DANGEROUS WEAPON	49		49	17	
STRONG-ARM (HANDS, FISTS)	315		315	94	7
TOTAL	522		522	166	9
ASSAULT					
FIREARM	221		221	119	2
KNIFE OR CUTTING INSTRUMENT	305		305	227	25
OTHER DANGEROUS WEAPON	433		433	262	22
HANDS, FIST, FEET, AGGRAVATED	532		532	353	45
OTHER ASSAULTS - SIMPLE	3780		3780	2308	209
TOTAL	5271		5271	3269	303
BURGLARY					
FORCIBLE ENTRY	947	2	945	102	9
UNLAWFUL ENTRY - NO FORCE	301		301	33	3
ATTEMPTED FORCIBLE ENTRY	72		72	5	
TOTAL	1320	2	1318	140	12
LARCENY-THEFT					
THEFT (EX MOTOR VEHICLE)	9892	47	9845	2220	315
TOTAL	9892	47	9845	2220	315
MOTOR VEHICLE THEFT					
AUTOS	692	65	627	133	9
TRUCKS AND BUSES	206	22	184	43	2
OTHER VEHICLES	60	2	58	6	3
TOTAL	958	89	869	182	14
GRAND TOTAL	18395	146	18249	6079	666

PROPERTY STOLEN BY CLASSIFICATION

CLASSIFICATION OF OFFENSES	NUMBER ACTUAL OFFENSES	VALUE OF PROPERTY STOLEN
MURDER/NONNEG MANSLAUGHTER	14	\$ 10
FORCIBLE RAPE	408	\$ 400
ROBBERY		
HIGHWAY (STREET, ALLEYS, ETC.)	296	\$ 155,935
COMMERCIAL HOUSE	94	\$ 34,635
GAS OR SERVICE STATION	9	\$ 1,441
CONVENIENCE STORE	9	\$ 1,180
RESIDENCE	66	\$ 102,988
BANK	4	\$ 881
MISCELLANEOUS	44	\$ 16,388
TOTAL ROBBERY	522	\$ 313,448
BURGLARY		
RESIDENCE (DWELLING)		
NIGHT (6PM-6AM)	237	\$ 250,086
DAY (6AM-6PM)	341	\$ 951,512
UNKNOWN	460	\$ 1,046,109
NON-RESIDENCE (STORE ETC.)		
NIGHT (6PM-6AM)	91	\$ 134,136
DAY (6AM-6PM)	66	\$ 161,421
UNKNOWN	123	\$ 436,875
TOTAL BURGLARY	1318	\$ 2,980,139
LARCENY-THEFT		
\$200 AND OVER	4926	\$ 6,575,250
\$50 TO \$200	1887	\$ 201,029
UNDER \$50	3032	\$ 46,027
TOTAL	9845	\$ 6,822,306
6X. NATURE OF LARCENIES UNDER ITEM 6		
POCKET-PICKING	33	\$ 9,917
PURSE-SNATCHING	4	\$ 612
SHOPLIFTING	2516	\$ 445,233
FROM MOTOR VEHICLE	2783	\$ 2,055,566
MOTOR VEHICLE PARTS & ACCESSORIES	214	\$ 107,378
BICYCLES	365	\$ 271,375
FROM BUILDING(EX C&H)	2406	\$ 2,613,058
FROM COIN-OP MACHINES	9	\$ 1,516
ALL OTHER	1515	\$ 1,317,651
TOTAL LARCENY	9845	\$ 6,822,306
MOTOR VEHICLE THEFT	869	\$ 7,179,029
STOLEN & RECOVERED LOCALLY	548	\$ 3
STOLEN LOCALLY & RECOVERED OTHER	175	+ 0
TOTAL STOLEN OTHER & RECOVERED LOCAL	723	\$3
STOLEN IN OTHER JURIS & RECOVERED LOCALLY	11	Ψ Θ
TOTAL MOTOR VEHICLE THEFT	869	\$ 7,179,029
GRAND TOTAL	12976	
ORAND TOTAL	12370	Ψ 11,233,332

PROPERTY BY TYPE AND VALUE

Type of Property	Monetary Value of Property	Stolen in Your Jurisdiction
(1)	STOLEN (2)	RECOVERED (3)
CURRENCY, NOTES, ETC.	\$ 695,728	\$ 25,747
JEWELRY & PRECIOUS METALS	\$ 1,703,286	\$ 197,536
CLOTHING AND FURS	\$ 661,017	\$ 110,514
LOCALLY STOLEN MOTOR VEHICLE	\$ 7,673,761	\$ 7,010,048
OFFICE EQUIPMENT	\$ 784,709	\$ 60,015
TV, RADIOS, CAMERAS, ETC.	\$ 941,772	\$ 65,177
FIREARMS	\$ 440,569	\$ 74,018
HOUSEHOLD GOODS	\$ 191,474	\$ 12,871
CONSUMABLE GOODS	\$ 168,566	\$ 34,020
LIVESTOCK		
MISCELLANEOUS	\$ 3,917,000	\$ 614,163
GRAND TOTAL	\$ 17,177,882	\$ 8,204,109

LAW ENFORCEMENT OFFICERS KILLED OR ASSAULTED

		Ту	pe of V	/eapon				Туре	of Assig	nment			
	Total		Knife or other	Other	Hands, fists,	Two-	One-o		Detect special		Otl	her	Officer
	assaults by weapon	Firearm	cutting instru- ment	danger -ous weapon	feet, etc.	officer vehicle	Alone	Asst	Alone	Ast	Alone	Asst	assaults cleared
Type of activity	Α	В	С	D	Е	F	G	Н	- 1	J	K	L	М
Responding to disturbance calls (family quarrels, person with firearm, etc.	65		1	7	57		5	60					65
2. Burglaries in progress or pursuing burglary suspects	1				1		1						1
3. Robberies in progress or pursuing robbery suspects													
4. Attempting other arrests	34	2		6	26		7	25		2			34
5. Civil disorder (riot, mass disobedience, etc.)													
6. Handling, transporting, custody of prisoners	76			1	75		10	64		2			76
7. Investigating suspicious persons or circumstances	18	4	2		12		3	15					18
8. Ambush – no warning													
9. Mentally deranged	3				3			3					3
10. Traffic pursuits and stops	32	1	1	25	5		6	22		4			32
11. All other	15			2	13		6	9					15
12. TOTAL (1-11)	244	7	4	41	192		38	198		8			244
13. Number with person injury	14			5	9								
14. Number without personal injury	230	7	4	36	183								

15. Time of assaults	12 AM	2 AM	4 AM	6 AM	8 AM	10 AM	NOON	2 PM	4 PM	6 PM	8 PM	10 PM	UNK
	34	37	19	5	6	12	17	14	18	21	24	37	

								10	i cai.	o or ag	e and	ovei												
CLASSIFICATIONS OF		SE				l	l	l	l	25	GE 30	35	40	45	50	55	60	65				RACE		
OFFENSES MURDER/NONNEG	UCR	X	18	19	20	21	22	23	24	29	34	39	44	49	54	59	64	OV	тот	WHT	BLK	IND	ASN	PAC
MANSLAUGHTER	01A	М	1		1		3		2	1	1			1				1	11	5	4	2	1	
		F												1					1					
MANSLAUGHTER BY NEGLIGENCE	01B	М		1	1					1	1								4	3	1	2		
		F							1	1									2					
RAPE BY FORCE	02	М	1	2	4	2	1	2	5	15	6	6	3	2	3	2		1	55	30	7	16	3	
		F									1								1					
ROBBERY	03	М	9	9	5	10	11	9	3	27	24	9	8	9	5	3			141	73	44	43	20	
		F		1	2		3	1	1	8	9	5	4	2	2	1			39					
AGGRAVATED ASSAULT	04	М	10	15	18	26	29	27	26	99	76	47	50	47	34	24	11	6	545	320	123	217	55	
		F	6	6	5	9	9	7	9	32	27	16	11	14	10	6	2	1	170					
BURGLARY	05	М	5	6	5	7	3	3	2	14	15	8	8	4	6	3			89	67	18	23	2	
		F	1	3		1	3	1	1	1	2	1	1	4	1	1			21					
LARCENY	06	М	47	55	49	54	40	30	25	169	139	93	125	119	68	54	10	3	1080	1042	195	554	100	
		F	66	47	41	41	40	29	41	154	111	53	61	46	39	20	12	10	811					
MOTOR VEHICLE THEFT	07	М	4	3	7	6	7	6	3	14	13	8	7	7	2	1	1		89	57	16	31	10	
		F	1	4	3	1	2	2		4	1	2	3	2					25					
OTHER ASSAULTS	08	М	16	28	33	44	51	50	41	231	189	124	116	110	87	38	20	18	1196	694	270	697	126	
		F	20	21	20	50	37	25	22	111	101	47	45	37	33	16	3	3	591					
ARSON	09	М		1			1			2									4	6	1			
		F								1	1		1						3					
FORGERY	10	М		1			1	1	2	3	2	4	1	1	1				17	20	4	3	1	
		F						2		5		1		2	1				11					
FRAUD	11	М	2			1	2	1	5	4	14	6	10	7	4		1	4	61	67	5	35	1	
		F	2				2	1	1	6	10	3	6	6	6	3	1		47					
EMBEZZLEMENT	12	М	3	5	2	2	1	3	1	4	2	2	2	2	3	1	1		34	30	11	4	17	
		F		3	2	2	4	1		7	5	2			1	1			28					
STOLEN PROPERTY	13	М	1			3	4	1	2	1	2			2				1	17	13	4	4	2	
		F			1			1		1	2		1						6					
VANDALISM	14	М	6	8	24	21	15	16	16	77	49	27	25	16	19	7	3		329	179	70	149	39	
		F	6	6	7	5	10	8	11	12	7	11	7	6	9	3			108					
WEAPONS	15	М	2	3	6	8	4	7	2	10	9	4	2	3	4	2		1	67	46	14	10	2	
		F		1					1	1		1			1				5					
PROSTITUTION	16	М						1	2	5	1		5		5	4	1	2	26	29	2	6	4	
		F			1	L			L	6	5	1	1	1					15					
PROSTITUTION	16a	М						1	1										2	11	1	2	3	
		F			1	<u> </u>			<u> </u>	6	5	1	1	1					15					

								10	Years	s or ag	je and	over												
a					<u> </u>			<u> </u>			GE											RACE		
CLASSIFICATIONS OF OFFENSES	UCR	SE X	18	19	20	21	22	23	24	25 29	30 34	35 39	40 44	45 49	50 54	55 59	60 64	65 OV	тот	WHT	BLK	IND	ASN	PAC
ASSISTING OR PROMOTING PROSTITUTION	16b	M																						
		F																						
PURCHASING PROSTITUTION	16c	M							1	5	1		5		5	4	1	2	24	18	1	4	1	
		F																						
SEX OFFENSES	17	М			4		3	3	3	15	21	9	17	13	23	8	3	4	126	49	6	72	5	
		F	2									1		1	1	1			6					
DRUG/SALE/MAN	180	M F	3	5	1	2	3	3	6 1	25 4	18 6	7	2	8 1	10	2	1	1	104 31	90	23	14	9	
NARCOTICS	180a	М	'	1	1	4	2	3	2	14	9	1	5	5	5	1		1	46	37	17	7	2	
		F				2	3	2		3	4	1	2						17					
MARIJUANA	180b	М	1	3	3	2		2	1	5	2	3		1	1	1			25	22	3	3	1	
		F	1					1		1		1							4					
SYNTHETIC NARC	180c	М						1	2	5	6	3	2	1	4				24	23	1	4	6	
		F			1	2			1		2			1		1	1		9					
OTHER/NON-NARC	180d	М	2	2					1	1	1		1	1					9	8	2			
		F		1															1					
DRUG/POSSESSION	185	М	19	20	26	11	12	13	11	66	37	18	11	6	11	4			265	205	63	73	28	
		F	9	3	5	3	9	7	6	14	12	10	6	4	4	2			94					
NARCOTICS	185e	М	1	2	3	1	5	2	3	17	11	5	6	3	2	3			64	59	22	11	3	
		F					1	1	3	8	4	4	5	2	3				31					
MARIJUANA	185f	М	17	16	17	10	3	8	4	27	16	4	2	3	5	1			133	89	29	36	12	
		F	9	2	4	1	3	4		1	3	3		1		2			33					
SYNTHETIC NARC	185g	М	1	2	4		3	2	3	15	7	6	3		3				49	43	11	11	9	
		F			1	2	3	2	3	4	5	3	1		1				25					
OTHER/NON-NARC	185h				2		1	1	1	7	3	3			1				19	14	1	15	4	
		F		1			2			1				1					5					
GAMBLING	19	М																						
		F																						
BOOKMAKING	19a	М																						
		F																						
NUMBERS	19b	М																						
		F																						
OTHER GAMBLING	19c	М																						
		F	L																					
FAMILY/CHILD	20	М	1		1	1		2	2	13	15	4	8	3	3	3			56	59	13	100	14	
		F	1	1	1	10	1	4	8	40	28	16	8	5	5	1	1		130					

									Tour		GE											RACE		
CLASSIFICATIONS OF OFFENSES	UCR	SE X	18	19	20	21	22	23	24	25 29	30 34	35 39	40 44	45 49	50 54	55 59	60 64	65 OV	тот	WHT	BLK	IND	ASN	PAC
DRIVING INFLUENCE	21	М	10	22	25	50	44	51	46	186	151	94	80	68	64	40	27	15	973	870	118	253	89	
		F	11	10	9	19	21	15	20	67	51	29	35	22	28	10	6	4	357					
LIQUOR LAWS	22	М	45	62	55	3	4	1		1	1	1	3	1		1	1		179	143	27	149	10	
		F	58	43	40	2				3					2		2		150					
DRUNKENNESS	23	М																						
		F																						
DISORDERLY CONDUCT	24	М	3	5	6	15	8	8	9	53	34	25	34	32	17	10	2		261	146	42	180	15	
		F	2	3	2	8	4	4	4	32	12	18	14	8	6	2	2	1	122					
VAGRANCY	25	М	5	20	16	14	18	13	16	87	50	35	25	34	27	21	11	6	398	288	54	177	32	
		F	4	14	6	11	6	2	7	23	19	14	10	12	8	9	1	7	153					
ALL OTHER	26	М	121	197	189	239	204	207	208	950	680	438	483	456	364	243	85	64	5128	3648	986	2070	490	
		F	47	96	91	122	92	89	92	407	335	209	168	132	89	55	21	21	2066					
SUSPICION	27	М																						
		F																						
HUMAN TRAFFICKING/COMMERCI AL SEX ACTS	30	M																						
		F																						
HUMAN TRAFFICKING/INVOLUNTA RY SERVITUDE	31	M																						
		F																						
TOTAL BY SEX		М	314	468	481	519	468	459	440	207 8	155 1	969	103 6	951	765	475	178	129	11281	8208	2123	4890	1079	
		F	237	263	238	288	246	202	226	946	750	443	385	307	246	132	52	47	5008					
										204	205	444	444	405	405									
GRAND TOTAL			551	731	718	807	714	660	664	301 3	229 5	141 1	141 5	125 7	100 6	603	229	174	16248	8179	2121	4884	1075	

	unaer	18 Year	s or age	,										
					AC	3E						RACE		
CLASSIFICATIONS OF OFFENSES	UCR	SEX	Under 10	10-12	13-14	15	16	17	тот	WHT	BLK	IND	ASN	PAC
MURDER/NONNEG MANSLAUGHTER	01A	М												
		F												
MANSLAUGHTER BY NEGLIGENCE	01B	М												
		F												
RAPE BY FORCE	02	М		1	3	3		3	10	4	2	1	3	
		F												
ROBBERY	03	М			4	2		3	9	6	3	2	1	
		F			1		2		3					
AGGRAVATED ASSAULT	04	М		8	17	7	9	10	51	37	15	17	5	
		F		1	7	4	7	4	23					
BURGLARY	05	М			8	4		3	15	11	2	1	1	
		F												
LARCENY	06	М	2	23	59	46	46	45	221	224	80	90	66	
		F	1	12	60	46	49	71	239					
MOTOR VEHICLE THEFT	07	М			3	4	2	1	10	4	1	6	3	
		F			2	1		1	4					
OTHER ASSAULTS	08	М		13	29	13	22	22	99	74	37	51	9	
		F		5	20	11	17	19	72					
ARSON	09	М		1	2	1			4	4		2	1	
		F			2	1			3					
FORGERY	10	М						1	1		2			
		F				1			1					
FRAUD	11	М			1	2	1		4	2	3	1		
		F				1	1		2					
EMBEZZLEMENT	12	М								4	1			
		F				1		4	5					
STOLEN PROPERTY	13	М			1	1	1		3			3		
		F												
VANDALISM	14	М		5	18	4	12	6	45	33	10	16	2	
		F	1	1	7		5	2	16					
WEAPONS	15	М		1	2		6	1	10	6		7		
		F		1	1			1	3					
PROSTITUTION	16	М												
		F												
PROSTITUTION	16a	М												
		F												

	unaer	18 Year	s or age	3										
					AC	3E						RACE		
CLASSIFICATIONS OF OFFENSES	UCR	SEX	Under 10	10-12	13-14	15	16	17	тот	WHT	BLK	IND	ASN	PAC
ASSISTING OR PROMOTING PROSTITUTION	16b	М												
		F												
PURCHASING PROSTITUTION	16c	М												
		F												
SEX OFFENSES	17	М			5	1	1	1	8	4		1	3	
		F												
DRUG/SALE/MAN	180	М			3		4	6	13	13	1		2	
		F			1	2			3					
NARCOTICS	180a	М					3	2	5	4			1	
		F												
MARIJUANA	180b	М			3			3	6	7				
		F			1				1					
SYNTHETIC NARC	180c	М								1			1	
		F				2			2					
OTHER/NON-NARC	180d	М					1	1	2	1	1			
		F												
DRUG/POSSESSION	185	М		8	18	13	23	32	94	84	15	19	4	
		F		3	8	5	4	8	28					
NARCOTICS	185e	М								1				
		F						1	1					
MARIJUANA	185f	М		8	18	13	22	31	92	82	14	19	3	
		F		3	7	5	4	7	26					
SYNTHETIC NARC	185g	М					1	1	2	1	1			
		F												
OTHER/NON-NARC	185h	М											1	
		F			1				1					
GAMBLING	19	М												
		F												
BOOKMAKING	19a	М												
		F												
NUMBERS	19b	М												
		F												
OTHER GAMBLING	19c	М												
		F												
FAMILY/CHILD	20	М												
		F												
	-													

					AC	3E						RACE		
CLASSIFICATIONS OF OFFENSES	UCR	SEX	Under 10	10-12	13-14	15	16	17	тот	WHT	BLK	IND	ASN	PAC
DRIVING INFLUENCE	21	М					2	8	10	16		3	2	
		F					2	9	11					
LIQUOR LAWS	22	М			6	10	21	42	79	63	18	65	4	
		F			3	13	25	30	71					
DRUNKENNESS	23	М												
		F												
DISORDERLY CONDUCT	24	М		1	2	1	3	3	10	2	2	6	6	
		F				1	1	4	6					
VAGRANCY	25	М												
		F												
ALL OTHER	26	М			12	14	26	47	99	66	37	55	11	
		F			8	13	22	27	70					
SUSPICION	27	М												
		F												
CURFEW	28	М												
		F												
RUN-AWAYS	29	М												
		F												
HUMAN TRAFFICKING/COMMERCIAL SEX ACTS	30	М												
		F												
HUMAN TRAFFICKING/INVOLUNTARY SERVITUDE	31	М												
		F												
TOTAL BY SEX		М	2	61	193	126	179	234	795	657	229	346	123	
		F	2	23	120	100	135	180	560					
GRAND TOTAL			4	84	313	226	314	414	1355	657	229	346	123	

MONTHLY RETURN OF ARSON OFFENSES KNOWN TO LAW ENFORCEMENT

1	2	3	4	5	6	7	8
PROPERTY CLASSIFICATION	Offenses Reported or Known to Police (Include Unfounded and attempts)	Unfounded, i.e. False or Baseless Complaints	Number of Actual Offenses (Column 2 Minus Column 3) (Include Attempts)	Total Offenses Cleared by Arrest or Exceptional Means (Include Column 6)	Number of Clearances Involving Only Persons Under 18 Years of Age	Offenses Where Structures Uninhabited, Abandoned, or not Normally in Use	Estimated Value of Property Damage
STRUCTURAL							
A. Single Occupancy Residential: Houses, Townhouses, Duplexes, etc.	8		8	1			\$205,612
B. Other Residential: Apartments, Tenements, Flats, Hotels, Motels, Inns, Dormitories, Boarding Houses, etc.	9		9	3			\$1,800,900
C. Storage: Barns, Garages, Warehouses, etc.	1		1	1	1	1	\$50
D. Industrial/Manufacturing:							
E. Other Commercial: Stores, Restaurants, Offices, etc.	7		7	1		3	\$1,519,600
F. Community/Public: Churches, Jails, Schools, Colleges, Hosptials, etc.	2		2	1	1	1	\$1,301
G. All Other Structure: Out Buildings, Monuments, Buildings Under Constructions, etc.							
TOTAL STRUCTURAL	27		27	7	2	5	\$3,527,463
MOBILE							
H. Motor Vehicles: Automoblies, Trucks, Buses, Motorcycles, etc. UCR Definition	28		28	6	1	27	\$163,829
Other Mobile Property: Trailers, Recreational Vehicles, Airplanes, Boats, etc.	2		2			2	\$5,001
TOTAL MOBILE	30		30	6	1	29	\$168,830
OTHER							
J. TOTAL OTHER Crops, Timber, Fences, Signs, etc.	17	_	17	2	2	16	\$42,094
TOTAL OTHER	17		17	2	2	16	\$42,094
GRAND TOTAL	74		74	15	5	50	\$3,738,387

RETURN A - MONTHLY RETURN OF OFFENSES KNOWN TO POLICE

(1)	(2)	(3)	(4)	(5)	(6)
Classification of Offense	Offenses Reported	Unfounded Offenses	Actual Offenses	Offenses Cleared	Juveniles Only
CRIMINAL HOMICIDE					
MURDER/NONNEG MANSLAUGHTER					
MANSLAUGHTER BY NEGLIGENCE					
TOTAL					
FORCIBLE RAPE					
RAPE	10	1	9	5	
ATTEMPTS TO COMMIT RAPE	1		1		
TOTAL	11	1	10	5	
ROBBERY					
FIREARM		1			
KNIFE/CUTTING INSTRUMENT					
OTHER DANGEROUS WEAPON					
STRONG-ARM (HANDS, FISTS)	2		2	1	
TOTAL	2		2	1	
ASSAULT					
FIREARM	7	1	7	7	
KNIFE OR CUTTING INSTRUMENT	9		9	9	1
OTHER DANGEROUS WEAPON	14		14	13	1
HANDS, FIST, FEET, AGGRAVATED	14		14	10	
OTHER ASSAULTS - SIMPLE	232	5	227	200	6
TOTAL	276	5	271	239	8
BURGLARY					
FORCIBLE ENTRY	21		21	5	2
UNLAWFUL ENTRY - NO FORCE	6	1	5	2	1
ATTEMPTED FORCIBLE ENTRY					
TOTAL	27	1	26	7	3
LARCENY-THEFT					
THEFT (EX MOTOR VEHICLE)	80	2	78	34	
TOTAL	80	2	78	34	
MOTOR VEHICLE THEFT		1			
AUTOS	12	 	12	5	3
TRUCKS AND BUSES	8	+	8	4	2
OTHER VEHICLES	25	+	25	3	
TOTAL	45		45	12	5
GRAND TOTAL	441	9	432	298	16

PROPERTY STOLEN BY CLASSIFICATION

CLASSIFICATION OF OFFENSES	NUMBER ACTUAL OFFENSES	VALUE OF PROPERTY STOLEN
MURDER/NONNEG MANSLAUGHTER		
FORCIBLE RAPE	9	
ROBBERY		
HIGHWAY (STREET, ALLEYS, ETC.)	1	\$ 2,485
COMMERCIAL HOUSE		
GAS OR SERVICE STATION		
CONVENIENCE STORE	1	\$8
RESIDENCE		
BANK		
MISCELLANEOUS		
TOTAL ROBBERY	2	\$ 2,493
BURGLARY		
RESIDENCE (DWELLING)		
NIGHT (6PM-6AM)	11	\$ 8,852
DAY (6AM-6PM)	2	\$ 652
UNKNOWN	1	\$ 200
NON-RESIDENCE (STORE ETC.)		
NIGHT (6PM-6AM)	7	\$ 8,940
DAY (6AM-6PM)	3	\$ 5,359
UNKNOWN	2	\$ 4,328
TOTAL BURGLARY	26	\$ 28,331
LARCENY-THEFT		
\$200 AND OVER	49	\$ 148,107
\$50 TO \$200	13	\$ 1,325
UNDER \$50	16	\$ 297
TOTAL	78	\$ 149,729
6X. NATURE OF LARCENIES UNDER ITEM 6		
POCKET-PICKING	3	\$ 2,384
PURSE-SNATCHING	1	
SHOPLIFTING	8	\$ 210
FROM MOTOR VEHICLE	5	\$ 2,303
MOTOR VEHICLE PARTS & ACCESSORIES	2	\$ 650
BICYCLES	2	\$ 1,100
FROM BUILDING(EX C&H)	4	\$ 1,200
FROM COIN-OP MACHINES		
ALL OTHER	53	\$ 141,882
TOTAL LARCENY	78	\$ 149,729
MOTOR VEHICLE THEFT	45	\$ 274,700
STOLEN & RECOVERED LOCALLY	24	\$ 150,200
STOLEN LOCALLY & RECOVERED OTHER	1	\$ 8,500
TOTAL STOLEN OTHER & RECOVERED LOCAL	25	\$ 158,700
STOLEN IN OTHER JURIS & RECOVERED LOCALLY		
TOTAL MOTOR VEHICLE THEFT	45	\$ 274,700
GRAND TOTAL	160	\$ 455,253

PROPERTY BY TYPE AND VALUE

Type of Property	Monetary Value of Property	Stolen in Your Jurisdiction
(1)	STOLEN (2)	RECOVERED (3)
CURRENCY, NOTES, ETC.	\$ 115,764	\$ 356
JEWELRY & PRECIOUS METALS	\$ 5,257	
CLOTHING AND FURS	\$ 1,590	\$ 100
LOCALLY STOLEN MOTOR VEHICLE	\$ 274,700	\$ 227,300
OFFICE EQUIPMENT	\$ 15,050	\$ 7,500
TV, RADIOS, CAMERAS, ETC.	\$ 12,514	\$ 1,500
FIREARMS	\$ 6,980	\$ 400
HOUSEHOLD GOODS	\$ 555	
CONSUMABLE GOODS	\$ 4,167	\$ 214
LIVESTOCK		
MISCELLANEOUS	\$ 18,686	\$ 2,695
GRAND TOTAL	\$ 455,263	\$ 240,065

LAW ENFORCEMENT OFFICERS KILLED OR ASSAULTED

		Ту	pe of V	/eapon				Туре	of Assig	nment			
	Total		Knife or other	Other	Hands, fists,	Two-	One-o		Detect special	ive or assign.	Otl	her	Officer
	assaults by weapon	Firearm	cutting instru- ment	danger -ous weapon	feet, etc.	officer vehicle	Alone	Asst	Alone	Ast	Alone	Asst	assaults cleared
Type of activity	Α	В	С	D	Е	F	G	Н	- 1	J	K	L	M
Responding to disturbance calls (family quarrels, person with firearm, etc.	8				8	1	4	3					5
2. Burglaries in progress or pursuing burglary suspects													
3. Robberies in progress or pursuing robbery suspects													
4. Attempting other arrests	2				2		1	1					2
5. Civil disorder (riot, mass disobedience, etc.)													
6. Handling, transporting, custody of prisoners	1				1			1					1
7. Investigating suspicious persons or circumstances	2				2			2					2
8. Ambush – no warning													
9. Mentally deranged													
10. Traffic pursuits and stops	2				2			2					1
11. All other	14				14	5	6	3					11
12. TOTAL (1-11)	29				29	6	11	12					22
13. Number with person injury	9				9								
14. Number without personal injury	20				20								

15. Time of assaults	12 AM	2 AM	4 AM	6 AM	8 AM	10 AM	NOON	2 PM	4 PM	6 PM	8 PM	10 PM	UNK
	2	6				3	2	1	2	2	4	7	

								10	reals	s of ag		over												
CLASSIFICATIONS OF		SE			l		l	l		25	GE 30	35	40	45	50	55	60	65				RACE		
OFFENSES	UCR	X	18	19	20	21	22	23	24	29	34	39	44	49	54	59	64	OV	тот	WHT	BLK	IND	ASN	PAC
MURDER/NONNEG MANSLAUGHTER	01A	М																						
		F																						
MANSLAUGHTER BY NEGLIGENCE	01B	М																						
		F																						
RAPE BY FORCE	02	М																						
		F																						
ROBBERY	03	М						1											1			1		
		F																						
AGGRAVATED ASSAULT	04	М				1	1		2	8	3	1	4		5				25	1	1	28		
		F				1				1		1				2			5					
BURGLARY	05	М				1				1	1		1						4			6		
		F								2									2					
LARCENY	06	М			1				1	3		2			3				10			17		
		F					1	1	1	1	1				1	1			7					
MOTOR VEHICLE THEFT	07	М				1	2					1	1						5			6		
		F											1						1					
OTHER ASSAULTS	08	М	3	4	2	3	3	2	7	20	16	7	5	3	4	4			83	8	1	116	3	
		F	1	5	2	3	3	2	2	9	6	5	2	3	1	1	1		46					
ARSON	09	М																						
		F																						
FORGERY	10	М																						
		F																						
FRAUD	11	М																						
		F																						
EMBEZZLEMENT	12	М																						
		F																						
STOLEN PROPERTY	13	М																						
		F																						
VANDALISM	14	М	1	2	1	2	3	1	1	1	1	2	1	2	1	1			20			23		
		F						1	1		1								3					
WEAPONS	15	М	1					1		1	1				1				5			5		
		F																						
PROSTITUTION	16	М																						
		F																						
PROSTITUTION	16a	М																						
		F																						

								18	Years	s of ag	e and	over												
											GE											RACE		
CLASSIFICATIONS OF OFFENSES	UCR	SE X	18	19	20	21	22	23	24	25 29	30 34	35 39	40 44	45 49	50 54	55 59	60 64	65 OV	тот	WHT	BLK	IND	ASN	PAC
ASSISTING OR PROMOTING PROSTITUTION	16b	М																						
		F																						
PURCHASING PROSTITUTION	16c	М																						
		F																						
SEX OFFENSES	17	М												1					1			1		
		F																						
DRUG/SALE/MAN	180	М																						
		F																						
NARCOTICS	180a	М																						
		F																						
MARIJUANA	180b	М																						
		F																						
SYNTHETIC NARC	180c	М																						
		F																						
OTHER/NON-NARC	180d	М																						
		F																						
DRUG/POSSESSION	185	М		1			1				2								4	1		2		
		F																						
NARCOTICS	185e			1															1					
		F																						
MARIJUANA	185f	M					1				1								2			2		
SYNTHETIC NARC		F																						
STATILITIC NARC	185g	M F																						
OTHER/NON-NARC	405h										4								4	4				
	185h	M F									1								1	1				
GAMBLING	19	М																						
		F																						
BOOKMAKING	19a	М																						
		F																						
NUMBERS	19b	М																						
		F																						
OTHER GAMBLING	19c	М																						
		F																						
FAMILY/CHILD	20	М																						
		F																						

										A	GE											RACE		
CLASSIFICATIONS OF OFFENSES	UCR	SE X	18	19	20	21	22	23	24	25 29	30 34	35 39	40 44	45 49	50 54	55 59	60 64	65 OV	тот	WHT	BLK	IND	ASN	PAC
DRIVING INFLUENCE	21	М		1		1	2	3	1	5	9	5	2	5	4	2	1		41	7		46		
		F		1			2	1	1	3	2	1		1	1				13					
LIQUOR LAWS	22	М	1	7	5				1	1									15			28		
		F	4	3	6														13					
DRUNKENNESS	23	М																						
		F																						
DISORDERLY CONDUCT	24	М	2	1	1		3	1	3	14	10	4	2	8	6	4	2		61	1		95		
		F	1		1	4	2	1		5	5	6	2	2	1		5		35					
VAGRANCY	25	М																						
		F																						
ALL OTHER	26	М	12	6	4	4	4	3	6	24	22	7	11	6	18	8		1	136	5	1	175		
		F	1	2	3	3	2	2	2	5	5	8	4	8	2		1		48					
SUSPICION	27	М																						
		F																						
HUMAN TRAFFICKING/COMMERCI AL SEX ACTS	30	M																						
		F																						
HUMAN TRAFFICKING/INVOLUNTA RY SERVITUDE	31	M																						
		F																						
TOTAL BY SEX		М	20	22	14	13	19	12	22	78	65	29	27	25	42	19	3	1	411	23	3	549	3	
		F	7	11	12	11	10	8	7	26	20	21	9	14	6	4	7		173					
GRAND TOTAL			27	33	26	24	29	20	29	104	85	50	36	39	48	23	10	1	584	23	3	549	3	

	unaer	18 Year	rs of age	,										
					AC	3E						RACE		
CLASSIFICATIONS OF OFFENSES	UCR	SEX	Under 10	10-12	13-14	15	16	17	тот	WHT	BLK	IND	ASN	PAC
MURDER/NONNEG MANSLAUGHTER	01A	М												
		F												
MANSLAUGHTER BY NEGLIGENCE	01B	М												
		F												
RAPE BY FORCE	02	М												
		F												
ROBBERY	03	М												
		F												
AGGRAVATED ASSAULT	04	М		1				1	2			2		
		F												
BURGLARY	05	M												
		F												
LARCENY	06	M												
		F												
MOTOR VEHICLE THEFT	07	M			2			1	3	1		2		
IMOTOR VEHICLE THE T	"	F						•	J	•				
OTHER ASSAULTS	08	M					1	1	2			5		
OTHER AGGAGETS		F			1		1	1	3			3		
ARSON	09	М			· ·		'	'	3					
ANSON	09	F												
FORGERY	10	M												
PONGENT	10	F												
EDALID	11													
FRAUD	11	M F												
EMBEZZLEMENT	12	M												
LIMBLZZELIMENT	12	F												
STOLEN PROPERTY	13													
STOLEN PROPERTY	13	M F												
VANDALICM	14													
VANDALISM	14	M												
WE A PONIO	 	F												
WEAPONS	15	M												
		F												
PROSTITUTION	16	M _												
	+	F												
PROSTITUTION	16a	M												
		F												<u> </u>

	under	18 Year	s or age)										
			AGE					RACE						
CLASSIFICATIONS OF OFFENSES	UCR	SEX	Under 10	10-12	13-14	15	16	17	тот	WHT	BLK	IND	ASN	PAC
ASSISTING OR PROMOTING PROSTITUTION	16b	М												
		F												
PURCHASING PROSTITUTION	16c	М												
		F												
SEX OFFENSES	17	М												
		F												
DRUG/SALE/MAN	180	М												
		F												
NARCOTICS	180a	М												
		F												
MARIJUANA	180b	М												
		F												
SYNTHETIC NARC	180c	М												
		F												
OTHER/NON-NARC	180d	М												
		F												
DRUG/POSSESSION	185	М			1				1			2		
		F			1				1					
NARCOTICS	185e	М												
		F												
MARIJUANA	185f	М												
		F												
SYNTHETIC NARC	185g	М												
		F												
OTHER/NON-NARC	185h	М			1				1			2		
		F			1				1					
GAMBLING	19	М												
		F												
BOOKMAKING	19a	М												
		F												
NUMBERS	19b	М												
		F												
OTHER GAMBLING	19c	М												
		F												
FAMILY/CHILD	20	М												
		F												
		<u>. </u>	L		ı									

			AGE					RACE						
CLASSIFICATIONS OF OFFENSES	UCR	SEX	Under 10	10-12	13-14	15	16	17	тот	WHT	BLK	IND	ASN	PAC
DRIVING INFLUENCE	21	М												
		F												
LIQUOR LAWS	22	М												
		F												
DRUNKENNESS	23	М												
		F												
DISORDERLY CONDUCT	24	М												
		F												
VAGRANCY	25	М												
		F												
ALL OTHER	26	М				1	1		2			3		
		F						1	1					
SUSPICION	27	М												
		F												
CURFEW	28	М												
		F												
RUN-AWAYS	29	М												
		F												
HUMAN TRAFFICKING/COMMERCIAL SEX ACTS	30	М												
		F												
HUMAN TRAFFICKING/INVOLUNTARY SERVITUDE	31	M												
		F												
		D.4		4	2	1			10	4		14		
TOTAL BY SEX		M F		1	2		2	3	10 5	1		14		
		_					-	2	0					
GRAND TOTAL				1	5	1	3	5	15	1		14		
GRAND TOTAL			<u> </u>		υ		<u> </u>	_ 3	15		<u> </u>	14	<u> </u>	<u> </u>

MONTHLY RETURN OF ARSON OFFENSES KNOWN TO LAW ENFORCEMENT

1	2	3	4	5	6	7	8
PROPERTY CLASSIFICATION	Offenses Reported or Known to Police (Include Unfounded and attempts)	Unfounded, i.e. False or Baseless Complaints	Number of Actual Offenses (Column 2 Minus Column 3) (Include Attempts)	Total Offenses Cleared by Arrest or Exceptional Means (Include Column 6)	Number of Clearances Involving Only Persons Under 18 Years of Age	Offenses Where Structures Uninhabited, Abandoned, or not Normally in Use	Estimated Value of Property Damage
STRUCTURAL							
A. Single Occupancy Residential: Houses, Townhouses, Duplexes, etc.	1		1				\$40,000
B. Other Residential: Apartments, Tenements, Flats, Hotels, Motels, Inns, Dormitories, Boarding Houses, etc.	2		2	1		1	\$10,000
C. Storage: Barns, Garages, Warehouses, etc.							
D. Industrial/Manufacturing:							
E. Other Commercial: Stores, Restaurants, Offices, etc.							
F. Community/Public: Churches, Jails, Schools, Colleges, Hosptials, etc.	2		2				
G. All Other Structure: Out Buildings, Monuments, Buildings Under Constructions, etc.	2		2			1	\$2,370
TOTAL STRUCTURAL	7		7	1		2	\$52,370
MOBILE							
H. Motor Vehicles: Automoblies, Trucks, Buses, Motorcycles, etc. UCR Definition	17		17	9	1		\$29,320
I. Other Mobile Property: Trailers, Recreational Vehicles, Airplanes, Boats, etc.	1		1				
TOTAL MOBILE	18		18	9	1		\$29,320
OTHER							
J. TOTAL OTHER Crops, Timber, Fences, Signs, etc.	1		1			_	_
TOTAL OTHER	1		1				
GRAND TOTAL	26		26	10	1	2	\$81,690

RETURN A - MONTHLY RETURN OF OFFENSES KNOWN TO POLICE

(1)	(2)	(3)	(4)	(5)	(6)
Classification of Offense	Offenses Reported	Unfounded Offenses	Actual Offenses	Offenses Cleared	Juveniles Only
CRIMINAL HOMICIDE					
MURDER/NONNEG MANSLAUGHTER	1		1	1	
MANSLAUGHTER BY NEGLIGENCE					
TOTAL	1		1	1	
FORCIBLE RAPE					
RAPE					
ATTEMPTS TO COMMIT RAPE					
TOTAL					
ROBBERY					
FIREARM					1
KNIFE/CUTTING INSTRUMENT					
OTHER DANGEROUS WEAPON					
STRONG-ARM (HANDS, FISTS)					
TOTAL					
ASSAULT					
FIREARM					
KNIFE OR CUTTING INSTRUMENT					
OTHER DANGEROUS WEAPON					
HANDS, FIST, FEET, AGGRAVATED					
OTHER ASSAULTS - SIMPLE	41	3	38	28	
TOTAL	41	3	38	28	
BURGLARY					
FORCIBLE ENTRY					
UNLAWFUL ENTRY - NO FORCE					
ATTEMPTED FORCIBLE ENTRY					
TOTAL					
LARCENY-THEFT					
THEFT (EX MOTOR VEHICLE)	10	8	2	1	
TOTAL	10	8	2	1	
MOTOR VEHICLE THEFT					
AUTOS	7	1	6	1	
TRUCKS AND BUSES					
OTHER VEHICLES		1			
TOTAL	7	1	6	1	
GRAND TOTAL	59	12	47	31	

PROPERTY STOLEN BY CLASSIFICATION

CLASSIFICATION OF OFFENSES	NUMBER ACTUAL OFFENSES	VALUE OF PROPERTY STOLEN
MURDER/NONNEG MANSLAUGHTER	1	
FORCIBLE RAPE		
ROBBERY		
HIGHWAY (STREET, ALLEYS, ETC.)		
COMMERCIAL HOUSE		
GAS OR SERVICE STATION		
CONVENIENCE STORE		
RESIDENCE		
BANK		
MISCELLANEOUS		
TOTAL ROBBERY		
BURGLARY		
RESIDENCE (DWELLING)		
NIGHT (6PM-6AM)		
DAY (6AM-6PM)		
UNKNOWN		
NON-RESIDENCE (STORE ETC.)		
NIGHT (6PM-6AM)		
DAY (6AM-6PM)		
UNKNOWN		
TOTAL BURGLARY		
LARCENY-THEFT		
\$200 AND OVER	1	\$ 298
\$50 TO \$200	2	\$ 110
UNDER \$50	1	\$ 40
TOTAL	4	\$ 448
6X. NATURE OF LARCENIES UNDER ITEM 6		
POCKET-PICKING		
PURSE-SNATCHING		
SHOPLIFTING		
FROM MOTOR VEHICLE		
MOTOR VEHICLE PARTS & ACCESSORIES		
BICYCLES		
FROM BUILDING(EX C&H)		
FROM COIN-OP MACHINES		
ALL OTHER	4	\$ 448
TOTAL LARCENY	4	\$ 448
MOTOR VEHICLE THEFT	7	\$ 52,000
STOLEN & RECOVERED LOCALLY	6	\$ 35,000
STOLEN LOCALLY & RECOVERED OTHER		
TOTAL STOLEN OTHER & RECOVERED LOCAL	6	\$ 35,000
STOLEN IN OTHER JURIS & RECOVERED LOCALLY		
TOTAL MOTOR VEHICLE THEFT	7	\$ 52,000
GRAND TOTAL	12	\$ 52,448

PROPERTY BY TYPE AND VALUE

Type of Property	Monetary Value of Property	Stolen in Your Jurisdiction
(1)	STOLEN (2)	RECOVERED (3)
CURRENCY, NOTES, ETC.	\$ 298	
JEWELRY & PRECIOUS METALS		
CLOTHING AND FURS	\$ 40	\$ 40
LOCALLY STOLEN MOTOR VEHICLE	\$ 37,000	\$ 33,000
OFFICE EQUIPMENT		
TV, RADIOS, CAMERAS, ETC.		\$ 1,100
FIREARMS	\$ 50	
HOUSEHOLD GOODS		
CONSUMABLE GOODS		\$ 40
LIVESTOCK		
MISCELLANEOUS	\$ 60	\$ 4,000
GRAND TOTAL	\$ 37,448	\$ 38,180

18 Years of age and over																								
										_	GE											RACE		
CLASSIFICATIONS OF OFFENSES	UCR	SE X	18	19	20	21	22	23	24	25 29	30 34	35 39	40 44	45 49	50 54	55 59	60 64	65 OV	тот	WHT	BLK	IND	ASN	PAC
MURDER/NONNEG MANSLAUGHTER	01A	М																						
		F																						
MANSLAUGHTER BY NEGLIGENCE	01B	М																						
		F																						
RAPE BY FORCE	02	М																						
		F																						
ROBBERY	03	М																						
		F																						
AGGRAVATED ASSAULT	04	М																						
		F																						
BURGLARY	05	М																						
		F																						
LARCENY	06	М																						
		F																						
MOTOR VEHICLE THEFT	07	М				1													1	1				
		F																						
OTHER ASSAULTS	08	М			1		1	1	2	7	2	9	3						26	17		12		
		F						1			1	1							3					
ARSON	09	М																						
		F																						
FORGERY	10	М																						
		F																						
FRAUD	11	М																						
		F																						
EMBEZZLEMENT	12	М																						
		F																						
STOLEN PROPERTY	13	М																						
		F																						
VANDALISM	14	М					1				1	1							3	2	1			
		F																						
WEAPONS	15	М																						
		F																						
PROSTITUTION	16	М																						
		F																						
PROSTITUTION	16a	М																						
		F																						

18 Years of age and over																								
											GE											RACE		
CLASSIFICATIONS OF OFFENSES	UCR	SE X	18	19	20	21	22	23	24	25 29	30 34	35 39	40 44	45 49	50 54	55 59	60 64	65 OV	тот	WHT	BLK	IND	ASN	PAC
ASSISTING OR PROMOTING PROSTITUTION	16b	М																						
		F																						
PURCHASING PROSTITUTION	16c	М																						
		F																						
SEX OFFENSES	17	М									1								1			1		
		F																						
DRUG/SALE/MAN	180	М						1		2	3		1						7	4		3		
		F																						
NARCOTICS	180a	М						1		2	3		1						7	4		3		
		F																						
MARIJUANA	180b	М																						
		F																						
SYNTHETIC NARC	180c	М																						
		F																						
OTHER/NON-NARC	180d	М																						
		F																						
DRUG/POSSESSION	185	М																						
		F																						
NARCOTICS	185e	М																						
		F																						
MARIJUANA	185f	М																						
		F																						
SYNTHETIC NARC	185g	М																						
		F																						
OTHER/NON-NARC	185h	М																						
		F																						
GAMBLING	19	М																						
		F																						
BOOKMAKING	19a	М																						
		F																						
NUMBERS	19b	М																						
		F																						
OTHER GAMBLING	19c	М																						
		F																						
FAMILY/CHILD	20	М																						
		F							1															

				AGE															RACE					
CLASSIFICATIONS OF OFFENSES	UCR	SE X	18	19	20	21	22	23	24	25 29	30 34	35 39	40 44	45 49	50 54	55 59	60 64	65 OV	тот	WHT	BLK	IND	ASN	PAC
DRIVING INFLUENCE	21	М				2	1			1	1	2	1	2			1		11	6		7		
		F											1	1					2					
LIQUOR LAWS	22	М	2	2	1					1									6	5	1	1		
		F		1															1					
DRUNKENNESS	23	М																						
		F																						
DISORDERLY CONDUCT	24	М			1					1	1	1		1					5	3		2		
		F																						
VAGRANCY	25	М																						
		F																						
ALL OTHER	26	М		3	1	2				1		1		1		1			10	7	1	2		
		F																						
SUSPICION	27	М																						
		F																						
HUMAN TRAFFICKING/COMMERCI AL SEX ACTS	30	M																						
		F																						
HUMAN TRAFFICKING/INVOLUNTA RY SERVITUDE	31	M																						
		F																						
TOTAL BY SEX		М	2	5	4	5	3	2	2	13	9	14	5	4		1	1		70	45	3	28		
		F		1				1			1	1	1	1					6					
GRAND TOTAL			2	6	4	5	3	3	2	13	10	15	6	5		1	1		76	45	3	28		

	under 18 Years of age													
					AC	3E						RACE		
CLASSIFICATIONS OF OFFENSES	UCR	SEX	Under 10	10-12	13-14	15	16	17	тот	WHT	BLK	IND	ASN	PAC
MURDER/NONNEG MANSLAUGHTER	01A	М												
		F												
MANSLAUGHTER BY NEGLIGENCE	01B	М												
		F												
RAPE BY FORCE	02	М												
		F												
ROBBERY	03	М												
		F												
AGGRAVATED ASSAULT	04	М												
		F												
BURGLARY	05	M												
		F												
LARCENY	06	М												
		F												
MOTOR VEHICLE THEFT	07	M												
	"	F												
OTHER ASSAULTS	08	M												
o metrossise is		F												
ARSON	09	M												
		F												
FORGERY	10	M												
		F												
FRAUD	11	M												
		F												
EMBEZZLEMENT	12	M												
		F												
STOLEN PROPERTY	13	M												
		F												
VANDALISM	14	М												
	'	F												
WEAPONS	15	M												
WEN SHO		F												
PROSTITUTION	16	M												
TROSTITOTION	10	F												
PROCEITITION	40:													
PROSTITUTION	16a	M												
		F												L

	unaer	18 Year	s or age)										
		AGE										RACE		
CLASSIFICATIONS OF OFFENSES	UCR	SEX	Under 10	10-12	13-14	15	16	17	тот	WHT	BLK	IND	ASN	PAC
ASSISTING OR PROMOTING PROSTITUTION	16b	М												
		F												
PURCHASING PROSTITUTION	16c	М												
		F												
SEX OFFENSES	17	М												
		F												
DRUG/SALE/MAN	180	М												
		F												
NARCOTICS	180a	M												
IVINGENIGE	1000	F												
MARIJUANA	180b	М												
WALIGOARA	1000	F												
SYNTHETIC NARC	180c	М												
STATILLIC NANC	1000	F												
OTHER/NON-NARC	180d	М												
OTHER/NON-NARC	1800	F												
DRILO/ROSSESSION	405													
DRUG/POSSESSION	185	M												
MDOGTICO	1.05	F												
NARCOTICS	185e	M												
		F												
MARIJUANA	185f	M												
		F												
SYNTHETIC NARC	185g													
		F												
OTHER/NON-NARC	185h													
		F												
GAMBLING	19	М												
		F												
BOOKMAKING	19a	М												
		F												
NUMBERS	19b	М												
		F												
OTHER GAMBLING	19c	М												
		F												
FAMILY/CHILD	20	М												
		F												

	under				AC	3E						RACE		
CLASSIFICATIONS OF OFFENSES	UCR	SEX	Under 10	10-12	13-14	15	16	17	тот	WHT	BLK	IND	ASN	PAC
DRIVING INFLUENCE	21	М												
		F												
LIQUOR LAWS	22	М						1	1			1		
		F												
DRUNKENNESS	23	М												
		F												
DISORDERLY CONDUCT	24	М												
		F												
VAGRANCY	25	М												
		F												
ALL OTHER	26	М												
		F												
SUSPICION	27	М												
		F												
CURFEW	28	М												
		F												
RUN-AWAYS	29	М												
		F												
HUMAN TRAFFICKING/COMMERCIAL SEX ACTS	30	М												
		F												
HUMAN TRAFFICKING/INVOLUNTARY SERVITUDE	31	M												
		F												
TOTAL BY SEV		N4						4	4			4		
TOTAL BY SEX		M F						1	1			1		
		 												
GRAND TOTAL								1	1			1		
GRAND IOTAL	!	<u> </u>	<u> </u>	ļ			!				<u> </u>			<u> </u>

RETURN A - MONTHLY RETURN OF OFFENSES KNOWN TO POLICE

(1)	(2)	(3)	(4)	(5)	(6)
Classification of Offense	Offenses Reported	Unfounded Offenses	Actual Offenses	Offenses Cleared	Juveniles Only
CRIMINAL HOMICIDE					
MURDER/NONNEG MANSLAUGHTER					
MANSLAUGHTER BY NEGLIGENCE					
TOTAL					
FORCIBLE RAPE					
RAPE					
ATTEMPTS TO COMMIT RAPE					
TOTAL					
ROBBERY					
FIREARM					
KNIFE/CUTTING INSTRUMENT					
OTHER DANGEROUS WEAPON					
STRONG-ARM (HANDS, FISTS)					
TOTAL					
ASSAULT					
FIREARM	2		2	2	
KNIFE OR CUTTING INSTRUMENT	2		2	1	
OTHER DANGEROUS WEAPON	3		3	3	
HANDS, FIST, FEET, AGGRAVATED	2		2		
OTHER ASSAULTS - SIMPLE	2		2	2	
TOTAL	11		11	8	
BURGLARY					
FORCIBLE ENTRY					
UNLAWFUL ENTRY - NO FORCE					
ATTEMPTED FORCIBLE ENTRY					
TOTAL					
LARCENY-THEFT					
THEFT (EX MOTOR VEHICLE)	33		33	1	
TOTAL	33		33	1	
MOTOR VEHICLE THEFT					
AUTOS					
TRUCKS AND BUSES	2		2		
OTHER VEHICLES					
TOTAL	2		2		
GRAND TOTAL	46		46	9	

PROPERTY STOLEN BY CLASSIFICATION

CLASSIFICATION OF OFFENSES	NUMBER ACTUAL OFFENSES	VALUE OF PROPERTY STOLEN
MURDER/NONNEG MANSLAUGHTER		
FORCIBLE RAPE		
ROBBERY		
HIGHWAY (STREET, ALLEYS, ETC.)		
COMMERCIAL HOUSE		
GAS OR SERVICE STATION		
CONVENIENCE STORE		
RESIDENCE		
BANK		
MISCELLANEOUS		
TOTAL ROBBERY		
BURGLARY		
RESIDENCE (DWELLING)		
NIGHT (6PM-6AM)		
DAY (6AM-6PM)		
UNKNOWN		
NON-RESIDENCE (STORE ETC.)		
NIGHT (6PM-6AM)		
DAY (6AM-6PM)		
UNKNOWN		
TOTAL BURGLARY		
LARCENY-THEFT		
\$200 AND OVER	25	\$ 50,610
\$50 TO \$200	5	\$ 469
UNDER \$50	3	\$ 102
TOTAL	33	\$ 51,181
6X. NATURE OF LARCENIES UNDER ITEM 6		
POCKET-PICKING		
PURSE-SNATCHING		
SHOPLIFTING		
FROM MOTOR VEHICLE	4	\$ 874
MOTOR VEHICLE PARTS & ACCESSORIES	1	\$ 1,600
BICYCLES	2	\$ 3,200
FROM BUILDING(EX C&H)	11	\$ 6,662
FROM COIN-OP MACHINES		
ALL OTHER	15	\$ 38,845
TOTAL LARCENY	33	\$ 51,181
MOTOR VEHICLE THEFT	2	\$ 3,500
STOLEN & RECOVERED LOCALLY	2	\$ 3,500
STOLEN LOCALLY & RECOVERED OTHER		. ,===
TOTAL STOLEN OTHER & RECOVERED LOCAL	2	\$ 3,500
STOLEN IN OTHER JURIS & RECOVERED LOCALLY		. ,===
TOTAL MOTOR VEHICLE THEFT	2	\$ 3,500
GRAND TOTAL	35	

PROPERTY BY TYPE AND VALUE

Type of Property	Monetary Value of Property	Stolen in Your Jurisdiction
(1)	STOLEN (2)	RECOVERED (3)
CURRENCY, NOTES, ETC.	\$ 23,639	
JEWELRY & PRECIOUS METALS		
CLOTHING AND FURS	\$ 834	
LOCALLY STOLEN MOTOR VEHICLE	\$ 3,500	\$ 3,500
OFFICE EQUIPMENT	\$ 1,950	\$ 1,500
TV, RADIOS, CAMERAS, ETC.	\$ 1,500	\$ 500
FIREARMS		
HOUSEHOLD GOODS		
CONSUMABLE GOODS		
LIVESTOCK		
MISCELLANEOUS	\$ 23,258	\$ 5,368
GRAND TOTAL	\$ 54,681	\$ 10,868

								18	Years	s of ag	ge and	over												
											GE											RACE		
CLASSIFICATIONS OF OFFENSES	UCR	SE X	18	19	20	21	22	23	24	25 29	30 34	35 39	40 44	45 49	50 54	55 59	60 64	65 OV	тот	WHT	BLK	IND	ASN	PAC
MURDER/NONNEG MANSLAUGHTER	01A	М																						
		F																						
MANSLAUGHTER BY NEGLIGENCE	01B	М																						
		F																						
RAPE BY FORCE	02	М																						
		F																						
ROBBERY	03	М																						
		F																						
AGGRAVATED ASSAULT	04	М								2		1	1		1				5	4		2		
		F								1									1					
BURGLARY	05	М																						
		F																						
LARCENY	06	М																				1		
		F								1									1					
MOTOR VEHICLE THEFT	07	М																						
		F																						
OTHER ASSAULTS	08	М								1					1				2	2				
		F																						
ARSON	09	М																						
		F																						
FORGERY	10	М																						
		F																						
FRAUD	11	М																						
		F																						
EMBEZZLEMENT	12	М																						
		F																						
STOLEN PROPERTY	13	М																						
		F																						
VANDALISM	14	М																						
		F																						
WEAPONS	15	М																						
		F																						
PROSTITUTION	16	М																						
		F																						
PROSTITUTION	16a	М																						
		F																						

								10	Teals	s of ag		ovei												
CLASSIFICATIONS OF		SE								25	GE 30	35	40	45	50	55	60	65				RACE		
OFFENSES	UCR	X	18	19	20	21	22	23	24	25 29	34	35 39	44	45 49	54	59	64	OV	тот	WHT	BLK	IND	ASN	PAC
ASSISTING OR PROMOTING PROSTITUTION	16b	М																						
		F																						
PURCHASING PROSTITUTION	16c	М																						
		F																						
SEX OFFENSES	17	М																						
		F																						
DRUG/SALE/MAN	180	М									1								1	2				
		F									1								1					
NARCOTICS	180a	М																						
		F																						
MARIJUANA	180b	М																		1				
		F									1								1					
SYNTHETIC NARC	180c	М																						
		F																						
OTHER/NON-NARC	180d	М									1								1	1				
		F																						
DRUG/POSSESSION	185	М						2	1	3									6	3		2		1
		F																						
NARCOTICS	185e	М							1										1	1				
		F																						
MARIJUANA	185f	М						2		3									5	2		2		1
		F																						
SYNTHETIC NARC	185g	М																						
		F																						
OTHER/NON-NARC	185h																							
		F																						
GAMBLING	19	М																						
		F																						
BOOKMAKING	19a	М																						
	100	F																						
NUMBERS	19b	М																						
	190	F																						
OTHER GAMBLING	10-																							
	19c	М																						
FAMILY/CHILD		F																						
, aviic 1/01 IICD	20	M																						
		F																						

										A	GE											RACE		
CLASSIFICATIONS OF OFFENSES	UCR	SE X	18	19	20	21	22	23	24	25 29	30 34	35 39	40 44	45 49	50 54	55 59	60 64	65 OV	тот	WHT	BLK	IND	ASN	PAC
DRIVING INFLUENCE	21	М						2		2	1				2		1		8	12		1		
		F				1						1	1	1		1			5					
LIQUOR LAWS	22	М	1	3	4					1									9	12				
		F	1		2														3					
DRUNKENNESS	23	М																						
		F																						
DISORDERLY CONDUCT	24	М																						
		F																						
VAGRANCY	25	М																						
		F																						
ALL OTHER	26	М					1	1	1	2	5	3			2				15	13		3		
		F										1							1					
SUSPICION	27	М																						
		F																						
HUMAN TRAFFICKING/COMMERCI AL SEX ACTS	30	M																						
		F																						
HUMAN TRAFFICKING/INVOLUNTA RY SERVITUDE	31	М																						
		F																						
TOTAL BY SEX		М	1	3	4		1	5	2	11	7	4	1		6		1		46	48		9		1
		F	1		2	1				2	1	2	1	1		1			12					
GRAND TOTAL			2	3	6	1	1	5	2	13	8	6	2	1	6	1	1		58	48		9		1

	unaer	18 Yea	rs or age	=										
					AC	3E						RACE		
CLASSIFICATIONS OF OFFENSES	UCR	SEX	Under 10	10-12	13-14	15	16	17	тот	WHT	BLK	IND	ASN	PAC
MURDER/NONNEG MANSLAUGHTER	01A	М												
		F												
MANSLAUGHTER BY NEGLIGENCE	01B	М												
		F												
RAPE BY FORCE	02	М												
		F												
ROBBERY	03	М												
		F												
AGGRAVATED ASSAULT	04	М												
		F												
BURGLARY	05	M												
		F												
LARCENY	06	М												
		F												
MOTOR VEHICLE THEFT	07	M												
	"	F												
OTHER ASSAULTS	08	M												
o metrossise is		F												
ARSON	09	M												
		F												
FORGERY	10	M												
		F												
FRAUD	11	M												
		F												
EMBEZZLEMENT	12	M												
		F												
STOLEN PROPERTY	13	M												
		F												
VANDALISM	14	М												
	'	F												
WEAPONS	15	M												
WEN SHO		F												
PROSTITUTION	16	M												
TROSTITOTION	10	F												
PROCEITITION	40:													
PROSTITUTION	16a	M												
		F												L

	unaer	18 Year	s or age)										
					AC	3E						RACE		
CLASSIFICATIONS OF OFFENSES	UCR	SEX	Under 10	10-12	13-14	15	16	17	тот	WHT	BLK	IND	ASN	PAC
ASSISTING OR PROMOTING PROSTITUTION	16b	М												
		F												
PURCHASING PROSTITUTION	16c	М												
		F												
SEX OFFENSES	17	М												
		F												
DRUG/SALE/MAN	180	М												
		F												
NARCOTICS	180a	M												
IVINGENIGE	1000	F												
MARIJUANA	180b	М												
WALIGOARA	1000	F												
SYNTHETIC NARC	180c	М												
STATILLIC NANC	1000	F												
OTHER/NON-NARC	180d	М												
OTHER/NON-NARC	1800	F												
DRILO/ROSSESSION	405													
DRUG/POSSESSION	185	M												
MDOGTICO	1.05	F												
NARCOTICS	185e	M												
		F												
MARIJUANA	185f	M												
		F												
SYNTHETIC NARC	185g													
		F												
OTHER/NON-NARC	185h													
		F												
GAMBLING	19	М												
		F												
BOOKMAKING	19a	М												
		F												
NUMBERS	19b	М												
		F												
OTHER GAMBLING	19c	М												
		F												
FAMILY/CHILD	20	М												
		F												

		10 100	s or age		AC	3E						RACE		
CLASSIFICATIONS OF OFFENSES	UCR	SEX	Under 10	10-12	13-14	15	16	17	тот	WHT	BLK	IND	ASN	PAC
DRIVING INFLUENCE	21	М											7.0.1.	
		F												
LIQUOR LAWS	22	М								1				
		F				1			1					
DRUNKENNESS	23	М												
		F												
DISORDERLY CONDUCT	24	М												
		F												
VAGRANCY	25	М												
		F												
ALL OTHER	26	М												
		F												
SUSPICION	27	М												
		F												
CURFEW	28	М												
		F												
RUN-AWAYS	29	М												
		F												
HUMAN TRAFFICKING/COMMERCIAL SEX ACTS	30	М												
		F												
HUMAN TRAFFICKING/INVOLUNTARY SERVITUDE	31	М												
		F												
TOTAL DV OFY														
TOTAL BY SEX		M F				4			4	1				
	+	-				1			1					
GRAND TOTAL						1			1	1				
OTATIO TOTAL			<u> </u>				<u> </u>	<u> </u>				<u> </u>		<u> </u>

RETURN A - MONTHLY RETURN OF OFFENSES KNOWN TO POLICE

(1)	(2)	(3)	(4)	(5)	(6)
Classification of Offense	Offenses Reported	Unfounded Offenses	Actual Offenses	Offenses Cleared	Juveniles Only
CRIMINAL HOMICIDE					
MURDER/NONNEG MANSLAUGHTER					
MANSLAUGHTER BY NEGLIGENCE					
TOTAL					
FORCIBLE RAPE					
RAPE					
ATTEMPTS TO COMMIT RAPE					
TOTAL					
ROBBERY					
FIREARM					
KNIFE/CUTTING INSTRUMENT					
OTHER DANGEROUS WEAPON					
STRONG-ARM (HANDS, FISTS)					
TOTAL					
ASSAULT					
FIREARM					
KNIFE OR CUTTING INSTRUMENT	1		1		
OTHER DANGEROUS WEAPON	2		2	2	
HANDS, FIST, FEET, AGGRAVATED	24		24	22	
OTHER ASSAULTS - SIMPLE	23		23	22	
TOTAL	50		50	46	
BURGLARY					
FORCIBLE ENTRY	3		3	2	
UNLAWFUL ENTRY - NO FORCE	1		1		
ATTEMPTED FORCIBLE ENTRY	·		•		
TOTAL	4		4	2	
LARCENY-THEFT			7		
	21		21	9	
THEFT (EX MOTOR VEHICLE)					
MOTOR VEHICLE THEFT	21		21	9	
AUTOS	1		1	1	
TRUCKS AND BUSES					
OTHER VEHICLES					
TOTAL	1		1	1	
GRAND TOTAL	76		76	58	

PROPERTY STOLEN BY CLASSIFICATION

CLASSIFICATION OF OFFENSES	NUMBER ACTUAL OFFENSES	VALUE OF PROPERTY STOLEN
MURDER/NONNEG MANSLAUGHTER		
FORCIBLE RAPE		
ROBBERY		
HIGHWAY (STREET, ALLEYS, ETC.)		
COMMERCIAL HOUSE		
GAS OR SERVICE STATION		
CONVENIENCE STORE		
RESIDENCE		
BANK		
MISCELLANEOUS		
TOTAL ROBBERY		
BURGLARY		
RESIDENCE (DWELLING)		
NIGHT (6PM-6AM)	1	\$ 3,000
DAY (6AM-6PM)	2	
UNKNOWN		
NON-RESIDENCE (STORE ETC.)		
NIGHT (6PM-6AM)		
DAY (6AM-6PM)	1	\$ 618
UNKNOWN		
TOTAL BURGLARY	4	\$ 3,618
LARCENY-THEFT		· ·
\$200 AND OVER	9	\$ 6,450
\$50 TO \$200		
UNDER \$50	12	\$ 68
TOTAL	21	\$ 6,518
6X. NATURE OF LARCENIES UNDER ITEM 6		
POCKET-PICKING	3	\$ 45
PURSE-SNATCHING	1	\$ 1,000
SHOPLIFTING		
FROM MOTOR VEHICLE		
MOTOR VEHICLE PARTS & ACCESSORIES	2	\$ 450
BICYCLES		
FROM BUILDING(EX C&H)	9	\$ 3,515
FROM COIN-OP MACHINES		
ALL OTHER	6	\$ 1,508
TOTAL LARCENY	21	\$ 6,518
MOTOR VEHICLE THEFT		
STOLEN & RECOVERED LOCALLY		
STOLEN LOCALLY & RECOVERED OTHER		
TOTAL STOLEN OTHER & RECOVERED LOCAL		
STOLEN IN OTHER JURIS & RECOVERED LOCALLY		
TOTAL MOTOR VEHICLE THEFT		
GRAND TOTAL	25	\$ 10,136

PROPERTY BY TYPE AND VALUE

Type of Property	Monetary Value of Property	Stolen in Your Jurisdiction
(1)	STOLEN (2)	RECOVERED (3)
CURRENCY, NOTES, ETC.	\$ 1,215	
JEWELRY & PRECIOUS METALS	\$ 3,649	
CLOTHING AND FURS	\$ 508	\$ 71
LOCALLY STOLEN MOTOR VEHICLE		
OFFICE EQUIPMENT		
TV, RADIOS, CAMERAS, ETC.	\$ 2,250	
FIREARMS		
HOUSEHOLD GOODS		
CONSUMABLE GOODS	\$ 287	
LIVESTOCK		
MISCELLANEOUS	\$ 2,227	\$ 232
GRAND TOTAL	\$ 10,136	\$ 303

LAW ENFORCEMENT OFFICERS KILLED OR ASSAULTED

		Ту	/pe of V	Veapon				Type o	of Assig	ınment			
	Total		Knife or other	Other	Hands, fists,	Two-	One-o		Detect special	tive or assign.	Otl	her	Officer
	assaults by weapon	Firearm	cutting instru- ment	danger -ous weapon	feet, etc.	officer vehicle	Alone	Asst	Alone	Ast	Alone	Asst	assaults cleared
Type of activity	А	В	С	D	Е	F	G	Н	- 1	J	K	L	M
Responding to disturbance calls (family quarrels, person with firearm, etc.	1				1			1					1
2. Burglaries in progress or pursuing burglary suspects													
3. Robberies in progress or pursuing robbery suspects													
4. Attempting other arrests													
5. Civil disorder (riot, mass disobedience, etc.)													
6. Handling, transporting, custody of prisoners													
7. Investigating suspicious persons or circumstances													
8. Ambush – no warning													
9. Mentally deranged													
10. Traffic pursuits and stops													
11. All other	1				1							1	1
12. TOTAL (1-11)	2				2			1				1	2
13. Number with person injury	1				1								
14. Number without personal injury	1				1								
		•											

15. Time of assaults	12 AM	2 AM	4 AM	6 AM	8 AM	10 AM	NOON	2 PM	4 PM	6 PM	8 PM	10 PM	UNK
									2				

MANSLAUGHTER BY OIS M O O O O O O O O O O O O O O O O O O									18	Years	s of ag	e and	over											
MANDERMANNES MAY BACK IN 18 19 20 21 127 23 24 29 34 39 34 39 54 69 64 07 107 WHT BUK IND ANN PACE MANDERMANNES																					ı	RACE		
MANSALAGHTER O'A M	OFFENSES	UCR	SE X	18	19	20	21	22	23	24	25 29	30 34	35 39		45 49	50 54	55 59		тот	WHT	BLK	IND	ASN	PAC
MANSALAGHER BY NEGLIGENCE 018 M F 019 M F 019 M F 010 M M M M M M M M M M M M M	MURDER/NONNEG MANSLAUGHTER	01A	М																					
REGLIGENCE OF F			F																					
ROBERY ROBERTY R	MANSLAUGHTER BY NEGLIGENCE	01B	М																					
ROBBERY 03 M F 04 M 05 F 06 F 07 M 08 M 09 M			F																					
ROBBERY O3 M F O4 F O4 M O5 M F O5 M M F O5 M M F O5 M M M M M M M M M M M M M M M M M M	RAPE BY FORCE	02	М																					
AGGRAVATED ASSAULT OF FORCERY OF FORCERY			F																					
AGGRAVATED ASSAULT O4 M F F O4 M F F O5 M F F O6 M F F O7 M F F F F F F F F F F F F F F F F F F F	ROBBERY	03	М																					
BURGLARY 05 M F 06 M F 07 M MOTOR VEHICLE THEFT 07 M F 08 M F 09 M F 09 M F 00			F																					
BURGLARY 05	AGGRAVATED ASSAULT	04	М				1				4	2		2	1				10	9		8		
F			F					1			1	2	1	2					7					
LARGENY 66 M F F F F F F F F F F F F F F F F	BURGLARY	05	М																					
MOTOR VEHICLE THEFT			F																					
MOTOR VEHICLE THEFT O7 M F F O1 O1 F F O2 M F F O3 M O4 F O3 M O4 D1 D3 D4 D4 D5 D6 D7 D7 D7 D7 D7 D7 D7 D7 D7	LARCENY	06	М								1				1				2			2		
OTHER ASSAULTS 08			F																					
OTHER ASSAULTS 08	MOTOR VEHICLE THEFT	07	М																					
FORGERY 10 M			F																					
ARSON 09 M	OTHER ASSAULTS	08									3		1		2				6	3		4		
FORGERY 10 M F			F					1											1					
FORGERY 10 M	ARSON	09																						
FRAUD 11	FORGERY		F																					
FRAUD 11	FORGERY	10																						
F	FRAUD	11																						
EMBEZZLEMENT 12 M Image: square s		''																						
F	EMBEZZLEMENT	40																						
STOLEN PROPERTY 13		12																						
F	STOLEN PROPERTY	13																						
VANDALISM 14 M Image: Month of the content of the co																								
F	VANDALISM	14																						
PROOSTITUTION AND COMMERCIALIZED VICE																								
PROOSTITUTION AND COMMERCIALIZED VICE 16 M Image: Minimum of the comment of the co	WEAPONS	15																1	1	1				
COMMERCIALIZED VICE 16 M F Image: Comparison of the comparison of			F																					
PROSTITUTION 16a M 16a M	PROOSTITUTION AND COMMERCIALIZED VICE	16	М																					
PROSTITUTION 16a M 16a M																								
F I I I I I I I I I I I I I I I I I I I	PROSTITUTION	16a																						
			F																					

		18 Years of age and over AGE 25 30 35 40 45 50 55 60																						
											GE											RACE		
CLASSIFICATIONS OF OFFENSES	UCR	SE X	18	19	20	21	22	23	24	25 29	30 34	35 39	40 44	45 49	50 54	55 59	60 64	65 OV	тот	WHT	BLK	IND	ASN	PAC
ASSISTING OR PROMOTING PROSTITUTION	16b	М																						
		F																						
PURCHASING PROSTITUTION	16c	М																						
		F																						
SEX OFFENSES	17	М																						
		F																						
DRUG/SALE/MAN	180	М								1									1	2		1		
		F									1			1					2					
NARCOTICS	180a	М																		1		1		
		F									1			1					2					
MARIJUANA	180b	М																						
		F																						
SYNTHETIC NARC	180c	М								1									1	1				
		F																						
OTHER/NON-NARC	180d	М																						
		F																						
DRUG/POSSESSION	185	М											1						1	1		1		
		F												1					1					
NARCOTICS	185e	М																						
		F																						
MARIJUANA	185f	М											1						1	1		1		
		F												1					1					
SYNTHETIC NARC	185g	М																						
		F																						
OTHER/NON-NARC	185h	М																						
		F																						
GAMBLING	19	М																						
		F																						
BOOKMAKING	19a	М																						
		F																						
NUMBERS	19b	М																						
		F																						
OTHER GAMBLING	19c	М																						
		F																						
FAMILY/CHILD	20	М																		1				
		F								1									1					

										A	GE											RACE		
CLASSIFICATIONS OF OFFENSES	UCR	SE X	18	19	20	21	22	23	24	25 29	30 34	35 39	40 44	45 49	50 54	55 59	60 64	65 OV	тот	WHT	BLK	IND	ASN	PAC
DRIVING INFLUENCE	21	М								1	1	2	1	3		1	1	1	11	11		1		
		F								1									1					
LIQUOR LAWS	22	М												1					1	1				
		F																						
DRUNKENNESS	23	М																						
		F																						
DISORDERLY CONDUCT	24	М			1	1													2	2				
		F																						
VAGRANCY	25	М																						
		F																						
ALL OTHER	26	М			1	3	2			2	1	5		4					18	17		15		
		F					3			4	1		2	4					14					
SUSPICION	27	М																						
		F																						
HUMAN TRAFFICKING/COMMERCI AL SEX ACTS	30	M																						
		F																						
HUMAN TRAFFICKING/INVOLUNTA RY SERVITUDE	31	М																						
		F																						
TOTAL BY SEX		М			2	5	2			12	4	8	4	12		1	2	1	53	48		32		
		F					5			7	4	1	4	6					27					
GRAND TOTAL					2	5	7			19	8	9	8	18		1	2	1	80	48		32		

MONTHLY RETURN OF ARSON OFFENSES KNOWN TO LAW ENFORCEMENT

1	2	3	4	5	6	7	8
PROPERTY CLASSIFICATION	Offenses Reported or Known to Police (Include Unfounded and attempts)	Unfounded, i.e. False or Baseless Complaints	Number of Actual Offenses (Column 2 Minus Column 3) (Include Attempts)	Total Offenses Cleared by Arrest or Exceptional Means (Include Column 6)	Number of Clearances Involving Only Persons Under 18 Years of Age	Offenses Where Structures Uninhabited, Abandoned, or not Normally in Use	Estimated Value of Property Damage
STRUCTURAL							
A. Single Occupancy Residential: Houses, Townhouses, Duplexes, etc.	1		1				
B. Other Residential: Apartments, Tenements, Flats, Hotels, Motels, Inns, Dormitories, Boarding Houses, etc.							
C. Storage: Barns, Garages, Warehouses, etc.							
D. Industrial/Manufacturing:							
E. Other Commercial: Stores, Restaurants, Offices, etc.							
F. Community/Public: Churches, Jails, Schools, Colleges, Hosptials, etc.							
G. All Other Structure: Out Buildings, Monuments, Buildings Under Constructions, etc.							
TOTAL STRUCTURAL	1		1				
MOBILE							
H. Motor Vehicles: Automoblies, Trucks, Buses, Motorcycles, etc. UCR Definition							
I. Other Mobile Property: Trailers, Recreational Vehicles, Airplanes, Boats, etc.							
TOTAL MOBILE							
OTHER							
J. TOTAL OTHER Crops, Timber, Fences, Signs, etc.							
TOTAL OTHER							
GRAND TOTAL	1		1				

RETURN A - MONTHLY RETURN OF OFFENSES KNOWN TO POLICE

(1)	(2)	(3)	(4)	(5)	(6)
Classification of Offense	Offenses Reported	Unfounded Offenses	Actual Offenses	Offenses Cleared	Juveniles Only
CRIMINAL HOMICIDE					
MURDER/NONNEG MANSLAUGHTER					
MANSLAUGHTER BY NEGLIGENCE					
TOTAL					
FORCIBLE RAPE					
RAPE	15		15	14	
ATTEMPTS TO COMMIT RAPE	1		1	1	
TOTAL	16		16	15	
ROBBERY					
FIREARM					
KNIFE/CUTTING INSTRUMENT					
OTHER DANGEROUS WEAPON					
STRONG-ARM (HANDS, FISTS)	1		1	1	
TOTAL	1		1	1	
ASSAULT					
FIREARM	1		1	1	
KNIFE OR CUTTING INSTRUMENT	3	1	2	2	
OTHER DANGEROUS WEAPON	4		4	4	
HANDS, FIST, FEET, AGGRAVATED	23		23	23	1
OTHER ASSAULTS - SIMPLE	70	3	67	65	5
TOTAL	101	4	97	95	6
BURGLARY					
FORCIBLE ENTRY					
UNLAWFUL ENTRY - NO FORCE	2		2	1	
ATTEMPTED FORCIBLE ENTRY					
TOTAL	2		2	1	
LARCENY-THEFT					
THEFT (EX MOTOR VEHICLE)	32	4	28	18	1
TOTAL	32	4	28	18	1
MOTOR VEHICLE THEFT			-	-	
AUTOS	12		12	8	
TRUCKS AND BUSES				-	
OTHER VEHICLES					
TOTAL	12		12	8	
GRAND TOTAL	164	8	156	138	7

PROPERTY STOLEN BY CLASSIFICATION

CLASSIFICATION OF OFFENSES	NUMBER ACTUAL OFFENSES	VALUE OF PROPERTY STOLEN
MURDER/NONNEG MANSLAUGHTER		
FORCIBLE RAPE	16	
ROBBERY		
HIGHWAY (STREET, ALLEYS, ETC.)	1	\$ 515
COMMERCIAL HOUSE		
GAS OR SERVICE STATION		
CONVENIENCE STORE		
RESIDENCE		
BANK		
MISCELLANEOUS		
TOTAL ROBBERY	1	\$ 515
BURGLARY		
RESIDENCE (DWELLING)		
NIGHT (6PM-6AM)	1	\$ 3,500
DAY (6AM-6PM)	1	\$ 100
UNKNOWN		
NON-RESIDENCE (STORE ETC.)		
NIGHT (6PM-6AM)		
DAY (6AM-6PM)		
UNKNOWN		
TOTAL BURGLARY	2	\$ 3,600
LARCENY-THEFT		
\$200 AND OVER	17	\$ 11,435
\$50 TO \$200	4	\$ 496
UNDER \$50	7	\$ 78
TOTAL	28	\$ 12,009
6X. NATURE OF LARCENIES UNDER ITEM 6		
POCKET-PICKING		
PURSE-SNATCHING	1	\$ 50
SHOPLIFTING	3	\$ 24
FROM MOTOR VEHICLE	1	\$ 150
MOTOR VEHICLE PARTS & ACCESSORIES		
BICYCLES		
FROM BUILDING(EX C&H)		
FROM COIN-OP MACHINES		
ALL OTHER	23	\$ 11,785
TOTAL LARCENY	28	\$ 12,009
MOTOR VEHICLE THEFT	12	\$ 84,000
STOLEN & RECOVERED LOCALLY	4	
STOLEN LOCALLY & RECOVERED OTHER		
TOTAL STOLEN OTHER & RECOVERED LOCAL	4	
STOLEN IN OTHER JURIS & RECOVERED LOCALLY		
TOTAL MOTOR VEHICLE THEFT	12	\$ 84,000
GRAND TOTAL	59	\$ 100,124

PROPERTY BY TYPE AND VALUE

Type of Property	Monetary Value of Property	Stolen in Your Jurisdiction
(1)	STOLEN (2)	RECOVERED (3)
CURRENCY, NOTES, ETC.	\$ 1,687	\$ 1,500
JEWELRY & PRECIOUS METALS		
CLOTHING AND FURS		
LOCALLY STOLEN MOTOR VEHICLE	\$ 53,502	\$ 59,500
OFFICE EQUIPMENT	\$ 4,102	\$ 1,000
TV, RADIOS, CAMERAS, ETC.		
FIREARMS	\$ 3,500	
HOUSEHOLD GOODS	\$ 616	\$ 10
CONSUMABLE GOODS	\$3	\$ 10
LIVESTOCK		
MISCELLANEOUS	\$ 15,101	\$ 1,729
GRAND TOTAL	\$ 78,511	\$ 63,749

LAW ENFORCEMENT OFFICERS KILLED OR ASSAULTED

				Туре	of Assig	nment							
	Total		Knife or other	Other	Hands, fists,	Two-	One-c		Detect special	tive or assign.	Ot	her	Officer
	assaults by weapon	Firearm	cutting instru- ment	danger -ous weapon	feet, etc.	officer vehicle	Alone	Asst	Alone	Ast	Alone	Asst	assaults cleared
Type of activity	А	В	С	D	Е	F	G	Н	- 1	J	K	L	М
Responding to disturbance calls (family quarrels, person with firearm, etc.	5				5		4				1		4
2. Burglaries in progress or pursuing burglary suspects													
3. Robberies in progress or pursuing robbery suspects													
4. Attempting other arrests													
5. Civil disorder (riot, mass disobedience, etc.)													
6. Handling, transporting, custody of prisoners													
7. Investigating suspicious persons or circumstances	3				3	2	1						3
8. Ambush – no warning													
9. Mentally deranged													
10. Traffic pursuits and stops													
11. All other													
12. TOTAL (1-11)	8				8	2	5				1		7
13. Number with person injury	2				2								
14. Number without personal injury	6				6	1							

15. Time of assaults	12 AM	2 AM	4 AM	6 AM	8 AM	10 AM	NOON	2 PM	4 PM	6 PM	8 PM	10 PM	UNK
	1	1	2	1	1			1	1				

								18	Years	s of ag	e and	over												
											GE											RACE		
CLASSIFICATIONS OF OFFENSES	UCR	SE X	18	19	20	21	22	23	24	25 29	30 34	35 39	40 44	45 49	50 54	55 59	60 64	65 OV	тот	WHT	BLK	IND	ASN	PAC
MURDER/NONNEG MANSLAUGHTER	01A	М																						
		F																						
MANSLAUGHTER BY NEGLIGENCE	01B	М																						
		F																						
RAPE BY FORCE	02	М	1			3		1		2			2	2		1			12	6		6		
		F																						
ROBBERY	03	М		1	1														2			2		
		F																						
AGGRAVATED ASSAULT	04	М	1		1	1	2	1	1	5	3	2	2	1	1	1	2	1	25	8		22		
		F								3	1		1						5					
BURGLARY	05	М	1		1		1		1									1	5			5		
		F																						
LARCENY	06	М	1											1		2		1	5	6		3		
		F	1							2	1								4					
MOTOR VEHICLE THEFT	07	М														1			1	1				
		F																						
OTHER ASSAULTS	08	М	1		5	1		2		9	2	2	4	3	1	3			33	11		39		
		F	1		1	1	1		3	2	3	1	2	1	1				17					
ARSON	09	М																						
		F																						
FORGERY	10	М												1					1	1				
		F																						
FRAUD	11	М	1																1	1		1		
		F								1									1					
EMBEZZLEMENT	12	М																						
		F																						
STOLEN PROPERTY	13	М																						
		F																						
VANDALISM	14	M						1	1	2									4			7		
		F				1						1	1						3					
WEAPONS	15	М												1					1	1				
DDOOCTITUTION AND		F																						
PROOSTITUTION AND COMMERCIALIZED VICE	16	М																						
		F																						
PROSTITUTION	16a	М																						
		F																						

			18 Years of age and over AGE																					
CLASSIFICATIONS OF		<u> </u>								_	_	0.5	46	45	L 50		cc	0.5				RACE		
CLASSIFICATIONS OF OFFENSES	UCR	SE X	18	19	20	21	22	23	24	25 29	30 34	35 39	40 44	45 49	50 54	55 59	60 64	65 OV	тот	WHT	BLK	IND	ASN	PAC
ASSISTING OR PROMOTING PROSTITUTION	16b	M																						
		F																						
PURCHASING PROSTITUTION	16c	М																						
		F																						
SEX OFFENSES	17	М																						
		F																						
DRUG/SALE/MAN	180	М																						
		F																						
NARCOTICS	180a	М																						
		F																						
MARIJUANA	180b	М																						
		F																						
SYNTHETIC NARC	180c	М																						
		F																						
OTHER/NON-NARC	180d	М																						
		F																						
DRUG/POSSESSION	185	М	1								2	2		1		1			7			8		
		F									1								1					
NARCOTICS	185e	М																						
		F																						
MARIJUANA	185f	М																						
		F																						
SYNTHETIC NARC	185g	М																						
		F																						
OTHER/NON-NARC	185h	М	1								2	2		1		1			7			8		
		F									1								1					
GAMBLING	19	М																						
		F																						
BOOKMAKING	19a	М																						
		F																						
NUMBERS	19b	М																						
		F																						
OTHER GAMBLING	19c	М																						
		F																						
FAMILY/CHILD	20	М										1			1				2	1		1		
		F																						
	1		<u> </u>			I			l	I			I	l		I								

										Α	GE											RACE		
CLASSIFICATIONS OF OFFENSES	UCR	SE X	18	19	20	21	22	23	24	25 29	30 34	35 39	40 44	45 49	50 54	55 59	60 64	65 OV	тот	WHT	BLK	IND	ASN	PAC
DRIVING INFLUENCE	21	М			1	1	1			3	3	1	1		4	2	1		18	11		14	1	
		F								3	1	2		1	1				8					
LIQUOR LAWS	22	М							1			1			1	2			5			7		
		F				1				1									2					
DRUNKENNESS	23	М		7	5														12	6		17		
		F	7	2	2														11					
DISORDERLY CONDUCT	24	М																						
		F																						
VAGRANCY	25	М																						
		F																						
ALL OTHER	26	М	3	1		2	1	5	5	10	3	10	4	5	2	3		4	58	27	1	58		
		F	2		1	1	4	1	1	9	2	4			2			1	28					
SUSPICION	27	М																						
		F																						
HUMAN TRAFFICKING/COMMERCI AL SEX ACTS	30	М																						
		F																						
HUMAN TRAFFICKING/INVOLUNTA RY SERVITUDE	31	М																						
		F																						
TOTAL BY SEX		М	10	9	14	8	5	10	9	31	13	19	13	15	10	16	3	7	192	80	1	190	1	
		F	11	2	4	4	5	1	4	21	9	8	4	2	4			1	80					
GRAND TOTAL			21	11	18	12	10	11	13	52	22	27	17	17	14	16	3	8	272	80	1	190	1	

	under	18 Year	s of age											
					AC	3E						RACE		
CLASSIFICATIONS OF OFFENSES	UCR	SEX	Under 10	10-12	13-14	15	16	17	тот	WHT	BLK	IND	ASN	PAC
MURDER/NONNEG MANSLAUGHTER	01A	М												
		F												
MANSLAUGHTER BY NEGLIGENCE	01B	М												
		F												
RAPE BY FORCE	02	М												
		F												
ROBBERY	03	М												
		F												
AGGRAVATED ASSAULT	04	М								1				
		F						1	1					
BURGLARY	05	М										1		
		F			1				1					
LARCENY	06	М				2	1		3			3		
		F												
MOTOR VEHICLE THEFT	07	М												
		F												
OTHER ASSAULTS	08	М		1					1			4		
		F			3				3					
ARSON	09	М												
		F												
FORGERY	10	М										1		
		F			1				1					
FRAUD	11	М												
		F												
EMBEZZLEMENT	12	М												
		F												
STOLEN PROPERTY	13	М												
		F												
VANDALISM	14	М												
		F												
WEAPONS	15	М												
		F												
PROSTITUTION	16	М												
		F												
PROSTITUTION	16a	М												
		F												
		<u> </u>												<u> </u>

	unaer	18 Year	rs of age	3											
			AGE							RACE					
CLASSIFICATIONS OF OFFENSES	UCR	SEX	Under 10	10-12	13-14	15	16	17	тот	WHT	BLK	IND	ASN	PAC	
ASSISTING OR PROMOTING PROSTITUTION	16b	М													
		F													
PURCHASING PROSTITUTION	16c	М													
		F													
SEX OFFENSES	17	М										1			
		F				1			1						
DRUG/SALE/MAN	180	М													
		F													
NARCOTICS	180a	М													
		F													
MARIJUANA	180b	М													
		F													
SYNTHETIC NARC	180c	М													
		F													
OTHER/NON-NARC	180d	М													
		F													
DRUG/POSSESSION	185	М		1					1			1			
		F													
NARCOTICS	185e	М													
		F													
MARIJUANA	185f	М													
		F													
SYNTHETIC NARC	185g	М													
		F													
OTHER/NON-NARC	185h	М		1					1			1			
		F													
GAMBLING	19	М													
		F													
BOOKMAKING	19a	М													
		F													
NUMBERS	19b	М													
		F													
OTHER GAMBLING	19c	М													
		F													
FAMILY/CHILD	20	М													
		F													
		<u>. </u>		.	ı										

		10 104	ars or age											
			Under AGE							RACE				
CLASSIFICATIONS OF OFFENSES	UCR	SEX	10	10-12	13-14	15	16	17	тот	WHT	BLK	IND	ASN	PAC
DRIVING INFLUENCE	21	М												
		F												
LIQUOR LAWS	22	М												
		F												
DRUNKENNESS	23	М					1	1	2	1		7		
		F			1		3	2	6					
DISORDERLY CONDUCT	24	М												
		F												
VAGRANCY	25	М												
		F												
ALL OTHER	26	М				2		2	4	1		3		
		F												
SUSPICION	27	М												
		F												
CURFEW	28	М												
		F												
RUN-AWAYS	29	М												
		F												
HUMAN TRAFFICKING/COMMERCIAL SEX ACTS	30	М												
		F												
HUMAN TRAFFICKING/INVOLUNTARY SERVITUDE	31	M												
	"	F												
		 												
TOTAL DV 05V				0					14			04		
TOTAL BY SEX		М		2	0	4	2	3	11	3		21		
		F			6	1	3	3	13					
							<u> </u>							
GRAND TOTAL				2	6	5	5	6	24	3	<u> </u>	21		<u> </u>

RETURN A - MONTHLY RETURN OF OFFENSES KNOWN TO POLICE

(1)	(2)	(3)	(4)	(5)	(6)
Classification of Offense	Offenses Reported	Unfounded Offenses	Actual Offenses	Offenses Cleared	Juveniles Only
CRIMINAL HOMICIDE	•				
MURDER/NONNEG MANSLAUGHTER					
MANSLAUGHTER BY NEGLIGENCE					
TOTAL					
FORCIBLE RAPE					
RAPE					
ATTEMPTS TO COMMIT RAPE					
TOTAL					
ROBBERY					
FIREARM		1			1
KNIFE/CUTTING INSTRUMENT					
OTHER DANGEROUS WEAPON		1			
STRONG-ARM (HANDS, FISTS)					
TOTAL					
ASSAULT					
FIREARM	1	1	1		1
KNIFE OR CUTTING INSTRUMENT					
OTHER DANGEROUS WEAPON					
HANDS, FIST, FEET, AGGRAVATED					
OTHER ASSAULTS - SIMPLE	2		2	1	
TOTAL	3		3	1	
BURGLARY					
FORCIBLE ENTRY					
UNLAWFUL ENTRY - NO FORCE					
ATTEMPTED FORCIBLE ENTRY					
TOTAL					
LARCENY-THEFT					
THEFT (EX MOTOR VEHICLE)	8	2	6		
TOTAL	8	2	6		
MOTOR VEHICLE THEFT					
AUTOS	4	2	2		
TRUCKS AND BUSES					
OTHER VEHICLES	1	1			
TOTAL	5	3	2		
GRAND TOTAL	16	5	11	1	

PROPERTY STOLEN BY CLASSIFICATION

MURDER/NONNEG MANSLAUGHTER FORCIBLE RAPE ROBBERY HIGHWAY (STREET, ALLEYS, ETC.) COMMERCIAL HOUSE		
ROBBERY HIGHWAY (STREET, ALLEYS, ETC.)		
HIGHWAY (STREET, ALLEYS, ETC.)		
		1
COMMENSIAL HOUSE		
GAS OR SERVICE STATION		
CONVENIENCE STORE		
RESIDENCE		
BANK		
MISCELLANEOUS		
TOTAL ROBBERY		
BURGLARY		
RESIDENCE (DWELLING)		
NIGHT (6PM-6AM)		
DAY (6AM-6PM)		
UNKNOWN		
NON-RESIDENCE (STORE ETC.)		
NIGHT (6PM-6AM)		
DAY (6AM-6PM)		
UNKNOWN		
TOTAL BURGLARY		
LARCENY-THEFT		
\$200 AND OVER	5	\$ 6,046
\$50 TO \$200		
UNDER \$50	1	\$ 25
TOTAL	6	\$ 6,071
6X. NATURE OF LARCENIES UNDER ITEM 6		
POCKET-PICKING		
PURSE-SNATCHING		
SHOPLIFTING		
FROM MOTOR VEHICLE	1	\$ 1,104
MOTOR VEHICLE PARTS & ACCESSORIES	1	\$ 340
BICYCLES		· · · · · · · · · · · · · · · · · · ·
FROM BUILDING(EX C&H)	1	\$ 1,224
FROM COIN-OP MACHINES		
ALL OTHER	3	\$ 3,403
TOTAL LARCENY		\$ 6,071
MOTOR VEHICLE THEFT	2	
STOLEN & RECOVERED LOCALLY	1	, 1,100
STOLEN LOCALLY & RECOVERED OTHER	1	
TOTAL STOLEN OTHER & RECOVERED LOCAL	2	
STOLEN IN OTHER JURIS & RECOVERED LOCALLY	_	
TOTAL MOTOR VEHICLE THEFT	2	\$ 19,088
GRAND TOTAL	8	

PROPERTY BY TYPE AND VALUE

Type of Property	Monetary Value of Property	Stolen in Your Jurisdiction
(1)	STOLEN (2)	RECOVERED (3)
CURRENCY, NOTES, ETC.		
JEWELRY & PRECIOUS METALS		
CLOTHING AND FURS	\$ 420	
LOCALLY STOLEN MOTOR VEHICLE	\$ 19,088	\$ 8,000
OFFICE EQUIPMENT	\$ 2,300	
TV, RADIOS, CAMERAS, ETC.	\$ 1,418	
FIREARMS		
HOUSEHOLD GOODS		
CONSUMABLE GOODS		
LIVESTOCK		
MISCELLANEOUS	\$ 1,933	
GRAND TOTAL	\$ 25,159	\$ 8,000

18 Years of age and over																								
											GE											RACE		
CLASSIFICATIONS OF OFFENSES	UCR	SE X	18	19	20	21	22	23	24	25 29	30 34	35 39	40 44	45 49	50 54	55 59	60 64	65 OV	тот	WHT	BLK	IND	ASN	PAC
MURDER/NONNEG MANSLAUGHTER	01A	М																						
		F																						
MANSLAUGHTER BY NEGLIGENCE	01B	М																						
		F																						
RAPE BY FORCE	02	М																						
		F																						
ROBBERY	03	М																						
		F																						
AGGRAVATED ASSAULT	04	М																				1		
		F									1								1					
BURGLARY	05	М																						
		F																						
LARCENY	06	М											1						1			1		
		F																						
MOTOR VEHICLE THEFT	07	М																						
		F																						
OTHER ASSAULTS	08	М							1	1									2			2		
		F																						
ARSON	09	М																						
		F																						
FORGERY	10	М																						
		F																						
FRAUD	11	М																						
		F																						
EMBEZZLEMENT	12	М																						
		F																						
STOLEN PROPERTY	13	М																		1				
		F											1						1					
VANDALISM	14	М																						
		F																						
WEAPONS	15	М									1								1	1				
		F																						
PROOSTITUTION AND COMMERCIALIZED VICE	16	М																						
		F																						
PROSTITUTION	16a	М																						
		F																						
•			-																					

18 Years of age and over																								
											GE											RACE		
CLASSIFICATIONS OF OFFENSES	UCR	SE X	18	19	20	21	22	23	24	25 29	30 34	35 39	40 44	45 49	50 54	55 59	60 64	65 OV	тот	WHT	BLK	IND	ASN	PAC
ASSISTING OR PROMOTING PROSTITUTION	16b	М																						
		F																						
PURCHASING PROSTITUTION	16c	М																						
		F																						
SEX OFFENSES	17	М																						
		F																						
DRUG/SALE/MAN	180	М												1					1	1		2		
		F				1										1			2					
NARCOTICS	180a	М																						
		F																						
MARIJUANA	180b	М												1					1	1		2		
		F				1										1			2					
SYNTHETIC NARC	180c	М																						
		F																						
OTHER/NON-NARC	180d	М																						
		F																						
DRUG/POSSESSION	185	М		1															1			3		
		F	1													1			2					
NARCOTICS	185e	М																						
		F																						
MARIJUANA	185f	М		1															1			3		
		F	1													1			2					
SYNTHETIC NARC	185g	М																						
		F																						
OTHER/NON-NARC	185h	М																						
		F																						
GAMBLING	19	М																						
		F																						
BOOKMAKING	19a	М																						
		F																						
NUMBERS	19b	М																						
		F																						
OTHER GAMBLING	19c	М																						
		F																						
FAMILY/CHILD	20	М									1								1			3		
		F							1				1						2					

			AGE																	RACE				
CLASSIFICATIONS OF OFFENSES	UCR	SE X	18	19	20	21	22	23	24	25 29	30 34	35 39	40 44	45 49	50 54	55 59	60 64	65 OV	тот	WHT	BLK	IND	ASN	PAC
DRIVING INFLUENCE	21	М					1			1		1	2				1		6	8		1		
		F							1				1		1				3					
LIQUOR LAWS	22	М					1												1			2		
		F	1																1					
DRUNKENNESS	23	М																						
		F																						
DISORDERLY CONDUCT	24	М								1									1	1	1			
		F				1													1					
VAGRANCY	25	М																						
		F																						
ALL OTHER	26	М			1				1	1	1		1	1					6	3		6		
		F				1			1	1									3					
SUSPICION	27	М																						
		F																						
HUMAN TRAFFICKING/COMMERCI AL SEX ACTS	30	М																						
		F																						
HUMAN TRAFFICKING/INVOLUNTA RY SERVITUDE	31	М																						
		F																						
TOTAL BY SEX		М		1	1		2		2	4	3	1	4	2			1		21	15	1	21		
		F	2			3			3	1	1		3		1	2			16					
GRAND TOTAL			2	1	1	3	2		5	5	4	1	7	2	1	2	1		37	15	1	21		

			AGE									RACE		
			Under				l							
CLASSIFICATIONS OF OFFENSES	UCR	SEX	10	10-12	13-14	15	16	17	ТОТ	WHT	BLK	IND	ASN	PAC
MURDER/NONNEG MANSLAUGHTER	01A	М												
		F												
MANSLAUGHTER BY NEGLIGENCE	01B	М												
		F												
RAPE BY FORCE	02	М												
		F												
ROBBERY	03	М												
		F												
AGGRAVATED ASSAULT	04	М												
		F												
BURGLARY	05	М												
		F												
LARCENY	06	М												
		F												
MOTOR VEHICLE THEFT	07	М												
WOOK VEHICLE HIELT	07	F												
OTHER ACCAULTS														
OTHER ASSAULTS	08	M												
		F												
ARSON	09	M												
		F												
FORGERY	10	М												
		F												
FRAUD	11	М												
		F												
EMBEZZLEMENT	12	М												
		F												
STOLEN PROPERTY	13	М												
		F												
VANDALISM	14	М												
		F												
WEAPONS	15	М												
		F												
PROSTITUTION	16	М												
		F												
PROSTITUTION	16a	М												
I ROSHION	104													
		F					<u> </u>							ш

	under 18 Years of age													
			AGE									RACE		
CLASSIFICATIONS OF OFFENSES	UCR	SEX	Under 10	10-12	13-14	15	16	17	тот	WHT	BLK	IND	ASN	PAC
ASSISTING OR PROMOTING PROSTITUTION	16b	М												
		F												
PURCHASING PROSTITUTION	16c	М												
		F												
SEX OFFENSES	17	М												
		F												
DRUG/SALE/MAN	180	М												
		F												
NARCOTICS	180a	М												
		F												
MARIJUANA	180b	М												
		F												
SYNTHETIC NARC	180c	М												
		F												
OTHER/NON-NARC	180d	М												
		F												
DRUG/POSSESSION	185	М												
		F												
NARCOTICS	185e	М												
		F												
MARIJUANA	185f	М												
		F												
SYNTHETIC NARC	185g	М												
		F												
OTHER/NON-NARC	185h	М												
		F												
GAMBLING	19	М												
		F												
BOOKMAKING	19a	М												
		F												
NUMBERS	19b	М												
		F												
OTHER GAMBLING	19c	М												
		F												
FAMILY/CHILD	20	М												
		F												
		<u> </u>												L

	undor	10 1001	AGE									RACE		
CLASSIFICATIONS OF OFFENSES	UCR	SEX	Under 10	10-12	13-14	15	16	17	тот	WHT	BLK	IND	ASN	PAC
DRIVING INFLUENCE	21	M	10	10-12	13-14	13	10	17	101	VVIII	BLK	IND	ASIN	FAC
DRIVING INFLOENCE	21	F												
LIQUOR LAWS	22	М												
LIQUOR LAWS	22	F												
DRUNKENNESS	23	М												
		F												
DISORDERLY CONDUCT	24	М												
		F												
VAGRANCY	25	М												
		F												
ALL OTHER	26	М												
		F												
SUSPICION	27	М												
		F												
CURFEW	28	М												
		F												
RUN-AWAYS	29	М												
		F												
HUMAN TRAFFICKING/COMMERCIAL SEX ACTS	30	М												
		F												
HUMAN TRAFFICKING/INVOLUNTARY SERVITUDE	31	M												
		F												
TOTAL BY SEX		М												
10 m2 5 m2		F												
		Ė												
GRAND TOTAL														
	•	•	•		-		•	•		-				

RETURN A - MONTHLY RETURN OF OFFENSES KNOWN TO POLICE

(1)	(2)	(3)	(4)	(5)	(6)
Classification of Offense	Offenses Reported	Unfounded Offenses	Actual Offenses	Offenses Cleared	Juveniles Only
CRIMINAL HOMICIDE					
MURDER/NONNEG MANSLAUGHTER					
MANSLAUGHTER BY NEGLIGENCE					
TOTAL					
FORCIBLE RAPE					
RAPE	39	5	34	8	
ATTEMPTS TO COMMIT RAPE					
TOTAL	39	5	34	8	
ROBBERY					
FIREARM	13	1	12	2	
KNIFE/CUTTING INSTRUMENT	4		4		
OTHER DANGEROUS WEAPON					
STRONG-ARM (HANDS, FISTS)	23	2	21	5	
TOTAL	40	3	37	7	
ASSAULT					
FIREARM	38		38	23	8
KNIFE OR CUTTING INSTRUMENT	35	1	34	28	
OTHER DANGEROUS WEAPON	39		39	27	3
HANDS, FIST, FEET, AGGRAVATED	33	2	31	19	1
OTHER ASSAULTS - SIMPLE	578	37	541	409	33
TOTAL	723	40	683	506	45
BURGLARY					
FORCIBLE ENTRY	66	2	64	17	
UNLAWFUL ENTRY - NO FORCE	47	6	41	9	1
ATTEMPTED FORCIBLE ENTRY	21	10	11	4	1
TOTAL	134	18	116	30	2
LARCENY-THEFT					
THEFT (EX MOTOR VEHICLE)	1078	28	1050	331	34
TOTAL	1078	28	1050	331	34
MOTOR VEHICLE THEFT					
AUTOS	76	4	72	21	1
TRUCKS AND BUSES	12	1	11	1	
OTHER VEHICLES	20		20	2	
TOTAL	108	5	103	24	1
GRAND TOTAL	2122	99	2023	906	82

PROPERTY STOLEN BY CLASSIFICATION

CLASSIFICATION OF OFFENSES	NUMBER ACTUAL OFFENSES	VALUE OF PROPERTY STOLEN
MURDER/NONNEG MANSLAUGHTER		
FORCIBLE RAPE	34	
ROBBERY		
HIGHWAY (STREET, ALLEYS, ETC.)	11	\$ 1,907
COMMERCIAL HOUSE		
GAS OR SERVICE STATION	1	\$ 113
CONVENIENCE STORE		
RESIDENCE	8	\$ 22,930
BANK	1	
MISCELLANEOUS	16	\$ 10,125
TOTAL ROBBERY	37	\$ 35,075
BURGLARY		
RESIDENCE (DWELLING)		
NIGHT (6PM-6AM)	16	\$ 16,061
DAY (6AM-6PM)	28	\$ 28,669
UNKNOWN	23	\$ 31,371
NON-RESIDENCE (STORE ETC.)		
NIGHT (6PM-6AM)	20	\$ 7,565
DAY (6AM-6PM)	10	\$ 36,694
UNKNOWN	27	\$ 56,567
TOTAL BURGLARY	124	\$ 176,927
LARCENY-THEFT		
\$200 AND OVER	458	\$ 635,154
\$50 TO \$200	261	\$ 29,357
UNDER \$50	331	\$ 4,624
TOTAL	1050	\$ 669,135
6X. NATURE OF LARCENIES UNDER ITEM 6		
POCKET-PICKING	2	\$ 410
PURSE-SNATCHING	4	\$ 551
SHOPLIFTING	287	\$ 56,009
FROM MOTOR VEHICLE	166	\$ 81,307
MOTOR VEHICLE PARTS & ACCESSORIES	12	\$ 8,869
BICYCLES	52	\$ 18,912
FROM BUILDING(EX C&H)	221	\$ 315,194
FROM COIN-OP MACHINES		
ALL OTHER	306	
TOTAL LARCENY	1050	\$ 669,135
MOTOR VEHICLE THEFT	104	, ,
STOLEN & RECOVERED LOCALLY	109	\$ 879,125
STOLEN LOCALLY & RECOVERED OTHER	2	\$ 40,000
TOTAL STOLEN OTHER & RECOVERED LOCAL	111	\$ 919,125
STOLEN IN OTHER JURIS & RECOVERED LOCALLY		
TOTAL MOTOR VEHICLE THEFT	104	. ,
GRAND TOTAL	1349	\$ 1,642,711

PROPERTY BY TYPE AND VALUE

Type of Property	Monetary Value of Property Stolen in Your Jurisdiction						
(1)	STOLEN (2)	RECOVERED (3)					
CURRENCY, NOTES, ETC.	\$ 127,813	\$ 6,382					
JEWELRY & PRECIOUS METALS	\$ 217,967	\$ 130,178					
CLOTHING AND FURS	\$ 38,846	\$ 10,335					
LOCALLY STOLEN MOTOR VEHICLE	\$ 724,943	\$ 843,123					
OFFICE EQUIPMENT	\$ 150,335	\$ 17,794					
TV, RADIOS, CAMERAS, ETC.	\$ 50,680	\$ 4,765					
FIREARMS	\$ 18,159	\$ 2,263					
HOUSEHOLD GOODS	\$ 20,517	\$ 587					
CONSUMABLE GOODS	\$ 21,893	\$ 2,799					
LIVESTOCK	\$ 1,650	\$ 300					
MISCELLANEOUS	\$ 264,041	\$ 112,564					
GRAND TOTAL	\$ 1,636,844	\$ 1,131,090					

LAW ENFORCEMENT OFFICERS KILLED OR ASSAULTED

		Ту	pe of V	/eapon				Туре	of Assig	nment			
	Total		Knife or other	Other	Hands, fists,	Two-	One-o		Detect special		Otl	her	Officer
	assaults by weapon	Firearm	cutting instru- ment	danger -ous weapon	feet, etc.	officer vehicle	Alone	Asst	Alone	Ast	Alone	Asst	assaults cleared
Type of activity	Α	В	С	D	Е	F	G	Н	- 1	J	K	L	М
Responding to disturbance calls (family quarrels, person with firearm, etc.	14				14			14					13
2. Burglaries in progress or pursuing burglary suspects													
3. Robberies in progress or pursuing robbery suspects													
4. Attempting other arrests													
5. Civil disorder (riot, mass disobedience, etc.)													
6. Handling, transporting, custody of prisoners	5				5		4	1					5
7. Investigating suspicious persons or circumstances	1				1			1					1
8. Ambush – no warning													
9. Mentally deranged	1				1			1					
10. Traffic pursuits and stops	2			2			1	1					2
11. All other	1				1			1					1
12. TOTAL (1-11)	24			2	22		5	19					22
13. Number with person injury	18			2	16								
14. Number without personal injury	6				6								

15. Time of assaults	12 AM	2 AM	4 AM	6 AM	8 AM	10 AM	NOON	2 PM	4 PM	6 PM	8 PM	10 PM	UNK
	5	2	1					5	2	4	4	1	

								10	rear	s of ag	e and	over												
										_	GE											RACE		
CLASSIFICATIONS OF OFFENSES	UCR	SE X	18	19	20	21	22	23	24	25 29	30 34	35 39	40 44	45 49	50 54	55 59	60 64	65 OV	тот	WHT	BLK	IND	ASN	PAC
MURDER/NONNEG MANSLAUGHTER	01A	М																						
		F																						
MANSLAUGHTER BY NEGLIGENCE	01B	М																						
		F																						
RAPE BY FORCE	02	М											1						1	1				
		F																						
ROBBERY	03	М					1	1	1										3	3		2		
		F										2							2					
AGGRAVATED ASSAULT	04	М		1		4	3	2	1	12	8	4	3	2	2	1			43	25	7	15		
		F								1	1			1		1			4					
BURGLARY	05	М	1	1	2				1	2			2						9	8		3		
		F								1				1					2					
LARCENY	06	М	9	7	9	5	7	10	6	25	14	14	7	7	11	3	2	1	137	112	14	68	3	
		F	3	5	4	2	1	8	4	7	8	9	2	3	3	1			60					
MOTOR VEHICLE THEFT	07	М	2	2	2	1			1	3	1	1	2		1				16	12	2	6		
		F			1							1		1	1				4					
OTHER ASSAULTS	08	М	2	5	6	8	9	5	8	45	26	22	18	8	7	2	7	4	182	94	37	115	5	
		F	1	4	3	6	5	2	6	10	11	7	3	5	3	1	2		69					
ARSON	09	М																						
		F																						
FORGERY	10	М					1			1	1								3	3		2		
		F								1				1					2					
FRAUD	11	М	1	1	1		1	1		5	1	1		3	5				20	17	4	6	2	
		F				1		2	3	1		2							9					
EMBEZZLEMENT	12	М	1		1	1		1											4	4	1	3		
		F	1		1							1	1						4					
STOLEN PROPERTY	13	М																						
		F																						
VANDALISM	14	М		3	3	1	1	1	2	10	6	2	5	4	1	1			40	27	8	21		
		F	1		1	1		2	1	3	2	3	1		1				16					
WEAPONS	15	М	1		1	2		3	1	1	1		3		1	1	1	1	17	10	4	4		
DDOOGTITUTION AND		F									1								1					
PROOSTITUTION AND COMMERCIALIZED VICE	16	М																		1				
		F					1												1					
PROSTITUTION	16a	М																		1				
		F					1												1					

								10	rear	s of ag		over												
CI ACCIFICATIONS OF										_	GE	25	40	4-	E0.	FF	60	65				RACE		
CLASSIFICATIONS OF OFFENSES	UCR	SE X	18	19	20	21	22	23	24	25 29	30 34	35 39	40 44	45 49	50 54	55 59	60 64	65 OV	тот	WHT	BLK	IND	ASN	PAC
ASSISTING OR PROMOTING PROSTITUTION	16b	М																						
		F																						
PURCHASING PROSTITUTION	16c	М																						
		F																						
SEX OFFENSES	17	М		1	1								1		4	2			9	3		9		
		F								1		1	1						3					
DRUG/SALE/MAN	180	M							1	2									3	2		2		
NARCOTICS		F				1													1					
TWW.COMOS	180a	M F							1	1									2	1		1		
MARIJUANA	180b	М																				1		
		F				1													1					
SYNTHETIC NARC	180c	М																						
	1000	F																						
OTHER/NON-NARC	180d									1									1	1				
		F																						
DRUG/POSSESSION	185	М	7	5	3	4	2	2		11	7	5	2	1		1			50	43	6	15	1	
		F	2		1			2	1	3	2		2		2				15					
NARCOTICS	185e	М		1			1			2	3								7	7	1	3		
		F						1		1			1		1				4					
MARIJUANA	185f	М	4	4	3	4	1	2		9	4	5	2	1		1			40	32	5	11	1	
		F	2		1			1		1	2		1		1				9					
SYNTHETIC NARC	185g	М																						
		F																						
OTHER/NON-NARC	185h	М	3																3	4		1		
		F							1	1									2					
GAMBLING	19	М																						
		F																						
BOOKMAKING	19a	М																						
		F																						
NUMBERS	19b	М																						
		F																						
OTHER GAMBLING	19c	М																						
		F																						
FAMILY/CHILD	20	М								1	1								2	1		3		
		F											2						2					

										Δ	GE											RACE		
CLASSIFICATIONS OF OFFENSES	UCR	SE X	18	19	20	21	22	23	24	25 29	30 34	35 39	40 44	45 49	50 54	55 59	60 64	65 OV	тот	WHT	BLK	IND	ASN	PAC
DRIVING INFLUENCE	21	М	1	2	7	13	14	8	5	24	22	13	16	8	18	8	3	5	167	141	28	68	4	
		F	1	1	4	4	2	4	4	11	13	4	10	4	8	4			74					
LIQUOR LAWS	22	М	2	2	5		1	1	2	7	5	6	3	1	6	6	3	1	51	11	3	66		
		F	2	2	4		1		3	1	6		1	2	5	2			29					
DRUNKENNESS	23	М																						
		F																						
DISORDERLY CONDUCT	24	М	1	3	6	11	5	8	7	15	14	8	3	5	5	3			94	37	16	73		
		F				1	1	2	2	5	4	6	3	7	1				32					
VAGRANCY	25	М																						
		F																						
ALL OTHER	26	М	3	3	6	10	6	5	10	52	31	21	22	19	20	9	12	1	230	99	27	172	2	
		F			4		2	3	6	17	10	5	8	3	2	8	2		70					
SUSPICION	27	М																						
		F																						
HUMAN TRAFFICKING/COMMERCI AL SEX ACTS	30	M																						
		F																						
HUMAN TRAFFICKING/INVOLUNTA RY SERVITUDE	31	M																						
		F																						
TOTAL BY SEX		М	31	36	53	60	51	48	46	216	138	97	88	58	81	37	28	13	1081	655	157	653	17	
		F	11	12	23	16	14	25	30	62	58	41	34	28	26	17	4		401					
GRAND TOTAL			42	48	76	76	64	73	76	278	196	138	122	86	107	54	32	13	1481	654	157	653	17	

	unaer	ler 18 Years of age												
					A	3E						RACE		
CLASSIFICATIONS OF OFFENSES	UCR	SEX	Under 10	10-12	13-14	15	16	17	тот	WHT	BLK	IND	ASN	PAC
MURDER/NONNEG MANSLAUGHTER	01A	М												
	İ	F												
MANSLAUGHTER BY NEGLIGENCE	01B	М												
		F												
RAPE BY FORCE	02	М												
		F												
ROBBERY	03	М												
		F												
AGGRAVATED ASSAULT	04	М				2			2	1		2		
		F					1		1					
BURGLARY	05	М		1		1	4		6	2	3	1		
		F				·			ŭ	_				
LARCENY	06	М		1	3	1	4	3	12	9	2	13	1	
		F		2	5		6		13					
MOTOR VEHICLE THEFT	07	М		_	1		J		1			1		
		F			·									
OTHER ASSAULTS	08	M		1	2	2	2	2	9	9	2	14		
- TIEN NOON OF TO		F		'	4	7	4	1	16			1-7		
ARSON	09	M			7	,	7	'	10					
Auton		F												
FORGERY	10	M												
I SKOZKI		F												
FRAUD	11	M												
	''	F												
EMBEZZLEMENT	12	M			4				4			4		
	'-	F							•			•		
STOLEN PROPERTY	13	M												
O O CENTROLEKTI		F												
VANDALISM	14	М		1	1	2	1	1	6	2	2	6		
V/ NVD/ LLOW	'4	F		1	1		2		4			U		
WEAPONS	15	М							-					
WE'N ONO	13	F												
PROSTITUTION	16	M												
INCOME	10	F												
PROCEITITION	40-													
PROSTITUTION	16a	M												
		F												

	unaer	18 Year	rs or age	3										
					AC	3E						RACE		
CLASSIFICATIONS OF OFFENSES	UCR	SEX	Under 10	10-12	13-14	15	16	17	тот	WHT	BLK	IND	ASN	PAC
ASSISTING OR PROMOTING PROSTITUTION	16b	М												
		F												
PURCHASING PROSTITUTION	16c	М												
		F												
SEX OFFENSES	17	М			1		3		4	5	1			
		F				2			2					
DRUG/SALE/MAN	180	М						1	1		1			
		F												
NARCOTICS	180a	М												
		F												
MARIJUANA	180b	М						1	1		1			
		F												
SYNTHETIC NARC	180c	М												
		F												
OTHER/NON-NARC	180d	М												
		F												
DRUG/POSSESSION	185	М		1	3	1		6	11	9	1	5		
		F			1	2		1	4					
NARCOTICS	185e	М												
		F												
MARIJUANA	185f	М						2	2	2				
		F												
SYNTHETIC NARC	185g	М												
		F												
OTHER/NON-NARC	185h	М		1	3	1		4	9	7	1	5		
		F			1	2		1	4					
GAMBLING	19	М												
		F												
BOOKMAKING	19a	М												
		F												
NUMBERS	19b	М												
		F												
OTHER GAMBLING	19c	М												
		F												
FAMILY/CHILD	20	М												
		F												
			-			·								<u> </u>

		To real			AC	3E						RACE		
CLASSIFICATIONS OF OFFENSES	UCR	SEX	Under 10	10-12	13-14	15	16	17	тот	WHT	BLK	IND	ASN	PAC
DRIVING INFLUENCE	21	М												
		F												
LIQUOR LAWS	22	М				1			1	1				
		F												
DRUNKENNESS	23	М												
		F												
DISORDERLY CONDUCT	24	М			1				1	1				
		F												
VAGRANCY	25	М												
		F												
ALL OTHER	26	М		1		1	1	1	4	1	1	2		
		F												
SUSPICION	27	М												
		F												
CURFEW	28	М												
		F												
RUN-AWAYS	29	М												
		F												
HUMAN TRAFFICKING/COMMERCIAL SEX ACTS	30	М												
		F												
HUMAN TRAFFICKING/INVOLUNTARY SERVITUDE	31	М												
		F												
TOTAL BY SEX		М		6	16	11	15	14	62	40	13	48	1	
		F		3	11	11	13	2	40					
GRAND TOTAL		<u> </u>		9	27	22	28	16	102	40	13	48	1	

MONTHLY RETURN OF ARSON OFFENSES KNOWN TO LAW ENFORCEMENT

1	2	3	4	5	6	7	8
PROPERTY CLASSIFICATION	Offenses Reported or Known to Police (Include Unfounded and attempts)	Unfounded, i.e. False or Baseless Complaints	Number of Actual Offenses (Column 2 Minus Column 3) (Include Attempts)	Total Offenses Cleared by Arrest or Exceptional Means (Include Column 6)	Number of Clearances Involving Only Persons Under 18 Years of Age	Offenses Where Structures Uninhabited, Abandoned, or not Normally in Use	Estimated Value of Property Damage
STRUCTURAL							
A. Single Occupancy Residential: Houses, Townhouses, Duplexes, etc.	2		2				\$5,500
B. Other Residential: Apartments, Tenements, Flats, Hotels, Motels, Inns, Dormitories, Boarding Houses, etc.							
C. Storage: Barns, Garages, Warehouses, etc.	1		1	1			\$1,000
D. Industrial/Manufacturing:							
E. Other Commercial: Stores, Restaurants, Offices, etc.							
F. Community/Public: Churches, Jails, Schools, Colleges, Hosptials, etc.							
G. All Other Structure: Out Buildings, Monuments, Buildings Under Constructions, etc.							
TOTAL STRUCTURAL	3		3	1			\$6,500
MOBILE							
H. Motor Vehicles: Automoblies, Trucks, Buses, Motorcycles, etc. UCR Definition	1		1				\$2,240
I. Other Mobile Property: Trailers, Recreational Vehicles, Airplanes, Boats, etc.							
TOTAL MOBILE	1		1				\$2,240
OTHER							
J. TOTAL OTHER Crops, Timber, Fences, Signs, etc.	1		1				\$500
TOTAL OTHER	1		1				\$500
GRAND TOTAL	5		5	1			\$9,240

RETURN A - MONTHLY RETURN OF OFFENSES KNOWN TO POLICE

(1)	(2)	(3)	(4)	(5)	(6)
Classification of Offense	Offenses Reported	Unfounded Offenses	Actual Offenses	Offenses Cleared	Juveniles Only
CRIMINAL HOMICIDE					
MURDER/NONNEG MANSLAUGHTER					
MANSLAUGHTER BY NEGLIGENCE					
TOTAL					
FORCIBLE RAPE					
RAPE					
ATTEMPTS TO COMMIT RAPE					
TOTAL					
ROBBERY					
FIREARM					
KNIFE/CUTTING INSTRUMENT					
OTHER DANGEROUS WEAPON					
STRONG-ARM (HANDS, FISTS)					
TOTAL					
ASSAULT					
FIREARM					
KNIFE OR CUTTING INSTRUMENT					
OTHER DANGEROUS WEAPON					
HANDS, FIST, FEET, AGGRAVATED	7		7	5	
OTHER ASSAULTS - SIMPLE	20		20	13	
TOTAL	27		27	18	
BURGLARY					
FORCIBLE ENTRY	5		5	1	1
UNLAWFUL ENTRY - NO FORCE	7		7		
ATTEMPTED FORCIBLE ENTRY					
TOTAL	12		12	1	1
LARCENY-THEFT					
THEFT (EX MOTOR VEHICLE)	50	2	48	4	
TOTAL	50	2	48	4	
MOTOR VEHICLE THEFT					
AUTOS	1		1		
TRUCKS AND BUSES	1		1	1	
OTHER VEHICLES					
TOTAL	2	1	2	1	
GRAND TOTAL	91	2	89	24	1

PROPERTY STOLEN BY CLASSIFICATION

CLASSIFICATION OF OFFENSES	NUMBER ACTUAL OFFENSES	VALUE OF PROPERTY STOLEN
MURDER/NONNEG MANSLAUGHTER		
FORCIBLE RAPE		
ROBBERY		
HIGHWAY (STREET, ALLEYS, ETC.)		
COMMERCIAL HOUSE		
GAS OR SERVICE STATION		
CONVENIENCE STORE		
RESIDENCE		
BANK		
MISCELLANEOUS		
TOTAL ROBBERY		
BURGLARY		
RESIDENCE (DWELLING)		
NIGHT (6PM-6AM)	2	\$ 40
DAY (6AM-6PM)	6	\$ 14,283
UNKNOWN		
NON-RESIDENCE (STORE ETC.)		
NIGHT (6PM-6AM)		
DAY (6AM-6PM)	3	\$ 1,199
UNKNOWN	1	\$ 200
TOTAL BURGLARY	12	\$ 15,722
LARCENY-THEFT		
\$200 AND OVER	22	\$ 15,905
\$50 TO \$200	15	\$ 1,842
UNDER \$50	13	
TOTAL	50	\$ 17,786
6X. NATURE OF LARCENIES UNDER ITEM 6		
POCKET-PICKING		
PURSE-SNATCHING		
SHOPLIFTING		
FROM MOTOR VEHICLE	24	\$ 6,647
MOTOR VEHICLE PARTS & ACCESSORIES		
BICYCLES	4	\$ 1,300
FROM BUILDING(EX C&H)	14	\$ 8,419
FROM COIN-OP MACHINES		. , -
ALL OTHER	8	\$ 1,420
TOTAL LARCENY	50	\$ 17,786
MOTOR VEHICLE THEFT	2	
STOLEN & RECOVERED LOCALLY	1	, 1,700
STOLEN LOCALLY & RECOVERED OTHER	1	
TOTAL STOLEN OTHER & RECOVERED LOCAL	2	
STOLEN IN OTHER JURIS & RECOVERED LOCALLY	_	
TOTAL MOTOR VEHICLE THEFT	2	\$ 8,000
GRAND TOTAL	64	

PROPERTY BY TYPE AND VALUE

Type of Property	Monetary Value of Property	Stolen in Your Jurisdiction
(1)	STOLEN (2)	RECOVERED (3)
CURRENCY, NOTES, ETC.	\$ 2,745	\$ 14
JEWELRY & PRECIOUS METALS	\$ 1,900	\$ 400
CLOTHING AND FURS		
LOCALLY STOLEN MOTOR VEHICLE	\$ 8,000	\$ 8,000
OFFICE EQUIPMENT		
TV, RADIOS, CAMERAS, ETC.	\$ 2,490	\$ 380
FIREARMS		
HOUSEHOLD GOODS	\$ 390	
CONSUMABLE GOODS	\$ 4,445	\$ 4,000
LIVESTOCK		
MISCELLANEOUS	\$ 21,538	\$ 1,420
GRAND TOTAL	\$ 41,508	\$ 14,214

				18 Years of age and over AGE																				
CLASSIFICATIONS OF		SE								25	GE 30	35	40	45	50	55	60	65				RACE		
OFFENSES MURDER/NONNEG	UCR	X	18	19	20	21	22	23	24	29	34	39	44	49	54	59	64	ον	тот	WHT	BLK	IND	ASN	PAC
MANSLAUGHTER	01A	М																						
MANOLALIQUITED DV		F																						
MANSLAUGHTER BY NEGLIGENCE	01B	М																						
		F																						
RAPE BY FORCE	02	М																						
		F																						
ROBBERY	03	М																						
		F																						
AGGRAVATED ASSAULT	04	М									1			3	1				5	4		1		
		F																						
BURGLARY	05	М																						
		F																						
LARCENY	06	М			1	1	1					1							4	4				
		F																						
MOTOR VEHICLE THEFT	07	М		1															1	1				
		F																						
OTHER ASSAULTS	08	М							1	1	3	2		2					9	10		2		
		F										2	1						3					
ARSON	09	М																						
		F																						
FORGERY	10	М																						
		F																						
FRAUD	11	М																						
		F																						
EMBEZZLEMENT	12	М																						
		F																						
STOLEN PROPERTY	13	М																						
		F																						
VANDALISM	14	М				1													1	1				
		F																						
WEAPONS	15	М					1												1	1				
		F																						1
PROSTITUTION	16	М																						
		F																						
PROSTITUTION	16a	М																						
		F																						

PRICHABINO PRESTITUTION 10c M N N N N N N N N N N N N									18	Years	s of ag	e and	over										
Company																					RACE		
RECONTITION 165 M F M F M M M M M M M M M	OFFENSES	UCR	SE X	18	19	20	21	22	23	24	25 29	30 34	35 39	45 49	50 54	55 59		тот	WHT	BLK	IND	ASN	PAC
PURCHASING REGISTRICION F M M F M M F M M F M M F M M	ASSISTING OR PROMOTING PROSTITUTION	16b	М																				
RESTRUTION 16: M F NARCOTICS 17: M NARCOTICS 190: M F NARRUMANA 180: M NARRUMANA 18			F																				
SEX OFFENSES 17 M	PURCHASING PROSTITUTION	16c	М																				
DRUGIPOSSESSION 1808 M			F																				
DRUGYSALEMAN 180	SEX OFFENSES	17	М																				
NARCOTICS 180a M		<u> </u>	F																				
NARCOTICS 180m M	DRUG/SALE/MAN	180	М																				
MARIJUANA 1900 M F SYNTHETIC NARC 1900 M F S SYNTHETIC NARC 1900 M S SYNTHETIC			F																				
MARIJUANA 1806 M	NARCOTICS	180a																					
SYNTHETIC NARC 180c M			F																				
SYNTHETIC NARC 1800 M F	MARIJUANA	180b																					
OTHERNON-NARC 180d M	SYNTHETIC NABC																						
OTHERNON-NARC 180d M F Image: contract	STITIETIC NARC	180c																					
DRUG/POSSESSION 185	07115041011110		F																				
DRUG/POSSESSION 185 M Image: square squa	OTHER/NON-NARC	180d																					
NARCOTICS 1856 M	DDUC/DOSSESSION	<u> </u>																					
NARCOTICS 1856 M F	DRUG/PUSSESSION	185														1		1			1		
MARIJUANA 185f M F SYNTHETIC NARC 185g M F SYNTHETIC NARC 185h M F S SYNTHETIC NARC 185g M S SYNTHETIC NARC 185g M S SYNTHETIC NARC 185g M S S S S S S S S S S S S S S S S S S S			F																				
MARIJUANA 185f M	NARCOTICS	185e																					
SYNTHETIC NARC 1859 M	MARIJIANA	.																					
SYNTHETIC NARC 1859	WANDOANA	185f														1		1			1		
OTHER/NON-NARC 185h M F S S S S S S S S S S S S S S S S S S	SYNTHETIC NARC	105~																					
OTHER/NON-NARC 185h M Image: square squa		185g																					
GAMBLING	OTHER/NON-NARC	4056																					
Table Tabl		16511																					
F	GAMBLING	19																					
BOOKMAKING																							
NUMBERS 19b M Image: Month of the property of the pr	BOOKMAKING	19a																					
NUMBERS 19b M Image: Month of the property of the pr																							
OTHER GAMBLING 19c M F Image: Control of the contr	NUMBERS	19b																					
FAMILY/CHILD 20 M			F																				
FAMILY/CHILD 20 M	OTHER GAMBLING	19c																					
			F																				
F	FAMILY/CHILD	20	М																				
			F																				

										A	GE											RACE		
CLASSIFICATIONS OF OFFENSES	UCR	SE X	18	19	20	21	22	23	24	25 29	30 34	35 39	40 44	45 49	50 54	55 59	60 64	65 OV	тот	WHT	BLK	IND	ASN	PAC
DRIVING INFLUENCE	21	М										1	1	1	1	1			5	3		2		
		F																						
LIQUOR LAWS	22	М		3															3	3				
		F																						
DRUNKENNESS	23	М																						
		F																						
DISORDERLY CONDUCT	24	М																						
		F																						
VAGRANCY	25	М																						
		F																						
ALL OTHER	26	М				2	3			1	3	1		1	2			1	14	20		3		
		F	1			1	1					3		1	1			1	9					
SUSPICION	27	М																						
		F																						
HUMAN TRAFFICKING/COMMERCI AL SEX ACTS	30	M																						
		F																						
HUMAN TRAFFICKING/INVOLUNTA RY SERVITUDE	31	M																						
		F																						
TOTAL BY SEX		М		4	1	4	5		1	2	7	5	1	7	4	2		1	44	47		9		
		F	1			1	1					5	1	1	1			1	12					
GRAND TOTAL			1	4	1	5	6		1	2	7	10	2	8	5	2		2	56	47		9		

	under 18 Years of age													
					AC	3E						RACE		
CLASSIFICATIONS OF OFFENSES	UCR	SEX	Under 10	10-12	13-14	15	16	17	тот	WHT	BLK	IND	ASN	PAC
MURDER/NONNEG MANSLAUGHTER	01A	М												
		F												
MANSLAUGHTER BY NEGLIGENCE	01B	М												
		F												
RAPE BY FORCE	02	М												
		F												
ROBBERY	03	М												
		F												
AGGRAVATED ASSAULT	04	М												
		F												
BURGLARY	05	М			1				1	1				
		F												
LARCENY	06	М												
		F												
MOTOR VEHICLE THEFT	07	М												
		F												
OTHER ASSAULTS	08	М												
		F												
ARSON	09	М												
		F												
FORGERY	10	М												
		F												
FRAUD	11	М												
		F												
EMBEZZLEMENT	12	М												
		F												
STOLEN PROPERTY	13	М												
		F												
VANDALISM	14	М		1	1		1		3	3				
		F												
WEAPONS	15	М												
		F												
PROSTITUTION	16	М												
		F												
PROSTITUTION	16a	М												
		F												
	1													<u> </u>

	unaer	18 Yea	s or age)										
					AC	3E						RACE		
CLASSIFICATIONS OF OFFENSES	UCR	SEX	Under 10	10-12	13-14	15	16	17	тот	WHT	BLK	IND	ASN	PAC
ASSISTING OR PROMOTING PROSTITUTION	16b	М												
		F												
PURCHASING PROSTITUTION	16c	М												
		F												
SEX OFFENSES	17	М												
		F												
DRUG/SALE/MAN	180	М												
		F												
NARCOTICS	180a	M												
IVINCE NO.	1000	F												
MARIJUANA	180b	М												
WALIGOARA	1000	F												
SYNTHETIC NARC	180c	М												
STATILLIC NANC	1000	F												
OTHER/NON-NARC	180d	М												
OTHER/NON-NARC	1800	F												
DRILO/ROSSESSION	405													
DRUG/POSSESSION	185	M												
MDOGTICO	1.05	F												
NARCOTICS	185e	M												
		F												
MARIJUANA	185f	M												
		F												
SYNTHETIC NARC	185g													
		F												
OTHER/NON-NARC	185h													
		F												
GAMBLING	19	М												
		F												
BOOKMAKING	19a	М												
		F												
NUMBERS	19b	М												
		F												
OTHER GAMBLING	19c	М												
		F												
FAMILY/CHILD	20	М												
		F												

		10 104	s or age									D 4 6 5		
			Under			GE						RACE		
CLASSIFICATIONS OF OFFENSES	UCR	SEX	10	10-12	13-14	15	16	17	ТОТ	WHT	BLK	IND	ASN	PAC
DRIVING INFLUENCE	21	М												
		F												
LIQUOR LAWS	22	М												
		F												
DRUNKENNESS	23	М												
		F												
DISORDERLY CONDUCT	24	М												
		F												
VAGRANCY	25	М												
		F												
ALL OTHER	26	М												
		F												
SUSPICION	27	М												
		F												
CURFEW	28	М												
		F												
RUN-AWAYS	29	М												
		F												
HUMAN TRAFFICKING/COMMERCIAL SEX ACTS	30	М												
		F												
HUMAN TRAFFICKING/INVOLUNTARY SERVITUDE	31	М												
		F												
		L'												
TOTAL BY SEX		М		1	2		1		4	4				
TOTAL DI SLA		F							4	4				
		-												
GRAND TOTAL	<u> </u>	<u> </u>	<u> </u>	1	2		1		4	4				

RETURN A - MONTHLY RETURN OF OFFENSES KNOWN TO POLICE

(1)	(2)	(3)	(4)	(5)	(6)
Classification of Offense	Offenses Reported	Unfounded Offenses	Actual Offenses	Offenses Cleared	Juveniles Only
CRIMINAL HOMICIDE	<u> </u>				
MURDER/NONNEG MANSLAUGHTER					1
MANSLAUGHTER BY NEGLIGENCE					
TOTAL					
FORCIBLE RAPE					
RAPE					
ATTEMPTS TO COMMIT RAPE					
TOTAL					
ROBBERY					
FIREARM	1		1		
KNIFE/CUTTING INSTRUMENT					
OTHER DANGEROUS WEAPON					
STRONG-ARM (HANDS, FISTS)					
TOTAL	1		1		
ASSAULT					
FIREARM	5		5	5	
KNIFE OR CUTTING INSTRUMENT	3		3	3	
OTHER DANGEROUS WEAPON	1		1	1	
HANDS, FIST, FEET, AGGRAVATED	53		53	51	3
OTHER ASSAULTS - SIMPLE	9		9	8	1
TOTAL	71		71	68	4
BURGLARY					
FORCIBLE ENTRY	15		15	6	
UNLAWFUL ENTRY - NO FORCE					
ATTEMPTED FORCIBLE ENTRY					
TOTAL	15		15	6	
LARCENY-THEFT					
THEFT (EX MOTOR VEHICLE)	213		213	27	4
TOTAL	213		213	27	4
MOTOR VEHICLE THEFT					
AUTOS	10	1	10	2	
TRUCKS AND BUSES		†			
OTHER VEHICLES					
TOTAL	10		10	2	
GRAND TOTAL	310		310	103	8

PROPERTY STOLEN BY CLASSIFICATION

CLASSIFICATION OF OFFENSES	NUMBER ACTUAL OFFENSES	VALUE OF PROPERTY STOLEN
MURDER/NONNEG MANSLAUGHTER		
FORCIBLE RAPE		
ROBBERY		
HIGHWAY (STREET, ALLEYS, ETC.)		
COMMERCIAL HOUSE		
GAS OR SERVICE STATION		
CONVENIENCE STORE	1	
RESIDENCE		
BANK		
MISCELLANEOUS		
TOTAL ROBBERY	1	
BURGLARY		
RESIDENCE (DWELLING)		
NIGHT (6PM-6AM)		
DAY (6AM-6PM)	2	\$ 450
UNKNOWN		,
NON-RESIDENCE (STORE ETC.)		
NIGHT (6PM-6AM)	1	\$ 50
DAY (6AM-6PM)	11	\$ 16,683
UNKNOWN		ψ . σ,σσσ
TOTAL BURGLARY	14	\$ 17,183
LARCENY-THEFT		ψ 17,100
\$200 AND OVER	111	\$ 140,971
\$50 TO \$200	57	\$ 5,095
UNDER \$50	45	\$ 926
TOTAL	213	\$ 146,992
6X. NATURE OF LARCENIES UNDER ITEM 6	210	Ψ 1 10,002
POCKET-PICKING		
PURSE-SNATCHING		
SHOPLIFTING	16	\$ 1,002
FROM MOTOR VEHICLE	46	\$ 25,553
MOTOR VEHICLE PARTS & ACCESSORIES	40	Ψ 20,000
BICYCLES	17	\$ 7,655
FROM BUILDING(EX C&H)	95	\$ 95,337
FROM COIN-OP MACHINES	33	ψ 55,557
ALL OTHER	39	\$ 17,445
TOTAL LARCENY	213	
MOTOR VEHICLE THEFT		\$ 146,992 \$ 29,500
STOLEN & RECOVERED LOCALLY	10	\$ 29,500
STOLEN & RECOVERED LOCALLY STOLEN LOCALLY & RECOVERED OTHER	5	
	1	
TOTAL STOLEN OTHER & RECOVERED LOCAL	6	
STOLEN IN OTHER JURIS & RECOVERED LOCALLY	1	* 00 500
TOTAL MOTOR VEHICLE THEFT	10	\$ 29,500
GRAND TOTAL	238	\$ 193,675

PROPERTY BY TYPE AND VALUE

Type of Property	Monetary Value of Property	Stolen in Your Jurisdiction
(1)	STOLEN (2)	RECOVERED (3)
CURRENCY, NOTES, ETC.	\$ 21,126	
JEWELRY & PRECIOUS METALS	\$ 22,530	\$ 11
CLOTHING AND FURS	\$ 5,816	\$ 50
LOCALLY STOLEN MOTOR VEHICLE	\$ 27,320	\$ 24,800
OFFICE EQUIPMENT		
TV, RADIOS, CAMERAS, ETC.	\$ 6,100	\$ 797
FIREARMS	\$ 12,100	\$ 500
HOUSEHOLD GOODS	\$ 25,793	\$ 30
CONSUMABLE GOODS	\$ 4,950	\$ 549
LIVESTOCK	\$ 50	
MISCELLANEOUS	\$ 67,890	\$ 10,034
GRAND TOTAL	\$ 193,675	\$ 36,771

LAW ENFORCEMENT OFFICERS KILLED OR ASSAULTED

		Ту	/pe of V	Veapon		Туре	of Assig	ınment					
	Total		Knife or other	Other	Hands, fists,	Two-	One-c	fficer icle	Detect special	tive or assign.	Ot	her	Officer
	assaults by weapon	Firearm	cutting instru- ment	danger -ous weapon	feet, etc.	officer vehicle	Alone	Asst	Alone	Ast	Alone	Asst	assaults cleared
Type of activity	А	В	С	D	Е	F	G	Н	_	J	K	L	М
Responding to disturbance calls (family quarrels, person with firearm, etc.	4			1	3			4					4
2. Burglaries in progress or pursuing burglary suspects													
3. Robberies in progress or pursuing robbery suspects													
4. Attempting other arrests	1				1							1	1
5. Civil disorder (riot, mass disobedience, etc.)													
6. Handling, transporting, custody of prisoners													
7. Investigating suspicious persons or circumstances	1				1		1						1
8. Ambush – no warning													
9. Mentally deranged													
10. Traffic pursuits and stops													
11. All other													
12. TOTAL (1-11)	6			1	5		1	4				1	6
13. Number with person injury	2				2								
14. Number without personal injury	4				4								

15. Time of assaults	12 AM	2 AM	4 AM	6 AM	8 AM	10 AM	NOON	2 PM	4 PM	6 PM	8 PM	10 PM	UNK
	1	2	1								1	1	

								18	Years	s of ag	e and	over												
				1	•					_	GE											RACE		
CLASSIFICATIONS OF OFFENSES	UCR	SE X	18	19	20	21	22	23	24	25 29	30 34	35 39	40 44	45 49	50 54	55 59	60 64	65 OV	тот	WHT	BLK	IND	ASN	PAC
MURDER/NONNEG MANSLAUGHTER	01A	М																						
		F																						
MANSLAUGHTER BY NEGLIGENCE	01B	М																						
		F																						
RAPE BY FORCE	02	М																						
		F																						
ROBBERY	03	М												1					1	1				
		F																						
AGGRAVATED ASSAULT	04	М				2	1	2	2	4	3	2	4	3		2	2		27	33		7		
		F	1					1	1	3			2	2	1	2			13					
BURGLARY	05	М		1					2			1							4	5				
		F						1											1					
LARCENY	06	M		1	1	1	1			2	3	3			2				14	27		1		
		F		2	3		1			2	2	1		2		1			14					
MOTOR VEHICLE THEFT	07	М										1			1				2	2				
		F																						
OTHER ASSAULTS	08	М		1						6		2			1				10	14				
ARSON	09	F						1	1			1			1	1		1	4	1		4		
	09	M F														1		1	2	1		1		
FORGERY	10	М																						
		F																						
FRAUD	11	М																						
		F																						
EMBEZZLEMENT	12	М																						
		F																						
STOLEN PROPERTY	13	М																						
		F																						
VANDALISM	14	М		1		1	1			1		1							5	4		1		
		F																						
WEAPONS	15	М								2	1			1	1				5	5		1		
		F							1										1					
PROSTITUTION	16	М					1												1	1				
		F																						
PROSTITUTION	16a	М					1												1	1				
		F																						

	18 Years of age and over																							
CLASSIFICATIONS OF		65										GE			45 50 55			65		RACE				
CLASSIFICATIONS OF OFFENSES	UCR	SE X	18	19	20	21	22	23	24	25 29	30 34	35 39	40 44	45 49	50 54	55 59	60 64	65 OV	тот	WHT	BLK	IND	ASN	PAC
ASSISTING OR PROMOTING PROSTITUTION	16b	М																						
		F																						
PURCHASING PROSTITUTION	16c	М																						
	1	F																						
SEX OFFENSES	17	М						1		1									2	2				
		F																						
DRUG/SALE/MAN	180	М					1			2	2		1						6	9	1	1		
		F	2						1	1				1					5					
NARCOTICS	180a	М								2			1						3	5	1			
		F	2							1									3					
MARIJUANA	180b	М																		1				
		F												1					1					
SYNTHETIC NARC	180c	М									2								2	2		1		
		F							1										1					
OTHER/NON-NARC	180d	М					1												1	1				
		F																						
DRUG/POSSESSION	185	М	1	1	2	2	1			4		1			1	1	1	2	17	18		3	2	
		F								2			3	1					6					
NARCOTICS	185e	М																						
		F																						
MARIJUANA	185f	М	1	1	1	1	1			3		1			1	1	1	1	13	11		2	2	
		F											1	1					2					
SYNTHETIC NARC	185g	М																		1				
		F											1						1					
OTHER/NON-NARC	185h	М			1	1				1								1	4	6		1		
		F								2			1						3					
GAMBLING	19	М																						
		F																						
BOOKMAKING	19a	М																						
		F																						
NUMBERS	19b	M																						
		F																						
OTHER GAMBLING	19c	М																						
	190	F																						
FAMILY/CHILD	20																			4				
	20	М																		1				
		F										1							1					

			AGE													RACE								
CLASSIFICATIONS OF OFFENSES	UCR	SE X	18	19	20	21	22	23	24	25 29	30 34	35 39	40 44	45 49	50 54	55 59	60 64	65 OV	тот	WHT	BLK	IND	ASN	PAC
DRIVING INFLUENCE	21	М		1	1	1		3	2	7	1	2	2	2	4	3	1	1	31	40	2	2		
		F				1			1		1	4	1	1	1	3			13					
LIQUOR LAWS	22	М	1			1			1	1									4	6				
		F			1								1						2					
DRUNKENNESS	23	М																						
		F																						
DISORDERLY CONDUCT	24	М							1	2	1	1				1		1	7	8		1		
		F											2						2					
VAGRANCY	25	М																						
		F																						
ALL OTHER	26	М	4	2	9	2	4	1	5	14	16	9	4	10		8	2	7	97	111	2	21	1	
		F			1	3	1	1	2	2	3	5	7	5	3	4	1		38					
SUSPICION	27	М																						
		F																						
HUMAN TRAFFICKING/COMMERCI AL SEX ACTS	30	M																						
		F																						
HUMAN TRAFFICKING/INVOLUNTA RY SERVITUDE	31	M																						
		F																						
TOTAL BY SEX		М	6	8	13	10	11	7	13	46	27	23	11	17	10	16	6	12	236	289	5	39	3	
		F	3	2	5	4	2	4	7	10	6	12	16	12	6	10	1		100					
GRAND TOTAL			9	10	18	14	12	11	20	56	33	35	27	29	16	26	7	12	335	288	5	39	3	

	under	18 Year	rs or age	,										
					AC	3E						RACE		
CLASSIFICATIONS OF OFFENSES	UCR	SEX	Under 10	10-12	13-14	15	16	17	тот	WHT	BLK	IND	ASN	PAC
MURDER/NONNEG MANSLAUGHTER	01A	М												
		F												
MANSLAUGHTER BY NEGLIGENCE	01B	М												
		F												
RAPE BY FORCE	02	М												
		F												
ROBBERY	03	М												
		F												
AGGRAVATED ASSAULT	04	М						1	1	3				
		F					1	1	2					
BURGLARY	05	М												
		F												
LARCENY	06	М				1			1	4				
		F					1	2	3					
MOTOR VEHICLE THEFT	07	M						_	J					
		F												
OTHER ASSAULTS	08	M				1			1	2				
- THEN NO NOETO		F						1	1					
ARSON	09	M						'						
, moon		F												
FORGERY	10	M												
		F												
FRAUD	11	M												
	''	F												
EMBEZZLEMENT	12	M												
	'-	F												
STOLEN PROPERTY	13	M												
O SELVINO ENT		F												
VANDALISM	14	М												
VALUE ALIGINI	14	F												
WEAPONS	15													
WEAT ONG	15	M												
PROCEITITION	10	F												
PROSTITUTION	16	M												
PROSTITUTION	1.0	F												
PROSTITUTION	16a	M												
		F												<u> </u>

	unaer	18 Year	rs or age	3										
					AC	3E						RACE		
CLASSIFICATIONS OF OFFENSES	UCR	SEX	Under 10	10-12	13-14	15	16	17	тот	WHT	BLK	IND	ASN	PAC
ASSISTING OR PROMOTING PROSTITUTION	16b	М												
		F												
PURCHASING PROSTITUTION	16c	М												
		F												
SEX OFFENSES	17	М												
		F												
DRUG/SALE/MAN	180	М			3	1	4	1	9	10				
		F					1		1					
NARCOTICS	180a	М			3	1	4	1	9	10				
		F					1		1					
MARIJUANA	180b	М												
		F												
SYNTHETIC NARC	180c	М												
		F												
OTHER/NON-NARC	180d	М												
		F												
DRUG/POSSESSION	185	М				1			1	1				
		F												
NARCOTICS	185e	М												
		F												
MARIJUANA	185f	М				1			1	1				
		F												
SYNTHETIC NARC	185g	М												
		F												
OTHER/NON-NARC	185h	М												
		F												
GAMBLING	19	М												
		F												
BOOKMAKING	19a	М												
		F												
NUMBERS	19b	М												
		F												
OTHER GAMBLING	19c	М												
		F												
FAMILY/CHILD	20	М												
		F												
		<u> </u>		ı		·								

		To real			AC	SE .						RACE		
CLASSIFICATIONS OF OFFENSES	UCR	SEX	Under 10	10-12	13-14	15	16	17	тот	WHT	BLK	IND	ASN	PAC
DRIVING INFLUENCE	21	М												
		F												
LIQUOR LAWS	22	М								2				
		F					1	1	2					
DRUNKENNESS	23	М												
		F												
DISORDERLY CONDUCT	24	М												
		F												
VAGRANCY	25	М												
		F												
ALL OTHER	26	М					1		1	1				
		F												
SUSPICION	27	М												
		F												
CURFEW	28	М												
		F												
RUN-AWAYS	29	М												
		F												
HUMAN TRAFFICKING/COMMERCIAL SEX ACTS	30	M												
	0.4	F												
HUMAN TRAFFICKING/INVOLUNTARY SERVITUDE	31	M F												
TOTAL BY SEX		М			3	4	5	2	14	23				
TO THE STOCK		F			3	-7	4	5	9	20				
		<u> </u>					T							
GRAND TOTAL					3	4	9	7	23	23				
OTHER TOTAL						-		<u> </u>	20			<u> </u>		

MONTHLY RETURN OF ARSON OFFENSES KNOWN TO LAW ENFORCEMENT

1	2	3	4	5	6	7	8
PROPERTY CLASSIFICATION	Offenses Reported or Known to Police (Include Unfounded and attempts)	Unfounded, i.e. False or Baseless Complaints	Number of Actual Offenses (Column 2 Minus Column 3) (Include Attempts)	Total Offenses Cleared by Arrest or Exceptional Means (Include Column 6)	Number of Clearances Involving Only Persons Under 18 Years of Age	Offenses Where Structures Uninhabited, Abandoned, or not Normally in Use	Estimated Value of Property Damage
STRUCTURAL							
A. Single Occupancy Residential: Houses, Townhouses, Duplexes, etc.	1		1	1		1	
B. Other Residential: Apartments, Tenements, Flats, Hotels, Motels, Inns, Dormitories, Boarding Houses, etc.							
C. Storage: Barns, Garages, Warehouses, etc.							
D. Industrial/Manufacturing:							
E. Other Commercial: Stores, Restaurants, Offices, etc.							
F. Community/Public: Churches, Jails, Schools, Colleges, Hosptials, etc.							
G. All Other Structure: Out Buildings, Monuments, Buildings Under Constructions, etc.							
TOTAL STRUCTURAL	1		1	1		1	
MOBILE							
H. Motor Vehicles: Automoblies, Trucks, Buses, Motorcycles, etc. UCR Definition							
I. Other Mobile Property: Trailers, Recreational Vehicles, Airplanes, Boats, etc.				1			
TOTAL MOBILE				1			
OTHER							
J. TOTAL OTHER Crops, Timber, Fences, Signs, etc.							
TOTAL OTHER							
GRAND TOTAL	1		1	2		1	

RETURN A - MONTHLY RETURN OF OFFENSES KNOWN TO POLICE

(1)	(2)	(3)	(4)	(5)	(6)
Classification of Offense	Offenses Reported	Unfounded Offenses	Actual Offenses	Offenses Cleared	Juveniles Only
CRIMINAL HOMICIDE					
MURDER/NONNEG MANSLAUGHTER					
MANSLAUGHTER BY NEGLIGENCE					
TOTAL					
FORCIBLE RAPE					
RAPE	23	7	16	7	1
ATTEMPTS TO COMMIT RAPE	2		2	1	
TOTAL	25	7	18	8	1
ROBBERY					
FIREARM					
KNIFE/CUTTING INSTRUMENT					
OTHER DANGEROUS WEAPON	3		3		
STRONG-ARM (HANDS, FISTS)	14	2	12	6	
TOTAL	17	2	15	6	
ASSAULT					
FIREARM	11	2	9	6	
KNIFE OR CUTTING INSTRUMENT	20	1	19	17	1
OTHER DANGEROUS WEAPON	35	1	34	29	1
HANDS, FIST, FEET, AGGRAVATED	39		39	28	2
OTHER ASSAULTS - SIMPLE	515	40	475	396	24
TOTAL	620	44	576	476	28
BURGLARY					
FORCIBLE ENTRY	36		36	13	1
UNLAWFUL ENTRY - NO FORCE	60	1	59	12	1
ATTEMPTED FORCIBLE ENTRY	6		6	2	
TOTAL	102	1	101	27	2
LARCENY-THEFT					
THEFT (EX MOTOR VEHICLE)	972	46	926	254	26
TOTAL	972	46	926	254	26
MOTOR VEHICLE THEFT					
AUTOS	28	5	23	5	2
TRUCKS AND BUSES	9		9	2	
OTHER VEHICLES	4		4	1	
TOTAL	41	5	36	8	2
GRAND TOTAL	1777	105	1672	779	59

PROPERTY STOLEN BY CLASSIFICATION

CLASSIFICATION OF OFFENSES	NUMBER ACTUAL OFFENSES	VALUE OF PROPERTY STOLEN
MURDER/NONNEG MANSLAUGHTER		
FORCIBLE RAPE	18	
ROBBERY		
HIGHWAY (STREET, ALLEYS, ETC.)	8	\$ 3,067
COMMERCIAL HOUSE	1	
GAS OR SERVICE STATION	1	\$ 700
CONVENIENCE STORE	2	\$ 328
RESIDENCE	1	\$ 330
BANK		
MISCELLANEOUS	2	\$ 231
TOTAL ROBBERY	15	\$ 4,656
BURGLARY		
RESIDENCE (DWELLING)		
NIGHT (6PM-6AM)	18	\$ 17,778
DAY (6AM-6PM)	26	\$ 31,219
UNKNOWN	14	\$ 76,698
NON-RESIDENCE (STORE ETC.)		
NIGHT (6PM-6AM)	24	\$ 25,880
DAY (6AM-6PM)	3	\$ 10,660
UNKNOWN	16	\$ 66,854
TOTAL BURGLARY	101	\$ 229,089
LARCENY-THEFT		
\$200 AND OVER	433	\$ 433,376
\$50 TO \$200	241	\$ 24,863
UNDER \$50	252	\$ 4,408
TOTAL	926	\$ 462,647
6X. NATURE OF LARCENIES UNDER ITEM 6		
POCKET-PICKING	1	\$ 50
PURSE-SNATCHING	1	\$ 20
SHOPLIFTING	217	\$ 25,146
FROM MOTOR VEHICLE	174	\$ 95,751
MOTOR VEHICLE PARTS & ACCESSORIES	56	\$ 18,849
BICYCLES	62	\$ 34,561
FROM BUILDING(EX C&H)	259	\$ 162,950
FROM COIN-OP MACHINES	5	\$ 600
ALL OTHER	151	\$ 124,720
TOTAL LARCENY	926	\$ 462,647
MOTOR VEHICLE THEFT	36	\$ 192,381
STOLEN & RECOVERED LOCALLY	36	
STOLEN LOCALLY & RECOVERED OTHER		
TOTAL STOLEN OTHER & RECOVERED LOCAL	36	
STOLEN IN OTHER JURIS & RECOVERED LOCALLY		
TOTAL MOTOR VEHICLE THEFT	36	\$ 192,381
GRAND TOTAL	1096	\$ 888,773

PROPERTY BY TYPE AND VALUE

Type of Property	Monetary Value of Property	Stolen in Your Jurisdiction
(1)	STOLEN (2)	RECOVERED (3)
CURRENCY, NOTES, ETC.	\$ 55,297	\$ 3,307
JEWELRY & PRECIOUS METALS	\$ 118,651	\$ 9,575
CLOTHING AND FURS	\$ 30,183	\$ 9,257
LOCALLY STOLEN MOTOR VEHICLE	\$ 189,239	\$ 167,979
OFFICE EQUIPMENT	\$ 43,197	\$ 8,673
TV, RADIOS, CAMERAS, ETC.	\$ 73,006	\$ 6,939
FIREARMS	\$ 17,453	\$ 4,128
HOUSEHOLD GOODS	\$ 21,755	\$ 1,003
CONSUMABLE GOODS	\$ 24,864	\$ 3,490
LIVESTOCK		
MISCELLANEOUS	\$ 316,417	\$ 70,973
GRAND TOTAL	\$ 890,062	\$ 285,324

LAW ENFORCEMENT OFFICERS KILLED OR ASSAULTED

		Ту	pe of V	/eapon				Туре	of Assig	nment			
	Total		Knife or other	Other	Hands, fists,	Two-	One-o		Detect special	ive or assign.	Otl	her	Officer
	assaults by weapon	Firearm	cutting instru- ment	danger -ous weapon	feet, etc.	officer vehicle	Alone	Asst	Alone	Ast	Alone	Asst	assaults cleared
Type of activity	Α	В	С	D	Е	F	G	Н	1	J	K	L	M
Responding to disturbance calls (family quarrels, person with firearm, etc.	17				17	2	2	12	1				17
2. Burglaries in progress or pursuing burglary suspects													
3. Robberies in progress or pursuing robbery suspects													
4. Attempting other arrests	5				5		1	4					5
5. Civil disorder (riot, mass disobedience, etc.)													
6. Handling, transporting, custody of prisoners	2				2			2					2
7. Investigating suspicious persons or circumstances	2				2			1			1		2
8. Ambush – no warning													
9. Mentally deranged													
10. Traffic pursuits and stops													
11. All other	1				1			1					1
12. TOTAL (1-11)	27				27	2	3	20	1		1		27
13. Number with person injury	7				7								
14. Number without personal injury	20				20	1							

15. Time of assaults	12 AM	2 AM	4 AM	6 AM	8 AM	10 AM	NOON	2 PM	4 PM	6 PM	8 PM	10 PM	UNK
	2	2	5	1	1	1	4	3	3	2	1	2	

								18	Years	s of ag	e and	over												
											GE											RACE		
CLASSIFICATIONS OF OFFENSES	UCR	SE X	18	19	20	21	22	23	24	25 29	30 34	35 39	40 44	45 49	50 54	55 59	60 64	65 OV	тот	WHT	BLK	IND	ASN	PAC
MURDER/NONNEG MANSLAUGHTER	01A	М																						
		F																						
MANSLAUGHTER BY NEGLIGENCE	01B	М																						
		F																						
RAPE BY FORCE	02	М										1		1					2			2		
		F																						
ROBBERY	03	М				1							1						2	1		1		
		F																						
AGGRAVATED ASSAULT	04	М	2		1	2	3	4	2	10	5	3	6	3	2	1			44	19	1	36	1	
		F						1		2	2	2		6					13					
BURGLARY	05	М							1	2		2							5	6				
		F					1												1					
LARCENY	06	М	2	4	4	4	6	4	9	16	14	5	5	4	10	4	2		93	88	4	62	3	
		F	3	1		3		2	2	16	11	8	7	3	4	2	1	1	64					
MOTOR VEHICLE THEFT	07	М					1			1									2	1		1		
		F																						
OTHER ASSAULTS	08	М	3	10	12	4	4	5	7	21	26	13	9	15	11	2	1		143	92	15	87	6	1
		F	3			1	2	2	8	6	9	6	6	6	5	2	1	1	58					
ARSON	09	М	1			1	1	1		5	4	3	2						18	14	2	10		
		F								2			4		2				8					
FORGERY	10	М																						
		F																						
FRAUD	11	М			1	1					1		1				1		5	5	1	5		
		F	1		1					1			1		2				6					
EMBEZZLEMENT	12	М					1			2									3	1	1	1		
		F																						
STOLEN PROPERTY	13	М																						
		F																						
VANDALISM	14	М	2		1	4	1	1	1	6	6	4	2	1	1				30	23	2	10	2	
		F								2	1	2	2						7					
WEAPONS	15	М	1	1			1	1		2	1	4		1			1		13	14		3	1	
		F			1				1		2				1				5					
PROOSTITUTION AND COMMERCIALIZED VICE	16	М																						
		F																						
PROSTITUTION	16a	М																						
		F																						

								10	rear	s of ag		over												
CLASSIFICATIONS OF		SE								25	GE 30	35	40	45	50	55	60	65				RACE		
OFFENSES	UCR	X	18	19	20	21	22	23	24	29	34	39	44	49	54	59	64	OV	тот	WHT	BLK	IND	ASN	PAC
ASSISTING OR PROMOTING PROSTITUTION	16b	М																						
		F																						
PURCHASING PROSTITUTION	16c	М																						
		F																						
SEX OFFENSES	17	М											1		1				2	2				
DRUG/SALE/MAN		F																						
DRUG/SALE/MAN	180	М	2					2	2	2	1			1		1			11	8	1	6	1	
NARCOTICC		F			1		2		1		1								5					
NARCOTICS	180a	M F	1		1		2	1	1	1	1			1		1			7	6		5		
MARIJUANA	180b	М	1		'				1		'								2	1		1		
		F																						
SYNTHETIC NARC	180c	М						1		1									2	1	1		1	
		F							1										1					
OTHER/NON-NARC	180d																							
		F																						
DRUG/POSSESSION	185	М		1		1				6	5	2	1						16	12	2	4	1	
		F						1	1	1									3					
NARCOTICS	185e	М									1								1	1				
		F																						
MARIJUANA	185f	М		1		1				4	2	2							10	5	2	3	1	
		F						1											1					
SYNTHETIC NARC	185g	М								2	1		1						4	5		1		
		F							1	1									2					
OTHER/NON-NARC	185h	М									1								1	1				
		F																						
GAMBLING	19	М																						
		F																						
BOOKMAKING	19a	М																						
		F																						
NUMBERS	19b	М																						
		F																						
OTHER GAMBLING	19c	М																						
		F																						
FAMILY/CHILD	20	М														1			1	1		1		
		F									1								1					

											GE											RACE		
CLASSIFICATIONS OF OFFENSES	UCR	SE X	18	19	20	21	22	23	24	25 29	30 34	35 39	40 44	45 49	50 54	55 59	60 64	65 OV	тот	WHT	BLK	IND	ASN	PAC
DRIVING INFLUENCE	21	М	4	1	5	6	3	11	5	23	5	14	15	11	11	6	5	1	126	134	5	29	6	
		F		2	1	3	1	2	2	7	5	3	8	8	5		1		48					
LIQUOR LAWS	22	М	13	15	12	2		1		2	1		1	1	1				49	40	2	36	1	
		F	13	7	7				1	1	1								30					
DRUNKENNESS	23	М			1					1	4		1		4		1		12	6	1	5		
		F																						
DISORDERLY CONDUCT	24	М	1					1	1	3		2	3		1				12	4		9	1	
		F										1		1					2					
VAGRANCY	25	М																						
		F																						
ALL OTHER	26	М	3	7	8	13	15	10	19	57	46	23	33	38	42	10	3		327	234	13	208	12	3
		F	3	5	7	7	6	4	13	26	21	13	7	8	15	8			143					
SUSPICION	27	М																						
		F																						
HUMAN TRAFFICKING/COMMERCI AL SEX ACTS	30	M																						
		F																						
HUMAN TRAFFICKING/INVOLUNTA RY SERVITUDE	31	M																						
		F																						
TOTAL BY SEX		М	34	39	45	39	36	41	47	159	119	76	81	76	84	25	14	1	916	705	50	516	35	4
		F	23	15	18	14	12	12	29	64	54	35	35	32	34	12	3	2	394					
GRAND TOTAL			57	54	63	53	48	53	76	223	173	111	116	108	118	37	17	3	1310	705	50	516	35	4

	under	18 Year	s or age	=										
					AC	3E						RACE		
CLASSIFICATIONS OF OFFENSES	UCR	SEX	Under 10	10-12	13-14	15	16	17	тот	WHT	BLK	IND	ASN	PAC
MURDER/NONNEG MANSLAUGHTER	01A	М												
		F												
MANSLAUGHTER BY NEGLIGENCE	01B	М												
		F												
RAPE BY FORCE	02	М		1					1	1				
		F												
ROBBERY	03	М												
		F												
AGGRAVATED ASSAULT	04	М			1	2			3	3		1		
		F		1					1					
BURGLARY	05	М				2			2	4				
		F			2				2					
LARCENY	06	М	1		4	1	4	3	13	13		15	2	
		F		3	2	3	2	7	17					
MOTOR VEHICLE THEFT	07	М										1		
		F			1				1					
OTHER ASSAULTS	08	М		1	3	1	2	1	8	8		3	1	
		F			1	1	1	1	4					
ARSON	09	М			2		2	3	7	12		3	2	
		F		1	1	1	3	4	10					
FORGERY	10	М												
		F												
FRAUD	11	М												
		F												
EMBEZZLEMENT	12	М												
		F												
STOLEN PROPERTY	13	М	1			1	1		3	2		3		
		F			2				2					
VANDALISM	14	М		1	1	1	1	4	8	8		1		
		F			1				1					
WEAPONS	15	М												
		F												
PROSTITUTION	16	М												
		F												
PROSTITUTION	16a	М												
		F												
	1	<u>. </u>												

	unaer	18 Yea	rs or age	9										
					AC	3E						RACE		
CLASSIFICATIONS OF OFFENSES	UCR	SEX	Under 10	10-12	13-14	15	16	17	тот	WHT	BLK	IND	ASN	PAC
ASSISTING OR PROMOTING PROSTITUTION	16b	М												
		F												
PURCHASING PROSTITUTION	16c	М												
		F												
SEX OFFENSES	17	М						1	1	1				
		F												
DRUG/SALE/MAN	180	М		1	2			1	4	4				
		F												
NARCOTICS	180a	М												
		F												
MARIJUANA	180b	М		1	2			1	4	4				
		F												
SYNTHETIC NARC	180c	М												
		F												
OTHER/NON-NARC	180d	М												
		F												
DRUG/POSSESSION	185	М			1	2	6	2	11	8	1	3	2	
		F		1		1		1	3					
NARCOTICS	185e	М												
		F												
MARIJUANA	185f	М			1	2	6	2	11	8	1	3	2	
		F		1		1		1	3					
SYNTHETIC NARC	185g	М												
		F												
OTHER/NON-NARC	185h	М												
		F												
GAMBLING	19	М												
		F												
BOOKMAKING	19a	М												
		F												
NUMBERS	19b	М												
		F												
OTHER GAMBLING	19c	М												
		F												
FAMILY/CHILD	20	М												
		F												
											-			

	undor	18 Year	o or ag			_						D 4 6 5		
			Under		AC							RACE		
CLASSIFICATIONS OF OFFENSES	UCR	SEX	10	10-12	13-14	15	16	17	тот	WHT	BLK	IND	ASN	PAC
DRIVING INFLUENCE	21	М												
		F												
LIQUOR LAWS	22	М				2	2	12	16	12	1	13	2	
		F			4		2	6	12					
DRUNKENNESS	23	М												
		F												
DISORDERLY CONDUCT	24	М												
		F												
VAGRANCY	25	М												
		F												
ALL OTHER	26	М			2	1	5	2	10	8		4	1	
		F			1	1		2	4					
SUSPICION	27	М												
		F												
CURFEW	28	М												
		F												
RUN-AWAYS	29	М												
		F												
HUMAN TRAFFICKING/COMMERCIAL SEX ACTS	30	М												
		F												
HUMAN TRAFFICKING/INVOLUNTARY SERVITUDE	31	М												
		F												
		<u> </u>												
TOTAL BY SEX		М	2	4	16	13	23	29	87	84	2	47	10	
101121321		F		6	15	7	8	21	57	04		71	10	
				U	10	,	l °		31					
CRAND TOTAL			_	40	24	20	94	5 0	444	0.4	_	47	40	
GRAND TOTAL	<u> </u>	<u> </u>	2	10	31	20	31	50	144	84	2	47	10	

MONTHLY RETURN OF ARSON OFFENSES KNOWN TO LAW ENFORCEMENT

1	2	3	4	5	6	7	8
PROPERTY CLASSIFICATION	Offenses Reported or Known to Police (Include Unfounded and attempts)	Unfounded, i.e. False or Baseless Complaints	Number of Actual Offenses (Column 2 Minus Column 3) (Include Attempts)	Total Offenses Cleared by Arrest or Exceptional Means (Include Column 6)	Number of Clearances Involving Only Persons Under 18 Years of Age	Offenses Where Structures Uninhabited, Abandoned, or not Normally in Use	Estimated Value of Property Damage
STRUCTURAL							
A. Single Occupancy Residential: Houses, Townhouses, Duplexes, etc.	3		3	2		1	\$5,020
B. Other Residential: Apartments, Tenements, Flats, Hotels, Motels, Inns, Dormitories, Boarding Houses, etc.	1		1	1	1		
C. Storage: Barns, Garages, Warehouses, etc.							
D. Industrial/Manufacturing:							
E. Other Commercial: Stores, Restaurants, Offices, etc.							
F. Community/Public: Churches, Jails, Schools, Colleges, Hosptials, etc.							
G. All Other Structure: Out Buildings, Monuments, Buildings Under Constructions, etc.							
TOTAL STRUCTURAL	4		4	3	1	1	\$5,020
MOBILE							
H. Motor Vehicles: Automoblies, Trucks, Buses, Motorcycles, etc. UCR Definition	1		1				\$6,762
I. Other Mobile Property: Trailers, Recreational Vehicles, Airplanes, Boats, etc.							
TOTAL MOBILE	1		1				\$6,762
OTHER							
J. TOTAL OTHER Crops, Timber, Fences, Signs, etc.	5		5	2		1	\$1,000
TOTAL OTHER	5		5	2		1	\$1,000
GRAND TOTAL	10		10	5	1	2	\$12,782

RETURN A - MONTHLY RETURN OF OFFENSES KNOWN TO POLICE

(1)	(2)	(3)	(4)	(5)	(6)
Classification of Offense	Offenses Reported	Unfounded Offenses	Actual Offenses	Offenses Cleared	Juveniles Only
CRIMINAL HOMICIDE					
MURDER/NONNEG MANSLAUGHTER					
MANSLAUGHTER BY NEGLIGENCE					
TOTAL					
FORCIBLE RAPE					
RAPE	19	13	6	10	4
ATTEMPTS TO COMMIT RAPE					
TOTAL	19	13	6	10	4
ROBBERY					
FIREARM	1		1	1	
KNIFE/CUTTING INSTRUMENT					
OTHER DANGEROUS WEAPON	1	1			
STRONG-ARM (HANDS, FISTS)					
TOTAL	2	1	1	1	
ASSAULT					
FIREARM	5		5	5	
KNIFE OR CUTTING INSTRUMENT	3		3	2	
OTHER DANGEROUS WEAPON	7		7	6	1
HANDS, FIST, FEET, AGGRAVATED	10	2	8		
OTHER ASSAULTS - SIMPLE	129	25	104	74	12
TOTAL	154	27	127	87	13
BURGLARY					
FORCIBLE ENTRY	26	2	24	7	1
UNLAWFUL ENTRY - NO FORCE	18	3	15	6	
ATTEMPTED FORCIBLE ENTRY	8		8	2	
TOTAL	52	5	47	15	1
LARCENY-THEFT					
THEFT (EX MOTOR VEHICLE)	267	31	236	96	14
TOTAL	267	31	236	96	14
MOTOR VEHICLE THEFT					
AUTOS	18	2	16	6	
TRUCKS AND BUSES	1	1			
OTHER VEHICLES	2		2	1	
TOTAL	21	3	18	7	
GRAND TOTAL	515	80	435	216	32

PROPERTY STOLEN BY CLASSIFICATION

CLASSIFICATION OF OFFENSES	NUMBER ACTUAL OFFENSES	VALUE OF PROPERTY STOLEN
MURDER/NONNEG MANSLAUGHTER		
FORCIBLE RAPE	6	
ROBBERY		
HIGHWAY (STREET, ALLEYS, ETC.)	1	
COMMERCIAL HOUSE		
GAS OR SERVICE STATION		
CONVENIENCE STORE		
RESIDENCE		
BANK		
MISCELLANEOUS	0	
TOTAL ROBBERY	1	
BURGLARY		
RESIDENCE (DWELLING)		
NIGHT (6PM-6AM)	36	\$ 46,001
DAY (6AM-6PM)	1	\$ 1,410
UNKNOWN	1	\$ 450
NON-RESIDENCE (STORE ETC.)		
NIGHT (6PM-6AM)	8	\$ 2,542
DAY (6AM-6PM)		
UNKNOWN	1	\$ 1,280
TOTAL BURGLARY	47	\$ 51,683
LARCENY-THEFT		
\$200 AND OVER	72	\$ 70,163
\$50 TO \$200	42	\$ 5,131
UNDER \$50	122	\$ 563
TOTAL	236	\$ 75,857
6X. NATURE OF LARCENIES UNDER ITEM 6		
POCKET-PICKING		
PURSE-SNATCHING	2	\$ 400
SHOPLIFTING	65	\$ 8,736
FROM MOTOR VEHICLE	30	\$ 12,679
MOTOR VEHICLE PARTS & ACCESSORIES	2	\$ 900
BICYCLES	13	\$ 4,124
FROM BUILDING(EX C&H)	87	\$ 43,945
FROM COIN-OP MACHINES	1	
ALL OTHER	36	\$ 5,073
TOTAL LARCENY	236	\$ 75,857
MOTOR VEHICLE THEFT	18	\$ 86,026
STOLEN & RECOVERED LOCALLY	4	
STOLEN LOCALLY & RECOVERED OTHER	6	
TOTAL STOLEN OTHER & RECOVERED LOCAL	10	
STOLEN IN OTHER JURIS & RECOVERED LOCALLY	1	
TOTAL MOTOR VEHICLE THEFT	18	\$ 86,026
GRAND TOTAL	308	\$ 213,566

PROPERTY BY TYPE AND VALUE

Type of Property	Monetary Value of Property	Stolen in Your Jurisdiction
(1)	STOLEN (2)	RECOVERED (3)
CURRENCY, NOTES, ETC.	\$ 18,899	
JEWELRY & PRECIOUS METALS	\$ 5,525	\$ 100
CLOTHING AND FURS	\$ 2,391	\$ 1,096
LOCALLY STOLEN MOTOR VEHICLE	\$ 107,500	\$ 49,300
OFFICE EQUIPMENT	\$ 3,538	\$ 6
TV, RADIOS, CAMERAS, ETC.	\$ 3,140	\$ 1,003
FIREARMS	\$ 10,828	\$ 2,200
HOUSEHOLD GOODS	\$ 4,716	\$ 1,902
CONSUMABLE GOODS	\$ 2,740	\$ 993
LIVESTOCK		
MISCELLANEOUS	\$ 54,289	\$ 12,527
GRAND TOTAL	\$ 213,566	\$ 69,127

								18	Years	s of ag	e and	over												
											GE										ı	RACE		
CLASSIFICATIONS OF OFFENSES	UCR	SE X	18	19	20	21	22	23	24	25 29	30 34	35 39	40 44	45 49	50 54	55 59	60 64	65 OV	тот	WHT	BLK	IND	ASN	PAC
MURDER/NONNEG MANSLAUGHTER	01A	М																						
		F																						
MANSLAUGHTER BY NEGLIGENCE	01B	М																						
		F																						
RAPE BY FORCE	02	М												1		1			2	2				
		F																						
ROBBERY	03	М								1									1	1				
		F																						
AGGRAVATED ASSAULT	04	М							1	2	2	1		1	1	2			10	8	1	1	1	
		F										1							1					
BURGLARY	05	М	2			1		1		4	2	2							12	13		3		
		F					2			1	1								4					
LARCENY	06	М	2		3	2	4	3	1	12	6	4	2	4	1	1			45	71	1	4	1	
		F		1	1	1	1	5		8	7	3	1	1	1	2			32					
MOTOR VEHICLE THEFT	07	М		1		1				1									3	2		2	1	
		F							1			1							2					
OTHER ASSAULTS	08	М		2	1		1	2		9	2	4	3	1	1		1		27	29		4	1	
		F			1					4	2								7					
ARSON	09	М																						
		F																						
FORGERY	10	М										1	1						2	2				
		F																						
FRAUD	11	М																						
		F																						
EMBEZZLEMENT	12	М																						
		F																						
STOLEN PROPERTY	13	M																						
		F																						
VANDALISM	14	М		1						1	3	2	1		1				9	10	1			
		F								2									2					
WEAPONS	15	М				2			1	3	4		1	2					13	15				
		F								1			1						2					
PROOSTITUTION AND COMMERCIALIZED VICE	16	М																		3				
		F		1	1									1					3					
PROSTITUTION	16a	М																		3				
		F		1	1									1					3					

							, -	18	Years	s of ag	e and	lover												
										Δ	GE											RACE		
CLASSIFICATIONS OF OFFENSES	UCR	SE X	18	19	20	21	22	23	24	25 29	30 34	35 39	40 44	45 49	50 54	55 59	60 64	65 OV	тот	WHT	BLK	IND	ASN	PAC
ASSISTING OR PROMOTING PROSTITUTION	16b	М																						
		F																						
PURCHASING PROSTITUTION	16c	М																						
		F																						
SEX OFFENSES	17	М																						
		F																						
DRUG/SALE/MAN	180	М		1			1			1									3	5				
		F									1	1							2					
NARCOTICS	180a	М																						
		F																						
MARIJUANA	180b	М					1			1									2	2				
		F																						
SYNTHETIC NARC	180c	М		1															1	3				
		F									1	1							2					
OTHER/NON-NARC	180d	М																						
		F																						
DRUG/POSSESSION	185	М	2	4	4	1	5	6	3	9	6	5	9	3	4	1			62	70		9		
		F					3	1	2	4	6			1					17					
NARCOTICS	185e	М																						
		F																						
MARIJUANA	185f	М	2	2	3		4	5	2	5	2	5	6	2	3	1			42	46		4		
		F					1	1	2	2	2								8					
SYNTHETIC NARC	185g	М		1			1	1	1	2	3		1		1				11	16		3		
		F					1			2	4			1					8					
OTHER/NON-NARC	185h	М		1	1	1				2	1		2	1					9	8		2		
		F					1												1					
GAMBLING	19	М																						
		F																						
BOOKMAKING	19a	М																						
		F																						
NUMBERS	19b	М																						
		F																						
OTHER GAMBLING	19c	М																						
		F																						
FAMILY/CHILD	20	М				2		1				2							5	9		3		
		F								1		2	4						7					

										A	GE											RACE		
CLASSIFICATIONS OF OFFENSES	UCR	SE X	18	19	20	21	22	23	24	25 29	30 34	35 39	40 44	45 49	50 54	55 59	60 64	65 OV	тот	WHT	BLK	IND	ASN	PAC
DRIVING INFLUENCE	21	М		1	2			1	2	9	5	3	3	4	2	1	1	3	37	54		3		
		F	1			1			2	4	3	1	1	4	1	1	1		20					
LIQUOR LAWS	22	М	3	5						1				2					11	17		1		
		F	2	2	3														7					
DRUNKENNESS	23	М																						
		F																						
DISORDERLY CONDUCT	24	М					1	1	1	3	1		3			1			11	13		4		
		F				1		1	1					1	2				6					
VAGRANCY	25	М																						
		F																						
ALL OTHER	26	М	6	6	5	13	10	8	7	32	30	16	11	12	11	3		3	173	216	3	33	3	
		F	2	1		3	5	5	2	19	12	6	6	5	5	8	3		82					
SUSPICION	27	М																						
		F																						
HUMAN TRAFFICKING/COMMERCI AL SEX ACTS	30	М																						
		F																						
HUMAN TRAFFICKING/INVOLUNTA RY SERVITUDE	31	М																						
		F																						
TOTAL BY SEX		М	15	21	15	22	22	23	16	88	61	40	34	30	21	10	2	6	426	543	6	67	7	
		F	5	6	7	6	11	12	8	44	32	15	13	14	9	11	4		197					
GRAND TOTAL			20	26	21	28	33	35	24	132	93	55	47	43	30	21	6	6	620	540	6	67	7	

	unaer	18 Year	s or age	=										
					AC	3E						RACE		
CLASSIFICATIONS OF OFFENSES	UCR	SEX	Under 10	10-12	13-14	15	16	17	тот	WHT	BLK	IND	ASN	PAC
MURDER/NONNEG MANSLAUGHTER	01A	М												
		F												
MANSLAUGHTER BY NEGLIGENCE	01B	М												
		F												
RAPE BY FORCE	02	М				1		1	2	1		1		
		F												
ROBBERY	03	М												
		F												
AGGRAVATED ASSAULT	04	М									1			
		F						1	1					
BURGLARY	05	М					1	2	3	4				
		F				1			1					
LARCENY	06	М			1	4	3	3	11	14				
		F			2	1			3					
MOTOR VEHICLE THEFT	07	М												
		F												
OTHER ASSAULTS	08	М			2		1	1	4	5		1		
		F				1	1		2					
ARSON	09	М												
		F												
FORGERY	10	М												
		F												
FRAUD	11	М												
		F												
EMBEZZLEMENT	12	М												
		F												
STOLEN PROPERTY	13	М												
		F												
VANDALISM	14	М						1	1	1				
		F												
WEAPONS	15	М												
		F												
PROSTITUTION	16	М												
		F												
PROSTITUTION	16a	М												
		F												
	1	<u> </u>												<u> </u>

	unaer	18 Year	rs or age	9										
					AC	3E						RACE		
CLASSIFICATIONS OF OFFENSES	UCR	SEX	Under 10	10-12	13-14	15	16	17	тот	WHT	BLK	IND	ASN	PAC
ASSISTING OR PROMOTING PROSTITUTION	16b	М												
		F												
PURCHASING PROSTITUTION	16c	М												
		F												
SEX OFFENSES	17	М	1						1	1				
		F												
DRUG/SALE/MAN	180	М												
		F												
NARCOTICS	180a	М												
		F												
MARIJUANA	180b	М												
		F												
SYNTHETIC NARC	180c	М												
		F												
OTHER/NON-NARC	180d	М												
		F												
DRUG/POSSESSION	185	М			2	1	1	2	6	9				
		F					1	2	3					
NARCOTICS	185e	М												
		F												
MARIJUANA	185f	М			2	1	1	2	6	8				
		F					1	1	2					
SYNTHETIC NARC	185g	М												
		F												
OTHER/NON-NARC	185h	М								1				
		F						1	1					
GAMBLING	19	М												
		F												
BOOKMAKING	19a	М												
		F												
NUMBERS	19b	М												
		F												
OTHER GAMBLING	19c	М												
		F												
FAMILY/CHILD	20	М												
		F												

		To real			AC	3E						RACE		
CLASSIFICATIONS OF OFFENSES	UCR	SEX	Under 10	10-12	13-14	15	16	17	тот	WHT	BLK	IND	ASN	PAC
DRIVING INFLUENCE	21	М						1	1	1				
		F												
LIQUOR LAWS	22	М				1	1		2	7				
		F				2	1	2	5					
DRUNKENNESS	23	М												
		F												
DISORDERLY CONDUCT	24	М												
		F												
VAGRANCY	25	М												
		F												
ALL OTHER	26	М				2	1	1	4	6	1			
		F						3	3					
SUSPICION	27	М												
		F												
CURFEW	28	М												
		F												
RUN-AWAYS	29	М					1		1	1				
		F												
HUMAN TRAFFICKING/COMMERCIAL SEX ACTS	30	М												
		F												
HUMAN TRAFFICKING/INVOLUNTARY SERVITUDE	31	M												
		F												
TOTAL BY SEX		N4	4		F	C	9	10	26	E 0	0			
TOTAL DI SEA		M F	1		5 2	9 5		12	36	50	2	2		
		 				э	3	8	18					
GRAND TOTAL			1		7	14	12	20	54	50	2	2		
GRAND TOTAL	!	<u> </u>	<u> </u>			14	12	∠∪	34	30			<u> </u>	<u> </u>

RETURN A - MONTHLY RETURN OF OFFENSES KNOWN TO POLICE

(1)	(2)	(3)	(4)	(5)	(6)
Classification of Offense	Offenses Reported	Unfounded Offenses	Actual Offenses	Offenses Cleared	Juveniles Only
CRIMINAL HOMICIDE					
MURDER/NONNEG MANSLAUGHTER					
MANSLAUGHTER BY NEGLIGENCE					
TOTAL					
FORCIBLE RAPE					
RAPE	4		4	1	1
ATTEMPTS TO COMMIT RAPE					
TOTAL	4		4	1	1
ROBBERY					
FIREARM	1		1	1	
KNIFE/CUTTING INSTRUMENT					
OTHER DANGEROUS WEAPON					
STRONG-ARM (HANDS, FISTS)	1	1			
TOTAL	2	1	1	1	
ASSAULT					
FIREARM	5		5	3	
KNIFE OR CUTTING INSTRUMENT	15		15	11	
OTHER DANGEROUS WEAPON	6		6	4	
HANDS, FIST, FEET, AGGRAVATED	1		1	1	
OTHER ASSAULTS - SIMPLE	95		95	89	5
TOTAL	122		122	108	5
BURGLARY					
FORCIBLE ENTRY	7	1	6	2	
UNLAWFUL ENTRY - NO FORCE	9		9	2	
ATTEMPTED FORCIBLE ENTRY					
TOTAL	16	1	15	4	
LARCENY-THEFT					
THEFT (EX MOTOR VEHICLE)	273	17	256	75	4
TOTAL	273	17	256	75	4
MOTOR VEHICLE THEFT					1
AUTOS	3		3	1	
TRUCKS AND BUSES	1		1	1	
OTHER VEHICLES	2		2		
TOTAL	6		6	2	
GRAND TOTAL	423	19	404	191	10

PROPERTY STOLEN BY CLASSIFICATION

CLASSIFICATION OF OFFENSES	NUMBER ACTUAL OFFENSES	VALUE OF PROPERTY STOLEN
MURDER/NONNEG MANSLAUGHTER		
FORCIBLE RAPE	3	
ROBBERY		
HIGHWAY (STREET, ALLEYS, ETC.)		
COMMERCIAL HOUSE		
GAS OR SERVICE STATION		
CONVENIENCE STORE		
RESIDENCE	1	
BANK		
MISCELLANEOUS		
TOTAL ROBBERY	1	
BURGLARY		
RESIDENCE (DWELLING)		
NIGHT (6PM-6AM)	4	\$ 5,756
DAY (6AM-6PM)	5	\$ 4,505
UNKNOWN	2	\$ 3,100
NON-RESIDENCE (STORE ETC.)		
NIGHT (6PM-6AM)	2	\$ 3,540
DAY (6AM-6PM)		
UNKNOWN	2	\$ 17,968
TOTAL BURGLARY	15	\$ 34,869
LARCENY-THEFT		
\$200 AND OVER	126	\$ 82,815
\$50 TO \$200	66	\$ 6,850
UNDER \$50	64	\$ 3,354
TOTAL	256	\$ 93,019
6X. NATURE OF LARCENIES UNDER ITEM 6		
POCKET-PICKING		
PURSE-SNATCHING		
SHOPLIFTING	56	\$ 3,640
FROM MOTOR VEHICLE	48	\$ 20,406
MOTOR VEHICLE PARTS & ACCESSORIES	6	\$ 1,485
BICYCLES	8	\$ 2,380
FROM BUILDING(EX C&H)	80	\$ 34,432
FROM COIN-OP MACHINES	5	\$ 1,880
ALL OTHER	53	\$ 28,796
TOTAL LARCENY	256	\$ 93,019
MOTOR VEHICLE THEFT	6	\$ 12,500
STOLEN & RECOVERED LOCALLY	5	
STOLEN LOCALLY & RECOVERED OTHER		
TOTAL STOLEN OTHER & RECOVERED LOCAL	5	
STOLEN IN OTHER JURIS & RECOVERED LOCALLY		
TOTAL MOTOR VEHICLE THEFT	6	\$ 12,500
GRAND TOTAL	281	\$ 140,388

PROPERTY BY TYPE AND VALUE

Type of Property	Monetary Value of Property	Stolen in Your Jurisdiction
(1)	STOLEN (2)	RECOVERED (3)
CURRENCY, NOTES, ETC.	\$ 10,865	\$ 426
JEWELRY & PRECIOUS METALS	\$ 42,950	\$ 12,542
CLOTHING AND FURS	\$ 5,332	\$ 1,607
LOCALLY STOLEN MOTOR VEHICLE	\$ 12,500	\$ 9,358
OFFICE EQUIPMENT	\$ 4,650	\$ 1,108
TV, RADIOS, CAMERAS, ETC.	\$ 8,313	\$ 1,270
FIREARMS	\$ 7,523	\$ 6,538
HOUSEHOLD GOODS	\$ 129	\$ 68
CONSUMABLE GOODS	\$ 3,345	\$ 522
LIVESTOCK		
MISCELLANEOUS	\$ 44,780	\$ 22,004
GRAND TOTAL	\$ 140,387	\$ 55,443

LAW ENFORCEMENT OFFICERS KILLED OR ASSAULTED

		Ту	pe of W	/eapon				Туре	of Assig	nment			
	Total		Knife or other	Other	Hands, fists,	Two-	One-o veh		Detect special	ive or assign.	Otl	her	Officer
	assaults by weapon	Firearm	cutting instru- ment	danger -ous weapon	feet, etc.	officer vehicle	Alone	Asst	Alone	Ast	Alone	Asst	assaults cleared
Type of activity	А	В	С	D	Е	F	G	Н	_	J	K	L	M
Responding to disturbance calls (family quarrels, person with firearm, etc.	1			1				1					1
2. Burglaries in progress or pursuing burglary suspects													
3. Robberies in progress or pursuing robbery suspects													
4. Attempting other arrests													
5. Civil disorder (riot, mass disobedience, etc.)													
6. Handling, transporting, custody of prisoners													
7. Investigating suspicious persons or circumstances													
8. Ambush – no warning													
9. Mentally deranged													
10. Traffic pursuits and stops													
11. All other	1				1			1					1
12. TOTAL (1-11)	2			1	1			2					2
13. Number with person injury	2			1	1								
14. Number without personal injury													

15. Time of assaults	12 AM	2 AM	4 AM	6 AM	8 AM	10 AM	NOON	2 PM	4 PM	6 PM	8 PM	10 PM	UNK
			1									1	

								10	- rear	s or ag		0.00										DAGE		
CLASSIFICATIONS OF		SE								25	GE 30	35	40	45	50	55	60	65				RACE		
OFFENSES MURDER/NONNEG	UCR	Х	18	19	20	21	22	23	24	29	34	39	44	49	54	59	64	OV	тот	WHT	BLK	IND	ASN	PAC
MANSLAUGHTER	01A	М																						
1444101 411011 75 5 57		F																						
MANSLAUGHTER BY NEGLIGENCE	01B	М																						
		F																						
RAPE BY FORCE	02	М																						
		F																						
ROBBERY	03	М		1										1					2	2				
		F																						
AGGRAVATED ASSAULT	04	М		2				1			3	2	1	1					10	9	1	6		
		F						1		1	1	2			1				6					
BURGLARY	05	М						1			1	1	1						4	4		1		
		F								1									1					
LARCENY	06	М	5	1	1	1	2	1	4	7	4	5		3	1	2			37	41		21	1	
		F	2		1	2				11	2	3	5						26					
MOTOR VEHICLE THEFT	07	М									1								1			1		
		F																						
OTHER ASSAULTS	08	М	1	2	1	4	1	2	3	5	14	5	11	8	3	2	1		63	52	3	32	2	
		F		1	1					5	4	1	10	2	1	1			26					
ARSON	09	М																						
		F																						
FORGERY	10	М																						
		F																						
FRAUD	11	М								1	1						1		3	2	1	1		
		F								1									1					
EMBEZZLEMENT	12	М																				1		
		F			1														1					
STOLEN PROPERTY	13	М																						
		F																						
VANDALISM	14	М							1	1	2		2	1					7	5		3		
		F								1									1					
WEAPONS	15	М		1								1				1			3	3				
		F																						
PROSTITUTION	16	М																						
		F																						
PROSTITUTION	16a	М																						
		F																						
L		<u>'</u>	I	L		<u> </u>	I	I	L	L	<u> </u>	<u> </u>		<u> </u>	<u> </u>		<u> </u>			I	<u> </u>			

								10	rear	s of ag	e and	over												
OLARGIFICATIONS OF										_	GE	0.5	40	45	L 50		cc	0.5				RACE		
CLASSIFICATIONS OF OFFENSES	UCR	SE X	18	19	20	21	22	23	24	25 29	30 34	35 39	40 44	45 49	50 54	55 59	60 64	65 OV	тот	WHT	BLK	IND	ASN	PAC
ASSISTING OR PROMOTING PROSTITUTION	16b	М																						
		F																						
PURCHASING PROSTITUTION	16c	М																						
	-	F																						
SEX OFFENSES	17	M									1								1	1				
DRUG/SALE/MAN	100	F				2	4			4	2		4	2	3				45	22	4	4		
	180	M F		1			1	1	1	5	1		4	1	1				15 12	22	1	4		
NARCOTICS	180a	М		-			1			_	1				-				2	4				
		F								2									2					
MARIJUANA	180b	М												1	2				3	4		1		
		F		1			1												2					
SYNTHETIC NARC	180c	М				2				1	1		4	1	1				10	14	1	3		
		F						1	1	3	1			1	1				8					
OTHER/NON-NARC	180d	М																						
		F																						
DRUG/POSSESSION	185	М	1	3		1	1		1	5	3	2		2		1	2	1	23	25	2	7		
		F				2	1			5		1	1	1					11					
NARCOTICS	185e	М								1	1								2	2		1		
		F											1						1					
MARIJUANA	185f	М	1	3			1		1	4	1	1		1		1	1	1	16	15	1	4		
		F					1			3									4					
SYNTHETIC NARC	185g	М				1						1					1		3	6	1	2		
		F				2				2		1		1					6					
OTHER/NON-NARC	185h	М									1			1					2	2				
		F																						
GAMBLING	19	М																						
		F																						
BOOKMAKING	19a	М																						
	-	F																						
NUMBERS	19b	М																						
		F																						
OTHER GAMBLING	19c	М																						
		F																						
FAMILY/CHILD	20	М																						
		F																						

										Α	GE											RACE		
CLASSIFICATIONS OF OFFENSES	UCR	SE X	18	19	20	21	22	23	24	25 29	30 34	35 39	40 44	45 49	50 54	55 59	60 64	65 OV	тот	WHT	BLK	IND	ASN	PAC
DRIVING INFLUENCE	21	М	1	1	1	1	2	1		7	5	4	2	3	3	5			36	29	2	6	3	
		F									1	2		1					4					
LIQUOR LAWS	22	М	3	1							1		1	2	2				10	9		4		
		F	2	1															3					
DRUNKENNESS	23	М																		1				
		F												1					1					
DISORDERLY CONDUCT	24	М				3			1	4	2	2	4	5	9		8		38	23	1	16	1	
		F											1	1			1		3					
VAGRANCY	25	М																						
		F																						
ALL OTHER	26	М	1	8	4	2	4	5	6	9	19	13	18	9	14	2	2	2	118	93	6	50	5	
		F	1		2		4	3	2	12	2	6		3				1	36					
SUSPICION	27	М																						
		F																						
HUMAN TRAFFICKING/COMMERCI AL SEX ACTS	30	M																						
		F																						
HUMAN TRAFFICKING/INVOLUNTA RY SERVITUDE	31	M																						
		F																						
TOTAL BY SEX		М	12	20	7	14	11	11	16	40	59	35	44	37	35	13	14	3	371	321	17	153	12	
		F	5	3	5	4	6	5	3	42	11	15	17	10	3	1	1	1	132					
GRAND TOTAL			17	23	12	18	17	16	19	82	70	50	61	47	38	14	15	4	503	321	17	153	12	

	under	18 Year	s of age	3										
					AC	3E						RACE		
CLASSIFICATIONS OF OFFENSES	UCR	SEX	Under 10	10-12	13-14	15	16	17	тот	WHT	BLK	IND	ASN	PAC
MURDER/NONNEG MANSLAUGHTER	01A	М												
		F												
MANSLAUGHTER BY NEGLIGENCE	01B	М												
		F												
RAPE BY FORCE	02	М												
		F												
ROBBERY	03	М												
		F												
AGGRAVATED ASSAULT	04	М												
		F												
BURGLARY	05	М				1			1	1				
		F												
LARCENY	06	М				1	1	2	4	3		2		
		F						1	1					
MOTOR VEHICLE THEFT	07	М					1		1			1		
		F												
OTHER ASSAULTS	08	М										1		
		F						1	1					
ARSON	09	М												
		F												
FORGERY	10	М												
		F												
FRAUD	11	М												
		F												
EMBEZZLEMENT	12	М												
		F												
STOLEN PROPERTY	13	М												
		F												
VANDALISM	14	М	1						1	1				
		F												
WEAPONS	15	М												
		F												
PROSTITUTION	16	М												
		F												
PROSTITUTION	16a	М												
		F												
		<u> </u>												<u> </u>

	unaer	18 Year	rs or age	9										
					AC	3E						RACE		
CLASSIFICATIONS OF OFFENSES	UCR	SEX	Under 10	10-12	13-14	15	16	17	тот	WHT	BLK	IND	ASN	PAC
ASSISTING OR PROMOTING PROSTITUTION	16b	М												
		F												
PURCHASING PROSTITUTION	16c	М												
		F												
SEX OFFENSES	17	М					1		1	1				
		F												
DRUG/SALE/MAN	180	М												
		F												
NARCOTICS	180a	М												
		F												
MARIJUANA	180b	М												
		F												
SYNTHETIC NARC	180c	М												
		F												
OTHER/NON-NARC	180d	М												
		F												
DRUG/POSSESSION	185	М				1		1	2	2				
		F												
NARCOTICS	185e	М												
		F												
MARIJUANA	185f	М				1		1	2	2				
		F												
SYNTHETIC NARC	185g	М												
		F												
OTHER/NON-NARC	185h	М												
		F												
GAMBLING	19	М												
		F												
BOOKMAKING	19a	М												
		F												
NUMBERS	19b	М												
		F												
OTHER GAMBLING	19c	М												
		F												
FAMILY/CHILD	20	М								1				
		F						1	1					

	under				AC	SE.						RACE		
CLASSIFICATIONS OF OFFENSES	UCR	SEX	Under 10	10-12	13-14	15	16	17	тот	WHT	BLK	IND	ASN	PAC
DRIVING INFLUENCE	21	М												
		F												
LIQUOR LAWS	22	М						1	1	1				
		F												
DRUNKENNESS	23	М												
		F												
DISORDERLY CONDUCT	24	М												
		F												
VAGRANCY	25	М												
		F												
ALL OTHER	26	М				1	1	3	5	3		2		
		F												
SUSPICION	27	М												
		F												
CURFEW	28	М												
		F												
RUN-AWAYS	29	М												
		F												
HUMAN TRAFFICKING/COMMERCIAL SEX ACTS	30	М												
		F												
HUMAN TRAFFICKING/INVOLUNTARY SERVITUDE	31	M												
		F												
TOTAL BY SEX		M	1			4	4	7	16	13		6		
		F						3	3					
20.110.727.1			_					4-5	45	4-5				
GRAND TOTAL		<u> </u>	1			4	4	10	19	13	<u> </u>	6		<u> </u>

RETURN A - MONTHLY RETURN OF OFFENSES KNOWN TO POLICE

(1)	(2)	(3)	(4)	(5)	(6)
Classification of Offense	Offenses Reported	Unfounded Offenses	Actual Offenses	Offenses Cleared	Juveniles Only
CRIMINAL HOMICIDE					
MURDER/NONNEG MANSLAUGHTER					
MANSLAUGHTER BY NEGLIGENCE					
TOTAL					
FORCIBLE RAPE					
RAPE	2	1	1		
ATTEMPTS TO COMMIT RAPE					
TOTAL	2	1	1		
ROBBERY					
FIREARM	1		1	1	1
KNIFE/CUTTING INSTRUMENT					
OTHER DANGEROUS WEAPON					
STRONG-ARM (HANDS, FISTS)	3		3	2	
TOTAL	4		4	3	
ASSAULT					
FIREARM	10		10	8	1
KNIFE OR CUTTING INSTRUMENT	23	1	22	17	
OTHER DANGEROUS WEAPON					
HANDS, FIST, FEET, AGGRAVATED	46	6	40	28	2
OTHER ASSAULTS - SIMPLE	85	7	78	18	
TOTAL	164	14	150	71	2
BURGLARY					
FORCIBLE ENTRY	33	1	32	9	
UNLAWFUL ENTRY - NO FORCE	2		2	1	
ATTEMPTED FORCIBLE ENTRY	2		2		
TOTAL	37	1	36	10	
LARCENY-THEFT					
THEFT (EX MOTOR VEHICLE)	246	11	235	42	2
TOTAL	246	11	235	42	2
MOTOR VEHICLE THEFT					
AUTOS	22	3	19	1	
TRUCKS AND BUSES		+			
OTHER VEHICLES					
TOTAL	22	3	19	1	
GRAND TOTAL	475	30	445	127	4

PROPERTY STOLEN BY CLASSIFICATION

CLASSIFICATION OF OFFENSES	NUMBER ACTUAL OFFENSES	VALUE OF PROPERTY STOLEN
MURDER/NONNEG MANSLAUGHTER		
FORCIBLE RAPE	1	
ROBBERY		
HIGHWAY (STREET, ALLEYS, ETC.)		
COMMERCIAL HOUSE	2	
GAS OR SERVICE STATION		
CONVENIENCE STORE		
RESIDENCE	1	
BANK		
MISCELLANEOUS	1	
TOTAL ROBBERY	4	
BURGLARY		
RESIDENCE (DWELLING)		
NIGHT (6PM-6AM)	8	
DAY (6AM-6PM)	6	\$ 2,480
UNKNOWN		
NON-RESIDENCE (STORE ETC.)		
NIGHT (6PM-6AM)	5	\$ 337
DAY (6AM-6PM)	17	\$ 23,421
UNKNOWN		
TOTAL BURGLARY	36	\$ 26,238
LARCENY-THEFT		
\$200 AND OVER	47	\$ 196,011
\$50 TO \$200	13	\$ 1,267
UNDER \$50	176	\$ 2,510
TOTAL	236	\$ 199,788
6X. NATURE OF LARCENIES UNDER ITEM 6		
POCKET-PICKING	1	
PURSE-SNATCHING		
SHOPLIFTING	41	\$ 433
FROM MOTOR VEHICLE	34	\$ 13,330
MOTOR VEHICLE PARTS & ACCESSORIES	2	\$ 1,200
BICYCLES	6	\$ 796
FROM BUILDING(EX C&H)	45	\$ 5,548
FROM COIN-OP MACHINES		
ALL OTHER	107	\$ 178,481
TOTAL LARCENY	236	\$ 199,788
MOTOR VEHICLE THEFT	19	\$ 24,026
STOLEN & RECOVERED LOCALLY	1	
STOLEN LOCALLY & RECOVERED OTHER		
TOTAL STOLEN OTHER & RECOVERED LOCAL	1	
STOLEN IN OTHER JURIS & RECOVERED LOCALLY		
TOTAL MOTOR VEHICLE THEFT	19	\$ 24,026
GRAND TOTAL	296	\$ 250,052

PROPERTY BY TYPE AND VALUE

Type of Property	Monetary Value of Property	Stolen in Your Jurisdiction
(1)	STOLEN (2)	RECOVERED (3)
CURRENCY, NOTES, ETC.	\$ 24,549	\$ 37
JEWELRY & PRECIOUS METALS	\$ 217	\$ 17
CLOTHING AND FURS	\$ 1,209	\$ 38
LOCALLY STOLEN MOTOR VEHICLE	\$ 24,000	\$ 5,000
OFFICE EQUIPMENT	\$ 2,313	\$ 26
TV, RADIOS, CAMERAS, ETC.	\$ 152,780	\$ 145,000
FIREARMS	\$ 4,186	\$ 650
HOUSEHOLD GOODS	\$ 24	\$ 24
CONSUMABLE GOODS	\$ 498	\$ 382
LIVESTOCK		
MISCELLANEOUS	\$ 40,304	\$ 12,000
GRAND TOTAL	\$ 250,080	\$ 163,174

LAW ENFORCEMENT OFFICERS KILLED OR ASSAULTED

		Ту	pe of V	/eapon				Туре	of Assig	nment			
	Total		Knife or other	Other	Hands, fists,	Two-	One-o		Detection Special	tive or assign.	Ot	her	Officer
	assaults by weapon	Firearm	cutting instru- ment	danger -ous weapon	feet, etc.	officer vehicle	Alone	Asst	Alone	Ast	Alone	Asst	assaults cleared
Type of activity	А	В	С	D	Е	F	G	Н	_	J	K	L	М
Responding to disturbance calls (family quarrels, person with firearm, etc.	2			1	1		1	1					2
2. Burglaries in progress or pursuing burglary suspects													
3. Robberies in progress or pursuing robbery suspects													
4. Attempting other arrests													
5. Civil disorder (riot, mass disobedience, etc.)													
6. Handling, transporting, custody of prisoners	1				1			1					1
7. Investigating suspicious persons or circumstances													
8. Ambush – no warning													
9. Mentally deranged													
10. Traffic pursuits and stops													
11. All other	2				2			2					2
12. TOTAL (1-11)	5			1	4		1	4					5
13. Number with person injury	1			1									
14. Number without personal injury	4				4	1							

15. Time of assaults	12 AM	2 AM	4 AM	6 AM	8 AM	10 AM	NOON	2 PM	4 PM	6 PM	8 PM	10 PM	UNK
							1	1	2	1			

								18	Years	s of ag	e and	over												
										Δ	GE											RACE		
CLASSIFICATIONS OF OFFENSES	UCR	SE X	18	19	20	21	22	23	24	25 29	30 34	35 39	40 44	45 49	50 54	55 59	60 64	65 OV	тот	WHT	BLK	IND	ASN	PAC
MURDER/NONNEG MANSLAUGHTER	01A	М																						
		F																						
MANSLAUGHTER BY NEGLIGENCE	01B	М																						
		F																						
RAPE BY FORCE	02	М																						
		F																						
ROBBERY	03	М						1											1	1				
		F																						
AGGRAVATED ASSAULT	04	M			1	3	1	1	2	6	10		6	4	1	1	2		38	32		8	13	
		F			2	1		2		4	3	1		2					15					
BURGLARY	05	М	2				5				2			1		3	1		14	8	1	2	3	
		F																						
LARCENY	06	М		2		1	3	2		7	6	3	2			1	4		31	34	1	6	4	
		F		1		1	1		1	2	1	2	2	1			1	1	14					
MOTOR VEHICLE THEFT	07	М			1	1	1												3	2		1		
		F																						
OTHER ASSAULTS	08	М		2	1				2	1	3	3	4	2		1			19	17	2	7	2	
		F								1	3	1	1	3					9					
ARSON	09	М																						
		F																						
FORGERY	10	M		1															1	1			1	
EDAUD.		F					1												1					
FRAUD	11	М	1							1		1		1					4	2		2		
		F																						
EMBEZZLEMENT	12	М																		1				
STOLEN PROPERTY	13	F						1											1					
	13	M F																						
VANDALISM	14	М			1		1			3	2		3			1			11	9	1	2	2	
		F			'	1				1	1								3	Ŭ	·			
WEAPONS	15	М						1	1	2				1		1			6	7				
	'3	F						-						1					1					
PROSTITUTION	16	М																						
		F																						
PROSTITUTION	16a	М																						
		F																						

								10	rears	s of ag	e and	over												
01.400:=:0.1=:0.1=:0.1=:0.1=:0.1=:0.1=:0.1=:											GE	l cr										RACE		
CLASSIFICATIONS OF OFFENSES	UCR	SE X	18	19	20	21	22	23	24	25 29	30 34	35 39	40 44	45 49	50 54	55 59	60 64	65 OV	тот	WHT	BLK	IND	ASN	PAC
ASSISTING OR PROMOTING PROSTITUTION	16b	М																						
		F																						
PURCHASING PROSTITUTION	16c	М																						
		F																						
SEX OFFENSES	17	М									2								2	2				
DDUG/OAL E/MAAN		F																						
DRUG/SALE/MAN	180	М		1			1			1	2		2	1		3			11	9		2	1	
		F											1						1					
NARCOTICS	180a	М					1				1					1			3	2			1	
		F																						
MARIJUANA	180b	М																						
		F																						
SYNTHETIC NARC	180c	М		1						1	1		2	1		2			8	7		2		
		F											1						1					
OTHER/NON-NARC	180d	М																						
		F																						
DRUG/POSSESSION	185	М	2	3	1			1			1		1	4					13	12	1	2	5	
		F				1		2			3		1						7					
NARCOTICS	185e	М			1														1	2			1	
		F						1					1						2					
MARIJUANA	185f	М	1	3							1		1	2					8	8	1	1	1	
		F				1					2								3					
SYNTHETIC NARC	185g	М	1					1						2					4	2		1	3	
		F						1			1								2					
OTHER/NON-NARC	185h																							
		F																						
GAMBLING	19	М																						
	10	F																						
BOOKMAKING	19a	М																						
	130																							
NUMBERS		F																						
	19b	M																						
OTHER GAMBLING		F																						
OTHER GAMBLING	19c	M																						
		F																						
FAMILY/CHILD	20	М																						
		F																						

										A	GE											RACE		
CLASSIFICATIONS OF OFFENSES	UCR	SE X	18	19	20	21	22	23	24	25 29	30 34	35 39	40 44	45 49	50 54	55 59	60 64	65 OV	тот	WHT	BLK	IND	ASN	PAC
DRIVING INFLUENCE	21	М					3		1	3	5	1	2	6			1		22	23		3	4	
		F				1				4	2	1							8					
LIQUOR LAWS	22	М	6	6	5					3	2	1	22	16		9			70	56	2	29	1	
		F	3	3	2						4		1	5					18					
DRUNKENNESS	23	М								1	2		1						4	2		1	1	
		F																						
DISORDERLY CONDUCT	24	М						2	2		4	3	3	1			1	1	17	15		4	2	
		F					1			1	1			1					4					
VAGRANCY	25	М																						
		F																						
ALL OTHER	26	М	10	9	12	9	15	21	18	66	54	31	55	68		24	13	3	408	381	13	80	83	2
		F	3	3	3	21	13	13	1	21	27	12	5	14	1	6	8		151					
SUSPICION	27	М																						
		F																						
HUMAN TRAFFICKING/COMMERCI AL SEX ACTS	30	M																						
		F																						
HUMAN TRAFFICKING/INVOLUNTA RY SERVITUDE	31	M																						
		F																						
TOTAL BY SEX		М	21	24	22	14	30	29	26	94	95	43	101	105	1	44	22	4	675	614	21	149	122	2
		F	6	7	7	26	16	18	2	34	45	17	11	27	1	6	9	1	233					
GRAND TOTAL			27	31	29	40	46	47	28	128	140	60	112	132	2	50	31	5	908	614	21	149	122	2

	unaer	18 Year	s or age											
					AC	3E						RACE		
CLASSIFICATIONS OF OFFENSES	UCR	SEX	Under 10	10-12	13-14	15	16	17	тот	WHT	BLK	IND	ASN	PAC
MURDER/NONNEG MANSLAUGHTER	01A	М												
		F												
MANSLAUGHTER BY NEGLIGENCE	01B	М												
		F												
RAPE BY FORCE	02	М												
		F												
ROBBERY	03	М												
		F												
AGGRAVATED ASSAULT	04	М								1				
		F		1					1					
BURGLARY	05	М												
		F												
LARCENY	06	М					3		3	2		2		
		F		1					1					
MOTOR VEHICLE THEFT	07	М												
		F												
OTHER ASSAULTS	08	М				1			1			1		
		F												
ARSON	09	М												
		F												
FORGERY	10	М												
		F												
FRAUD	11	М												
		F												
EMBEZZLEMENT	12	М												
		F												
STOLEN PROPERTY	13	М												
		F												
VANDALISM	14	М												
		F												
WEAPONS	15	М												
		F												
PROSTITUTION	16	М												
		F												
PROSTITUTION	16a	М												
		F												
		<u> </u>												<u> </u>

	unaer	18 Year	rs of age)										
					AC	3E						RACE		
CLASSIFICATIONS OF OFFENSES	UCR	SEX	Under 10	10-12	13-14	15	16	17	тот	WHT	BLK	IND	ASN	PAC
ASSISTING OR PROMOTING PROSTITUTION	16b	М												
		F												
PURCHASING PROSTITUTION	16c	М												
		F												
SEX OFFENSES	17	М												
		F												
DRUG/SALE/MAN	180	М												
		F												
NARCOTICS	180a	М												
		F												
MARIJUANA	180b	М												
		F												
SYNTHETIC NARC	180c	М												
		F												
OTHER/NON-NARC	180d	М												
		F												
DRUG/POSSESSION	185	М			1	2	2		5	3			2	
		F												
NARCOTICS	185e	М												
		F												
MARIJUANA	185f	М			1	2	2		5	3			2	
		F												
SYNTHETIC NARC	185g	М												
		F												
OTHER/NON-NARC	185h	М												
		F												
GAMBLING	19	М												
		F												
BOOKMAKING	19a	М												
		F												
NUMBERS	19b	М												
		F												
OTHER GAMBLING	19c	М												
		F												
FAMILY/CHILD	20	М												
		F												
											·			

	undor	To rou	s or age			`E						DAGE		
CLASSIFICATIONS OF OFFICES	шов	05.7	Under	40.46	AC		40	4-	TOT	\A(! : \	DI I	RACE	ACN	Dag
CLASSIFICATIONS OF OFFENSES	UCR		10	10-12	13-14	15	16	17	тот	WHT	BLK	IND	ASN	PAC
DRIVING INFLUENCE	21	М												
		F												
LIQUOR LAWS	22	М				1	1	3	5	9		2	1	
		F			1	2	1	3	7					
DRUNKENNESS	23	М												
		F												
DISORDERLY CONDUCT	24	М												
		F												
VAGRANCY	25	М												
		F												
ALL OTHER	26	М					9	4	13	16		2	4	
		F				1	1	7	9					
SUSPICION	27	М												
		F												
CURFEW	28	М												
		F												
RUN-AWAYS	29	М												
		F												
HUMAN TRAFFICKING/COMMERCIAL SEX ACTS	30	М												
		F												
HUMAN TRAFFICKING/INVOLUNTARY SERVITUDE	31	М												
		F												
TOTAL BY SEX		М			1	4	15	7	27	31		7	7	
		F		2	1	3	2	10	18					
GRAND TOTAL				2	2	7	17	17	45	31		7	7	
	+						<u>''</u>	<u>''</u>	.0	<u> </u>		<u> </u>		

MONTHLY RETURN OF ARSON OFFENSES KNOWN TO LAW ENFORCEMENT

1	2	3	4	5	6	7	8
PROPERTY CLASSIFICATION	Offenses Reported or Known to Police (Include Unfounded and attempts)	Unfounded, i.e. False or Baseless Complaints	Number of Actual Offenses (Column 2 Minus Column 3) (Include Attempts)	Total Offenses Cleared by Arrest or Exceptional Means (Include Column 6)	Number of Clearances Involving Only Persons Under 18 Years of Age	Offenses Where Structures Uninhabited, Abandoned, or not Normally in Use	Estimated Value of Property Damage
STRUCTURAL							
A. Single Occupancy Residential: Houses, Townhouses, Duplexes, etc.							
B. Other Residential: Apartments, Tenements, Flats, Hotels, Motels, Inns, Dormitories, Boarding Houses, etc.							
C. Storage: Barns, Garages, Warehouses, etc.							
D. Industrial/Manufacturing:							
E. Other Commercial: Stores, Restaurants, Offices, etc.							
F. Community/Public: Churches, Jails, Schools, Colleges, Hosptials, etc.							
G. All Other Structure: Out Buildings, Monuments, Buildings Under Constructions, etc.							
TOTAL STRUCTURAL							
MOBILE							
H. Motor Vehicles: Automoblies, Trucks, Buses, Motorcycles, etc. UCR Definition	2		2			2	\$1,500
I. Other Mobile Property: Trailers, Recreational Vehicles, Airplanes, Boats, etc.							
TOTAL MOBILE	2		2			2	\$1,500
OTHER							
J. TOTAL OTHER Crops, Timber, Fences, Signs, etc.							
TOTAL OTHER							
GRAND TOTAL	2		2			2	\$1,500

RETURN A - MONTHLY RETURN OF OFFENSES KNOWN TO POLICE

(1)	(2)	(3)	(4)	(5)	(6)
Classification of Offense	Offenses Reported	Unfounded Offenses	Actual Offenses	Offenses Cleared	Juveniles Only
CRIMINAL HOMICIDE					
MURDER/NONNEG MANSLAUGHTER					
MANSLAUGHTER BY NEGLIGENCE					
TOTAL					
FORCIBLE RAPE					
RAPE	28	8	20	11	1
ATTEMPTS TO COMMIT RAPE	6	2	4	4	
TOTAL	34	10	24	15	1
ROBBERY					
FIREARM					
KNIFE/CUTTING INSTRUMENT					
OTHER DANGEROUS WEAPON					
STRONG-ARM (HANDS, FISTS)	5	2	3	4	
TOTAL	5	2	3	4	
ASSAULT					
FIREARM	4	1	4	4	2
KNIFE OR CUTTING INSTRUMENT	26	9	17	14	1
OTHER DANGEROUS WEAPON	21	9	12	9	1
HANDS, FIST, FEET, AGGRAVATED	31	6	25	11	1
OTHER ASSAULTS - SIMPLE	376	144	232	148	2
TOTAL	458	168	290	186	7
BURGLARY					
FORCIBLE ENTRY	21	3	18	8	
UNLAWFUL ENTRY - NO FORCE	6	3	3	1	
ATTEMPTED FORCIBLE ENTRY	6	2	4	2	
TOTAL	33	8	25	11	
LARCENY-THEFT					
THEFT (EX MOTOR VEHICLE)	152	42	110	40	3
TOTAL	152	42	110	40	3
MOTOR VEHICLE THEFT		1			
AUTOS	7	1	6	4	2
TRUCKS AND BUSES	2	1	2	1	
OTHER VEHICLES	32	7	25	11	5
TOTAL	41	8	33	16	7
GRAND TOTAL	723	238	485	272	18

PROPERTY STOLEN BY CLASSIFICATION

CLASSIFICATION OF OFFENSES	NUMBER ACTUAL OFFENSES	VALUE OF PROPERTY STOLEN
MURDER/NONNEG MANSLAUGHTER		
FORCIBLE RAPE	24	
ROBBERY		
HIGHWAY (STREET, ALLEYS, ETC.)	3	\$ 220
COMMERCIAL HOUSE		
GAS OR SERVICE STATION		
CONVENIENCE STORE		
RESIDENCE		
BANK		
MISCELLANEOUS		
TOTAL ROBBERY	3	\$ 220
BURGLARY		
RESIDENCE (DWELLING)		
NIGHT (6PM-6AM)	11	\$ 165
DAY (6AM-6PM)	5	\$ 900
UNKNOWN		
NON-RESIDENCE (STORE ETC.)		
NIGHT (6PM-6AM)	8	\$ 18,850
DAY (6AM-6PM)	1	
UNKNOWN		
TOTAL BURGLARY	25	\$ 19,915
LARCENY-THEFT		
\$200 AND OVER	72	\$ 77,127
\$50 TO \$200	19	\$ 1,982
UNDER \$50	19	\$ 328
TOTAL	110	\$ 79,437
6X. NATURE OF LARCENIES UNDER ITEM 6		
POCKET-PICKING	4	\$ 2,540
PURSE-SNATCHING		
SHOPLIFTING	11	\$ 356
FROM MOTOR VEHICLE	7	\$ 4,895
MOTOR VEHICLE PARTS & ACCESSORIES	7	\$ 3,731
BICYCLES	10	\$ 16,671
FROM BUILDING(EX C&H)	40	\$ 17,323
FROM COIN-OP MACHINES		
ALL OTHER	31	\$ 33,921
TOTAL LARCENY	110	\$ 79,437
MOTOR VEHICLE THEFT	33	\$ 190,850
STOLEN & RECOVERED LOCALLY	30	
STOLEN LOCALLY & RECOVERED OTHER		
TOTAL STOLEN OTHER & RECOVERED LOCAL	30	
STOLEN IN OTHER JURIS & RECOVERED LOCALLY		
TOTAL MOTOR VEHICLE THEFT	33	\$ 190,850
GRAND TOTAL	195	\$ 290,422

PROPERTY BY TYPE AND VALUE

Type of Property	Monetary Value of Property	Stolen in Your Jurisdiction
(1)	STOLEN (2)	RECOVERED (3)
CURRENCY, NOTES, ETC.	\$ 43,812	\$ 30,098
JEWELRY & PRECIOUS METALS	\$ 3,639	\$ 40
CLOTHING AND FURS	\$ 657	\$ 262
LOCALLY STOLEN MOTOR VEHICLE	\$ 190,850	\$ 185,250
OFFICE EQUIPMENT	\$ 18,827	\$ 13,327
TV, RADIOS, CAMERAS, ETC.	\$ 5	
FIREARMS	\$ 1,800	\$ 600
HOUSEHOLD GOODS	\$ 640	\$ 640
CONSUMABLE GOODS	\$ 3,365	\$ 138
LIVESTOCK	\$ 205	
MISCELLANEOUS	\$ 26,622	\$ 13,167
GRAND TOTAL	\$ 290,422	\$ 243,522

LAW ENFORCEMENT OFFICERS KILLED OR ASSAULTED

		Ту	/pe of V	Veapon	ı			Type	of Assig	ınment			
	Total		Knife or other	Other	Hands, fists,	Two-	One-c	officer sicle	Detect special		Ot	her	Officer
	assaults by weapon	Firearm	cutting instru- ment	danger -ous weapon	feet, etc.	officer vehicle	Alone	Asst	Alone	Ast	Alone	Asst	assaults cleared
Type of activity	Α	В	С	D	Е	F	G	Н	- 1	J	K	L	М
Responding to disturbance calls (family quarrels, person with firearm, etc.													
2. Burglaries in progress or pursuing burglary suspects	1				1		1						1
3. Robberies in progress or pursuing robbery suspects													
4. Attempting other arrests	1				1		1						1
5. Civil disorder (riot, mass disobedience, etc.)													
6. Handling, transporting, custody of prisoners													
7. Investigating suspicious persons or circumstances													
8. Ambush – no warning													
9. Mentally deranged													
10. Traffic pursuits and stops													
11. All other	2				2		2						2
12. TOTAL (1-11)	4				4		4						4
13. Number with person injury	2				2								
14. Number without personal injury	2				2	1							

15. Time of assaults	12 AM	2 AM	4 AM	6 AM	8 AM	10 AM	NOON	2 PM	4 PM	6 PM	8 PM	10 PM	UNK
	1		3										

								10	i ear	s or ag	GE	over										RACE		
CLASSIFICATIONS OF		SE				Π			l	25	30	35	40	45	50	55	60	65						
OFFENSES MURDER/NONNEG	UCR	Х	18	19	20	21	22	23	24	29	34	39	44	49	54	59	64	OV	ТОТ	WHT	BLK	IND	ASN	PAC
MANSLAUGHTER	01A	М																						
MANCI ALICUITED DV		F																						
MANSLAUGHTER BY NEGLIGENCE	01B	М																						
		F																						
RAPE BY FORCE	02	М			1			2				1	1	2			2		9	1		8		
		F																						
ROBBERY	03	М	3							1									4			5		
		F					1												1					
AGGRAVATED ASSAULT	04	М	1			1	2	4		6	3	2	2	3	1	1			26	2		37		
		F	1	1	1		3	2		1	1		2		1				13					
BURGLARY	05	М						1		1	1								3			3		
		F																						
LARCENY	06	М		1			1					2		1	1				6	1		8	1	
		F									3			1					4					
MOTOR VEHICLE THEFT	07	М				1													1			3		
		F			1			1											2					
OTHER ASSAULTS	08	М	4		1	2	8	6	13	21	9	6	8	9	8	2	1	1	99	1		122		
		F	1	1			2	1	2	4	3	2	5	2	1				24					
ARSON	09	М											1		1				2			2		
		F																						
FORGERY	10	М																						
		F																						
FRAUD	11	М		1								1							2	1				
		F																						
EMBEZZLEMENT	12	М																						
		F																						
STOLEN PROPERTY	13	М																						
		F																						
VANDALISM	14	М	2	1		1	1	2	1	6	1								15			17		
		F				1				1									2					
WEAPONS	15	М							1										1			1		
		F																						
PROSTITUTION	16	М																						
		F																						
PROSTITUTION	16a	М																						
		F																						
L		<u> </u>	L	1	ь	I	L	I	l	I	I	L	I	<u> </u>	I	I	I			I	ļ			

PROSITION 106 M 107 PROSITION 106 PROSITION 107 PROSITION 108 PROSITION 109 PROSIT									10	rears	s of ag		over												
Commonweal Commonwea	CI ACCIFICATIONS OF											_	0.5	46	45			cc	0.5				RACE		
REMOTITION 166 M F	OFFENSES	UCR		18	19	20	21	22	23	24	25 29	30 34	35 39		45 49	50 54	55 59			тот	WHT	BLK	IND	ASN	PAC
PURCENSINING PROSTRUCTION 160 M 170 M 170 M 180 ASSISTING OR PROMOTING PROSTITUTION	16b	М																							
PROSITIUTION 16			F																						
SEX OFFENSES 17 M	PURCHASING PROSTITUTION	16c	М																						
DRUGYSALEMAN 180 M F NARCOTICS 180a MARIJUANA 180 M F NARCOTICS 180a M N NARCOTICS 180a M N N NARCOTICS 180a M N N N N N N N N N N N N			F																						
DRUGISALEMAN 180	SEX OFFENSES	17																							
NARCOTICS 1806 M			F																						
NARCOTICS 180e M	DRUG/SALE/MAN	180																							
MARIJUANA 1900 M			F																						
MARIJUANA 1806 M	NARCOTICS	180a																							
SYNTHETIC NARC 1800 M			F																						
SYNTHETIC NARC 1800 M F	MARIJUANA	180b																							
OTHERNON-NARC 180			F																						
OTHER/NON-NARC 180d M Image: square squa	SYNTHETIC NARC	180c	М																						
DRUG/POSSESSION 185			F																						
DRUG/POSSESSION 185 M Image: square squa	OTHER/NON-NARC	180d	М																						
NARCOTICS 1856 M F F NARRIJUANA 1857 M F F N SYNTHETIC NARC 1859 F N F N SYNTHETIC NARC 1859 M F F N SOMBLING 190 M F N SOMBLING 191 M F SOMBLING 192 M F SOMBLING 193 M F SOMBLING 194 M F SOMBLING 195 M F SOMBLING 196 M F SOMBLING 197 M F SOMBLING 198 M SOMBLING 199 M SOMBLING 190 M SOMBLING 190 M SOMBLING 191 M SOMBLING 192 M SOMBLING 193 M SOMBLING 194 F SOMBLING 195 M SOMBLING 196 M SOMBLING 197 M SOMBLING 198 M SOMBLING 199 M SOMBLING 190			F																						
NARCOTICS 1856 M F	DRUG/POSSESSION	185	М					1		1	2		1							5			5		
MARIJUANA 185f M F SYNTHETIC NARC 185g M F SYNTHETIC NARC 185h M F S SYNTHETIC NARC 185h M S S SYNTHETIC NARC 185h M S S S S S S S S S S S S S S S S S S S			F																						
MARIJUANA 185f	NARCOTICS	185e	М																						
SYNTHETIC NARC 1859 M			F																						
SYNTHETIC NARC 1859	MARIJUANA	185f	М					1		1	2		1							5			5		
OTHER/NON-NARC 185h M F S S S S S S S S S S S S S S S S S S			F																						
OTHER/NON-NARC 185h M F F H H H H H H H H H H H H H H H H H	SYNTHETIC NARC	185g	М																						
GAMBLING 19			F																						
Table Tabl	OTHER/NON-NARC	185h	М																						
F			F																						
BOOKMAKING	GAMBLING	19	М																						
NUMBERS 19b M			F																						
NUMBERS 19b M F	BOOKMAKING	19a	М																						
OTHER GAMBLING 19c M F M F M F M F M F M F M F M F M M			F																						
OTHER GAMBLING 19c M Image: Month of the control of	NUMBERS	19b	М																						
FAMILY/CHILD 20 M O O O O O O O O O O O O O O O O O O			F																						
FAMILY/CHILD 20 M I I I I I I I I I I I I I I I I I I	OTHER GAMBLING	19c	М																						
20 101			F																						
	FAMILY/CHILD	20	М																						
			F																						

										Α	GE											RACE		
CLASSIFICATIONS OF OFFENSES	UCR	SE X	18	19	20	21	22	23	24	25 29	30 34	35 39	40 44	45 49	50 54	55 59	60 64	65 OV	тот	WHT	BLK	IND	ASN	PAC
DRIVING INFLUENCE	21	М			1	2	1		4	8	1	1	1	1					20	2		26		
		F				1		1	1	2			2			1			8					
LIQUOR LAWS	22	М	8	4	5						1	2							20			34		
		F	2	4	8														14					
DRUNKENNESS	23	М																						
		F																						
DISORDERLY CONDUCT	24	М				1	1		1	5	1		1						10			13		
		F		1						1		1							3					
VAGRANCY	25	М																						
		F																						
ALL OTHER	26	М	5	5	6	4	6	7	8	23	10	16	14	7	1	3	4	5	124	1	2	173	2	
		F	2	2	7	1	1	5		9	5	6	5	8	3				54					
SUSPICION	27	М																						
		F																						
HUMAN TRAFFICKING/COMMERCI AL SEX ACTS	30	М																						
		F																						
HUMAN TRAFFICKING/INVOLUNTA RY SERVITUDE	31	М																						
		F																						
TOTAL BY SEX		М	23	12	14	12	21	22	29	73	27	32	28	23	12	6	7	6	347	9	2	457	3	
		F	6	9	17	3	7	10	3	18	12	9	14	11	5	1			125					
GRAND TOTAL			29	21	31	15	28	32	32	91	39	41	42	34	17	7	7	6	472	9	2	457	3	

	unaer	18 Year	rs or age	,										
					AC	3E						RACE		
CLASSIFICATIONS OF OFFENSES	UCR	SEX	Under 10	10-12	13-14	15	16	17	тот	WHT	BLK	IND	ASN	PAC
MURDER/NONNEG MANSLAUGHTER	01A	М												
		F												
MANSLAUGHTER BY NEGLIGENCE	01B	М												
		F												
RAPE BY FORCE	02	М			1		1		2			2		
		F												
ROBBERY	03	М												
		F												
AGGRAVATED ASSAULT	04	М	1		1		1	1	4			4		
		F												
BURGLARY	05	M					1		1			1		
		F					·							
LARCENY	06	М	4		2		2	1	9	1		10		
		F			1		_	1	2			.0		
MOTOR VEHICLE THEFT	07	M			2		3		5			5		
	"	F			_		-		ŭ .			0		
OTHER ASSAULTS	08	M	1				1	1	3			3		
		F	·				1	·	1			0		
ARSON	09	M					·		•					
		F												
FORGERY	10	M												
		F												
FRAUD	11	M					2		2	1				
	''	F					_		_					
EMBEZZLEMENT	12	M												
		F												
STOLEN PROPERTY	13	M												
		F												
VANDALISM	14	М			1				1			1		
		F												
WEAPONS	15	М												
		F												
PROSTITUTION	16	M												
		F												
PROSTITUTION	16a	М												
T. ACCITION	liva	F												
		L -												Щ

	under	18 Year	s of age)										
					AC	3E						RACE		
CLASSIFICATIONS OF OFFENSES	UCR	SEX	Under 10	10-12	13-14	15	16	17	тот	WHT	BLK	IND	ASN	PAC
ASSISTING OR PROMOTING PROSTITUTION	16b	М												
		F												
PURCHASING PROSTITUTION	16c	М												
		F												
SEX OFFENSES	17	М												
		F												
DRUG/SALE/MAN	180	М												
	.55	F												
NARCOTICS	180a	M												
IVINOS NOS	1000	F												
MARIJUANA	180b	М												
WALLOCATO	1005	F												
SYNTHETIC NARC	180c	М												
STATILE IN WARCE	1000	F												
OTHER/NON-NARC	180d	М												
OTTENNONNARC	1800	F												
DRUG/POSSESSION	185	М		1				2	3			3		
DRUGIFUSSESSION	105	F		•					3			3		
NARCOTICS	185e	М												
NARCOTICS	1036	F												
MARIHIANA	185f			4				2	0			0		
MARIJUANA	1651	M F		1					3			3		
SYNTHETIC NADO	1950													
SYNTHETIC NARC	185g	M F												
OTHER/NON-NARC	185h													
OTTENNONNARC	10311	F												
GAMBLING	19	М												
GAMBLING	19	F												
DOOMANING	40-													
BOOKMAKING	19a	M												
NUMBERG		F												
NUMBERS	19b	M												
OT ITS O MENUS	<u> </u>	F												
OTHER GAMBLING	19c	M												
		F												
FAMILY/CHILD	20	М												
		F												

			s or age		AC	ìE						RACE		
CLASSIFICATIONS OF OFFENSES	UCR	SEX	Under 10	10-12		15	16	17	тот	WHT	BLK	IND	ASN	PAC
DRIVING INFLUENCE	21	M	10	10-12	13-14	1	10	17	1	VVIII	BLK	1	AON	FAC
DRIVING INFLOENCE	21	F							•					
LIQUORIAMS	22				1	4	5	3	12			24		
LIQUOR LAWS	22	M F		1	1	2	2	5	13			24		
DRUNKENNESS	23	М												
		F												
DISORDERLY CONDUCT	24	М												
		F												
VAGRANCY	25	М												
		F												
ALL OTHER	26	М	1				2	5	8			9		
		F					1		1					
SUSPICION	27	М												
		F												
CURFEW	28	М												
		F												
RUN-AWAYS	29	М												
		F												
HUMAN TRAFFICKING/COMMERCIAL SEX ACTS	30	M												
HUMAN TRAFFICKING/INVOLUNTARY SERVITUDE	31	F M												
TIOWAN TRAITICKING/INVOLONTART SERVITODE	31	F												
		<u> </u>												
TOTAL BY SEX		М	7	1	8	5	18	13	52	2		63		
		F		1	2	2	4	6	15					
GRAND TOTAL			7	2	10	7	22	19	67	2		63		

MONTHLY RETURN OF ARSON OFFENSES KNOWN TO LAW ENFORCEMENT

1	2	3	4	5	6	7	8
PROPERTY CLASSIFICATION	Offenses Reported or Known to Police (Include Unfounded and attempts)	Unfounded, i.e. False or Baseless Complaints	Number of Actual Offenses (Column 2 Minus Column 3) (Include Attempts)	Total Offenses Cleared by Arrest or Exceptional Means (Include Column 6)	Number of Clearances Involving Only Persons Under 18 Years of Age	Offenses Where Structures Uninhabited, Abandoned, or not Normally in Use	Estimated Value of Property Damage
STRUCTURAL							
A. Single Occupancy Residential: Houses, Townhouses, Duplexes, etc.	1		1	1			\$10,000
B. Other Residential: Apartments, Tenements, Flats, Hotels, Motels, Inns, Dormitories, Boarding Houses, etc.							
C. Storage: Barns, Garages, Warehouses, etc.							
D. Industrial/Manufacturing:							
E. Other Commercial: Stores, Restaurants, Offices, etc.							
F. Community/Public: Churches, Jails, Schools, Colleges, Hosptials, etc.							
G. All Other Structure: Out Buildings, Monuments, Buildings Under Constructions, etc.							
TOTAL STRUCTURAL	1		1	1			\$10,000
MOBILE							
H. Motor Vehicles: Automoblies, Trucks, Buses, Motorcycles, etc. UCR Definition	2		2				\$50,000
I. Other Mobile Property: Trailers, Recreational Vehicles, Airplanes, Boats, etc.							
TOTAL MOBILE	2		2				\$50,000
OTHER							
J. TOTAL OTHER Crops, Timber, Fences, Signs, etc.							
TOTAL OTHER							
GRAND TOTAL	3		3	1			\$60,000

RETURN A - MONTHLY RETURN OF OFFENSES KNOWN TO POLICE

(1)	(2)	(3)	(4)	(5)	(6)
Classification of Offense	Offenses Reported	Unfounded Offenses	Actual Offenses	Offenses Cleared	Juveniles Only
CRIMINAL HOMICIDE					
MURDER/NONNEG MANSLAUGHTER					
MANSLAUGHTER BY NEGLIGENCE					
TOTAL					
FORCIBLE RAPE					
RAPE	3		3		
ATTEMPTS TO COMMIT RAPE	1		1		
TOTAL	4		4		
ROBBERY					
FIREARM					
KNIFE/CUTTING INSTRUMENT	1		1	1	1
OTHER DANGEROUS WEAPON					
STRONG-ARM (HANDS, FISTS)					
TOTAL	1		1	1	1
ASSAULT					
FIREARM					
KNIFE OR CUTTING INSTRUMENT					
OTHER DANGEROUS WEAPON	2		2	2	
HANDS, FIST, FEET, AGGRAVATED	27		27	23	2
OTHER ASSAULTS - SIMPLE	207	8	199	165	10
TOTAL	236	8	228	190	12
BURGLARY					
FORCIBLE ENTRY	2		2		
UNLAWFUL ENTRY - NO FORCE	7		7	3	
ATTEMPTED FORCIBLE ENTRY	1		1		
TOTAL	10		10	3	
LARCENY-THEFT					
THEFT (EX MOTOR VEHICLE)	41	1	40	16	8
TOTAL	41	1	40	16	8
MOTOR VEHICLE THEFT			-	-	
AUTOS	5		5	1	1
TRUCKS AND BUSES					
OTHER VEHICLES	1		1	1	1
TOTAL	6		6	2	2
GRAND TOTAL	298	9			

PROPERTY STOLEN BY CLASSIFICATION

CLASSIFICATION OF OFFENSES	NUMBER ACTUAL OFFENSES	VALUE OF PROPERTY STOLEN
MURDER/NONNEG MANSLAUGHTER		
FORCIBLE RAPE	4	
ROBBERY		
HIGHWAY (STREET, ALLEYS, ETC.)		
COMMERCIAL HOUSE	1	
GAS OR SERVICE STATION		
CONVENIENCE STORE		
RESIDENCE		
BANK		
MISCELLANEOUS		
TOTAL ROBBERY	1	
BURGLARY		
RESIDENCE (DWELLING)		
NIGHT (6PM-6AM)	5	
DAY (6AM-6PM)		
UNKNOWN		
NON-RESIDENCE (STORE ETC.)		
NIGHT (6PM-6AM)	3	
DAY (6AM-6PM)	1	
UNKNOWN	1	
TOTAL BURGLARY	10	
LARCENY-THEFT		
\$200 AND OVER	3	\$ 1,425
\$50 TO \$200	1	\$ 120
UNDER \$50	36	
TOTAL	40	\$ 1,545
6X. NATURE OF LARCENIES UNDER ITEM 6		
POCKET-PICKING		
PURSE-SNATCHING		
SHOPLIFTING	5	
FROM MOTOR VEHICLE	2	\$ 700
MOTOR VEHICLE PARTS & ACCESSORIES	2	\$ 225
BICYCLES	5	\$ 120
FROM BUILDING(EX C&H)	9	\$ 500
FROM COIN-OP MACHINES		
ALL OTHER	17	
TOTAL LARCENY	40	\$ 1,545
MOTOR VEHICLE THEFT	6	\$ 25,000
STOLEN & RECOVERED LOCALLY	5	
STOLEN LOCALLY & RECOVERED OTHER		
TOTAL STOLEN OTHER & RECOVERED LOCAL	5	
STOLEN IN OTHER JURIS & RECOVERED LOCALLY		
TOTAL MOTOR VEHICLE THEFT	6	\$ 25,000
GRAND TOTAL	61	\$ 26,545

PROPERTY BY TYPE AND VALUE

Type of Property	Monetary Value of Property	Stolen in Your Jurisdiction
(1)	STOLEN (2)	RECOVERED (3)
CURRENCY, NOTES, ETC.		\$ 772
JEWELRY & PRECIOUS METALS		
CLOTHING AND FURS		
LOCALLY STOLEN MOTOR VEHICLE	\$ 25,000	\$ 3,000
OFFICE EQUIPMENT		
TV, RADIOS, CAMERAS, ETC.		
FIREARMS	\$ 500	
HOUSEHOLD GOODS		
CONSUMABLE GOODS		
LIVESTOCK		
MISCELLANEOUS	\$ 1,045	\$ 174
GRAND TOTAL	\$ 26,545	\$ 3,946

								18	Years	s of ag	e and	over												
											GE										ı	RACE		
CLASSIFICATIONS OF OFFENSES	UCR	SE X	18	19	20	21	22	23	24	25 29	30 34	35 39	40 44	45 49	50 54	55 59	60 64	65 OV	тот	WHT	BLK	IND	ASN	PAC
MURDER/NONNEG MANSLAUGHTER	01A	М																						
		F																						
MANSLAUGHTER BY NEGLIGENCE	01B	М																						
		F																						
RAPE BY FORCE	02	М																						
		F																						
ROBBERY	03	М																						
		F																						
AGGRAVATED ASSAULT	04	М		1			1		1	3	7	2	2					1	18	2		18		
		F							1		1								2					
BURGLARY	05	М	1						1	1		1							4		1	3		
		F																						
LARCENY	06	М		1					1	2				2					6	2		6		
		F				1						1							2					
MOTOR VEHICLE THEFT	07	М								1									1			1		
		F																						
OTHER ASSAULTS	08	М	4	3	2	8	5	3	2	23	23	14	11	8	3	2			111	13	1	173	2	
		F	1	1	1	7	3	6	3	19	9	4	10	5	4	3	1	1	78					
ARSON	09	М																						
		F																						
FORGERY	10	М																						
		F																						
FRAUD	11	М																						
		F																						
EMBEZZLEMENT	12	М																						
		F																						
STOLEN PROPERTY	13	М																						
		F																						
VANDALISM	14	М			3					1	1	1	1						7	1		6		
		F																						
WEAPONS	15	М				1					1								2	1		2		
		F									1								1					
PROOSTITUTION AND COMMERCIALIZED VICE	16	М																						
		F																						
PROSTITUTION	16a	М																						
		F																						

								18	Years	s of ag	ge and	over												
											GE											RACE		
CLASSIFICATIONS OF OFFENSES	UCR	SE X	18	19	20	21	22	23	24	25 29	30 34	35 39	40 44	45 49	50 54	55 59	60 64	65 OV	тот	WHT	BLK	IND	ASN	PAC
ASSISTING OR PROMOTING PROSTITUTION	16b	М																						
		F																						
PURCHASING PROSTITUTION	16c	М																						
		F																						
SEX OFFENSES	17	М										1				1			2			3		
		F											1						1					
DRUG/SALE/MAN	180	М								1									1	1		1		
		F														1			1					
NARCOTICS	180a	М																						
		F																						
MARIJUANA	180b	М																						
		F																						
SYNTHETIC NARC	180c	М																						
		F																						
OTHER/NON-NARC	180d	М								1									1	1		1		
		F														1			1					
DRUG/POSSESSION	185	М							1	5		1			1				8	3		5		
		F																						
NARCOTICS	185e	М																						
		F																						
MARIJUANA	185f	М							1	5		1			1				8	3		5		
		F																						
SYNTHETIC NARC	185g																							
		F																						
OTHER/NON-NARC	185h	М																						
		F																						
GAMBLING	19	М																						
		F																						
BOOKMAKING	19a	М																						
		F																						
NUMBERS	19b	М																						
		F																						
OTHER GAMBLING	19c	М																						
		F																						
FAMILY/CHILD	20	М																						
		F																						

										A	GE											RACE		
CLASSIFICATIONS OF OFFENSES	UCR	SE X	18	19	20	21	22	23	24	25 29	30 34	35 39	40 44	45 49	50 54	55 59	60 64	65 OV	тот	WHT	BLK	IND	ASN	PAC
DRIVING INFLUENCE	21	М	1			1			2	5	2	4	3	1	2	1		1	23	13	2	12		
		F									2	2							4					
LIQUOR LAWS	22	М	2	12	8					6	5	3	1	9	2	3	1		52	3		78		
		F	1	3	6		1	1		5	1	2	1	2	6				29					
DRUNKENNESS	23	М					2			2		1		1	1				7	1		12		
		F								3		1	2						6					
DISORDERLY CONDUCT	24	М			1	3	2		4	4	3	1	1	7	1	1		1	29	4		55		
		F	2			3	2	3	4	5	3	2	1	4	1				30					
VAGRANCY	25	М																						
		F																						
ALL OTHER	26	М	1	2	3	7	4	1	4	28	26	14	13	13	6	8	1		131	11	2	227		
		F				5	5	2	7	24	13	18	12	12	7	1	3		109					
SUSPICION	27	М																						
		F																						
HUMAN TRAFFICKING/COMMERCI AL SEX ACTS	30	M																						
		F																						
HUMAN TRAFFICKING/INVOLUNTA RY SERVITUDE	31	M																						
		F																						
TOTAL BY SEX		М	9	19	17	20	14	4	16	82	68	43	32	41	16	16	2	3	402	55	6	602	2	
		F	4	4	7	16	11	12	15	56	30	30	27	23	18	5	4	1	263					
GRAND TOTAL			13	23	24	36	25	16	31	138	98	73	59	64	34	21	6	4	665	55	6	602	2	

	unaer	18 Year	s or age	3										
					AC	3E						RACE		
CLASSIFICATIONS OF OFFENSES	UCR	SEX	Under 10	10-12	13-14	15	16	17	тот	WHT	BLK	IND	ASN	PAC
MURDER/NONNEG MANSLAUGHTER	01A	М												
		F												
MANSLAUGHTER BY NEGLIGENCE	01B	М												
		F												
RAPE BY FORCE	02	М												
		F												
ROBBERY	03	М												
		F												
AGGRAVATED ASSAULT	04	М												
		F												
BURGLARY	05	М												
		F												
LARCENY	06	М												
		F												
MOTOR VEHICLE THEFT	07	М												
		F												
OTHER ASSAULTS	08	М												
		F												
ARSON	09	М												
		F												
FORGERY	10	М												
		F												
FRAUD	11	М												
		F												
EMBEZZLEMENT	12	М												
		F												
STOLEN PROPERTY	13	М												
		F												
VANDALISM	14	М												
		F												
WEAPONS	15	М												
		F												
PROSTITUTION	16	М												
		F												
PROSTITUTION	16a	М												
		F												
	1													

	unaer	18 Year	s or age)										
					AC	3E						RACE		
CLASSIFICATIONS OF OFFENSES	UCR	SEX	Under 10	10-12	13-14	15	16	17	тот	WHT	BLK	IND	ASN	PAC
ASSISTING OR PROMOTING PROSTITUTION	16b	М												
		F												
PURCHASING PROSTITUTION	16c	М												
		F												
SEX OFFENSES	17	М												
		F												
DRUG/SALE/MAN	180	М												
		F												
NARCOTICS	180a	M												
IVINGENIGE	1000	F												
MARIJUANA	180b	М												
WALIGOARA	1000	F												
SYNTHETIC NARC	180c	М												
STATILLIC NANC	1000	F												
OTHER/NON-NARC	180d	М												
OTHER/NON-NARC	1800	F												
DRILO/ROSSESSION	405													
DRUG/POSSESSION	185	M												
MDOGTICO	1.05	F												
NARCOTICS	185e	M												
		F												
MARIJUANA	185f	M												
		F												
SYNTHETIC NARC	185g													
		F												
OTHER/NON-NARC	185h													
		F												
GAMBLING	19	М												
		F												
BOOKMAKING	19a	М												
		F												
NUMBERS	19b	М												
		F												
OTHER GAMBLING	19c	М												
		F												
FAMILY/CHILD	20	М												
		F												

					AC	3E						RACE		
CLASSIFICATIONS OF OFFENSES	UCR	SEX	Under 10	10-12	13-14	15	16	17	тот	WHT	BLK	IND	ASN	PAC
DRIVING INFLUENCE	21	М												
		F												
LIQUOR LAWS	22	М		1					1			1		
		F												
DRUNKENNESS	23	М												
		F												
DISORDERLY CONDUCT	24	М												
		F												
VAGRANCY	25	М												
		F												
ALL OTHER	26	М												
		F												
SUSPICION	27	М												
		F												
CURFEW	28	М												
		F												
RUN-AWAYS	29	М												
		F												
HUMAN TRAFFICKING/COMMERCIAL SEX ACTS	30	М												
		F												
HUMAN TRAFFICKING/INVOLUNTARY SERVITUDE	31	М												
		F												
TOTAL BY SEX		М		1					1			1		
		F												
GRAND TOTAL	<u> </u>	<u> </u>	<u> </u>	1					1	<u> </u>		1		<u> </u>

RETURN A - MONTHLY RETURN OF OFFENSES KNOWN TO POLICE

Classification of Offense CRIMINAL HOMICIDE MURDER/NONNEG MANSLAUGHTER MANSLAUGHTER BY NEGLIGENCE TOTAL FORCIBLE RAPE RAPE ATTEMPTS TO COMMIT RAPE TOTAL ROBBERY FIREARM KNIFE/CUTTING INSTRUMENT OTHER DANGEROUS WEAPON STRONG-ARM (HANDS, FISTS)	Offenses Reported	Unfounded Offenses	Actual Offenses	Offenses Cleared	Juveniles Only
MURDER/NONNEG MANSLAUGHTER MANSLAUGHTER BY NEGLIGENCE TOTAL FORCIBLE RAPE RAPE ATTEMPTS TO COMMIT RAPE TOTAL ROBBERY FIREARM KNIFE/CUTTING INSTRUMENT OTHER DANGEROUS WEAPON					
MANSLAUGHTER BY NEGLIGENCE TOTAL FORCIBLE RAPE RAPE ATTEMPTS TO COMMIT RAPE TOTAL ROBBERY FIREARM KNIFE/CUTTING INSTRUMENT OTHER DANGEROUS WEAPON					
RAPE ATTEMPTS TO COMMIT RAPE TOTAL ROBBERY FIREARM KNIFE/CUTTING INSTRUMENT OTHER DANGEROUS WEAPON					
RAPE ATTEMPTS TO COMMIT RAPE TOTAL ROBBERY FIREARM KNIFE/CUTTING INSTRUMENT OTHER DANGEROUS WEAPON					1
RAPE ATTEMPTS TO COMMIT RAPE TOTAL ROBBERY FIREARM KNIFE/CUTTING INSTRUMENT OTHER DANGEROUS WEAPON				i	
ATTEMPTS TO COMMIT RAPE TOTAL ROBBERY FIREARM KNIFE/CUTTING INSTRUMENT OTHER DANGEROUS WEAPON					
TOTAL ROBBERY FIREARM KNIFE/CUTTING INSTRUMENT OTHER DANGEROUS WEAPON			1		
FIREARM KNIFE/CUTTING INSTRUMENT OTHER DANGEROUS WEAPON					
FIREARM KNIFE/CUTTING INSTRUMENT OTHER DANGEROUS WEAPON	1		1		
KNIFE/CUTTING INSTRUMENT OTHER DANGEROUS WEAPON					
KNIFE/CUTTING INSTRUMENT OTHER DANGEROUS WEAPON		 			
OTHER DANGEROUS WEAPON					
-					
, , , ,	1		1		
TOTAL	1		1		
ASSAULT					
FIREARM	1	1			
KNIFE OR CUTTING INSTRUMENT	4		4	1	
OTHER DANGEROUS WEAPON	8		8	6	
HANDS, FIST, FEET, AGGRAVATED	5		5	4	1
OTHER ASSAULTS - SIMPLE	36	5	31	23	4
TOTAL	54	6	48	34	5
BURGLARY					
FORCIBLE ENTRY	2	1	2		
UNLAWFUL ENTRY - NO FORCE	5	2	3	1	
ATTEMPTED FORCIBLE ENTRY	3	2	1		
TOTAL	10	4	6	1	
LARCENY-THEFT					
THEFT (EX MOTOR VEHICLE)	69	2	67	19	4
TOTAL	69	2	67	19	4
MOTOR VEHICLE THEFT		 	<u> </u>		
AUTOS	5	 	5	1	1
TRUCKS AND BUSES	-		-	-	+
OTHER VEHICLES	1	 	1		
TOTAL	6	+	6	1	
GRAND TOTAL	U	1 1	U		

PROPERTY STOLEN BY CLASSIFICATION

CLASSIFICATION OF OFFENSES	NUMBER ACTUAL OFFENSES	VALUE OF PROPERTY STOLEN
MURDER/NONNEG MANSLAUGHTER		
FORCIBLE RAPE	1	
ROBBERY		
HIGHWAY (STREET, ALLEYS, ETC.)		
COMMERCIAL HOUSE		
GAS OR SERVICE STATION		
CONVENIENCE STORE		
RESIDENCE		
BANK	1	
MISCELLANEOUS		
TOTAL ROBBERY	1	
BURGLARY		
RESIDENCE (DWELLING)		
NIGHT (6PM-6AM)	-1	
DAY (6AM-6PM)	3	\$ 2,500
UNKNOWN		
NON-RESIDENCE (STORE ETC.)		
NIGHT (6PM-6AM)	-2	
DAY (6AM-6PM)	2	\$ 500
UNKNOWN	4	·
TOTAL BURGLARY	6	\$ 3,000
LARCENY-THEFT		
\$200 AND OVER	26	\$ 17,518
\$50 TO \$200	8	
UNDER \$50	33	\$ 287
TOTAL	67	\$ 18,671
6X. NATURE OF LARCENIES UNDER ITEM 6		
POCKET-PICKING	1	
PURSE-SNATCHING		
SHOPLIFTING	17	\$ 1,865
FROM MOTOR VEHICLE	6	
MOTOR VEHICLE PARTS & ACCESSORIES	2	\$ 348
BICYCLES	5	
FROM BUILDING(EX C&H)	17	\$ 3,624
FROM COIN-OP MACHINES		
ALL OTHER	19	\$ 9,025
TOTAL LARCENY	67	\$ 18,671
MOTOR VEHICLE THEFT	6	
STOLEN & RECOVERED LOCALLY	2	
STOLEN LOCALLY & RECOVERED OTHER	1	\$ 3,160
TOTAL STOLEN OTHER & RECOVERED LOCAL	3	
STOLEN IN OTHER JURIS & RECOVERED LOCALLY		Ţ 12, 000
TOTAL MOTOR VEHICLE THEFT	6	\$ 99,694
GRAND TOTAL	81	\$ 121,365

PROPERTY BY TYPE AND VALUE

Type of Property	Monetary Value of Property	Stolen in Your Jurisdiction
(1)	STOLEN (2)	RECOVERED (3)
CURRENCY, NOTES, ETC.	\$ 3,509	\$ 100
JEWELRY & PRECIOUS METALS	\$ 600	\$ 550
CLOTHING AND FURS	\$ 11,534	\$ 10,733
LOCALLY STOLEN MOTOR VEHICLE	\$ 88,811	\$ 33,160
OFFICE EQUIPMENT	\$ 3,968	\$ 100
TV, RADIOS, CAMERAS, ETC.	\$ 3,769	
FIREARMS	\$ 2	
HOUSEHOLD GOODS	\$ 50	
CONSUMABLE GOODS		\$ 15
LIVESTOCK	\$ 1,000	
MISCELLANEOUS	\$ 8,122	\$ 1,226
GRAND TOTAL	\$ 121,365	\$ 45,884

MANSLAUGHTER BY ORGE O18									10	rears		e and	over												
MASCALLIFIER SURPLY OR STATES	CLASSIFICATIONS OF		SE									_	35	40	45	50	55	60	65				RACE		
MANSLAUGHTER OT A MANSLAUGHTER Y O1B F O1 O1B	OFFENSES	UCR		18	19	20	21	22	23	24	29	34	39		49	54	59			тот	WHT	BLK	IND	ASN	PAC
MANSALAHTER BY PORCE O2 M	MANSLAUGHTER	01A	М																						
RECLIGENCE OB M F OB M F OB M F OB M F OB M OB OB OB OB OB OB OB OB OB O	MANOLALIQUEED DV		F																						
RAPE BY FORCE 02	MANSLAUGHTER BY NEGLIGENCE	01B	М																						
ROBBERY 03 M F 04 M F 05 M F 06 M F 07 M F 08 M M M M M M M M M M M M M			F																						
ROBBERY O3 M	RAPE BY FORCE	02	М																						
AGGRAVATED ASSAULT O4 F O5 M F O6 M F O7 M O7			F																						
AGGRAVATED ASSAULT O4 M F F N N N N N N N N N N N N N N N N N	ROBBERY	03	М																						
BURGLARY OF M OF F OF O			F																						
BURGLARY 05	AGGRAVATED ASSAULT	04	М										1							1	1		1		
ARSON OB M OB M OB F OB OB OB OB OB OB OB OB			F															1		1					
ARCENY 06	BURGLARY	05	М																						
F 1 1 1 1 1 1 1 1 1			F																						
MOTOR VEHICLE THEFT OF M F	LARCENY	06	М	2	1				1		1			1	1					7	10		2		
PROSTITUTION 8			F				1	1		1	1	1								5					
OTHER ASSAULTS 08	MOTOR VEHICLE THEFT	07	М							1			1							2	1		1		
FORGERY 10 M			F																						
ARSON 09 M F	OTHER ASSAULTS	08	М				1	1		1	1	1	2	1						8	7	1	2		
FORGERY 10 M			F				1			1										2					
FORGERY 10	ARSON	09	М																						
FRAUD 11			F																						
FRAUD 11	FORGERY	10	М																						
F			F																						
EMBEZZLEMENT 12	FRAUD	11	М										1							1	1				
F			F																						
STOLEN PROPERTY	EMBEZZLEMENT	12	М								1									1			1		
F			F																						
VANDALISM 14 M F Image: Control of the control of	STOLEN PROPERTY	13	М																						
N			F																						
WEAPONS 15 M 9 2 1 3 2 1<	VANDALISM	14	М																						
PROSTITUTION 16 M			F																						
PROSTITUTION 16 M F Image: Control of the control	WEAPONS	15	М									2	1							3	2	1			
PROSTITUTION 16a M			F																						
PROSTITUTION 16a M	PROSTITUTION	16	М																						
			F																						
	PROSTITUTION	16a	М																						
			F																						

								10	rears	s of ag	je and	over												
01 40015104510410 05				ı			ı	<u> </u>			GE	L 0.5	40	L 45	l ==			0.5				RACE		
CLASSIFICATIONS OF OFFENSES	UCR	SE X	18	19	20	21	22	23	24	25 29	30 34	35 39	40 44	45 49	50 54	55 59	60 64	65 OV	тот	WHT	BLK	IND	ASN	PAC
ASSISTING OR PROMOTING PROSTITUTION	16b	M																						
		F																						
PURCHASING PROSTITUTION	16c	М																						
		F																						
SEX OFFENSES	17	M																						
		F																						
DRUG/SALE/MAN	180	M																						
	-	F																						
NARCOTICS	180a	M																						
		F																						
MARIJUANA	180b	М																						
	1	F																						
SYNTHETIC NARC	180c	М																						
		F																						
OTHER/NON-NARC	180d	М																						
		F																						
DRUG/POSSESSION	185	М	2	1	2	1		2		2	3	3	1	3	1				21	23	1	3		
		F	2			1					1	1		1					6					
NARCOTICS	185e	М												1					1			1		
		F																						
MARIJUANA	185f	М	1	1	2	1		2		2	3	3	1	2	1				19	22	1	2		
		F	2			1					1	1		1					6					
SYNTHETIC NARC	185g	М																						
		F																						
OTHER/NON-NARC	185h	М	1																1	1				
		F																						
GAMBLING	19	М																						
		F																						
BOOKMAKING	19a	М																						
		F																						
NUMBERS	19b	М																						
		F																						
OTHER GAMBLING	19c	М																						
		F																						
FAMILY/CHILD	20	М																		2				
		F											2						2					
•	•																							$\overline{}$

				AGE												RACE								
CLASSIFICATIONS OF OFFENSES	UCR	SE X	18	19	20	21	22	23	24	25 29	30 34	35 39	40 44	45 49	50 54	55 59	60 64	65 OV	тот	WHT	BLK	IND	ASN	PAC
DRIVING INFLUENCE	21	М		3			1	1	1	10	8	1				3	1		29	27	3	4	1	
		F		1						1	1	2			1				6					
LIQUOR LAWS	22	М																						
		F																						
DRUNKENNESS	23	М																						
		F																						
DISORDERLY CONDUCT	24	М																						
		F																						
VAGRANCY	25	М																						
		F																						
ALL OTHER	26	М	1							1	3	2		2			2		11	9	2	1		
		F		1															1					
SUSPICION	27	М																						
		F																						
HUMAN TRAFFICKING/COMMERCI AL SEX ACTS	30	M																						
		F																						
HUMAN TRAFFICKING/INVOLUNTA RY SERVITUDE	31	M																						
		F																						
TOTAL BY SEX		М	5	5	2	2	2	4	3	16	17	12	3	6	1	3	3		84	83	8	15	1	
		F	2	2		3	1		2	2	3	3	2	1	1		1		23					
GRAND TOTAL			7	7	2	5	3	4	5	18	20	15	5	7	2	3	4		107	83	8	15	1	

	unaer	18 Year	rs or age	3										
			AGE							RACE				
CLASSIFICATIONS OF OFFENSES	UCR	SEX	Under 10	10-12	13-14	15	16	17	тот	WHT	BLK	IND	ASN	PAC
MURDER/NONNEG MANSLAUGHTER	01A	М												
		F												
MANSLAUGHTER BY NEGLIGENCE	01B	М												
		F												
RAPE BY FORCE	02	М												
		F												
ROBBERY	03	М						1	1	1				
		F												
AGGRAVATED ASSAULT	04	М												
		F												
BURGLARY	05	М												
		F												
LARCENY	06	М				2			2	6				
		F				2	1	1	4					
MOTOR VEHICLE THEFT	07	М												
		F												
OTHER ASSAULTS	08	М			1		1		2	2				
		F												
ARSON	09	М												
		F												
FORGERY	10	М												
		F												
FRAUD	11	М					1		1	1				
		F												
EMBEZZLEMENT	12	М						1	1	1				
		F												
STOLEN PROPERTY	13	М												
		F												
VANDALISM	14	М												
		F												
WEAPONS	15	М												
		F												
PROSTITUTION	16	М												
		F												
PROSTITUTION	16a	M												
		F												
		⊥'_		Ц			L			<u> </u>				<u> </u>

	unaer	18 Year	rs or age	3										
					AC	3E						RACE		
CLASSIFICATIONS OF OFFENSES	UCR	SEX	Under 10	10-12	13-14	15	16	17	тот	WHT	BLK	IND	ASN	PAC
ASSISTING OR PROMOTING PROSTITUTION	16b	М												
		F												
PURCHASING PROSTITUTION	16c	М												
		F												
SEX OFFENSES	17	М												
		F												
DRUG/SALE/MAN	180	М												
		F												
NARCOTICS	180a	М												
		F												
MARIJUANA	180b	М												
		F												
SYNTHETIC NARC	180c	М												
		F												
OTHER/NON-NARC	180d	М												
		F												
DRUG/POSSESSION	185	М				2		4	6	6		1		
		F				1			1					
NARCOTICS	185e	М												
		F												
MARIJUANA	185f	М						3	3	3				
		F												
SYNTHETIC NARC	185g	М												
		F												
OTHER/NON-NARC	185h	М				2		1	3	3		1		
		F				1			1					
GAMBLING	19	М												
		F												
BOOKMAKING	19a	М												
		F												
NUMBERS	19b	М												
		F												
OTHER GAMBLING	19c	М												
		F												
FAMILY/CHILD	20	М												
		F												
			-			ı								<u> </u>

		10 104	s or age		AC	ìE						RACE		
CLASSIFICATIONS OF OFFENSES	UCR	SEX	Under 10	10-12		15	16	17	тот	WHT	BLK	IND	ASN	PAC
DRIVING INFLUENCE	21	M	10	10 12	10 14	10	10		101	••••	BER	ПП	AON	IAO
STATE OF THE COLLEGE	-	F												
LIQUOR LAWS	22	М												
		F												
DRUNKENNESS	23	М												
		F												
DISORDERLY CONDUCT	24	М												
		F												
VAGRANCY	25	М												
		F												
ALL OTHER	26	М						1	1	2		1		
		F						2	2					
SUSPICION	27	М												
		F												
CURFEW	28	М												
		F												
RUN-AWAYS	29	М												
		F												
HUMAN TRAFFICKING/COMMERCIAL SEX ACTS	30	М												
		F												
HUMAN TRAFFICKING/INVOLUNTARY SERVITUDE	31	М												
		F												
TOTAL DV OFY										45				
TOTAL BY SEX		М			1	4	2	7	14	19		2		
		F				3	1	3	7					
GRAND TOTAL					1	7	3	10	21	19		2		
GRAND TOTAL		<u> </u>	<u> </u>					10	Z I	19	<u> </u>		<u> </u>	

MONTHLY RETURN OF ARSON OFFENSES KNOWN TO LAW ENFORCEMENT

1	2	3	4	5	6	7	8
PROPERTY CLASSIFICATION	Offenses Reported or Known to Police (Include Unfounded and attempts)	Unfounded, i.e. False or Baseless Complaints	Number of Actual Offenses (Column 2 Minus Column 3) (Include Attempts)	Total Offenses Cleared by Arrest or Exceptional Means (Include Column 6)	Number of Clearances Involving Only Persons Under 18 Years of Age	Offenses Where Structures Uninhabited, Abandoned, or not Normally in Use	Estimated Value of Property Damage
STRUCTURAL							
A. Single Occupancy Residential: Houses, Townhouses, Duplexes, etc.							
B. Other Residential: Apartments, Tenements, Flats, Hotels, Motels, Inns, Dormitories, Boarding Houses, etc.							
C. Storage: Barns, Garages, Warehouses, etc.							
D. Industrial/Manufacturing:							
E. Other Commercial: Stores, Restaurants, Offices, etc.							
F. Community/Public: Churches, Jails, Schools, Colleges, Hosptials, etc.							
G. All Other Structure: Out Buildings, Monuments, Buildings Under Constructions, etc.							
TOTAL STRUCTURAL							
MOBILE							
H. Motor Vehicles: Automoblies, Trucks, Buses, Motorcycles, etc. UCR Definition	2		2				\$73,400
I. Other Mobile Property: Trailers, Recreational Vehicles, Airplanes, Boats, etc.							
TOTAL MOBILE	2		2				\$73,400
OTHER							
J. TOTAL OTHER Crops, Timber, Fences, Signs, etc.						_	
TOTAL OTHER							
GRAND TOTAL	2		2				\$73,400

RETURN A - MONTHLY RETURN OF OFFENSES KNOWN TO POLICE

(1)	(2)	(3)	(4)	(5)	(6)
Classification of Offense	Offenses Reported	Unfounded Offenses	Actual Offenses	Offenses Cleared	Juveniles Only
CRIMINAL HOMICIDE					
MURDER/NONNEG MANSLAUGHTER					
MANSLAUGHTER BY NEGLIGENCE					
TOTAL					
FORCIBLE RAPE					
RAPE	5		5	4	
ATTEMPTS TO COMMIT RAPE	4		4	1	
TOTAL	9		9	5	
ROBBERY					
FIREARM					
KNIFE/CUTTING INSTRUMENT					
OTHER DANGEROUS WEAPON					
STRONG-ARM (HANDS, FISTS)	1		1	1	
TOTAL	1		1	1	
ASSAULT					
FIREARM	11		11	8	
KNIFE OR CUTTING INSTRUMENT	10		10	7	1
OTHER DANGEROUS WEAPON	7		7	4	
HANDS, FIST, FEET, AGGRAVATED	42	1	41	22	
OTHER ASSAULTS - SIMPLE	190		190	129	10
TOTAL	260	1	259	170	11
BURGLARY					
FORCIBLE ENTRY	17		17	3	
UNLAWFUL ENTRY - NO FORCE	15		15	5	
ATTEMPTED FORCIBLE ENTRY	2		2		
TOTAL	34		34	8	
LARCENY-THEFT					
THEFT (EX MOTOR VEHICLE)	72	1	72	10	2
TOTAL	72		72	10	2
MOTOR VEHICLE THEFT					
AUTOS	3	1	3	1	1
TRUCKS AND BUSES	3	1	3	1	1
OTHER VEHICLES	9	1	9	1	1
TOTAL	15	1	15	3	2
GRAND TOTAL	391	1	390	197	15

PROPERTY STOLEN BY CLASSIFICATION

CLASSIFICATION OF OFFENSES	NUMBER ACTUAL OFFENSES	VALUE OF PROPERTY STOLEN
MURDER/NONNEG MANSLAUGHTER		
FORCIBLE RAPE	9	\$ 600
ROBBERY		
HIGHWAY (STREET, ALLEYS, ETC.)		
COMMERCIAL HOUSE		
GAS OR SERVICE STATION		
CONVENIENCE STORE	1	
RESIDENCE		
BANK		
MISCELLANEOUS		
TOTAL ROBBERY	1	
BURGLARY		
RESIDENCE (DWELLING)		
NIGHT (6PM-6AM)	3	
DAY (6AM-6PM)	4	\$ 20
UNKNOWN	8	\$ 1,762
NON-RESIDENCE (STORE ETC.)		
NIGHT (6PM-6AM)	2	
DAY (6AM-6PM)	10	
UNKNOWN	7	\$ 5,808
TOTAL BURGLARY	34	\$ 7,590
LARCENY-THEFT		
\$200 AND OVER	15	\$ 13,011
\$50 TO \$200		
UNDER \$50	57	\$ 50
TOTAL	72	\$ 13,061
6X. NATURE OF LARCENIES UNDER ITEM 6		
POCKET-PICKING	5	\$ 430
PURSE-SNATCHING	2	\$ 380
SHOPLIFTING	11	
FROM MOTOR VEHICLE	3	
MOTOR VEHICLE PARTS & ACCESSORIES		
BICYCLES	2	
FROM BUILDING(EX C&H)	29	\$ 10,761
FROM COIN-OP MACHINES	1	
ALL OTHER	19	\$ 1,490
TOTAL LARCENY	72	\$ 13,061
MOTOR VEHICLE THEFT	15	\$ 124,000
STOLEN & RECOVERED LOCALLY	7	
STOLEN LOCALLY & RECOVERED OTHER		
TOTAL STOLEN OTHER & RECOVERED LOCAL	7	
STOLEN IN OTHER JURIS & RECOVERED LOCALLY		
TOTAL MOTOR VEHICLE THEFT	15	\$ 124,000
GRAND TOTAL	131	\$ 145,251

PROPERTY BY TYPE AND VALUE

Type of Property	Monetary Value of Property	Stolen in Your Jurisdiction
(1)	STOLEN (2)	RECOVERED (3)
CURRENCY, NOTES, ETC.	\$ 4,995	
JEWELRY & PRECIOUS METALS	\$ 2,996	
CLOTHING AND FURS		
LOCALLY STOLEN MOTOR VEHICLE	\$ 124,140	\$ 86,000
OFFICE EQUIPMENT		
TV, RADIOS, CAMERAS, ETC.	\$ 1,300	
FIREARMS	\$ 600	
HOUSEHOLD GOODS		
CONSUMABLE GOODS		
LIVESTOCK		
MISCELLANEOUS	\$ 11,220	
GRAND TOTAL	\$ 145,251	\$ 86,000

LAW ENFORCEMENT OFFICERS KILLED OR ASSAULTED

		Ту	/pe of V	Veapon				Type o	of Assig	nment			
	Total assaults by weapon	Firearm	Knife or other cutting instru- ment	Other danger -ous weapon	Hands, fists, feet, etc.	Two- officer vehicle	One-o veh Alone	officer icle Asst	Detect special Alone		Ot	her Asst	Officer assaults cleared
Type of activity	Α	В	С	D	Е	F	G	Н	1	J	K	L	М
Responding to disturbance calls (family quarrels, person with firearm, etc.	5		1		4	1	2	2					4
2. Burglaries in progress or pursuing burglary suspects													
3. Robberies in progress or pursuing robbery suspects													
4. Attempting other arrests													
5. Civil disorder (riot, mass disobedience, etc.)													
6. Handling, transporting, custody of prisoners	1				1			1					
7. Investigating suspicious persons or circumstances													
8. Ambush – no warning													·
9. Mentally deranged													
10. Traffic pursuits and stops	2				2	1	1						2
11. All other													
12. TOTAL (1-11)	8		1		7	2	3	3					6
13. Number with person injury	6		1		5								
14. Number without personal injury	2				2								
15. Time of assaults	12 AM	2 AM	4 AM	6 AM	8 AM	10 AM	NOON	2 PM	4 PM	6 PM	8 PM	10 PM	UNK

15. Time of assaults	12 AM	2 AM	4 AM	6 AM	8 AM	10 AM	NOON	2 PM	4 PM	6 PM	8 PM	10 PM	UNK
	3	1	1	1								2	

		18 Years of age and over AGE SE																						
											_											RACE		
CLASSIFICATIONS OF OFFENSES	UCR	SE X	18	19	20	21	22	23	24	25 29	30 34	35 39	40 44	45 49	50 54	55 59	60 64	65 OV	тот	WHT	BLK	IND	ASN	PAC
MURDER/NONNEG MANSLAUGHTER	01A	М																						
		F																						
MANSLAUGHTER BY NEGLIGENCE	01B	М																						
		F																						
RAPE BY FORCE	02	М									3								3	1		3		
		F						1											1					
ROBBERY	03	М									1								1			1		
		F																						
AGGRAVATED ASSAULT	04	М	1	1	2		3	1		8	7	3		3	1	4			34	2		37	1	
		F				1				2	1		2						6					
BURGLARY	05	М	1	1	3	3				4	3		1			1			17	1		20		
		F		1						1	1		1						4					
LARCENY	06	М		1	2		1			7	4		1	2	1	4			23	1		31	2	
		F	1		1	2		1	1	1	1	2				1			11					
MOTOR VEHICLE THEFT	07	М				2				2									4			4		
		F																						
OTHER ASSAULTS	08	М	2		6	2	7	10	6	30	23	9	10	8	6	3			122	3		167	2	
		F	1		4	2	5	4	5	10	7	3	2	1	5	1			50					
ARSON	09	М																						
		F																						
FORGERY	10	М																				1		
		F							1										1					
FRAUD	11	М																				1		
		F							1										1					
EMBEZZLEMENT	12	М											1						1	1				
STOLEN PROPERTY		F																						
STOLEN PROPERTY	13	М																						
		F																						
VANDALISM	14	М	1				1	1		4				2		1			10		1	13		
		F						1	1	1					1				4					
WEAPONS	15	М							1	1	1				1				4	1		4		
		F										1							1					
PROSTITUTION	16	М																						
		F																						
PROSTITUTION	16a	М																						
		F																						

		AGE SE 18 19 20 21 22 23 24 29 34 39 44 49 54 59 64																						
																						RACE		
CLASSIFICATIONS OF OFFENSES	UCR		18	19	20	21	22	23	24			35 39						65 OV	тот	WHT	BLK	IND	ASN	PAC
ASSISTING OR PROMOTING PROSTITUTION	16b	М																						
		F																						
PURCHASING PROSTITUTION	16c	М																						
		F																						
SEX OFFENSES	17	М				1	2	1	2	3	3		1	1				1	15	1		15	1	
		F	1															1	2					
DRUG/SALE/MAN	180	М		1														1	2			3		
		F								1									1					
NARCOTICS	180a	М																						
		F																						
MARIJUANA	180b	М		1														1	2			3		
		F								1									1					
SYNTHETIC NARC	180c	М																						
		F																						
OTHER/NON-NARC	180d	М																						
		F																						
DRUG/POSSESSION	185	М	1		3	2	4	2		18	6	4	2	1	2	2	1		48	6		71	3	
		F	1		2	1	2	1		9	3	4	4	1	3		1		32					
NARCOTICS	185e	М										1							1			1	1	
		F								1									1					
MARIJUANA	185f	М	1		3	2	4	2		15	6	2	1	1	2	2	1		42	2		68	2	
		F	1		2	1	2	1		8	3	4	3	1	3		1		30					
SYNTHETIC NARC	185g	М								3		1	1						5	4		2		
		F											1						1					
OTHER/NON-NARC	185h	М																						
		F																						
GAMBLING	19	М																						
		F																						
BOOKMAKING	19a	М																						
		F																						
NUMBERS	19b	М																						
		F																						
OTHER GAMBLING	19c	М																						
		F																						
FAMILY/CHILD	20	М									1								1			1		
		F																						

										Α	GE											RACE		
CLASSIFICATIONS OF OFFENSES	UCR	SE X	18	19	20	21	22	23	24	25 29	30 34	35 39	40 44	45 49	50 54	55 59	60 64	65 OV	тот	WHT	BLK	IND	ASN	PAC
DRIVING INFLUENCE	21	М		1		1	4	1	4	7	9	2	3	4	4	2	1	1	44	4	2	48	3	
		F			1	1	2	1	2	2	2		2						13					
LIQUOR LAWS	22	М	2	1	1	2	2	5	2	13	21	2	6	5	4	2			68	6		123	2	
		F			3	2	5	6	3	12	10	4	3	6	7		1	1	63					
DRUNKENNESS	23	М	1		1			2	1	3	6	1	1	6	2	1			25			35		
		F		1			1			1	2	1	1	2	1				10					
DISORDERLY CONDUCT	24	М					2	2	3		2	1	2	2					14		1	22		
		F			1			2		2	1	1		2					9					
VAGRANCY	25	М																						
		F																						
ALL OTHER	26	М	3	2	1	4	7	2	2	20	12	4	6	3	1	4	1	3	75	6	1	89	5	
		F		3	1		3		3	7	5			1	2	1			26					
SUSPICION	27	М																						
		F																						
HUMAN TRAFFICKING/COMMERCI AL SEX ACTS	30	М																						
		F																						
HUMAN TRAFFICKING/INVOLUNTA RY SERVITUDE	31	М																						
		F																						
TOTAL BY SEX		М	12	8	19	17	33	27	21	120	102	26	34	37	22	24	3	6	511	33	5	689	19	
		F	4	5	13	9	18	17	17	49	33	16	15	13	19	3	2	2	235					
GRAND TOTAL			16	13	32	26	51	44	38	169	135	42	49	50	41	27	5	8	746	33	5	689	19	

	unaer	18 Year	rs or age	=										
					AC	3E						RACE		
CLASSIFICATIONS OF OFFENSES	UCR	SEX	Under 10	10-12	13-14	15	16	17	тот	WHT	BLK	IND	ASN	PAC
MURDER/NONNEG MANSLAUGHTER	01A	М												
		F												
MANSLAUGHTER BY NEGLIGENCE	01B	М												
		F												
RAPE BY FORCE	02	М												
		F												
ROBBERY	03	М												
		F												
AGGRAVATED ASSAULT	04	М			1	2		1	4			4		
		F												
BURGLARY	05	М			1	1		1	3			3		
		F												
LARCENY	06	М			5	3	1	4	13			20		
		F		3	4		·	·	7			20		
MOTOR VEHICLE THEFT	07	M		2	1	1	1	1	6			6		
	"	F		_	·	·		·	ŭ			0		
OTHER ASSAULTS	08	M	1	2	4	1		2	10			14		
		F	'		7		1	3	4			1-7		
ARSON	09	М						0						
, most		F												
FORGERY	10	M												
, sketki		F												
FRAUD	11	M												
	'''	F												
EMBEZZLEMENT	12	M												
	'-	F												
STOLEN PROPERTY	13	М												
orozeki koj ekri		F												
VANDALISM	14	М		3	11	1	1	1	17			17		
VALIDA LICIVI	'4	F		3					17			17		
WEAPONS	15	M		1				2	3			3		
WEAT ONG	15	F						2	3			3		
PROCEITITION	10													
PROSTITUTION	16	M												
PROSTITUTION	1.5	F												
PROSTITUTION	16a	M												
		F												<u> </u>

	unaer	18 Year	rs or age	3											
					AC	3E				RACE					
CLASSIFICATIONS OF OFFENSES	UCR	SEX	Under 10	10-12	13-14	15	16	17	тот	WHT	BLK	IND	ASN	PAC	
ASSISTING OR PROMOTING PROSTITUTION	16b	М													
		F													
PURCHASING PROSTITUTION	16c	М													
		F													
SEX OFFENSES	17	М			2				2			2			
		F													
DRUG/SALE/MAN	180	М													
		F													
NARCOTICS	180a	М													
		F													
MARIJUANA	180b	М													
		F													
SYNTHETIC NARC	180c	М													
		F													
OTHER/NON-NARC	180d	М													
		F													
DRUG/POSSESSION	185	М			1		1		2			5			
		F		1	2				3						
NARCOTICS	185e	М													
		F													
MARIJUANA	185f	М			1		1		2			5			
		F		1	2				3						
SYNTHETIC NARC	185g	М													
		F													
OTHER/NON-NARC	185h	М													
		F													
GAMBLING	19	М													
		F													
BOOKMAKING	19a	М													
		F													
NUMBERS	19b	М													
		F													
OTHER GAMBLING	19c	М													
		F													
FAMILY/CHILD	20	М													
		F													
			-			·								<u> </u>	

		To real			AC	3E			RACE					
CLASSIFICATIONS OF OFFENSES	UCR	SEX	Under 10	10-12	13-14	15	16	17	тот	WHT	BLK	IND	ASN	PAC
DRIVING INFLUENCE	21	М										1		
		F						1	1					
LIQUOR LAWS	22	М										5		
		F		1	1		1	2	5					
DRUNKENNESS	23	М						1	1			3		
		F						2	2					
DISORDERLY CONDUCT	24	М		1	1				2			2		
		F												
VAGRANCY	25	М												
		F												
ALL OTHER	26	М		2	4	2	1	4	13	2		17		
		F		2	1			3	6					
SUSPICION	27	М												
		F												
CURFEW	28	М												
		F												
RUN-AWAYS	29	М												
		F												
HUMAN TRAFFICKING/COMMERCIAL SEX ACTS	30	М												
		F												
HUMAN TRAFFICKING/INVOLUNTARY SERVITUDE	31	М												
		F												
	_													
TOTAL BY SEX		М	1	11	31	11	5	17	76	2		102		
	_	F		7	8		2	11	28					
GRAND TOTAL		<u> </u>	1	18	39	11	7	28	104	2		102		<u> </u>

MONTHLY RETURN OF ARSON OFFENSES KNOWN TO LAW ENFORCEMENT

1	2	3	4	5	6	7	8
PROPERTY CLASSIFICATION	Offenses Reported or Known to Police (Include Unfounded and attempts)	Unfounded, i.e. False or Baseless Complaints	Number of Actual Offenses (Column 2 Minus Column 3) (Include Attempts)	Total Offenses Cleared by Arrest or Exceptional Means (Include Column 6)	Number of Clearances Involving Only Persons Under 18 Years of Age	Offenses Where Structures Uninhabited, Abandoned, or not Normally in Use	Estimated Value of Property Damage
STRUCTURAL							
A. Single Occupancy Residential: Houses, Townhouses, Duplexes, etc.	2		2			2	
B. Other Residential: Apartments, Tenements, Flats, Hotels, Motels, Inns, Dormitories, Boarding Houses, etc.							
C. Storage: Barns, Garages, Warehouses, etc.							
D. Industrial/Manufacturing:							
E. Other Commercial: Stores, Restaurants, Offices, etc.							
F. Community/Public: Churches, Jails, Schools, Colleges, Hosptials, etc.							
G. All Other Structure: Out Buildings, Monuments, Buildings Under Constructions, etc.							
TOTAL STRUCTURAL	2		2			2	
MOBILE							
H. Motor Vehicles: Automoblies, Trucks, Buses, Motorcycles, etc. UCR Definition							
I. Other Mobile Property: Trailers, Recreational Vehicles, Airplanes, Boats, etc.							
TOTAL MOBILE							
OTHER							
J. TOTAL OTHER Crops, Timber, Fences, Signs, etc.							
TOTAL OTHER							
GRAND TOTAL	2		2			2	

RETURN A - MONTHLY RETURN OF OFFENSES KNOWN TO POLICE

(1)	(2)	(3)	(4)	(5)	(6)
Classification of Offense	Offenses Reported	Unfounded Offenses	Actual Offenses	Offenses Cleared	Juveniles Only
CRIMINAL HOMICIDE					
MURDER/NONNEG MANSLAUGHTER					
MANSLAUGHTER BY NEGLIGENCE					
TOTAL					
FORCIBLE RAPE					
RAPE	10	3	7	1	
ATTEMPTS TO COMMIT RAPE					
TOTAL	10	3	7	1	
ROBBERY					
FIREARM					
KNIFE/CUTTING INSTRUMENT	1	1			
OTHER DANGEROUS WEAPON					
STRONG-ARM (HANDS, FISTS)	1	1			
TOTAL	2	2			
ASSAULT					
FIREARM	3	1	2	1	
KNIFE OR CUTTING INSTRUMENT	5		5	3	
OTHER DANGEROUS WEAPON	4		4	1	
HANDS, FIST, FEET, AGGRAVATED	2		2	1	
OTHER ASSAULTS - SIMPLE	76	11	65	46	2
TOTAL	90	12	78	52	2
BURGLARY					
FORCIBLE ENTRY	8		8		
UNLAWFUL ENTRY - NO FORCE	6	2	4		
ATTEMPTED FORCIBLE ENTRY	1		1		
TOTAL	15	2	13		
LARCENY-THEFT					
THEFT (EX MOTOR VEHICLE)	154	9	145	32	5
TOTAL	154	9	145	32	5
MOTOR VEHICLE THEFT	<u>-</u>	-	-		-
AUTOS	5	2	3	2	
TRUCKS AND BUSES	-		•		
OTHER VEHICLES	1		1		
TOTAL	6	2	4	2	
GRAND TOTAL	277	30	247	87	7

PROPERTY STOLEN BY CLASSIFICATION

CLASSIFICATION OF OFFENSES	NUMBER ACTUAL OFFENSES	VALUE OF PROPERTY STOLEN
MURDER/NONNEG MANSLAUGHTER		
FORCIBLE RAPE	7	
ROBBERY		
HIGHWAY (STREET, ALLEYS, ETC.)		
COMMERCIAL HOUSE		
GAS OR SERVICE STATION		
CONVENIENCE STORE		
RESIDENCE		
BANK		
MISCELLANEOUS		
TOTAL ROBBERY		
BURGLARY		
RESIDENCE (DWELLING)		
NIGHT (6PM-6AM)	8	\$ 19,939
DAY (6AM-6PM)	2	\$ 325
UNKNOWN	1	\$ 775
NON-RESIDENCE (STORE ETC.)		
NIGHT (6PM-6AM)	2	\$ 500
DAY (6AM-6PM)		
UNKNOWN		
TOTAL BURGLARY	13	\$ 21,539
LARCENY-THEFT		
\$200 AND OVER	79	\$ 62,812
\$50 TO \$200	29	\$ 3,405
UNDER \$50	37	\$ 534
TOTAL	145	\$ 66,751
6X. NATURE OF LARCENIES UNDER ITEM 6		
POCKET-PICKING		
PURSE-SNATCHING		
SHOPLIFTING	18	\$ 3,317
FROM MOTOR VEHICLE	38	\$ 13,021
MOTOR VEHICLE PARTS & ACCESSORIES	1	\$ 13
BICYCLES	6	\$ 1,650
FROM BUILDING(EX C&H)	57	\$ 21,973
FROM COIN-OP MACHINES	1	\$ 300
ALL OTHER	24	\$ 26,477
TOTAL LARCENY	145	\$ 66,751
MOTOR VEHICLE THEFT	5	\$ 13,250
STOLEN & RECOVERED LOCALLY		
STOLEN LOCALLY & RECOVERED OTHER	1	
TOTAL STOLEN OTHER & RECOVERED LOCAL	1	
STOLEN IN OTHER JURIS & RECOVERED LOCALLY		
TOTAL MOTOR VEHICLE THEFT	5	\$ 13,250
GRAND TOTAL	170	

PROPERTY BY TYPE AND VALUE

Type of Property	Monetary Value of Property	Stolen in Your Jurisdiction
(1)	STOLEN (2)	RECOVERED (3)
CURRENCY, NOTES, ETC.	\$ 7,242	\$ 1,246
JEWELRY & PRECIOUS METALS	\$ 4,311	
CLOTHING AND FURS	\$ 4,708	\$ 172
LOCALLY STOLEN MOTOR VEHICLE	\$ 13,250	\$ 11,200
OFFICE EQUIPMENT	\$ 7,686	\$ 1,000
TV, RADIOS, CAMERAS, ETC.	\$ 11,684	\$ 3,544
FIREARMS	\$ 3,539	\$ 1,800
HOUSEHOLD GOODS	\$ 1,050	
CONSUMABLE GOODS	\$ 5,849	\$ 461
LIVESTOCK		
MISCELLANEOUS	\$ 42,221	\$ 4,728
GRAND TOTAL	\$ 101,540	\$ 24,151

LAW ENFORCEMENT OFFICERS KILLED OR ASSAULTED

		Ту	pe of V	Veapon				Type o	of Assig	nment			
	Total	_	Knife or other	Other	Hands, fists,	Two-	One-c	fficer icle	Detect special	tive or assign.	Ot	her	Officer
	assaults by weapon	Firearm	cutting instru- ment	danger -ous weapon	feet, etc.	officer vehicle	Alone	Asst	Alone	Ast	Alone	Asst	assaults cleared
Type of activity	А	В	С	D	Е	F	G	Н	I	J	K	L	М
Responding to disturbance calls (family quarrels, person with firearm, etc.													
2. Burglaries in progress or pursuing burglary suspects													
3. Robberies in progress or pursuing robbery suspects													
4. Attempting other arrests													
5. Civil disorder (riot, mass disobedience, etc.)													
6. Handling, transporting, custody of prisoners													
7. Investigating suspicious persons or circumstances	2		1		1		1	1					2
8. Ambush – no warning													
9. Mentally deranged													
10. Traffic pursuits and stops													
11. All other													
12. TOTAL (1-11)	2		1		1		1	1					2
13. Number with person injury													
14. Number without personal injury	2		1		1								
		ļ				J							
15. Time of assaults	12 AM	2 AM	4 004	e AM	0 111	10 AM	NOON	2 DM	4 PM	6 DM	O DM	10 DM	UNK

15. Time of assaults	12 AM	2 AM	4 AM	6 AM	8 AM	10 AM	NOON	2 PM	4 PM	6 PM	8 PM	10 PM	UNK
				1				1					

MONTHLY RETURN OF ARSON OFFENSES KNOWN TO LAW ENFORCEMENT

1	2	3	4	5	6	7	8
PROPERTY CLASSIFICATION	Offenses Reported or Known to Police (Include Unfounded and attempts)	Unfounded, i.e. False or Baseless Complaints	Number of Actual Offenses (Column 2 Minus Column 3) (Include Attempts)	Total Offenses Cleared by Arrest or Exceptional Means (Include Column 6)	Number of Clearances Involving Only Persons Under 18 Years of Age	Offenses Where Structures Uninhabited, Abandoned, or not Normally in Use	Estimated Value of Property Damage
STRUCTURAL							
A. Single Occupancy Residential: Houses, Townhouses, Duplexes, etc.							
B. Other Residential: Apartments, Tenements, Flats, Hotels, Motels, Inns, Dormitories, Boarding Houses, etc.							
C. Storage: Barns, Garages, Warehouses, etc.							
D. Industrial/Manufacturing:							
E. Other Commercial: Stores, Restaurants, Offices, etc.							
F. Community/Public: Churches, Jails, Schools, Colleges, Hosptials, etc.							
G. All Other Structure: Out Buildings, Monuments, Buildings Under Constructions, etc.							
TOTAL STRUCTURAL							
MOBILE							
H. Motor Vehicles: Automoblies, Trucks, Buses, Motorcycles, etc. UCR Definition							
I. Other Mobile Property: Trailers, Recreational Vehicles, Airplanes, Boats, etc.							
TOTAL MOBILE							
OTHER							
J. TOTAL OTHER Crops, Timber, Fences, Signs, etc.	2		2				\$101
TOTAL OTHER	2		2				\$101
GRAND TOTAL	2		2				\$101

RETURN A - MONTHLY RETURN OF OFFENSES KNOWN TO POLICE

(1)	(2)	(3)	(4)	(5)	(6)
Classification of Offense	Offenses Reported	Unfounded Offenses	Actual Offenses	Offenses Cleared	Juveniles Only
CRIMINAL HOMICIDE					
MURDER/NONNEG MANSLAUGHTER					
MANSLAUGHTER BY NEGLIGENCE					
TOTAL					
FORCIBLE RAPE					
RAPE					
ATTEMPTS TO COMMIT RAPE					
TOTAL					
ROBBERY					
FIREARM					
KNIFE/CUTTING INSTRUMENT					
OTHER DANGEROUS WEAPON					
STRONG-ARM (HANDS, FISTS)					
TOTAL					
ASSAULT					
FIREARM	1		1	1	
KNIFE OR CUTTING INSTRUMENT	1		1	1	
OTHER DANGEROUS WEAPON					
HANDS, FIST, FEET, AGGRAVATED	4		4	2	
OTHER ASSAULTS - SIMPLE	13		13	12	2
TOTAL	19		19	16	2
BURGLARY					
FORCIBLE ENTRY	13		13	7	
UNLAWFUL ENTRY - NO FORCE	3		3	2	
ATTEMPTED FORCIBLE ENTRY					
TOTAL	16		16	9	
LARCENY-THEFT					
THEFT (EX MOTOR VEHICLE)	69		69	10	3
TOTAL	69		69	10	3
MOTOR VEHICLE THEFT					
AUTOS	3	1	3	1	
TRUCKS AND BUSES		1			
OTHER VEHICLES					
TOTAL	3		3	1	
GRAND TOTAL	107		107	36	5

PROPERTY STOLEN BY CLASSIFICATION

CLASSIFICATION OF OFFENSES	NUMBER ACTUAL OFFENSES	VALUE OF PROPERTY STOLEN
MURDER/NONNEG MANSLAUGHTER		
FORCIBLE RAPE		
ROBBERY		
HIGHWAY (STREET, ALLEYS, ETC.)		
COMMERCIAL HOUSE		
GAS OR SERVICE STATION		
CONVENIENCE STORE		
RESIDENCE		
BANK		
MISCELLANEOUS		
TOTAL ROBBERY		
BURGLARY		
RESIDENCE (DWELLING)		
NIGHT (6PM-6AM)	3	\$ 3,200
DAY (6AM-6PM)	1	, ,
UNKNOWN		
NON-RESIDENCE (STORE ETC.)		
NIGHT (6PM-6AM)	12	\$ 1,858
DAY (6AM-6PM)		,,,,,,,,,,,,,,,,,,,,,,,,,,,,,,,,,,,,,,,
UNKNOWN		
TOTAL BURGLARY	16	\$ 5,058
LARCENY-THEFT		, ,
\$200 AND OVER	20	\$ 37,702
\$50 TO \$200	20	\$ 1,865
UNDER \$50	29	
TOTAL	69	\$ 39,977
6X. NATURE OF LARCENIES UNDER ITEM 6		
POCKET-PICKING		
PURSE-SNATCHING		
SHOPLIFTING	4	\$ 25
FROM MOTOR VEHICLE	23	\$ 3,550
MOTOR VEHICLE PARTS & ACCESSORIES	2	\$ 275
BICYCLES	7	\$ 2,100
FROM BUILDING(EX C&H)	24	
FROM COIN-OP MACHINES		
ALL OTHER	9	\$ 3,917
TOTAL LARCENY	69	
MOTOR VEHICLE THEFT	3	
STOLEN & RECOVERED LOCALLY	2	
STOLEN LOCALLY & RECOVERED OTHER		
TOTAL STOLEN OTHER & RECOVERED LOCAL	2	
STOLEN IN OTHER JURIS & RECOVERED LOCALLY	_	
TOTAL MOTOR VEHICLE THEFT	3	\$ 22,600
GRAND TOTAL	88	

PROPERTY BY TYPE AND VALUE

Type of Property	Monetary Value of Property	Stolen in Your Jurisdiction
(1)	STOLEN (2)	RECOVERED (3)
CURRENCY, NOTES, ETC.	\$ 1,841	
JEWELRY & PRECIOUS METALS	\$ 24,350	
CLOTHING AND FURS	\$ 110	
LOCALLY STOLEN MOTOR VEHICLE	\$ 21,500	\$ 18,000
OFFICE EQUIPMENT	\$ 5,465	\$ 865
TV, RADIOS, CAMERAS, ETC.	\$ 2,165	\$ 100
FIREARMS	\$ 3,150	\$ 1,200
HOUSEHOLD GOODS		
CONSUMABLE GOODS	\$ 545	\$ 135
LIVESTOCK		
MISCELLANEOUS	\$ 8,509	\$ 460
GRAND TOTAL	\$ 67,635	\$ 20,760

								18	rears		e and	over												
CLASSIFICATIONS OF		SE								25	GE 30	35	40	45	50	55	60	65				RACE		
OFFENSES MURDER/NONNEG	UCR	Х	18	19	20	21	22	23	24	29	34	39	44	49	54	59	64	ΟV	тот	WHT	BLK	IND	ASN	PAC
MANSLAUGHTER	01A	М																						
1444101 ALIQUETED DV		F																						
MANSLAUGHTER BY NEGLIGENCE	01B	М																						
		F																						
RAPE BY FORCE	02	М																						
		F																						
ROBBERY	03	М																						
		F																						
AGGRAVATED ASSAULT	04	М										1		1			1		3	3		1		
		F															1		1					
BURGLARY	05	М			1					1									2	1		1		
		F																						
LARCENY	06	М			1					4				1					6	7				
		F						1											1					
MOTOR VEHICLE THEFT	07	М		1															1	1				
		F																						
OTHER ASSAULTS	08	М								1	2		2		1			1	7	6		2		
		F												1					1					
ARSON	09	М											1			1			2	2				
		F																						
FORGERY	10	М																						
		F																						
FRAUD	11	М																						
		F																						
EMBEZZLEMENT	12	М																						
		F																						
STOLEN PROPERTY	13	М																						
		F																						
VANDALISM	14	М			1					1		1							3	2		1		
		F																						
WEAPONS	15	М						1	1										2	2		1		
		F											1						1					
PROSTITUTION	16	М																						
		F																						
PROSTITUTION	16a	М																						
		F																						

								10	rear	s of ag	e and	over												
01 40015104510410 05				ı	l		ı	l	l	_	GE	L 0.5	40	L 45	l =0	l		05				RACE		
CLASSIFICATIONS OF OFFENSES	UCR	SE X	18	19	20	21	22	23	24	25 29	30 34	35 39	40 44	45 49	50 54	55 59	60 64	65 OV	тот	WHT	BLK	IND	ASN	PAC
ASSISTING OR PROMOTING PROSTITUTION	16b	М																						
		F																						
PURCHASING PROSTITUTION	16c	М																						
		F																						
SEX OFFENSES	17	М	1	1															2	2				
DDUG/CALE/MAN		F																						
DRUG/SALE/MAN	180	M				1	1	1	1					1					5	7		1		
NARCOTICS	180a	F M					1	1			1								3 1	3				
	1.000	F					1				1								2					
MARIJUANA	180b	М				1		1	1					1					4	3		1		
		F																						
SYNTHETIC NARC	180c	М																		1				
		F						1											1					
OTHER/NON-NARC	180d																							
		F																						
DRUG/POSSESSION	185	М				1													1	1				
		F																						
NARCOTICS	185e	М																						
		F																						
MARIJUANA	185f	М				1													1	1				
		F																						
SYNTHETIC NARC	185g	М																						
		F																						
OTHER/NON-NARC	185h	М																						
		F																						
GAMBLING	19	М																						
		F																						
BOOKMAKING	19a	М																						
		F																						
NUMBERS	19b	М																						
		F																						
OTHER GAMBLING	19c	М																						
		F																						
FAMILY/CHILD	20	М																						
		F																						

										A	GE											RACE		
CLASSIFICATIONS OF OFFENSES	UCR	SE X	18	19	20	21	22	23	24	25 29	30 34	35 39	40 44	45 49	50 54	55 59	60 64	65 OV	тот	WHT	BLK	IND	ASN	PAC
DRIVING INFLUENCE	21	М				1		1			2			1			1		6	7		1		
		F												2					2					
LIQUOR LAWS	22	М	1	1	1		1						1						5	3		2		
		F																						
DRUNKENNESS	23	М																						
		F																						
DISORDERLY CONDUCT	24	М					1	2					1						4	3	1			
		F																						
VAGRANCY	25	М																						
		F																						
ALL OTHER	26	М	5	3	1	1		2		2	3	3	3	2	1	2		1	29	30	1	6	1	
		F						1		1			2	3			2		9					
SUSPICION	27	М																						
		F																						
HUMAN TRAFFICKING/COMMERCI AL SEX ACTS	30	М																						
		F																						
HUMAN TRAFFICKING/INVOLUNTA RY SERVITUDE	31	М																						
		F																						
TOTAL BY SEX		М	7	6	5	4	3	7	2	9	7	5	8	6	2	3	2	2	78	77	2	16	1	
		F					1	3		1	1		3	6			3		18					
GRAND TOTAL			7	6	5	4	4	10	2	10	8	5	11	12	2	3	5	2	96	77	2	16	1	

	under	18 Yea	rs or age											
					AC	3E						RACE		
CLASSIFICATIONS OF OFFENSES	UCR	SEX	Under 10	10-12	13-14	15	16	17	тот	WHT	BLK	IND	ASN	PAC
MURDER/NONNEG MANSLAUGHTER	01A	М												
		F												
MANSLAUGHTER BY NEGLIGENCE	01B	М												
		F												
RAPE BY FORCE	02	М												
		F												
ROBBERY	03	М												
		F												
AGGRAVATED ASSAULT	04	М												
		F												
BURGLARY	05	M												
		F												
LARCENY	06	M		3	2				5	5				
		F							Ü					
MOTOR VEHICLE THEFT	07	M												
I MOTOR VEHICLE THEFT	"	F												
OTHER ASSAULTS	08	M					1		1	2				
OTHER ASSAULTS		F					'	1	1					
ARSON	09	М						'						
ANSON	09	F												
FORGERY	10	М												
FORGERT	10	F												
ERAUD	11													
FRAUD	11	M F												
EMBEZZLEMENT	12	М												
LIVIBLEZELLIVILIVI	12	F												
STOLEN PROPERTY	13													
STOLEN PROPERTY	13	M F												
VANDALIOM	14													
VANDALISM	14	M												
WEADONG	1	F												
WEAPONS	15	M												
		F												
PROSTITUTION	16	M _												
		F												
PROSTITUTION	16a	М												
		F												<u> </u>

	unaer	18 Yea	s or age)										
					AC	3E						RACE		
CLASSIFICATIONS OF OFFENSES	UCR	SEX	Under 10	10-12	13-14	15	16	17	тот	WHT	BLK	IND	ASN	PAC
ASSISTING OR PROMOTING PROSTITUTION	16b	М												
		F												
PURCHASING PROSTITUTION	16c	М												
		F												
SEX OFFENSES	17	М												
		F												
DRUG/SALE/MAN	180	М												
		F												
NARCOTICS	180a	M												
IVINGENIGE	1000	F												
MARIJUANA	180b	М												
WALIGOARA	1000	F												
SYNTHETIC NARC	180c	М												
STATILLIC NANC	1000	F												
OTHER/NON-NARC	180d	М												
OTHER/NON-NARC	1800	F												
DRILO/ROSSESSION	405													
DRUG/POSSESSION	185	M												
MDOGTICO	1.05	F												
NARCOTICS	185e	M												
		F												
MARIJUANA	185f	M												
		F												
SYNTHETIC NARC	185g													
		F												
OTHER/NON-NARC	185h													
		F												
GAMBLING	19	М												
		F												
BOOKMAKING	19a	М												
		F												
NUMBERS	19b	М												
		F												
OTHER GAMBLING	19c	М												
		F												
FAMILY/CHILD	20	М												
		F												

					AC	3E						RACE		
CLASSIFICATIONS OF OFFENSES	UCR	SEX	Under 10	10-12	13-14	15	16	17	тот	WHT	BLK	IND	ASN	PAC
DRIVING INFLUENCE	21	М						1	1	1				
		F												
LIQUOR LAWS	22	М				1			1	1				
		F												
DRUNKENNESS	23	М												
		F												
DISORDERLY CONDUCT	24	М												
		F												
VAGRANCY	25	М												
		F												
ALL OTHER	26	М						1	1	1				
		F												
SUSPICION	27	М												
		F												
CURFEW	28	М												
		F												
RUN-AWAYS	29	М												
		F												
HUMAN TRAFFICKING/COMMERCIAL SEX ACTS	30	М												
		F												
HUMAN TRAFFICKING/INVOLUNTARY SERVITUDE	31	М												
		F												
TOTAL BY SEX		М		3	2	1	1	2	9	10				
		F						1	1					
GRAND TOTAL				3	2	1	1	3	10	10				

RETURN A - MONTHLY RETURN OF OFFENSES KNOWN TO POLICE

(1)	(2)	(3)	(4)	(5)	(6)
Classification of Offense	Offenses Reported	Unfounded Offenses	Actual Offenses	Offenses Cleared	Juveniles Only
CRIMINAL HOMICIDE					
MURDER/NONNEG MANSLAUGHTER					
MANSLAUGHTER BY NEGLIGENCE					
TOTAL					
FORCIBLE RAPE					
RAPE					
ATTEMPTS TO COMMIT RAPE					
TOTAL					
ROBBERY					
FIREARM					
KNIFE/CUTTING INSTRUMENT					
OTHER DANGEROUS WEAPON					
STRONG-ARM (HANDS, FISTS)	1		1		
TOTAL	1		1		
ASSAULT					
FIREARM					
KNIFE OR CUTTING INSTRUMENT	4		4	3	1
OTHER DANGEROUS WEAPON					
HANDS, FIST, FEET, AGGRAVATED	1		1	1	
OTHER ASSAULTS - SIMPLE	43		43	26	
TOTAL	48		48	30	1
BURGLARY					
FORCIBLE ENTRY	8		8		
UNLAWFUL ENTRY - NO FORCE	5		5	1	
ATTEMPTED FORCIBLE ENTRY					
TOTAL	13		13	1	
LARCENY-THEFT					
THEFT (EX MOTOR VEHICLE)	97		97	14	2
TOTAL	97		97	14	2
MOTOR VEHICLE THEFT					
AUTOS	5	1	5		
TRUCKS AND BUSES		1			
OTHER VEHICLES					
TOTAL	5		5		
GRAND TOTAL	164		164	45	3

PROPERTY STOLEN BY CLASSIFICATION

CLASSIFICATION OF OFFENSES	NUMBER ACTUAL OFFENSES	VALUE OF PROPERTY STOLEN
MURDER/NONNEG MANSLAUGHTER		
FORCIBLE RAPE		
ROBBERY		
HIGHWAY (STREET, ALLEYS, ETC.)		
COMMERCIAL HOUSE		
GAS OR SERVICE STATION		
CONVENIENCE STORE		
RESIDENCE		
BANK		
MISCELLANEOUS	1	
TOTAL ROBBERY	1	
BURGLARY		
RESIDENCE (DWELLING)		
NIGHT (6PM-6AM)		
DAY (6AM-6PM)	1	
UNKNOWN		
NON-RESIDENCE (STORE ETC.)		
NIGHT (6PM-6AM)	4	
DAY (6AM-6PM)	8	
UNKNOWN		
TOTAL BURGLARY	13	
LARCENY-THEFT		
\$200 AND OVER	3	\$ 1,200
\$50 TO \$200	1	\$ 70
UNDER \$50	93	\$ 42
TOTAL	97	\$ 1,312
6X. NATURE OF LARCENIES UNDER ITEM 6		
POCKET-PICKING		
PURSE-SNATCHING		
SHOPLIFTING	1	\$ 15
FROM MOTOR VEHICLE	11	\$ 400
MOTOR VEHICLE PARTS & ACCESSORIES		
BICYCLES	13	
FROM BUILDING(EX C&H)	15	\$7
FROM COIN-OP MACHINES		
ALL OTHER	57	\$ 890
TOTAL LARCENY	97	\$ 1,312
MOTOR VEHICLE THEFT	5	
STOLEN & RECOVERED LOCALLY		
STOLEN LOCALLY & RECOVERED OTHER		
TOTAL STOLEN OTHER & RECOVERED LOCAL		
STOLEN IN OTHER JURIS & RECOVERED LOCALLY		
TOTAL MOTOR VEHICLE THEFT	5	
GRAND TOTAL	116	\$ 1,312

PROPERTY BY TYPE AND VALUE

Type of Property	Monetary Value of Property	Stolen in Your Jurisdiction
(1)	STOLEN (2)	RECOVERED (3)
CURRENCY, NOTES, ETC.	\$ 425	\$ 15
JEWELRY & PRECIOUS METALS		
CLOTHING AND FURS		
LOCALLY STOLEN MOTOR VEHICLE		
OFFICE EQUIPMENT	\$ 400	
TV, RADIOS, CAMERAS, ETC.		
FIREARMS		
HOUSEHOLD GOODS		
CONSUMABLE GOODS		
LIVESTOCK		
MISCELLANEOUS	\$ 507	\$ 7
GRAND TOTAL	\$ 1,332	\$ 22

								18	Years	s of ag	e and	over												
											GE			<u> </u>								RACE		
CLASSIFICATIONS OF OFFENSES	UCR	SE X	18	19	20	21	22	23	24	25 29	30 34	35 39	40 44	45 49	50 54	55 59	60 64	65 OV	тот	WHT	BLK	IND	ASN	PAC
MURDER/NONNEG MANSLAUGHTER	01A	М																						
		F																						
MANSLAUGHTER BY NEGLIGENCE	01B	М																						
		F																						
RAPE BY FORCE	02	М																						
		F																						
ROBBERY	03	М																						
		F																						
AGGRAVATED ASSAULT	04	М						1	1										2	2		1		
		F	1																1					
BURGLARY	05	М																						
		F																						
LARCENY	06	М	1	1		1	1			2	3			1		1			11	9	1		1	
		F																						
MOTOR VEHICLE THEFT	07	М																						
		F																						
OTHER ASSAULTS	08	М	1	1				1	2	4	3			4	1				17	12	2	9		
		F	1			1				1	2			1					6					
ARSON	09	М																						
		F																						
FORGERY	10	М																						
		F																						
FRAUD	11	М																						
		F																						
EMBEZZLEMENT	12	М																						
		F																						
STOLEN PROPERTY	13	М																						
		F																						
VANDALISM	14	М																				1		
		F									1								1					
WEAPONS	15	М					1		1	2		1					1	1	7	8				
		F									1								1					
PROSTITUTION	16	М																						
		F																						
PROSTITUTION	16a	М																						
		F																						

								18	Years	s of ag	ge and	over												
											GE											RACE		
CLASSIFICATIONS OF OFFENSES	UCR	SE X	18	19	20	21	22	23	24	25 29	30 34	35 39	40 44	45 49	50 54	55 59	60 64	65 OV	тот	WHT	BLK	IND	ASN	PAC
ASSISTING OR PROMOTING PROSTITUTION	16b	М																						
		F																						
PURCHASING PROSTITUTION	16c	М																						
		F																						
SEX OFFENSES	17	М											1				1		2			1	1	
		F																						
DRUG/SALE/MAN	180	М				1					1			1					3	5				
		F			1						1								2					
NARCOTICS	180a	М				1													1	1				
		F																						
MARIJUANA	180b	М												1					1	2				
		F			1														1					
SYNTHETIC NARC	180c	М																						
		F																						
OTHER/NON-NARC	180d	М									1								1	2				
		F									1								1					
DRUG/POSSESSION	185	М				1				1	4	1	3						10	12				
		F							1		1								2					
NARCOTICS	185e	М																						
		F																						
MARIJUANA	185f	М				1				1	4	1	3						10	12				
		F							1		1								2					
SYNTHETIC NARC	185g	М																						
		F																						
OTHER/NON-NARC	185h	М																						
		F																						
GAMBLING	19	М																						
		F																						
BOOKMAKING	19a	М																						
		F																						
NUMBERS	19b	М																						
		F																						
OTHER GAMBLING	19c	М																						
		F																						
FAMILY/CHILD	20	М																						
		F																						

										A	GE											RACE		
CLASSIFICATIONS OF OFFENSES	UCR	SE X	18	19	20	21	22	23	24	25 29	30 34	35 39	40 44	45 49	50 54	55 59	60 64	65 OV	тот	WHT	BLK	IND	ASN	PAC
DRIVING INFLUENCE	21	М		1		5	1	1	4	10	7	5	3	10	3	3	4	1	58	56	2	12	1	
		F	2				1	1		3	2	1		2			1		13					
LIQUOR LAWS	22	М	3	7	3							1	1						15	14		6		
		F	2	1	1					1									5					
DRUNKENNESS	23	М																						
		F																						
DISORDERLY CONDUCT	24	М	1	2					2	3	3	1	2	2					16	12		5		
		F								1									1					
VAGRANCY	25	М																						
		F																						
ALL OTHER	26	М			1	3		2	1	15	8	3	1	7	2	1	1	1	46	46	3	6	2	
		F							1	2	5		1			2			11					
SUSPICION	27	М																						
		F																						
HUMAN TRAFFICKING/COMMERCI AL SEX ACTS	30	M																						
		F																						
HUMAN TRAFFICKING/INVOLUNTA RY SERVITUDE	31	M																						
		F																						
TOTAL BY SEX		М	6	12	4	11	3	5	11	37	29	12	11	25	6	5	7	3	187	176	8	41	5	
		F	6	1	2	1	1	1	2	8	13	1	1	3		2	1		43					
GRAND TOTAL			12	13	6	12	4	6	13	45	42	13	12	28	6	7	8	3	230	176	8	41	5	

	unaer	18 Year	ars of age											
			AGE							RACE				
CLASSIFICATIONS OF OFFENSES	UCR	SEX	Under 10	10-12	13-14	15	16	17	тот	WHT	BLK	IND	ASN	PAC
MURDER/NONNEG MANSLAUGHTER	01A	М												
		F												
MANSLAUGHTER BY NEGLIGENCE	01B	М												
		F												
RAPE BY FORCE	02	М												
		F												
ROBBERY	03	М												
		F												
AGGRAVATED ASSAULT	04	М								1				
		F					1		1					
BURGLARY	05	M												
		F												
LARCENY	06	М			1				1	2				
		F			·	1			1	_				
MOTOR VEHICLE THEFT	07	M												
		F												
OTHER ASSAULTS	08	M												
		F												
ARSON	09	M												
		F												
FORGERY	10	M												
		F												
FRAUD	11	M												
		F												
EMBEZZLEMENT	12	M												
		F												
STOLEN PROPERTY	13	M												
		F												
VANDALISM	14	М												
		F												
WEAPONS	15	М												
		F												
PROSTITUTION	16	М												
		F												
PROSTITUTION	16a	М												
	100	F												
		<u> </u>	L	L			L			l				

	unaer	18 Year	rs or age)										
					AC	3E				RACE				
CLASSIFICATIONS OF OFFENSES	UCR	SEX	Under 10	10-12	13-14	15	16	17	тот	WHT	BLK	IND	ASN	PAC
ASSISTING OR PROMOTING PROSTITUTION	16b	М												
		F												
PURCHASING PROSTITUTION	16c	М												
		F												
SEX OFFENSES	17	М												
		F												
DRUG/SALE/MAN	180	М				1			1	1				
		F												
NARCOTICS	180a	М												
		F												
MARIJUANA	180b	М				1			1	1				
		F												
SYNTHETIC NARC	180c	М												
		F												
OTHER/NON-NARC	180d	М												
		F												
DRUG/POSSESSION	185	М								1				
		F				1			1					
NARCOTICS	185e	М												
		F												
MARIJUANA	185f	М								1				
		F				1			1					
SYNTHETIC NARC	185g	М												
		F												
OTHER/NON-NARC	185h	М												
		F												
GAMBLING	19	М												
		F												
BOOKMAKING	19a	М												
		F												
NUMBERS	19b	М												
		F												
OTHER GAMBLING	19c	М												
		F												
FAMILY/CHILD	20	М												
		F												
L														

			s or age		AC	GE .						RACE		
CLASSIFICATIONS OF OFFENSES	UCR	SEX	Under 10	10-12	13-14	15	16	17	тот	WHT	BLK	IND	ASN	PAC
DRIVING INFLUENCE	21	М								1				
		F						1	1					
LIQUOR LAWS	22	М					1	2	3	8				
		F				1	2	2	5					
DRUNKENNESS	23	М												
		F												
DISORDERLY CONDUCT	24	М												
		F												
VAGRANCY	25	М												
		F												
ALL OTHER	26	М					1		1	1	1			
		F						1	1					
SUSPICION	27	М												
		F												
CURFEW	28	М												
		F												
RUN-AWAYS	29	М												
		F												
HUMAN TRAFFICKING/COMMERCIAL SEX ACTS	30	М												
		F												
HUMAN TRAFFICKING/INVOLUNTARY SERVITUDE	31	М												
		F												
TOTAL BY SEX		М			1	1	2	2	6	15	1			
		F				3	3	4	10					<u> </u>
GRAND TOTAL					1	4	5	6	16	15	1			

RETURN A - MONTHLY RETURN OF OFFENSES KNOWN TO POLICE

(1)	(2)	(3)	(4)	(5)	(6)
Classification of Offense	Offenses Reported	Unfounded Offenses	Actual Offenses	Offenses Cleared	Juveniles Only
CRIMINAL HOMICIDE					
MURDER/NONNEG MANSLAUGHTER					1
MANSLAUGHTER BY NEGLIGENCE					
TOTAL					
FORCIBLE RAPE					
RAPE		1	-1	1	
ATTEMPTS TO COMMIT RAPE					
TOTAL		1	-1	1	
ROBBERY					
FIREARM		1			
KNIFE/CUTTING INSTRUMENT					
OTHER DANGEROUS WEAPON					
STRONG-ARM (HANDS, FISTS)					
TOTAL					
ASSAULT					
FIREARM	2		2	2	
KNIFE OR CUTTING INSTRUMENT	1		1		
OTHER DANGEROUS WEAPON	3		3	2	
HANDS, FIST, FEET, AGGRAVATED	1		1	5	
OTHER ASSAULTS - SIMPLE	56	2	54	49	6
TOTAL	63	2	61	58	6
BURGLARY					
FORCIBLE ENTRY	3		3	1	
UNLAWFUL ENTRY - NO FORCE	18		18	2	2
ATTEMPTED FORCIBLE ENTRY					
TOTAL	21		21	3	2
LARCENY-THEFT					
THEFT (EX MOTOR VEHICLE)	179	5	174	31	4
TOTAL	179	5	174	31	4
MOTOR VEHICLE THEFT					
AUTOS	8	2	6	1	
TRUCKS AND BUSES	5		5	3	1
OTHER VEHICLES	1	†	1		
TOTAL	14	2	12	4	1
GRAND TOTAL	277	10	267	97	13

PROPERTY STOLEN BY CLASSIFICATION

TOTAL BURGLARY 21 5	CLASSIFICATION OF OFFENSES	NUMBER ACTUAL OFFENSES	VALUE OF PROPERTY STOLEN
ROBBERY	MURDER/NONNEG MANSLAUGHTER		
HIGHWAY (STREET, ALLEYS, ETC.) COMMERCIAL HOUSE	FORCIBLE RAPE		
COMMERCIAL HOUSE GAS OR SERVICE STATION CONVENIENCE STORE RESIDENCE BANK MISCELLANEOUS TOTAL ROBBERY BURGLARY RESIDENCE (DWELLING) NIGHT (6PM-6AM) 1 DAY (6AM-6PM) 5 UNKNOWN NON-RESIDENCE (STORE ETC.) NIGHT (6PM-6AM) 9 1 UNKNOWN 1 TOTAL BURGLARY 21 LARCENY-THEFT \$200 AND OVER \$50 TO \$200 45 UNDER \$50 UNDER \$50 44 CAN ATURE OF LARCENIES UNDER ITEM 6 POCKET-PICKING PURSE-SNATCHING SHOPLIFTING FROM MOTOR VEHICLE BICYCLES BICY	ROBBERY		
GAS OR SERVICE STATION CONVENIENCE STORE RESIDENCE BANK	HIGHWAY (STREET, ALLEYS, ETC.)		
CONVENIENCE STORE RESIDENCE BANK MISCELLANEOUS TOTAL ROBBERY BURGLARY RESIDENCE (DWELLING) NIGHT (6PM-6AM) DAY (6AM-6PM) IUNKNOWN NON-RESIDENCE (STORE ETC.) NIGHT (6PM-6AM) 2 DAY (6AM-6PM) 9 UNKNOWN TOTAL BURGLARY 21 S LARCENY-THEFT \$200 AND OVER \$5 TO \$200 45 UNDER \$50 44 TOTAL 174 \$6X. NATURE OF LARCENIES UNDER ITEM 6 POCKET-PICKING PURSE-SNATCHING SHOPLIFTING FROM MOTOR VEHICLE BICYCLES BICYCLES A4 TOTAL LARCENY TOTAL LARCENY 1 ALL OTHER TOTAL LARCENY 1 ALL OTHER ALL OTHER TOTAL LARCENY 1 ALL OTHER TOTAL LARCENY 1 ALL OTHER 46 S TOTAL LARCENY 174 STOLEN & RECOVERED LOCALLY STOLEN & RECOVERED LOCALLY STOLEN IN OTHER JURIS & RECOVERED LOCALLY STOLEN IN OTHER JURIS & RECOVERED LOCALLY STOLEN IN OTHER JURIS & RECOVERED LOCALLY	COMMERCIAL HOUSE		
RESIDENCE BANK MISCELLANEOUS TOTAL ROBBERY BURGLARY RESIDENCE (DWELLING) NIGHT (6PM-6AM) DAY (6AM-6PM) UNKNOWN NON-RESIDENCE (STORE ETC.) NIGHT (6PM-6AM) DAY (6AM-6PM) DAY (6AM-6PM) DAY (6AM-6PM) UNKNOWN TOTAL BURGLARY 1 LARCENY-THEFT \$200 AND OVER \$55 TO \$200 45 UNDER \$50 UNDER \$50 UNDER \$50 TOTAL TOTAL TOTAL TOTAL TOTAL FROM BUILDING(EX C&H) FROM BUILDING(EX C&H) FROM COIN-OP MACHINES ALL OTHER TOTAL LARCENY TOTAL LARCENY TOTAL TOTAL ALL OTHER TOTAL LARCENY TOTAL BY TOTAL T	GAS OR SERVICE STATION		
BANK	CONVENIENCE STORE		
MISCELLANEOUS	RESIDENCE		
BURGLARY RESIDENCE (DWELLING)	BANK		
BURGLARY RESIDENCE (DWELLING) NIGHT (6PM-6AM) DAY (6AM-6PM) UNKNOWN NON-RESIDENCE (STORE ETC.) NIGHT (6PM-6AM) DAY (6AM-6PM) DAY (6AM-6PM) DAY (6AM-6PM) DAY (6AM-6PM) UNKNOWN TOTAL BURGLARY LARCENY-THEFT \$200 AND OVER \$5 \$5 \$5 \$5 \$5 \$5 \$5 \$5 \$5 \$5 \$5 \$5 \$5 \$5 \$5 \$5 \$6 \$5 \$6 \$5 \$6 \$5 \$7 \$5 \$7 \$5 \$8 \$5 \$7 \$5 \$8 \$5 \$9 \$6	MISCELLANEOUS		
RESIDENCE (DWELLING) NIGHT (6PM-6AM) DAY (6AM-6PM) UNKNOWN NON-RESIDENCE (STORE ETC.) NIGHT (6PM-6AM) 2 DAY (6AM-6PM) DAY (6AM-6PM) 9 UNKNOWN 4 STOLEN THEFT \$200 AND OVER \$5 SSO TO \$200 45 UNDER \$50 44 TOTAL 174 \$6X. NATURE OF LARCENIES UNDER ITEM 6 POCKET-PICKING PURSE-SNATCHING SHOPLIFTING \$10 SHOPLIFTING BICYCLES BICYCLES BICYCLES \$34 FROM BUILDING(EX C&H) FROM COIN-OP MACHINES ALL OTHER TOTAL LARCENY 12 STOLEN & RECOVERED LOCALLY STOLEN IN OTHER & RECOVERED LOCALLY	TOTAL ROBBERY		
NIGHT (6PM-6AM)	BURGLARY		
DAY (6AM-6PM) 5	RESIDENCE (DWELLING)		
UNKNOWN NON-RESIDENCE (STORE ETC.)	NIGHT (6PM-6AM)	1	\$ 1,700
NON-RESIDENCE (STORE ETC.) NIGHT (6PM-6AM) 2 DAY (6AM-6PM) 9 UNKNOWN 4 5 LARCENY-THEFT 200 AND OVER 85 5 \$50 TO \$200 45 UNDER \$50 44 TOTAL 174 5 6X. NATURE OF LARCENIES UNDER ITEM 6 PURSE-SNATCHING 1 PURSE-SNATCHING 1 PURSE-SNATCHING 23 FROM MOTOR VEHICLE 35 5 BICYCLES 34 FROM BUILDING(EX C&H) 33 5 FROM COIN-OP MACHINES 1 ALL OTHER 45 5 MOTOR VEHICLE THEFT 12 STOLEN & RECOVERED LOCALLY 8 STOLEN LOCALLY & RECOVERED LOCALLY 5 STOLEN IN OTHER JURIS & RECOVERED LOCALLY 8	DAY (6AM-6PM)	5	\$ 2,999
NIGHT (6PM-6AM) 2	UNKNOWN		
NIGHT (6PM-6AM) 2	NON-RESIDENCE (STORE ETC.)		
UNKNOWN		2	\$ 1,125
UNKNOWN	DAY (6AM-6PM)	9	
LARCENY-THEFT \$200 AND OVER 85 5 5 5 5 5 5 5 5		4	\$ 15,160
LARCENY-THEFT \$200 AND OVER 85 \$5 \$5 \$5 \$5 \$5 \$5 \$5	TOTAL BURGLARY	21	\$ 23,335
\$50 TO \$200	ARCENY-THEFT		
UNDER \$50	\$200 AND OVER	85	\$ 70,233
TOTAL	\$50 TO \$200	45	\$ 4,274
TOTAL	UNDER \$50	44	\$ 1,041
POCKET-PICKING 1 PURSE-SNATCHING 23 SHOPLIFTING 23 FROM MOTOR VEHICLE 35 MOTOR VEHICLE PARTS & ACCESSORIES 2 BICYCLES 34 FROM BUILDING(EX C&H) 33 FROM COIN-OP MACHINES 1 ALL OTHER 45 MOTOR VEHICLE THEFT 12 STOLEN & RECOVERED LOCALLY 8 STOLEN LOCALLY & RECOVERED OTHER 1 TOTAL STOLEN OTHER & RECOVERED LOCALLY 8 STOLEN IN OTHER JURIS & RECOVERED LOCALLY 8	TOTAL	174	\$ 75,548
PURSE-SNATCHING 23 SHOPLIFTING 23 FROM MOTOR VEHICLE 35 \$ MOTOR VEHICLE PARTS & ACCESSORIES 2 BICYCLES 34 FROM BUILDING(EX C&H) 33 \$ FROM COIN-OP MACHINES 1 1 ALL OTHER 45 \$ MOTOR VEHICLE THEFT 12 \$ STOLEN & RECOVERED LOCALLY 8 \$ STOLEN LOCALLY & RECOVERED OTHER 1 8 TOTAL STOLEN OTHER & RECOVERED LOCALLY 8 \$ STOLEN IN OTHER JURIS & RECOVERED LOCALLY 8 \$	SX. NATURE OF LARCENIES UNDER ITEM 6		
SHOPLIFTING 23 FROM MOTOR VEHICLE 35 3 MOTOR VEHICLE PARTS & ACCESSORIES 2 BICYCLES 34 FROM BUILDING(EX C&H) 33 3 FROM COIN-OP MACHINES 1 45 3 ALL OTHER 45 3 3 MOTOR VEHICLE THEFT 12 3 3 3 STOLEN & RECOVERED LOCALLY 8 3 3 3 STOLEN LOCALLY & RECOVERED OTHER 45 3 4 4 4 5 3 4 4 5 3 4 4 5 3 4 4 5 3 4 4 5 3 4 4 5 3 4 4 5 </td <td>POCKET-PICKING</td> <td>1</td> <td>\$ 10</td>	POCKET-PICKING	1	\$ 10
FROM MOTOR VEHICLE 35 MOTOR VEHICLE PARTS & ACCESSORIES 2 BICYCLES 34 FROM BUILDING(EX C&H) 33 FROM COIN-OP MACHINES 1 ALL OTHER 45 MOTOR VEHICLE THEFT 12 STOLEN & RECOVERED LOCALLY 8 STOLEN LOCALLY & RECOVERED OTHER 8 TOTAL STOLEN OTHER & RECOVERED LOCALLY 8 STOLEN IN OTHER JURIS & RECOVERED LOCALLY 8	PURSE-SNATCHING		
MOTOR VEHICLE PARTS & ACCESSORIES 2 BICYCLES 34 FROM BUILDING(EX C&H) 33 FROM COIN-OP MACHINES 1 ALL OTHER 45 MOTOR VEHICLE THEFT 12 STOLEN & RECOVERED LOCALLY 8 STOLEN LOCALLY & RECOVERED OTHER 7 TOTAL STOLEN OTHER & RECOVERED LOCALLY 8 STOLEN IN OTHER JURIS & RECOVERED LOCALLY 8	SHOPLIFTING	23	\$ 1,849
MOTOR VEHICLE PARTS & ACCESSORIES 2 BICYCLES 34 FROM BUILDING(EX C&H) 33 FROM COIN-OP MACHINES 1 ALL OTHER 45 MOTOR VEHICLE THEFT 12 STOLEN & RECOVERED LOCALLY 8 STOLEN LOCALLY & RECOVERED OTHER 7 TOTAL STOLEN OTHER & RECOVERED LOCALLY 8 STOLEN IN OTHER JURIS & RECOVERED LOCALLY 8	FROM MOTOR VEHICLE	35	
BICYCLES	MOTOR VEHICLE PARTS & ACCESSORIES	2	
FROM BUILDING(EX C&H) 33 \$ FROM COIN-OP MACHINES 1 ALL OTHER 45 \$ MOTOR VEHICLE THEFT 12 STOLEN & RECOVERED LOCALLY 8 STOLEN LOCALLY & RECOVERED OTHER 1 TOTAL STOLEN OTHER & RECOVERED LOCAL 8 STOLEN IN OTHER JURIS & RECOVERED LOCALLY 8		34	\$ 6,638
FROM COIN-OP MACHINES			\$ 15,239
ALL OTHER	· , , , , , , , , , , , , , , , , , , ,		
TOTAL LARCENY 174 S MOTOR VEHICLE THEFT 12 STOLEN & RECOVERED LOCALLY 8 STOLEN LOCALLY & RECOVERED OTHER TOTAL STOLEN OTHER & RECOVERED LOCAL 8 STOLEN IN OTHER JURIS & RECOVERED LOCALLY		45	\$ 35,417
MOTOR VEHICLE THEFT STOLEN & RECOVERED LOCALLY STOLEN LOCALLY & RECOVERED OTHER TOTAL STOLEN OTHER & RECOVERED LOCAL STOLEN IN OTHER JURIS & RECOVERED LOCALLY			
STOLEN & RECOVERED LOCALLY STOLEN LOCALLY & RECOVERED OTHER TOTAL STOLEN OTHER & RECOVERED LOCAL STOLEN IN OTHER JURIS & RECOVERED LOCALLY			
STOLEN LOCALLY & RECOVERED OTHER TOTAL STOLEN OTHER & RECOVERED LOCAL STOLEN IN OTHER JURIS & RECOVERED LOCALLY			
TOTAL STOLEN OTHER & RECOVERED LOCAL STOLEN IN OTHER JURIS & RECOVERED LOCALLY			
STOLEN IN OTHER JURIS & RECOVERED LOCALLY		8	
I OTAL MOTOR VEHICLE THEFTI 12I	TOTAL MOTOR VEHICLE THEFT	12	\$ 8,000

PROPERTY BY TYPE AND VALUE

Type of Property	Monetary Value of Property	Stolen in Your Jurisdiction
(1)	STOLEN (2)	RECOVERED (3)
CURRENCY, NOTES, ETC.	\$ 17,039	\$ 1,024
JEWELRY & PRECIOUS METALS	\$ 8,780	\$ 3,040
CLOTHING AND FURS	\$ 1,496	\$ 471
LOCALLY STOLEN MOTOR VEHICLE	\$ 8,000	\$ 8,000
OFFICE EQUIPMENT	\$ 850	\$ 500
TV, RADIOS, CAMERAS, ETC.	\$ 8,012	\$ 1,508
FIREARMS	\$ 5,600	\$ 2,500
HOUSEHOLD GOODS	\$ 875	
CONSUMABLE GOODS	\$ 7,479	\$ 966
LIVESTOCK		
MISCELLANEOUS	\$ 48,752	\$ 1,509
GRAND TOTAL	\$ 106,883	\$ 19,518

Type of Assignment

LAW ENFORCEMENT OFFICERS KILLED OR ASSAULTED

Type of Weapon

	Total assaults by weapon	Firearm	Knife or other cutting instru- ment	Other danger -ous weapon	Hands, fists, feet, etc.	Two- officer vehicle	One-o veh Alone		Detect special Alone	tive or assign. Ast	Ot	her Asst	Officer assaults cleared
Type of activity	Α	В	С	D	Е	F	G	Н	I	J	K	L	М
Responding to disturbance calls (family quarrels, person with firearm, etc.													
2. Burglaries in progress or pursuing burglary suspects													
3. Robberies in progress or pursuing robbery suspects													
4. Attempting other arrests	1				1			1					1
5. Civil disorder (riot, mass disobedience, etc.)													
6. Handling, transporting, custody of prisoners	1				1			1					1
7. Investigating suspicious persons or circumstances													
8. Ambush – no warning													
9. Mentally deranged													
10. Traffic pursuits and stops													
11. All other													
12. TOTAL (1-11)	2				2			2					2
13. Number with person injury	2				2								
14. Number without personal injury													
		1				I							
15. Time of assaults	12 AM	2 AM	4 AM	6 AM	8 AM	10 AM	NOON	2 PM	4 PM	6 PM	8 PM	10 PM	UNK

15. Time of assaults	12 AM	2 AM	4 AM	6 AM	8 AM	10 AM	NOON	2 PM	4 PM	6 PM	8 PM	10 PM	UNK
									2				

								18	Years	s of ag	e and	over												
											GE											RACE		
CLASSIFICATIONS OF OFFENSES	UCR	SE X	18	19	20	21	22	23	24	25 29	30 34	35 39	40 44	45 49	50 54	55 59	60 64	65 OV	тот	WHT	BLK	IND	ASN	PAC
MURDER/NONNEG MANSLAUGHTER	01A	М																						
		F																						
MANSLAUGHTER BY NEGLIGENCE	01B	М																						
		F																						
RAPE BY FORCE	02	М																						
		F																						
ROBBERY	03	М																						
		F																						
AGGRAVATED ASSAULT	04	М			1	1				1	1					1			5	5		2		
		F				1						1							2					
BURGLARY	05	М			1														1	1				
		F																						
LARCENY	06	М	1			3				3	3	1			1				12	17		6		
		F				1				2	3	3			1	1			11					
MOTOR VEHICLE THEFT	07	М									1		1	1					3	2		1		
		F																						
OTHER ASSAULTS	08	М	1		1	3	2		1	7	3	1	1	2	2				24	20		10	1	
		F				1	1			1	1	1	1		1				7					
ARSON	09	М																						
		F																						
FORGERY	10	М																						
FRAUD		F																						
	11	M																						
EMBEZZLEMENT	40	F																						
	12	M F																						
STOLEN PROPERTY	13	М																						
		F																						
VANDALISM	14	М					1							1	1				3	2		1		
		F																						
WEAPONS	15	М									1	2		1					4	4				
		F																						
PROOSTITUTION AND COMMERCIALIZED VICE	16	М																						
		F																						
PROSTITUTION	16a	М																						
		F																						
									-	-														

						710	_,	18	Year	s of ag	e and	over	TTTT	0120										
										Δ	GE											RACE		
CLASSIFICATIONS OF OFFENSES	UCR	SE X	18	19	20	21	22	23	24	25 29	30 34	35 39	40 44	45 49	50 54	55 59	60 64	65 OV	тот	WHT	BLK	IND	ASN	PAC
ASSISTING OR PROMOTING PROSTITUTION	16b	М																						
		F																						
PURCHASING PROSTITUTION	16c	М																						
I Roomenon	100	F																						
SEX OFFENSES	17	М			1		1		1						1			2	6	2		4		
		F																						
DRUG/SALE/MAN	180	М													1				1	1				
		F																						
NARCOTICS	180a	М																						
		F																						
MARIJUANA	180b	М																						
		F																						
SYNTHETIC NARC	180c	М													1				1	1				
		F																						
OTHER/NON-NARC	180d	М																						
		F																						
DRUG/POSSESSION	185	М	1	2	1	2	1	2	1	3	2	3		3	3				24	22		4		
		F									2								2					
NARCOTICS	185e	М					1					2		1					4	4				
		F																						
MARIJUANA	185f	М	1	2	1	1		2	1	3	1	1		2	3				18	15		3		
		F																						
SYNTHETIC NARC	185g	М									1								1	2		1		
		F									2								2					
OTHER/NON-NARC	185h	М				1													1	1				
		F																						
GAMBLING	19	М																						
		F																						
BOOKMAKING	19a	М																						
		F																						
NUMBERS	19b	М																						
		F																						
OTHER GAMBLING	19c	М																						
		F																						
FAMILY/CHILD	20	М																						
		F																						

Annual-2013

																		RACE						
CLASSIFICATIONS OF OFFENSES	UCR	SE X	18	19	20	21	22	23	24	25 29				45 49				65 OV	тот	WHT	BLK	IND	ASN	PAC
DRIVING INFLUENCE	21	М		1		1	4			6	5	3	1	3	2	2	1		29	30		8	1	
		F				1	1			3	3		1		1				10					
LIQUOR LAWS	22	М	8	7	4	1	1			1	2	2		3	3	2	2		36	25	2	12	1	
		F	1	1						1		1							4					
DRUNKENNESS	23	М												1					1	1				
		F																						
DISORDERLY CONDUCT	24	М					1		1		4		2	2	2		1		13	9	1	4		
		F								1									1					
VAGRANCY	25	М																						
		F																						
ALL OTHER	26	М	1		2	9	6	1		14	14	8	8	6	15	3	2		89	55	2	46	2	
		F								4	3	1	5	3					16					
SUSPICION	27	М																						
		F																						
HUMAN TRAFFICKING/COMMERCI AL SEX ACTS	30	M																						
		F																						
HUMAN TRAFFICKING/INVOLUNTA RY SERVITUDE	31	M																						
		F																						
TOTAL BY SEX		М	12	10	11	20	17	3	4	35	36	20	13	23	31	8	6	2	251	196	5	98	5	
		F	1	1		4	2			12	12	7	7	3	3	1			53					
GRAND TOTAL			13	11	11	24	19	3	4	47	48	27	20	26	34	9	6	2	304	196	5	98	5	

	unaer	18 Year	s of age	3										
					AC	3E						RACE		
CLASSIFICATIONS OF OFFENSES	UCR	SEX	Under 10	10-12	13-14	15	16	17	тот	WHT	BLK	IND	ASN	PAC
MURDER/NONNEG MANSLAUGHTER	01A	М												
		F												
MANSLAUGHTER BY NEGLIGENCE	01B	М												
		F												
RAPE BY FORCE	02	М												
		F												
ROBBERY	03	М												
		F												
AGGRAVATED ASSAULT	04	М												
		F												
BURGLARY	05	М				1			1	1				
		F												
LARCENY	06	М		2					2	4		2		
		F			3	1			4					
MOTOR VEHICLE THEFT	07	М				1		1	2	1	1			
		F												
OTHER ASSAULTS	08	М			2			2	4	1		4		
		F				1			1					
ARSON	09	М												
		F												
FORGERY	10	М												
		F												
FRAUD	11	М												
		F												
EMBEZZLEMENT	12	М												
		F												
STOLEN PROPERTY	13	М												
		F												
VANDALISM	14	М			3				3	1		3		
		F		1					1					
WEAPONS	15	М			2				2			2		
		F												
PROSTITUTION	16	М												
		F												
PROSTITUTION	16a	М												
		F												
		<u> </u>												

	unaer	18 Year	rs or age	9										
					AC	3E						RACE		
CLASSIFICATIONS OF OFFENSES	UCR	SEX	Under 10	10-12	13-14	15	16	17	тот	WHT	BLK	IND	ASN	PAC
ASSISTING OR PROMOTING PROSTITUTION	16b	М												
		F												
PURCHASING PROSTITUTION	16c	М												
		F												
SEX OFFENSES	17	М												
		F												
DRUG/SALE/MAN	180	М								1				
		F					1		1					
NARCOTICS	180a	М												
		F												
MARIJUANA	180b	М								1				
		F					1		1					
SYNTHETIC NARC	180c	М												
		F												
OTHER/NON-NARC	180d	М												
		F												
DRUG/POSSESSION	185	М			1	1		3	5	3		6		
		F		2	1		1		4					
NARCOTICS	185e	М												
		F												
MARIJUANA	185f	М			1	1		3	5	3		6		
		F		2	1		1		4					
SYNTHETIC NARC	185g	М												
		F												
OTHER/NON-NARC	185h	М												
		F												
GAMBLING	19	М												
		F												
BOOKMAKING	19a	М												
		F												
NUMBERS	19b	М												
		F												
OTHER GAMBLING	19c	М												
		F												
FAMILY/CHILD	20	М												
		F												
														·

					AC	3E						RACE		
CLASSIFICATIONS OF OFFENSES	UCR	SEX	Under 10	10-12	13-14	15	16	17	тот	WHT	BLK	IND	ASN	PAC
DRIVING INFLUENCE	21	М					1		1			1		
		F												
LIQUOR LAWS	22	М					2	7	9	5	1	14	1	
		F			4	5	5	3	17					
DRUNKENNESS	23	М												
		F												
DISORDERLY CONDUCT	24	М												
		F												
VAGRANCY	25	М												
		F												
ALL OTHER	26	М					1	1	2	1		4		
		F			2	1			3					
SUSPICION	27	М												
		F												
CURFEW	28	М			1	1	3	1	6	6				
		F												
RUN-AWAYS	29	М												
		F												
HUMAN TRAFFICKING/COMMERCIAL SEX ACTS	30	М												
		F												
HUMAN TRAFFICKING/INVOLUNTARY SERVITUDE	31	М												
		F												
TOTAL BY SEX		М		2	9	4	7	15	37	24	2	36	1	
		F		3	10	8	7	3	31					
GRAND TOTAL				5	19	12	14	18	68	24	2	36	1	

MONTHLY RETURN OF ARSON OFFENSES KNOWN TO LAW ENFORCEMENT

1	2	3	4	5	6	7	8
PROPERTY CLASSIFICATION	Offenses Reported or Known to Police (Include Unfounded and attempts)	Unfounded, i.e. False or Baseless Complaints	Number of Actual Offenses (Column 2 Minus Column 3) (Include Attempts)	Total Offenses Cleared by Arrest or Exceptional Means (Include Column 6)	Number of Clearances Involving Only Persons Under 18 Years of Age	Offenses Where Structures Uninhabited, Abandoned, or not Normally in Use	Estimated Value of Property Damage
STRUCTURAL							
A. Single Occupancy Residential: Houses, Townhouses, Duplexes, etc.							
B. Other Residential: Apartments, Tenements, Flats, Hotels, Motels, Inns, Dormitories, Boarding Houses, etc.							
C. Storage: Barns, Garages, Warehouses, etc.							
D. Industrial/Manufacturing:							
E. Other Commercial: Stores, Restaurants, Offices, etc.							
F. Community/Public: Churches, Jails, Schools, Colleges, Hosptials, etc.							
G. All Other Structure: Out Buildings, Monuments, Buildings Under Constructions, etc.							
TOTAL STRUCTURAL							
MOBILE							
H. Motor Vehicles: Automoblies, Trucks, Buses, Motorcycles, etc. UCR Definition	1		1				
I. Other Mobile Property: Trailers, Recreational Vehicles, Airplanes, Boats, etc.							
TOTAL MOBILE	1		1				
OTHER							
J. TOTAL OTHER Crops, Timber, Fences, Signs, etc.							
TOTAL OTHER							
GRAND TOTAL	1		1				

RETURN A - MONTHLY RETURN OF OFFENSES KNOWN TO POLICE

(1)	(2)	(3)	(4)	(5)	(6)
Classification of Offense	Offenses Reported	Unfounded Offenses	Actual Offenses	Offenses Cleared	Juveniles Only
CRIMINAL HOMICIDE					
MURDER/NONNEG MANSLAUGHTER					
MANSLAUGHTER BY NEGLIGENCE					
TOTAL					
FORCIBLE RAPE					
RAPE					
ATTEMPTS TO COMMIT RAPE					
TOTAL					
ROBBERY					
FIREARM					
KNIFE/CUTTING INSTRUMENT					
OTHER DANGEROUS WEAPON					
STRONG-ARM (HANDS, FISTS)					
TOTAL					
ASSAULT					
FIREARM	1		1	1	
KNIFE OR CUTTING INSTRUMENT					
OTHER DANGEROUS WEAPON					
HANDS, FIST, FEET, AGGRAVATED	2		2	2	
OTHER ASSAULTS - SIMPLE	1		1	1	
TOTAL	4		4	4	
BURGLARY					
FORCIBLE ENTRY	1		1	1	
UNLAWFUL ENTRY - NO FORCE					
ATTEMPTED FORCIBLE ENTRY					
TOTAL	1		1	1	
LARCENY-THEFT					
THEFT (EX MOTOR VEHICLE)	17	4	13	1	
TOTAL	17	4	13	1	
MOTOR VEHICLE THEFT					
AUTOS	1		1		
TRUCKS AND BUSES					
OTHER VEHICLES					
TOTAL	1		1		
GRAND TOTAL	23	4	19	6	

PROPERTY STOLEN BY CLASSIFICATION

CLASSIFICATION OF OFFENSES	NUMBER ACTUAL OFFENSES	VALUE OF PROPERTY STOLEN
MURDER/NONNEG MANSLAUGHTER		
FORCIBLE RAPE		
ROBBERY		
HIGHWAY (STREET, ALLEYS, ETC.)		
COMMERCIAL HOUSE		
GAS OR SERVICE STATION		
CONVENIENCE STORE		
RESIDENCE		
BANK		
MISCELLANEOUS		
TOTAL ROBBERY		
BURGLARY		
RESIDENCE (DWELLING)		
NIGHT (6PM-6AM)		
DAY (6AM-6PM)		
UNKNOWN		
NON-RESIDENCE (STORE ETC.)		
NIGHT (6PM-6AM)	1	
DAY (6AM-6PM)		
UNKNOWN		
TOTAL BURGLARY	1	
LARCENY-THEFT		
\$200 AND OVER	6	\$ 2,019
\$50 TO \$200	5	\$ 517
UNDER \$50	2	\$ 65
TOTAL	13	\$ 2,601
6X. NATURE OF LARCENIES UNDER ITEM 6		, , , , ,
POCKET-PICKING		
PURSE-SNATCHING		
SHOPLIFTING	3	\$ 515
FROM MOTOR VEHICLE		***
MOTOR VEHICLE PARTS & ACCESSORIES		
BICYCLES		
FROM BUILDING(EX C&H)	3	\$ 1,056
FROM COIN-OP MACHINES		ψ 1,000
ALL OTHER	7	\$ 1,030
TOTAL LARCENY	13	\$ 2,601
MOTOR VEHICLE THEFT	13	\$ 4,000
STOLEN & RECOVERED LOCALLY	1	Ψ 7,000
STOLEN & RECOVERED LOCALLY STOLEN LOCALLY & RECOVERED OTHER	'	
TOTAL STOLEN OTHER & RECOVERED LOCAL	1	
STOLEN IN OTHER JURIS & RECOVERED LOCALLY		
TOTAL MOTOR VEHICLE THEFT	1	\$ 4,000
GRAND TOTAL	•	
GRAND TOTAL	15	\$ 6,601

PROPERTY BY TYPE AND VALUE

Type of Property	Monetary Value of Property	Stolen in Your Jurisdiction
(1)	STOLEN (2)	RECOVERED (3)
CURRENCY, NOTES, ETC.	\$ 751	
JEWELRY & PRECIOUS METALS	\$ 115	\$ 20
CLOTHING AND FURS	\$ 445	
LOCALLY STOLEN MOTOR VEHICLE	\$ 4,000	\$ 4,000
OFFICE EQUIPMENT		
TV, RADIOS, CAMERAS, ETC.		
FIREARMS		
HOUSEHOLD GOODS		
CONSUMABLE GOODS	\$ 97	
LIVESTOCK		
MISCELLANEOUS	\$ 1,193	
GRAND TOTAL	\$ 6,601	\$ 4,020

LAW ENFORCEMENT OFFICERS KILLED OR ASSAULTED

		Ty	pe of V	Veapon				Type o	of Assig	ınment			
	Total		Knife or other	Other	Hands, fists,	Two-	One-o veh		Detect special	tive or assign.	Ot	her	Officer
	assaults by weapon	Firearm	cutting instru- ment	danger -ous weapon	feet, etc.	officer vehicle	Alone	Asst	Alone	Ast	Alone	Asst	assaults cleared
Type of activity	А	В	С	D	Е	F	G	Н	- 1	J	K	L	M
Responding to disturbance calls (family quarrels, person with firearm, etc.													
2. Burglaries in progress or pursuing burglary suspects													
3. Robberies in progress or pursuing robbery suspects													
4. Attempting other arrests													
5. Civil disorder (riot, mass disobedience, etc.)													
6. Handling, transporting, custody of prisoners	1				1		1						
7. Investigating suspicious persons or circumstances													
8. Ambush – no warning													
9. Mentally deranged													
10. Traffic pursuits and stops													
11. All other													
12. TOTAL (1-11)	1				1		1						
13. Number with person injury													
14. Number without personal injury	1				1								
15. Time of assaults	12 AM	2 AM	4 AM	6 AM	8 AM	10 AM	NOON	2 PM	4 PM	6 PM	8 PM	10 PM	UNK

15. Time of assaults	12 AM	2 AM	4 AM	6 AM	8 AM	10 AM	NOON	2 PM	4 PM	6 PM	8 PM	10 PM	UNK
							1						

								18	Years	s of ag	e and	over												
								•			GE			<u> </u>								RACE		
CLASSIFICATIONS OF OFFENSES	UCR	SE X	18	19	20	21	22	23	24	25 29	30 34	35 39	40 44	45 49	50 54	55 59	60 64	65 OV	тот	WHT	BLK	IND	ASN	PAC
MURDER/NONNEG MANSLAUGHTER	01A	М																						
		F																						
MANSLAUGHTER BY NEGLIGENCE	01B	М																						
		F																						
RAPE BY FORCE	02	М																						
		F																						
ROBBERY	03	М																						
		F																						
AGGRAVATED ASSAULT	04	М								1				1					2	1	1			
		F																						
BURGLARY	05	М																						
		F																						
LARCENY	06	М																						
		F																						
MOTOR VEHICLE THEFT	07	М																						
		F																						
OTHER ASSAULTS	08	М											2						2	2				
		F																						
ARSON	09	М																						
		F																						
FORGERY	10	М																						
		F																						
FRAUD	11	М																						
		F																						
EMBEZZLEMENT	12	М																						
		F																						
STOLEN PROPERTY	13	М																						
		F																						
VANDALISM	14	М																						
		F																						
WEAPONS	15	М																						
		F																						
PROOSTITUTION AND COMMERCIALIZED VICE	16	М																						
		F																						
PROSTITUTION	16a	М																						
		F																						

								10	Teals	s of ag		over												
CLASSIFICATIONS OF		er.									GE	25	40	45	EC	EF	cc	C.E.				RACE		
CLASSIFICATIONS OF OFFENSES	UCR	SE X	18	19	20	21	22	23	24	25 29	30 34	35 39	40 44	45 49	50 54	55 59	60 64	65 OV	тот	WHT	BLK	IND	ASN	PAC
ASSISTING OR PROMOTING PROSTITUTION	16b	M																						
		F																						
PURCHASING PROSTITUTION	16c	М																						
		F																						
SEX OFFENSES	17	М																						
DRUG/SALE/MAN		F																						
DRUG/SALE/MAN	180	M																						
NARROTIOS		F																						
NARCOTICS	180a	M																						
MARIJUANA	180b	F M																						
	1000	F																						
SYNTHETIC NARC	180c	М																						
	1000	F																						
OTHER/NON-NARC	180d																							
		F																						
DRUG/POSSESSION	185	М											2						2	2				
		F																						
NARCOTICS	185e	М																						
		F																						
MARIJUANA	185f	М											2						2	2				
		F																						
SYNTHETIC NARC	185g	М																						
		F																						
OTHER/NON-NARC	185h	М																						
		F																						
GAMBLING	19	М																						
		F																						
BOOKMAKING	19a	М																						
		F																						
NUMBERS	19b	М																						
		F																						
OTHER GAMBLING	19c	М																						
		F																						
FAMILY/CHILD	20	М																						
		F																						

			AGE															RACE						
CLASSIFICATIONS OF OFFENSES	UCR	SE X	18	19	20	21	22	23	24	25 29	30 34	35 39	40 44	45 49	50 54	55 59	60 64	65 OV	тот	WHT	BLK	IND	ASN	PAC
DRIVING INFLUENCE	21	М					1	1			1	2	1	1					7	6				
		F											1						1					
LIQUOR LAWS	22	М																						
		F																						
DRUNKENNESS	23	М																						
		F																						
DISORDERLY CONDUCT	24	М										1							1					
		F																						
VAGRANCY	25	М																						
		F																						
ALL OTHER	26	М								1		2							3	3				
		F																						
SUSPICION	27	М																						
		F																						
HUMAN TRAFFICKING/COMMERCI AL SEX ACTS	30	М																						
		F																						
HUMAN TRAFFICKING/INVOLUNTA RY SERVITUDE	31	М																						
		F																						
TOTAL BY SEX		М					1	1		2	1	5	5	2					17	14	1			
		F											1						1					
GRAND TOTAL							1	1		2	1	5	6	2					18	14	1			

RETURN A - MONTHLY RETURN OF OFFENSES KNOWN TO POLICE

(1)	(2)	(3)	(4)	(5)	(6)
Classification of Offense	Offenses Reported	Unfounded Offenses	Actual Offenses	Offenses Cleared	Juveniles Only
CRIMINAL HOMICIDE	-				
MURDER/NONNEG MANSLAUGHTER					
MANSLAUGHTER BY NEGLIGENCE					
TOTAL					
FORCIBLE RAPE					
RAPE	5	1	4	2	
ATTEMPTS TO COMMIT RAPE	1		1		
TOTAL	6	1	5	2	
ROBBERY					
FIREARM		+			
KNIFE/CUTTING INSTRUMENT	1		1	1	
OTHER DANGEROUS WEAPON		+			
STRONG-ARM (HANDS, FISTS)	1		1	1	
TOTAL	2		2	2	
ASSAULT					
FIREARM					
KNIFE OR CUTTING INSTRUMENT		†			
OTHER DANGEROUS WEAPON	2		2	2	
HANDS, FIST, FEET, AGGRAVATED	10		10	10	
OTHER ASSAULTS - SIMPLE	43		43	45	3
TOTAL	55		55	57	3
BURGLARY					
FORCIBLE ENTRY	3	+	3	1	
UNLAWFUL ENTRY - NO FORCE	4	1	4	1	
ATTEMPTED FORCIBLE ENTRY	1		1		
TOTAL	8		8	2	
LARCENY-THEFT		†			
THEFT (EX MOTOR VEHICLE)	138	+	138	60	8
TOTAL	138		138	60	8
MOTOR VEHICLE THEFT		†			
AUTOS	2	+	2	1	
TRUCKS AND BUSES		1			
OTHER VEHICLES	6		6	2	
TOTAL	8	+	8	3	
GRAND TOTAL	217	1	216	126	11

PROPERTY STOLEN BY CLASSIFICATION

CLASSIFICATION OF OFFENSES	NUMBER ACTUAL OFFENSES	VALUE OF PROPERTY STOLEN
MURDER/NONNEG MANSLAUGHTER		
FORCIBLE RAPE	5	
ROBBERY		
HIGHWAY (STREET, ALLEYS, ETC.)		
COMMERCIAL HOUSE		
GAS OR SERVICE STATION		
CONVENIENCE STORE		
RESIDENCE		
BANK	1	
MISCELLANEOUS	1	
TOTAL ROBBERY	2	
BURGLARY		
RESIDENCE (DWELLING)		
NIGHT (6PM-6AM)	2	\$ 500
DAY (6AM-6PM)	1	
UNKNOWN		
NON-RESIDENCE (STORE ETC.)		
NIGHT (6PM-6AM)		
DAY (6AM-6PM)	3	\$ 18,700
UNKNOWN	2	\$ 1,677
TOTAL BURGLARY	8	\$ 20,877
LARCENY-THEFT		¥ ==,=
\$200 AND OVER	48	\$ 112,382
\$50 TO \$200	43	\$ 4,415
UNDER \$50	47	\$ 607
TOTAL	138	\$ 117,404
6X. NATURE OF LARCENIES UNDER ITEM 6		ψ · · · · , ι · · ·
POCKET-PICKING		
PURSE-SNATCHING	1	\$ 500
SHOPLIFTING	54	\$ 6,089
FROM MOTOR VEHICLE	17	\$ 9,826
MOTOR VEHICLE PARTS & ACCESSORIES	2	
BICYCLES	6	
FROM BUILDING(EX C&H)	20	\$ 71,861
FROM COIN-OP MACHINES	1	\$ 80
ALL OTHER	37	\$ 27,483
TOTAL LARCENY	138	\$ 117,404
MOTOR VEHICLE THEFT	8	
STOLEN LOCALLY & DECOVERED OTHER	2	
STOLEN LOCALLY & RECOVERED OTHER TOTAL STOLEN OTHER & RECOVERED LOCAL		
	2	
STOLEN IN OTHER JURIS & RECOVERED LOCALLY	1	# co oco
TOTAL MOTOR VEHICLE THEFT	8	
GRAND TOTAL	161	\$ 198,537

PROPERTY BY TYPE AND VALUE

Type of Property	Monetary Value of Property	Stolen in Your Jurisdiction
(1)	STOLEN (2)	RECOVERED (3)
CURRENCY, NOTES, ETC.	\$ 10,576	\$ 100
JEWELRY & PRECIOUS METALS	\$ 32,472	
CLOTHING AND FURS	\$ 3,264	\$ 1,603
LOCALLY STOLEN MOTOR VEHICLE	\$ 76,756	\$ 21,000
OFFICE EQUIPMENT	\$ 1,950	
TV, RADIOS, CAMERAS, ETC.	\$ 4,379	\$ 2,000
FIREARMS	\$ 2,644	\$ 45
HOUSEHOLD GOODS		
CONSUMABLE GOODS	\$ 5,354	\$ 2,389
LIVESTOCK		
MISCELLANEOUS	\$ 61,142	\$ 6,889
GRAND TOTAL	\$ 198,537	\$ 34,026

LAW ENFORCEMENT OFFICERS KILLED OR ASSAULTED

		Ту	pe of V	/eapon				Туре	of Assig	nment			
	Total		Knife or other	Other	Hands, fists,	Two-	One-o		Detect special	ive or assign.	Ot	her	Officer
	assaults by weapon	Firearm	cutting instru- ment	danger -ous weapon	feet, etc.	officer vehicle	Alone	Asst	Alone	Ast	Alone	Asst	assaults cleared
Type of activity	А	В	С	D	Е	F	G	Н	- 1	J	K	L	М
Responding to disturbance calls (family quarrels, person with firearm, etc.	4			3	1		1	3					4
2. Burglaries in progress or pursuing burglary suspects													
3. Robberies in progress or pursuing robbery suspects													
4. Attempting other arrests													
5. Civil disorder (riot, mass disobedience, etc.)													
6. Handling, transporting, custody of prisoners													
7. Investigating suspicious persons or circumstances													
8. Ambush – no warning													
9. Mentally deranged													
10. Traffic pursuits and stops													
11. All other													
12. TOTAL (1-11)	4			3	1		1	3					4
13. Number with person injury	3			3									
14. Number without personal injury	1				1	1							

15. Time of assaults	12 AM	2 AM	4 AM	6 AM	8 AM	10 AM	NOON	2 PM	4 PM	6 PM	8 PM	10 PM	UNK
	1	1				1				1			

								10	rears	s of ag		over												
CLASSIFICATIONS OF		SE								25	GE 30	35	40	45	50	55	60	65				RACE		
OFFENSES MURDER/NONNEG	UCR	X	18	19	20	21	22	23	24	29	34	39	44	49	54	59	64	ον	тот	WHT	BLK	IND	ASN	PAC
MANSLAUGHTER	01A	М																						
		F																						
MANSLAUGHTER BY NEGLIGENCE	01B	М																						
		F																						
RAPE BY FORCE	02	М																						
		F																						
ROBBERY	03	М								1	1				1				3	3				
		F																						
AGGRAVATED ASSAULT	04	М							2	1		1	2		1		1		8	10		1		
		F	1							1				1					3					
BURGLARY	05	М						2					1						3	3				
		F																						
LARCENY	06	М	8	2	4	3	2	2		13	2	5		2			1		44	67		1		
		F	3	1	1		2	2	1	4	3	5			2		1		25					
MOTOR VEHICLE THEFT	07	М												1					1	1				
		F																						
OTHER ASSAULTS	08	М	3	5	1	1	2	3		5	2	1	3	2	3	1	1		33	35		6		
		F				1				2		2	2				1		8					
ARSON	09	М																						
		F																						
FORGERY	10	М																		1				
		F															1		1					
FRAUD	11	М																						
		F																						
EMBEZZLEMENT	12	М																						
		F																						
STOLEN PROPERTY	13	М																						
		F																						
VANDALISM	14	М				1				1									2	1		2		
		F								1									1					
WEAPONS	15	М	1			2				1	2	1							7	10				
		F		1						2									3					
PROSTITUTION	16	М																						
		F				<u> </u>																		
PROSTITUTION	16a	М																						
		F				<u> </u>																		

								10	rears	s of ag		over												
CLASSIFICATIONS OF		SE								25	GE 30	35	40	45	50	55	60	65				RACE		
OFFENSES	UCR	X	18	19	20	21	22	23	24	25 29	34	39	44	45 49	50 54	59	64	OV	тот	WHT	BLK	IND	ASN	PAC
ASSISTING OR PROMOTING PROSTITUTION	16b	М																						
		F																						
PURCHASING PROSTITUTION	16c	М																						
	1	F																						
SEX OFFENSES	17	М									1	1		1	1				4	4				
DDUG/OAL E/MAN		F																						
DRUG/SALE/MAN	180	M							1	4	1	1					1		8	9	2			
NARCOTICS		F								3									3					
NANCOTICS	180a	M F																						
MARIJUANA	180b	М																						
		F																						
SYNTHETIC NARC	180c	М																						
		F																						
OTHER/NON-NARC	180d								1	4	1	1					1		8	9	2			
		F								3									3					
DRUG/POSSESSION	185	М	2	4		3	1	4	1	4	2		4			1			26	28		2	1	
		F				1				1	1	1		1					5					
NARCOTICS	185e	М									1								1	1				
		F																						
MARIJUANA	185f	М	2	4		3	1	4	1	1	1		4			1			22	23		2	1	
		F				1					1	1		1					4					
SYNTHETIC NARC	185g	М																						
		F																						
OTHER/NON-NARC	185h	М								3									3	4				
		F								1									1					
GAMBLING	19	М																						
		F																						
BOOKMAKING	19a	М																						
		F																						
NUMBERS	19b	М																						
		F																						
OTHER GAMBLING	19c	М																						
		F																						
FAMILY/CHILD	20	М																		2		1		
		F					1				2								3					

										Α	.GE											RACE		
CLASSIFICATIONS OF OFFENSES	UCR	SE X	18	19	20	21	22	23	24	25 29	30 34	35 39	40 44	45 49	50 54	55 59	60 64	65 OV	тот	WHT	BLK	IND	ASN	PAC
DRIVING INFLUENCE	21	М	1			1	2	4	2	7	8	6	6	4	5	1	1	1	49	58		2		
		F				1	1	1		1	3	2		1		2	1		13					
LIQUOR LAWS	22	М			1	1				1	1								4	5		1		
		F									1	1							2					
DRUNKENNESS	23	М																						
		F																						
DISORDERLY CONDUCT	24	М			1	2	3	1	1	5	1	1	2	1	1	1	1		21	22	1	4		
		F		2					1	2		1							6					
VAGRANCY	25	М																						
		F																						
ALL OTHER	26	М	1	1			1	4	1	5	4	6	1	3	2	1			30	31	1	3		
		F					1			1	2	1		1					6					
SUSPICION	27	М																						
		F																						
HUMAN TRAFFICKING/COMMERCI AL SEX ACTS	30	M																						
		F																						
HUMAN TRAFFICKING/INVOLUNTA RY SERVITUDE	31	М																						
		F																						
TOTAL BY SEX		М	16	12	7	14	11	20	8	48	25	23	19	14	14	5	6	1	243	290	4	23	1	
		F	4	4	1	3	5	3	2	18	12	13	2	4	2	2	4		79					
GRAND TOTAL			20	16	8	17	16	23	10	66	37	36	21	19	16	7	10	1	323	291	4	23	1	

	under	18 Year	rs or age	=										
					AC	3E						RACE		
CLASSIFICATIONS OF OFFENSES	UCR	SEX	Under 10	10-12	13-14	15	16	17	тот	WHT	BLK	IND	ASN	PAC
MURDER/NONNEG MANSLAUGHTER	01A	М												
		F												
MANSLAUGHTER BY NEGLIGENCE	01B	М												
		F												
RAPE BY FORCE	02	М												
		F												
ROBBERY	03	М												
		F												
AGGRAVATED ASSAULT	04	М												
		F												
BURGLARY	05	М												
		F												
LARCENY	06	М			1	4	1		6	8				
		F			1		1		2					
MOTOR VEHICLE THEFT	07	M			·				_					
		F												
OTHER ASSAULTS	08	M								2		1		
- THEN NO NO ETG		F			2	1			3			•		
ARSON	09	М				'			J					
, most		F												
FORGERY	10	M												
, sketki	"	F												
FRAUD	11	M												
		F												
EMBEZZLEMENT	12	М												
	'-	F												
STOLEN PROPERTY	13	М												
orozeki koj ekri		F												
VANDALISM	14	М												
VALUE ALICHY	'4	F												
WEAPONS	15	M		2					2	2				
WEAT ONG	15	F					4			3				
PROCEITITION	40						1		1					
PROSTITUTION	16	M												
PROCEITITION	10	F												
PROSTITUTION	16a	M												
		F												<u> </u>

	unaer	18 Year	rs or age)										
					AC	3E						RACE		
CLASSIFICATIONS OF OFFENSES	UCR	SEX	Under 10	10-12	13-14	15	16	17	тот	WHT	BLK	IND	ASN	PAC
ASSISTING OR PROMOTING PROSTITUTION	16b	М												
		F												
PURCHASING PROSTITUTION	16c	М												
		F												
SEX OFFENSES	17	М												
		F												
DRUG/SALE/MAN	180	М												
		F												
NARCOTICS	180a	М												
		F												
MARIJUANA	180b	М												
		F												
SYNTHETIC NARC	180c	М												
		F												
OTHER/NON-NARC	180d	М												
		F												
DRUG/POSSESSION	185	М			2			1	3	3	1			
		F						1	1					
NARCOTICS	185e	М												
		F												
MARIJUANA	185f	М			2			1	3	3	1			
		F						1	1					
SYNTHETIC NARC	185g	М												
		F												
OTHER/NON-NARC	185h	М												
		F												
GAMBLING	19	М												
		F												
BOOKMAKING	19a	М												
		F												
NUMBERS	19b	М												
		F												
OTHER GAMBLING	19c	М												
		F												
FAMILY/CHILD	20	М												
		F												

		To real			AC	3E						RACE		
CLASSIFICATIONS OF OFFENSES	UCR	SEX	Under 10	10-12	13-14		16	17	тот	WHT	BLK	IND	ASN	PAC
DRIVING INFLUENCE	21	М												
		F												
LIQUOR LAWS	22	М						1	1	5				
		F			3	1			4					
DRUNKENNESS	23	М												
		F												
DISORDERLY CONDUCT	24	М				2	1		3	3				
		F												
VAGRANCY	25	М												
		F												
ALL OTHER	26	М			1			2	3	2		1		
		F												
SUSPICION	27	М												
		F												
CURFEW	28	М												
		F												
RUN-AWAYS	29	М												
		F												
HUMAN TRAFFICKING/COMMERCIAL SEX ACTS	30	М												
		F												
HUMAN TRAFFICKING/INVOLUNTARY SERVITUDE	31	М												
		F												
TOTAL BY SEX		M		2	4	6	2	4	18	26	1	2		
		F			6	2	2	1	11					
					4-		 .							
GRAND TOTAL	<u> </u>	<u> </u>	<u> </u>	2	10	8	4	5	29	26	1	2		<u> </u>

MONTHLY RETURN OF ARSON OFFENSES KNOWN TO LAW ENFORCEMENT

1	2	3	4	5	6	7	8
PROPERTY CLASSIFICATION	Offenses Reported or Known to Police (Include Unfounded and attempts)	Unfounded, i.e. False or Baseless Complaints	Number of Actual Offenses (Column 2 Minus Column 3) (Include Attempts)	Total Offenses Cleared by Arrest or Exceptional Means (Include Column 6)	Number of Clearances Involving Only Persons Under 18 Years of Age	Offenses Where Structures Uninhabited, Abandoned, or not Normally in Use	Estimated Value of Property Damage
STRUCTURAL							
A. Single Occupancy Residential: Houses, Townhouses, Duplexes, etc.							
B. Other Residential: Apartments, Tenements, Flats, Hotels, Motels, Inns, Dormitories, Boarding Houses, etc.							
C. Storage: Barns, Garages, Warehouses, etc.							
D. Industrial/Manufacturing:							
E. Other Commercial: Stores, Restaurants, Offices, etc.							
F. Community/Public: Churches, Jails, Schools, Colleges, Hosptials, etc.							
G. All Other Structure: Out Buildings, Monuments, Buildings Under Constructions, etc.							
TOTAL STRUCTURAL							
MOBILE							
H. Motor Vehicles: Automoblies, Trucks, Buses, Motorcycles, etc. UCR Definition							
I. Other Mobile Property: Trailers, Recreational Vehicles, Airplanes, Boats, etc.							
TOTAL MOBILE							
OTHER							
J. TOTAL OTHER Crops, Timber, Fences, Signs, etc.	1		1				
TOTAL OTHER	1		1				
GRAND TOTAL	1		1				

RETURN A - MONTHLY RETURN OF OFFENSES KNOWN TO POLICE

(1)	(2)	(3)	(4)	(5)	(6)
Classification of Offense	Offenses Reported	Unfounded Offenses	Actual Offenses	Offenses Cleared	Juveniles Only
CRIMINAL HOMICIDE					
MURDER/NONNEG MANSLAUGHTER					
MANSLAUGHTER BY NEGLIGENCE					
TOTAL					
FORCIBLE RAPE					
RAPE	1		1	1	
ATTEMPTS TO COMMIT RAPE	1		1		
TOTAL	2		2	1	
ROBBERY					
FIREARM					
KNIFE/CUTTING INSTRUMENT					
OTHER DANGEROUS WEAPON					
STRONG-ARM (HANDS, FISTS)					
TOTAL					
ASSAULT					
FIREARM					
KNIFE OR CUTTING INSTRUMENT	2		2	2	
OTHER DANGEROUS WEAPON	3		3	3	
HANDS, FIST, FEET, AGGRAVATED	8		8	7	
OTHER ASSAULTS - SIMPLE	62	2	60	33	
TOTAL	75	2	73	45	
BURGLARY					
FORCIBLE ENTRY	1		1	1	
UNLAWFUL ENTRY - NO FORCE	2		2	4	
ATTEMPTED FORCIBLE ENTRY					
TOTAL	3		3	5	
LARCENY-THEFT					
THEFT (EX MOTOR VEHICLE)	70	4	66	15	1
TOTAL	70	4	66	15	1
MOTOR VEHICLE THEFT					<u> </u>
AUTOS	5	 	5	1	+
TRUCKS AND BUSES					+
OTHER VEHICLES					
TOTAL	5		5	1	
GRAND TOTAL	155	6	149	67	1

PROPERTY STOLEN BY CLASSIFICATION

CLASSIFICATION OF OFFENSES	NUMBER ACTUAL OFFENSES	VALUE OF PROPERTY STOLEN
MURDER/NONNEG MANSLAUGHTER		
FORCIBLE RAPE	2	
ROBBERY		
HIGHWAY (STREET, ALLEYS, ETC.)		
COMMERCIAL HOUSE		
GAS OR SERVICE STATION		
CONVENIENCE STORE		
RESIDENCE		
BANK		
MISCELLANEOUS		
TOTAL ROBBERY		
BURGLARY		
RESIDENCE (DWELLING)		
NIGHT (6PM-6AM)		
DAY (6AM-6PM)	2	\$ 2,276
UNKNOWN		
NON-RESIDENCE (STORE ETC.)		
NIGHT (6PM-6AM)	1	\$ 4,000
DAY (6AM-6PM)		
UNKNOWN		
TOTAL BURGLARY	3	\$ 6,276
LARCENY-THEFT		
\$200 AND OVER	39	\$ 60,923
\$50 TO \$200	9	\$ 941
UNDER \$50	18	\$ 1,040
TOTAL	66	\$ 62,904
6X. NATURE OF LARCENIES UNDER ITEM 6		
POCKET-PICKING	1	\$ 380
PURSE-SNATCHING	1	\$ 600
SHOPLIFTING	2	\$ 44
FROM MOTOR VEHICLE	3	\$ 745
MOTOR VEHICLE PARTS & ACCESSORIES		
BICYCLES		
FROM BUILDING(EX C&H)	12	\$ 18,481
FROM COIN-OP MACHINES		
ALL OTHER	47	\$ 42,654
TOTAL LARCENY	66	\$ 62,904
MOTOR VEHICLE THEFT	5	\$ 11,500
STOLEN & RECOVERED LOCALLY	4	
STOLEN LOCALLY & RECOVERED OTHER		
TOTAL STOLEN OTHER & RECOVERED LOCAL	4	
STOLEN IN OTHER JURIS & RECOVERED LOCALLY		
TOTAL MOTOR VEHICLE THEFT	5	\$ 11,500
GRAND TOTAL	76	\$ 80,680

PROPERTY BY TYPE AND VALUE

Type of Property	Monetary Value of Property	Stolen in Your Jurisdiction
(1)	STOLEN (2)	RECOVERED (3)
CURRENCY, NOTES, ETC.	\$ 9,887	\$ 923
JEWELRY & PRECIOUS METALS	\$ 2,735	\$ 100
CLOTHING AND FURS	\$ 510	\$ 306
LOCALLY STOLEN MOTOR VEHICLE	\$ 11,500	\$ 11,500
OFFICE EQUIPMENT	\$ 10,929	\$ 4,300
TV, RADIOS, CAMERAS, ETC.	\$ 7,653	\$ 2,800
FIREARMS	\$ 3,676	\$ 1,138
HOUSEHOLD GOODS	\$ 1,424	\$ 40
CONSUMABLE GOODS	\$ 32	\$ 32
LIVESTOCK		
MISCELLANEOUS	\$ 32,334	\$ 6,275
GRAND TOTAL	\$ 80,680	\$ 27,414

LAW ENFORCEMENT OFFICERS KILLED OR ASSAULTED

		Ty	/pe of V	Veapon	ı	Type of Assignment								
	Total		Knife or other	Other	Hands, fists,	Two-	One-officer vehicle		Detective or special assign.		Other		Officer	
	assaults by weapon	Firearm	cutting instru- ment	danger -ous weapon	feet, etc.	officer vehicle	Alone	Asst	Alone	Ast	Alone	Asst	assaults cleared	
Type of activity	Α	В	С	D	Е	F	G	Η	- 1	J	K	L	M	
Responding to disturbance calls (family quarrels, person with firearm, etc.														
2. Burglaries in progress or pursuing burglary suspects														
3. Robberies in progress or pursuing robbery suspects														
4. Attempting other arrests														
5. Civil disorder (riot, mass disobedience, etc.)														
6. Handling, transporting, custody of prisoners														
7. Investigating suspicious persons or circumstances														
8. Ambush – no warning														
9. Mentally deranged														
10. Traffic pursuits and stops														
11. All other	1			1		1							1	
12. TOTAL (1-11)	1			1		1							1	
13. Number with person injury														
14. Number without personal injury	1			1										
						J								
15. Time of assaults	12 AM	2 AM	4 AM	6 AM	8 AM	10 AM	NOON	2 PM	4 PM	6 PM	8 PM	10 PM	UNK	

15. Time of assaults	12 AM	2 AM	4 AM	6 AM	8 AM	10 AM	NOON	2 PM	4 PM	6 PM	8 PM	10 PM	UNK
	1												

		18 Years of age and over																						
CLASSIFICATIONS OF		SE		AGE 25 30 35 40 45 50 55 60 6								65		RACE										
OFFENSES MURDER/NONNEG	UCR	X	18	19	20	21	22	23	24	29	34	39	44	49	54	59	64	ον	тот	WHT	BLK	IND	ASN	PAC
MANSLAUGHTER	01A	М																						
		F																						
MANSLAUGHTER BY NEGLIGENCE	01B	М																						
		F																						
RAPE BY FORCE	02	М		1															1				1	
		F																						
ROBBERY	03	М																						
		F																						
AGGRAVATED ASSAULT	04	М	1			1				2		2	3		1	1			11	6	1	1	4	
		F								1									1					
BURGLARY	05	М								1	1			2					4	3			1	
		F																						
LARCENY	06	М				1		1	1	1	4	1	2	1	1				13	13	1		1	
		F									1	1							2					
MOTOR VEHICLE THEFT	07	М									1								1			1		
		F																						
OTHER ASSAULTS	08	М		1				2		5	6	6	1	3		1		2	27	17	4	3	7	
		F						1		2	1								4					
ARSON	09	М																						
		F																						
FORGERY	10	М																						
		F																						
FRAUD	11	М									1								1	1				
		F																						
EMBEZZLEMENT	12	М																						
		F																						
STOLEN PROPERTY	13	М																						
		F																						
VANDALISM	14	М								1		1		1					3	1	1		1	
		F																						
WEAPONS	15	М														1			1	1				
		F																						
PROSTITUTION	16	М																						
		F																						
PROSTITUTION	16a	М																						
		F																						

PROSITION 16		18 Years of age and over																						
Compose Comp	CLASSIFICATIONS OF										_	_	0.5	40	45	Lec	 cc	0.5				RACE		
REMOTITION 160 M	OFFENSES	UCR		18	19	20	21	22	23	24	25 29					50 54			тот	WHT	BLK	IND	ASN	PAC
PROSITIVITION 16	ASSISTING OR PROMOTING PROSTITUTION	16b	М																					
PROSITIUTION 160 M			F																					
SEX OFFENSES 17 M	PURCHASING PROSTITUTION	16c	М																					
DRUG/SALEMAN 190 F		1	F																					
DRUG/SALE/MAN 180	SEX OFFENSES	17	М																					
NARCOTICS 1800 M F NARLUANA 1800 M N N N N N N N N N N N N N			F																					
MARCOTICS 180e M	DRUG/SALE/MAN	180	М				2			3	8	2		3	1				19	13		2	9	
MARUJANA 1806 M		1	F							1	1	1		1	1				5					
MARJUJANA 1806 M	NARCOTICS	180a	M								1								1	2		1		
SYNTHETIC NARC 1800 M F OTHER/NON-NARC 1800 M T OTHER/NON-NARC 1800		1	F									1		1					2					
SYNTHETIC NARC 1800 M	MARIJUANA	180b	М							2	2	1							5	6		1		
THERMON-NARC 1804 M 1 1 1 1 1 1 1 1 1 1 1 1 1 1 1 1 1 1			F								1				1				2					
OTHER/NON-NARC 180d M Image: square squa	SYNTHETIC NARC	180c	М				2			1	5	1		3	1				13	4			9	
DRUG/POSSESSION 185 M			F																					
DRUG/POSSESSION 185	OTHER/NON-NARC	180d	М																	1				
NARCOTICS 1856 M F F F F F F F F F F F F F F F F F F		1	F							1									1					
NARCOTICS 185e M F	DRUG/POSSESSION	185	М				1				1					1			3	2	1	1		
MARIJUANA 1851 M 1 1			F											1					1					
MARIJUANA 1856 M	NARCOTICS	185e	М																					
SYNTHETIC NARC 1859 M 1 1 1 1 1 1 1 1 1 1 1 1 1 1 1 1 1 1			F																					
SYNTHETIC NARC 1859 M	MARIJUANA	185f	М				1									1			2	1		1		
OTHER/NON-NARC			F																					
OTHER/NON-NARC 185h M Image: Month of the content of	SYNTHETIC NARC	185g	М								1								1	1	1			
GAMBLING 19			F											1					1					
Table Tabl	OTHER/NON-NARC	185h	М																					
F			F																					
BOOKMAKING 19a M Image: square sq	GAMBLING	19	М																					
NUMBERS 19b M			F																					
NUMBERS 19b M Image: Month of the property of the pr	BOOKMAKING	19a	М																					
OTHER GAMBLING 19c M F M F M F M F M F M F M F M M			F																					
OTHER GAMBLING 19c M Image: Month of the control of	NUMBERS	19b	М																					
FAMILY/CHILD 20 M			F																					
FAMILY/CHILD 20 M	OTHER GAMBLING	19c	М																					
			F																					
	FAMILY/CHILD	20	М																					
			F																					

										Α	GE	0.01										RACE		
CLASSIFICATIONS OF OFFENSES	UCR	SE X	18	19	20	21	22	23	24	25 29	30 34	35 39	40 44	45 49	50 54	55 59	60 64	65 OV	тот	WHT	BLK	IND	ASN	PAC
DRIVING INFLUENCE	21	М							1	2	3	2	2	2	2				14	11		4	2	
		F								1	1					1			3					
LIQUOR LAWS	22	М		3	4	1				1				1					10	6	1		4	
		F								1									1					
DRUNKENNESS	23	М																						
		F																						
DISORDERLY CONDUCT	24	М								2	1	2		3					8	5	1	2	1	
		F												1					1					
VAGRANCY	25	М																						
		F																						
ALL OTHER	26	М		3		4	2		3	3	12	6	1	10	3	2			49	48	5	4	13	
		F		1			1	1		4	2	5	2	4			1		21					
SUSPICION	27	М																						
		F																						
HUMAN TRAFFICKING/COMMERCI AL SEX ACTS	30	M																						
		F																						
HUMAN TRAFFICKING/INVOLUNTA RY SERVITUDE	31	M																						
		F																						
TOTAL BY SEX		М	1	8	4	10	2	3	8	27	31	20	12	24	8	5		2	165	127	15	18	44	
		F		1			1	2	1	10	6	6	4	6		1	1		39					
GRAND TOTAL			1	9	4	10	3	5	9	37	37	26	16	30	8	6	1	2	204	127	15	18	44	

	under	18 Yea	rs or age											
					AC	3E						RACE		
CLASSIFICATIONS OF OFFENSES	UCR	SEX	Under 10	10-12	13-14	15	16	17	тот	WHT	BLK	IND	ASN	PAC
MURDER/NONNEG MANSLAUGHTER	01A	М												
		F												
MANSLAUGHTER BY NEGLIGENCE	01B	М												
		F												
RAPE BY FORCE	02	М												
		F												
ROBBERY	03	М												
		F												
AGGRAVATED ASSAULT	04	М												
		F												
BURGLARY	05	M												
		F												
LARCENY	06	М				1			1	1				
		F				·								
MOTOR VEHICLE THEFT	07	M												
		F												
OTHER ASSAULTS	08	M												
		F												
ARSON	09	M												
		F												
FORGERY	10	M												
		F												
FRAUD	11	M												
		F												
EMBEZZLEMENT	12	M												
	'-	F												
STOLEN PROPERTY	13	M												
		F												
VANDALISM	14	M												
	'	F												
WEAPONS	15	М												
WEN SHO		F												
PROSTITUTION	16	M												
TROSHIONON	16	F												
PROCEITITION	40-													
PROSTITUTION	16a	M												
		F												Щ_

	unaer	18 Year	s or age)										
					AC	3E						RACE		
CLASSIFICATIONS OF OFFENSES	UCR	SEX	Under 10	10-12	13-14	15	16	17	тот	WHT	BLK	IND	ASN	PAC
ASSISTING OR PROMOTING PROSTITUTION	16b	М												
		F												
PURCHASING PROSTITUTION	16c	М												
		F												
SEX OFFENSES	17	М												
		F												
DRUG/SALE/MAN	180	М												
		F												
NARCOTICS	180a	M												
IVINCE NO.	1000	F												
MARIJUANA	180b	М												
WALIGOARA	1000	F												
SYNTHETIC NARC	180c	М												
STATILLIC NANC	1000	F												
OTHER/NON-NARC	180d	М												
OTHER/NON-NARC	1800	F												
DRILO/ROSSESSION	405													
DRUG/POSSESSION	185	M												
MDOGTICO	1.05	F												
NARCOTICS	185e	M												
		F												
MARIJUANA	185f	M												
		F												
SYNTHETIC NARC	185g													
		F												
OTHER/NON-NARC	185h													
		F												
GAMBLING	19	М												
		F												
BOOKMAKING	19a	М												
		F												
NUMBERS	19b	М												
		F												
OTHER GAMBLING	19c	М												
		F												
FAMILY/CHILD	20	М												
		F												

	under				AC	3E						RACE		
CLASSIFICATIONS OF OFFENSES	UCR	SEX	Under 10	10-12	13-14	15	16	17	тот	WHT	BLK	IND	ASN	PAC
DRIVING INFLUENCE	21	М												
		F												
LIQUOR LAWS	22	М						1	1			1		
		F												
DRUNKENNESS	23	М												
		F												
DISORDERLY CONDUCT	24	М												
		F												
VAGRANCY	25	М												
		F												
ALL OTHER	26	М					2		2	2		1	1	
		F				1		1	2					
SUSPICION	27	М												
		F												
CURFEW	28	М												
		F												
RUN-AWAYS	29	М												
		F												
HUMAN TRAFFICKING/COMMERCIAL SEX ACTS	30	М												
		F												
HUMAN TRAFFICKING/INVOLUNTARY SERVITUDE	31	М												
		F												
TOTAL BY SEX		М				1	2	1	4	3		2	1	
TOTAL DI SEA		F				1		1	2	3				
		-				'		<u>'</u>						
GRAND TOTAL						2	2	2	6	3		2	1	
ONARD TOTAL	<u> </u>		<u> </u>						0		<u> </u>		<u> </u>	<u> </u>

MONTHLY RETURN OF ARSON OFFENSES KNOWN TO LAW ENFORCEMENT

1	2	3	4	5	6	7	8
PROPERTY CLASSIFICATION	Offenses Reported or Known to Police (Include Unfounded and attempts)	Unfounded, i.e. False or Baseless Complaints	Number of Actual Offenses (Column 2 Minus Column 3) (Include Attempts)	Total Offenses Cleared by Arrest or Exceptional Means (Include Column 6)	Number of Clearances Involving Only Persons Under 18 Years of Age	Offenses Where Structures Uninhabited, Abandoned, or not Normally in Use	Estimated Value of Property Damage
STRUCTURAL							
A. Single Occupancy Residential: Houses, Townhouses, Duplexes, etc.							
B. Other Residential: Apartments, Tenements, Flats, Hotels, Motels, Inns, Dormitories, Boarding Houses, etc.							
C. Storage: Barns, Garages, Warehouses, etc.							
D. Industrial/Manufacturing:							
E. Other Commercial: Stores, Restaurants, Offices, etc.							
F. Community/Public: Churches, Jails, Schools, Colleges, Hosptials, etc.							
G. All Other Structure: Out Buildings, Monuments, Buildings Under Constructions, etc.							
TOTAL STRUCTURAL							
MOBILE							
H. Motor Vehicles: Automoblies, Trucks, Buses, Motorcycles, etc. UCR Definition	1		1				\$1,000
I. Other Mobile Property: Trailers, Recreational Vehicles, Airplanes, Boats, etc.							
TOTAL MOBILE	1		1				\$1,000
OTHER							
J. TOTAL OTHER Crops, Timber, Fences, Signs, etc.							
TOTAL OTHER							
GRAND TOTAL	1		1				\$1,000

RETURN A - MONTHLY RETURN OF OFFENSES KNOWN TO POLICE

CRIMINAL HOMICIDE MURDER/NONNEG MANSLAUGHTER MANSLAUGHTER BY NEGLIGENCE TOTAL FORCIBLE RAPE RAPE ATTEMPTS TO COMMIT RAPE FIREARM KNIFE/CUTTING INSTRUMENT OTHER DANGEROUS WEAPON STRONG-ARM (HANDS, FISTS) TOTAL ASSAULT FIREARM KNIFE OR CUTTING INSTRUMENT OTHER DANGEROUS WEAPON HANDS, FIST, FEET, AGGRAVATED OTHER ASSAULTS - SIMPLE 5 BURGLARY FORCIBLE ENTRY UNLAWFUL ENTRY - NO FORCE ATTEMPTED FORCIBLE ENTRY			Offenses Cleared	Juveniles Only
MURDER/NONNEG MANSLAUGHTER MANSLAUGHTER BY NEGLIGENCE TOTAL FORCIBLE RAPE RAPE ATTEMPTS TO COMMIT RAPE TOTAL ROBBERY FIREARM KNIFE/CUTTING INSTRUMENT OTHER DANGEROUS WEAPON STRONG-ARM (HANDS, FISTS) TOTAL ASSAULT FIREARM KNIFE OR CUTTING INSTRUMENT OTHER DANGEROUS WEAPON HANDS, FIST, FEET, AGGRAVATED OTHER ASSAULTS - SIMPLE TOTAL 5 BURGLARY FORCIBLE ENTRY UNLAWFUL ENTRY - NO FORCE ATTEMPTED FORCIBLE ENTRY				
MANSLAUGHTER BY NEGLIGENCE TOTAL FORCIBLE RAPE RAPE ATTEMPTS TO COMMIT RAPE TOTAL ROBBERY FIREARM KNIFE/CUTTING INSTRUMENT OTHER DANGEROUS WEAPON STRONG-ARM (HANDS, FISTS) TOTAL ASSAULT FIREARM KNIFE OR CUTTING INSTRUMENT OTHER DANGEROUS WEAPON HANDS, FIST, FEET, AGGRAVATED OTHER ASSAULTS - SIMPLE TOTAL 5 BURGLARY FORCIBLE ENTRY UNLAWFUL ENTRY - NO FORCE ATTEMPTED FORCIBLE ENTRY				
FORCIBLE RAPE RAPE ATTEMPTS TO COMMIT RAPE TOTAL ROBBERY FIREARM KNIFE/CUTTING INSTRUMENT OTHER DANGEROUS WEAPON STRONG-ARM (HANDS, FISTS) TOTAL ASSAULT FIREARM KNIFE OR CUTTING INSTRUMENT OTHER DANGEROUS WEAPON HANDS, FIST, FEET, AGGRAVATED OTHER ASSAULTS - SIMPLE 5 BURGLARY FORCIBLE ENTRY UNLAWFUL ENTRY - NO FORCE ATTEMPTED FORCIBLE ENTRY				
FORCIBLE RAPE RAPE ATTEMPTS TO COMMIT RAPE TOTAL ROBBERY FIREARM KNIFE/CUTTING INSTRUMENT OTHER DANGEROUS WEAPON STRONG-ARM (HANDS, FISTS) TOTAL ASSAULT FIREARM KNIFE OR CUTTING INSTRUMENT OTHER DANGEROUS WEAPON HANDS, FIST, FEET, AGGRAVATED OTHER ASSAULTS - SIMPLE 5 TOTAL 5 BURGLARY FORCIBLE ENTRY UNLAWFUL ENTRY - NO FORCE ATTEMPTED FORCIBLE ENTRY				
RAPE ATTEMPTS TO COMMIT RAPE TOTAL ROBBERY FIREARM KNIFE/CUTTING INSTRUMENT OTHER DANGEROUS WEAPON STRONG-ARM (HANDS, FISTS) TOTAL ASSAULT FIREARM KNIFE OR CUTTING INSTRUMENT OTHER DANGEROUS WEAPON HANDS, FIST, FEET, AGGRAVATED OTHER ASSAULTS - SIMPLE TOTAL 5 BURGLARY FORCIBLE ENTRY UNLAWFUL ENTRY - NO FORCE ATTEMPTED FORCIBLE ENTRY				
ATTEMPTS TO COMMIT RAPE TOTAL ROBBERY FIREARM KNIFE/CUTTING INSTRUMENT OTHER DANGEROUS WEAPON STRONG-ARM (HANDS, FISTS) TOTAL ASSAULT FIREARM KNIFE OR CUTTING INSTRUMENT OTHER DANGEROUS WEAPON HANDS, FIST, FEET, AGGRAVATED OTHER ASSAULTS - SIMPLE 5 TOTAL 5 BURGLARY FORCIBLE ENTRY UNLAWFUL ENTRY - NO FORCE ATTEMPTED FORCIBLE ENTRY				
FIREARM KNIFE/CUTTING INSTRUMENT OTHER DANGEROUS WEAPON STRONG-ARM (HANDS, FISTS) TOTAL ASSAULT FIREARM KNIFE OR CUTTING INSTRUMENT OTHER DANGEROUS WEAPON HANDS, FIST, FEET, AGGRAVATED OTHER ASSAULTS - SIMPLE 5 BURGLARY FORCIBLE ENTRY UNLAWFUL ENTRY - NO FORCE ATTEMPTED FORCIBLE ENTRY				
FIREARM KNIFE/CUTTING INSTRUMENT OTHER DANGEROUS WEAPON STRONG-ARM (HANDS, FISTS) TOTAL ASSAULT FIREARM KNIFE OR CUTTING INSTRUMENT OTHER DANGEROUS WEAPON HANDS, FIST, FEET, AGGRAVATED OTHER ASSAULTS - SIMPLE 5 TOTAL 5 BURGLARY FORCIBLE ENTRY UNLAWFUL ENTRY - NO FORCE ATTEMPTED FORCIBLE ENTRY				
FIREARM KNIFE/CUTTING INSTRUMENT OTHER DANGEROUS WEAPON STRONG-ARM (HANDS, FISTS) TOTAL ASSAULT FIREARM KNIFE OR CUTTING INSTRUMENT OTHER DANGEROUS WEAPON HANDS, FIST, FEET, AGGRAVATED OTHER ASSAULTS - SIMPLE 5 TOTAL 5 BURGLARY FORCIBLE ENTRY UNLAWFUL ENTRY - NO FORCE ATTEMPTED FORCIBLE ENTRY				
KNIFE/CUTTING INSTRUMENT OTHER DANGEROUS WEAPON STRONG-ARM (HANDS, FISTS) TOTAL ASSAULT FIREARM KNIFE OR CUTTING INSTRUMENT OTHER DANGEROUS WEAPON HANDS, FIST, FEET, AGGRAVATED OTHER ASSAULTS - SIMPLE 5 TOTAL 5 BURGLARY FORCIBLE ENTRY UNLAWFUL ENTRY - NO FORCE ATTEMPTED FORCIBLE ENTRY				
KNIFE/CUTTING INSTRUMENT OTHER DANGEROUS WEAPON STRONG-ARM (HANDS, FISTS) TOTAL ASSAULT FIREARM KNIFE OR CUTTING INSTRUMENT OTHER DANGEROUS WEAPON HANDS, FIST, FEET, AGGRAVATED OTHER ASSAULTS - SIMPLE 5 TOTAL 5 BURGLARY FORCIBLE ENTRY UNLAWFUL ENTRY - NO FORCE ATTEMPTED FORCIBLE ENTRY				
OTHER DANGEROUS WEAPON STRONG-ARM (HANDS, FISTS) TOTAL ASSAULT FIREARM KNIFE OR CUTTING INSTRUMENT OTHER DANGEROUS WEAPON HANDS, FIST, FEET, AGGRAVATED OTHER ASSAULTS - SIMPLE 5 TOTAL 5 BURGLARY FORCIBLE ENTRY UNLAWFUL ENTRY - NO FORCE ATTEMPTED FORCIBLE ENTRY				
STRONG-ARM (HANDS, FISTS) TOTAL ASSAULT FIREARM KNIFE OR CUTTING INSTRUMENT OTHER DANGEROUS WEAPON HANDS, FIST, FEET, AGGRAVATED OTHER ASSAULTS - SIMPLE TOTAL 5 BURGLARY FORCIBLE ENTRY UNLAWFUL ENTRY - NO FORCE ATTEMPTED FORCIBLE ENTRY				
ASSAULT FIREARM KNIFE OR CUTTING INSTRUMENT OTHER DANGEROUS WEAPON HANDS, FIST, FEET, AGGRAVATED OTHER ASSAULTS - SIMPLE TOTAL 5 BURGLARY FORCIBLE ENTRY UNLAWFUL ENTRY - NO FORCE ATTEMPTED FORCIBLE ENTRY				
FIREARM KNIFE OR CUTTING INSTRUMENT OTHER DANGEROUS WEAPON HANDS, FIST, FEET, AGGRAVATED OTHER ASSAULTS - SIMPLE TOTAL 5 BURGLARY FORCIBLE ENTRY UNLAWFUL ENTRY - NO FORCE ATTEMPTED FORCIBLE ENTRY				
KNIFE OR CUTTING INSTRUMENT OTHER DANGEROUS WEAPON HANDS, FIST, FEET, AGGRAVATED OTHER ASSAULTS - SIMPLE TOTAL 5 BURGLARY FORCIBLE ENTRY UNLAWFUL ENTRY - NO FORCE ATTEMPTED FORCIBLE ENTRY				
KNIFE OR CUTTING INSTRUMENT OTHER DANGEROUS WEAPON HANDS, FIST, FEET, AGGRAVATED OTHER ASSAULTS - SIMPLE TOTAL 5 BURGLARY FORCIBLE ENTRY UNLAWFUL ENTRY - NO FORCE ATTEMPTED FORCIBLE ENTRY				
OTHER DANGEROUS WEAPON HANDS, FIST, FEET, AGGRAVATED OTHER ASSAULTS - SIMPLE TOTAL 5 BURGLARY FORCIBLE ENTRY UNLAWFUL ENTRY - NO FORCE ATTEMPTED FORCIBLE ENTRY				
OTHER ASSAULTS - SIMPLE TOTAL 5 BURGLARY FORCIBLE ENTRY 3 UNLAWFUL ENTRY - NO FORCE ATTEMPTED FORCIBLE ENTRY				
OTHER ASSAULTS - SIMPLE TOTAL 5 BURGLARY FORCIBLE ENTRY 3 UNLAWFUL ENTRY - NO FORCE ATTEMPTED FORCIBLE ENTRY				
FORCIBLE ENTRY UNLAWFUL ENTRY - NO FORCE ATTEMPTED FORCIBLE ENTRY	ı	5	2	
FORCIBLE ENTRY 3 UNLAWFUL ENTRY - NO FORCE ATTEMPTED FORCIBLE ENTRY		5	2	
UNLAWFUL ENTRY - NO FORCE ATTEMPTED FORCIBLE ENTRY				
ATTEMPTED FORCIBLE ENTRY		3		
TOTAL 3		3		
LARCENY-THEFT				
THEFT (EX MOTOR VEHICLE) 109	9	96	15	
TOTAL 10	9	96	15	
MOTOR VEHICLE THEFT			-	
AUTOS 2		2	2	
TRUCKS AND BUSES 1		1		
OTHER VEHICLES				+
TOTAL 3		3	2	
GRAND TOTAL 110				

PROPERTY STOLEN BY CLASSIFICATION

CLASSIFICATION OF OFFENSES	NUMBER ACTUAL OFFENSES	VALUE OF PROPERTY STOLEN
MURDER/NONNEG MANSLAUGHTER		
FORCIBLE RAPE		
ROBBERY		
HIGHWAY (STREET, ALLEYS, ETC.)		
COMMERCIAL HOUSE		
GAS OR SERVICE STATION		
CONVENIENCE STORE		
RESIDENCE		
BANK		
MISCELLANEOUS		
TOTAL ROBBERY		
BURGLARY		
RESIDENCE (DWELLING)		
NIGHT (6PM-6AM)		
DAY (6AM-6PM)	1	\$ 7,256
UNKNOWN		
NON-RESIDENCE (STORE ETC.)		
NIGHT (6PM-6AM)	1	\$ 1,685
DAY (6AM-6PM)	1	
UNKNOWN		
TOTAL BURGLARY	3	\$ 8,941
LARCENY-THEFT		, ,
\$200 AND OVER	60	\$ 439,241
\$50 TO \$200	26	\$ 2,673
UNDER \$50	11	\$ 130
TOTAL	97	\$ 442,044
6X. NATURE OF LARCENIES UNDER ITEM 6		<u> </u>
POCKET-PICKING	1	\$ 85
PURSE-SNATCHING		·
SHOPLIFTING		
FROM MOTOR VEHICLE	21	\$ 11,013
MOTOR VEHICLE PARTS & ACCESSORIES	3	
BICYCLES	13	\$ 6,697
FROM BUILDING(EX C&H)	40	\$ 53,784
FROM COIN-OP MACHINES		
ALL OTHER	18	\$ 368,411
TOTAL LARCENY	96	\$ 442,190
MOTOR VEHICLE THEFT	3	
STOLEN & RECOVERED LOCALLY		ţ -,5-5-5
STOLEN LOCALLY & RECOVERED OTHER		
TOTAL STOLEN OTHER & RECOVERED LOCAL		
STOLEN IN OTHER JURIS & RECOVERED LOCALLY		
TOTAL MOTOR VEHICLE THEFT	3	\$ 16,500
GRAND TOTAL	103	
SIGNIS TOTAL	100	Ψ01,03

PROPERTY BY TYPE AND VALUE

Type of Property	Monetary Value of Property	Stolen in Your Jurisdiction
(1)	STOLEN (2)	RECOVERED (3)
CURRENCY, NOTES, ETC.	\$ 7,740	
JEWELRY & PRECIOUS METALS	\$ 600	
CLOTHING AND FURS	\$ 2,330	\$ 3,241
LOCALLY STOLEN MOTOR VEHICLE	\$ 16,500	
OFFICE EQUIPMENT	\$ 8,022	\$ 8,152
TV, RADIOS, CAMERAS, ETC.	\$ 14,478	\$ 3,140
FIREARMS		
HOUSEHOLD GOODS	\$ 400	
CONSUMABLE GOODS	\$ 12	
LIVESTOCK		
MISCELLANEOUS	\$ 417,403	\$ 34,553
GRAND TOTAL	\$ 467,485	\$ 49,086

								10	reals	s of ag		over												
CLASSIFICATIONS OF		SE								25	GE 30	35	40	45	50	55	60	65				RACE		
OFFENSES MURDER/NONNEG	UCR	Х	18	19	20	21	22	23	24	29	34	39	44	49	54	59	64	ΟV	тот	WHT	BLK	IND	ASN	PAC
MANSLAUGHTER	01A	М																						
		F																						
MANSLAUGHTER BY NEGLIGENCE	01B	М																						
		F																						
RAPE BY FORCE	02	М																						
		F																						
ROBBERY	03	М																						
		F																						
AGGRAVATED ASSAULT	04	М								1									1		1			
		F																						
BURGLARY	05	М																						
		F																						
LARCENY	06	М				1				2	3	2							8	9	1	2	1	
		F			2				1		1			1					5					
MOTOR VEHICLE THEFT	07	М																				1		
		F							1										1					
OTHER ASSAULTS	08	М																						
		F																						
ARSON	09	М																						
		F																						
FORGERY	10	М																						
		F																						
FRAUD	11	М											1						1	1				
		F																						
EMBEZZLEMENT	12	М																						
		F																						
STOLEN PROPERTY	13	М																						
		F																						
VANDALISM	14	М						1	1										2	1	1			
		F																						
WEAPONS	15	М																						
		F																						
PROSTITUTION	16	М																						
		F																						
PROSTITUTION	16a	М																						
		F																						

								18	Years	s of ag	e and	over												
											GE											RACE		
CLASSIFICATIONS OF OFFENSES	UCR	SE X	18	19	20	21	22	23	24	25 29	30 34	35 39	40 44	45 49	50 54	55 59	60 64	65 OV	тот	WHT	BLK	IND	ASN	PAC
ASSISTING OR PROMOTING PROSTITUTION	16b	М																						
		F																						
PURCHASING PROSTITUTION	16c	М																						
		F																						
SEX OFFENSES	17	М																						
		F																						
DRUG/SALE/MAN	180	М																						
		F																						
NARCOTICS	180a	М																						
		F																						
MARIJUANA	180b	М																						
		F																						
SYNTHETIC NARC	180c	М																						
		F																						
OTHER/NON-NARC	180d	М																						
		F																						
DRUG/POSSESSION	185	М		2		1													3	2	1			
		F																						
NARCOTICS	185e	М																						
		F																						
MARIJUANA	185f	М		2		1													3	2	1			
		F																						
SYNTHETIC NARC	185g	М																						
		F																						
OTHER/NON-NARC	185h	М																						
		F																						
GAMBLING	19	М																						
		F																						
BOOKMAKING	19a	М																						
		F																						
NUMBERS	19b	М																						
		F																						
OTHER GAMBLING	19c	М																						
		F																						
FAMILY/CHILD	20	М																						
		F				l			1	l														

										A	GE											RACE		
CLASSIFICATIONS OF OFFENSES	UCR	SE X	18	19	20	21	22	23	24	25 29	30 34	35 39	40 44	45 49	50 54	55 59	60 64	65 OV	тот	WHT	BLK	IND	ASN	PAC
DRIVING INFLUENCE	21	М		1	1			1				1	3			1			8	4	2	3		
		F	1																1					
LIQUOR LAWS	22	М		1	4			1											6	2	2	7		
		F	4	1															5					
DRUNKENNESS	23	М																						
		F																						
DISORDERLY CONDUCT	24	М		1															1				1	
		F																						
VAGRANCY	25	М																						
		F																						
ALL OTHER	26	М	4		3		2		1	2	2	2	2	3	2				23	16		8		
		F	1																1					
SUSPICION	27	М																						
		F																						
HUMAN TRAFFICKING/COMMERCI AL SEX ACTS	30	М																						
		F																						
HUMAN TRAFFICKING/INVOLUNTA RY SERVITUDE	31	М																						
		F																						
TOTAL BY SEX		М	4	5	8	2	2	3	2	5	5	5	6	3	2	1			53	35	8	21	2	
		F	6	1	2				2		1			1					13					
GRAND TOTAL			10	6	10	2	2	3	4	5	6	5	6	4	2	1			66	35	8	21	2	

	under	18 Yea	rs or age	=										
					AC	3E						RACE		
CLASSIFICATIONS OF OFFENSES	UCR	SEX	Under 10	10-12	13-14	15	16	17	тот	WHT	BLK	IND	ASN	PAC
MURDER/NONNEG MANSLAUGHTER	01A	М												
		F												
MANSLAUGHTER BY NEGLIGENCE	01B	М												
		F												
RAPE BY FORCE	02	М												
		F												
ROBBERY	03	М												
		F												
AGGRAVATED ASSAULT	04	М												
		F												
BURGLARY	05	M												
		F												
LARCENY	06	М					4		4		4			
		F					·		·		·			
MOTOR VEHICLE THEFT	07	M												
		F												
OTHER ASSAULTS	08	M												
STEELY OBJUSTED		F												
ARSON	09	M												
		F												
FORGERY	10	M												
		F												
FRAUD	11	M												
		F												
EMBEZZLEMENT	12	M												
		F												
STOLEN PROPERTY	13	M												
		F												
VANDALISM	14	М												
		F												
WEAPONS	15	M												
WEN SHO		F												
PROSTITUTION	16	M												
TROSTITOTION	10	F												
PROCEITITION	40:													
PROSTITUTION	16a	M												
		F												

	unaer	18 Yea	rs of ag)										
					A	3E						RACE		
CLASSIFICATIONS OF OFFENSES	UCR	SEX	Under 10	10-12	13-14	15	16	17	тот	WHT	BLK	IND	ASN	PAC
ASSISTING OR PROMOTING PROSTITUTION	16b	М												
		F												
PURCHASING PROSTITUTION	16c	М												
		F												
SEX OFFENSES	17	М												
		F												
DRUG/SALE/MAN	180	М												
		F												
NARCOTICS	180a	М												
		F												
MARIJUANA	180b	М												
		F												
SYNTHETIC NARC	180c	М												
		F												
OTHER/NON-NARC	180d	М												
		F												
DRUG/POSSESSION	185	М												
		F												
NARCOTICS	185e	М												
		F												
MARIJUANA	185f	М												
		F												
SYNTHETIC NARC	185g	М												
		F												
OTHER/NON-NARC	185h	М												
		F												
GAMBLING	19	М												
		F												
BOOKMAKING	19a	М												
		F												
NUMBERS	19b	М												
		F												
OTHER GAMBLING	19c	М												
		F												
FAMILY/CHILD	20	М												
		F												
		<u> </u>												L

		To real			AC	3E						RACE		
CLASSIFICATIONS OF OFFENSES	UCR	SEX	Under 10	10-12	13-14	15	16	17	тот	WHT	BLK	IND	ASN	PAC
DRIVING INFLUENCE	21	М												
		F												
LIQUOR LAWS	22	М												
		F												
DRUNKENNESS	23	М												
		F												
DISORDERLY CONDUCT	24	М												
		F												
VAGRANCY	25	М												
		F												
ALL OTHER	26	М				1			1			1		
		F												
SUSPICION	27	М												
		F												
CURFEW	28	М												
		F												
RUN-AWAYS	29	М												
		F												
HUMAN TRAFFICKING/COMMERCIAL SEX ACTS	30	М												
		F												
HUMAN TRAFFICKING/INVOLUNTARY SERVITUDE	31	М												
		F												
TOTAL BY SEX		M				1	4		5		4	1		
		F												
20.110.727.1									_					
GRAND TOTAL		<u> </u>				1	4		5		4	1		<u> </u>

RETURN A - MONTHLY RETURN OF OFFENSES KNOWN TO POLICE

	(2)	(3)	(4)	(5)	(6)
Classification of Offense	Offenses Reported	Unfounded Offenses	Actual Offenses	Offenses Cleared	Juveniles Only
CRIMINAL HOMICIDE					
MURDER/NONNEG MANSLAUGHTER					
MANSLAUGHTER BY NEGLIGENCE					
TOTAL	_				
FORCIBLE RAPE					
RAPE					
ATTEMPTS TO COMMIT RAPE					
TOTAL	-				
ROBBERY					
- FIREARM					
KNIFE/CUTTING INSTRUMENT					
OTHER DANGEROUS WEAPON					
STRONG-ARM (HANDS, FISTS)					
TOTAL	_				
ASSAULT					
- FIREARM					
KNIFE OR CUTTING INSTRUMENT	1		1	1	
OTHER DANGEROUS WEAPON					
HANDS, FIST, FEET, AGGRAVATED	1		1	1	
OTHER ASSAULTS - SIMPLE	14		14	11	
TOTAL	_ 16		16	13	
BURGLARY					
FORCIBLE ENTRY	2		2	1	
UNLAWFUL ENTRY - NO FORCE	1		1		
ATTEMPTED FORCIBLE ENTRY					
TOTAL	_ 3		3	1	
LARCENY-THEFT					
THEFT (EX MOTOR VEHICLE)	75	8	67	2	
TOTAL	_ 75	8	67	2	
MOTOR VEHICLE THEFT					
AUTOS	2	+	2		
TRUCKS AND BUSES					
OTHER VEHICLES	1		1		
TOTAL	3		3		
GRAND TOTAL		8	89	16	

PROPERTY STOLEN BY CLASSIFICATION

CLASSIFICATION OF OFFENSES	NUMBER ACTUAL OFFENSES	VALUE OF PROPERTY STOLEN
MURDER/NONNEG MANSLAUGHTER		
FORCIBLE RAPE		
ROBBERY		
HIGHWAY (STREET, ALLEYS, ETC.)		
COMMERCIAL HOUSE		
GAS OR SERVICE STATION		
CONVENIENCE STORE		
RESIDENCE		
BANK		
MISCELLANEOUS		
TOTAL ROBBERY		
BURGLARY		
RESIDENCE (DWELLING)		
NIGHT (6PM-6AM)		
DAY (6AM-6PM)		
UNKNOWN	1	\$ 700
NON-RESIDENCE (STORE ETC.)	·	Ψ100
NIGHT (6PM-6AM)	1	\$ 500
DAY (6AM-6PM)	1	Ψοσο
UNKNOWN	'	
TOTAL BURGLARY	3	\$ 1,200
LARCENY-THEFT	3	ψ 1,200
\$200 AND OVER	43	\$ 30,445
\$50 TO \$200	17	\$ 1,897
UNDER \$50	7	\$ 117
TOTAL	67	\$ 32,459
6X. NATURE OF LARCENIES UNDER ITEM 6	07	φ 32,439
POCKET-PICKING		
PURSE-SNATCHING		
SHOPLIFTING		
FROM MOTOR VEHICLE	13	¢ 5 227
MOTOR VEHICLE MOTOR VEHICLE PARTS & ACCESSORIES	13	\$ 5,237
	10	¢ o coz
BICYCLES EDOM BUILDING/EV C& UV	18	\$ 8,607
FROM BUILDING(EX C&H) FROM COIN-OP MACHINES	27	\$ 10,705
	3	\$ 620
ALL OTHER	6	\$ 7,290
TOTAL LARCENY	67	\$ 32,459
MOTOR VEHICLE THEFT	3	\$ 21,850
STOLEN & RECOVERED LOCALLY	1	
STOLEN LOCALLY & RECOVERED OTHER	1	
TOTAL STOLEN OTHER & RECOVERED LOCAL	2	
STOLEN IN OTHER JURIS & RECOVERED LOCALLY	1	
TOTAL MOTOR VEHICLE THEFT	3	\$ 21,850
GRAND TOTAL	73	\$ 55,509

PROPERTY BY TYPE AND VALUE

Type of Property	Monetary Value of Property	Stolen in Your Jurisdiction
(1)	STOLEN (2)	RECOVERED (3)
CURRENCY, NOTES, ETC.	\$ 738	
JEWELRY & PRECIOUS METALS		
CLOTHING AND FURS	\$ 965	\$ 4,855
LOCALLY STOLEN MOTOR VEHICLE	\$ 21,850	\$ 16,750
OFFICE EQUIPMENT	\$ 8,373	\$ 1,400
TV, RADIOS, CAMERAS, ETC.	\$ 480	
FIREARMS		
HOUSEHOLD GOODS		
CONSUMABLE GOODS	\$ 145	
LIVESTOCK		
MISCELLANEOUS	\$ 22,958	\$ 9,516
GRAND TOTAL	\$ 55,509	\$ 32,521

ARABISANDHITER BY O18 M F O19 O19 O19 O19 O19 O19 O19									10	Years			over												
MATCHENESS UCK X 18 19 20 21 27 23 24 29 34 39 34 49 35 49 64 0V TOT WATT BLY NO ASN PACHILLE PROPERTY OF AMPORTATIONS AND ASSAULTS AND	CLASSIFICATIONS OF		SE									_	35	40	45	50	55	60	65				RACE		
MANSLAUGHTER OF 1018 M	OFFENSES	UCR	Х	18	19	20	21	22	23	24	29	34	39		49	54	59			тот	WHT	BLK	IND	ASN	PAC
MANSALAGHTER BY VEGUCINCE OB M	MANSLAUGHTER	01A	М																						
RECLIGENCE 018 M	MANOLALIQUEED DV		F																						
RAPER BY FORCE 12	NEGLIGENCE	01B	М																						
AGGRAYATED ASSAULT OF M M M M M M M M M M M M M M M M M M M			F																						
AGGRAYATED ASSAULT O4 F O5 M O6 M O7 O7 O7 O7 O7 O7 O7 O7 O7	RAPE BY FORCE	02	М																						
AGGRAVATED ASSAULT OF F 1			F																						
AGGRAVATED ASSAULT 04	ROBBERY	03	М																						
BURGLARY 06 M 0 0 0 M 0 0 0 0 0 0 0 0 0 0 0 0 0			F																						
PROSTITUTION 20	AGGRAVATED ASSAULT	04	М																		1				
ARCENY 06			F		1															1					
ARCENY 06	BURGLARY	05	М																						
F			F																						
MOTOR VEHICLE THEFT OF More	LARCENY	06	М							2										2	2				
THE ASSAULTS 08 M 1			F																						
THER ASSAULTS 08 M 1 1 1 1 1 1 1 1 1 1 1 1 1 1 1 1 1 1	MOTOR VEHICLE THEFT	07	М																						
FORGERY 10 M 1			F																						
ARSON 09 M	OTHER ASSAULTS	08	М	1				2	1		1	1								6	2		5		
FORGERY 10 M 1			F								1									1					
FORGERY 10 M 1 M 1 M 1 M 1 M 1 M 1 M 1 M 1 M 1	ARSON	09	М																						
FRAUD 11 M F 12 M F 13 M F 14 M F 14 M F 15 M M M M M M M M M M M M M			F																						
FRAUD 11 M F S S S S S S S S S S S S S S S S S S	FORGERY	10	М		1															1	1				
F			F																						
M	FRAUD	11	М								1									1	1				
F			F																						
STOLEN PROPERTY	EMBEZZLEMENT	12	М																						
F			F																						
VANDALISM 14 M 1	STOLEN PROPERTY	13	М																						
F			F																						
WEAPONS 15 M Image: Month of the content of the cont	VANDALISM	14	М				1													1	1				
PROSTITUTION 16a M			F																						
PROSTITUTION 16 M F	WEAPONS	15	М																						
F F F F F F F F F F F F F F F F F F F			F																						
PROSTITUTION 16a M	PROSTITUTION	16	М																						
			F																						
	PROSTITUTION	16a	М																						
			F																						

								18	Years	s of ag	e and	over												
										_	GE											RACE		
CLASSIFICATIONS OF OFFENSES	UCR	SE X	18	19	20	21	22	23	24	25 29	30 34	35 39	40 44	45 49	50 54	55 59	60 64	65 OV	тот	WHT	BLK	IND	ASN	PAC
ASSISTING OR PROMOTING PROSTITUTION	16b	М																						
		F																						
PURCHASING PROSTITUTION	16c	М																						
		F																						
SEX OFFENSES	17	М			1														1	1				
		F																						
DRUG/SALE/MAN	180	М																						
		F																						
NARCOTICS	180a	М																						
		F																						
MARIJUANA	180b	М																						
		F																						
SYNTHETIC NARC	180c	М																						
		F																						
OTHER/NON-NARC	180d	М																						
		F																						
DRUG/POSSESSION	185	М	1		2	1				4	1	1							10	10	1	5	2	
		F		2	1					2	2	1							8					
NARCOTICS	185e	М																						
		F																						
MARIJUANA	185f	М	1		2	1				4		1							9	9	1	5	2	
		F		2	1					2	2	1							8					
SYNTHETIC NARC	185g	М																						
		F																						
OTHER/NON-NARC	185h	М									1								1	1				
		F																						
GAMBLING	19	М																						
		F																						
BOOKMAKING	19a	М																						
		F																						
NUMBERS	19b	М																						
		F																						
OTHER GAMBLING	19c	М																						
		F																						
FAMILY/CHILD	20	М																						
		F																						

										Α	GE											RACE		
CLASSIFICATIONS OF OFFENSES	UCR	SE X	18	19	20	21	22	23	24	25 29	30 34	35 39	40 44	45 49	50 54	55 59	60 64	65 OV	тот	WHT	BLK	IND	ASN	PAC
DRIVING INFLUENCE	21	М		5		1	1		1	5	4	2			1	1			21	24	5	1		
		F			1			3		2	1	1		1					9					
LIQUOR LAWS	22	М	8	7	8														23	16		22		
		F	9	3	3														15					
DRUNKENNESS	23	М																						
		F																						
DISORDERLY CONDUCT	24	М				3	1								1				5	3	1	1		
		F																						
VAGRANCY	25	М																						
		F																						
ALL OTHER	26	М	2	7	6	4	6	3	6	6	8	1			2	1	1		53	40	7	10	5	
		F	2	1		3				1	2								9					
SUSPICION	27	М																						
		F																						
HUMAN TRAFFICKING/COMMERCI AL SEX ACTS	30	M																						
		F																						
HUMAN TRAFFICKING/INVOLUNTA RY SERVITUDE	31	M																						
		F																						
TOTAL BY SEX		М	12	20	17	10	10	4	9	17	14	4			4	2	1		124	102	14	44	7	
		F	11	7	5	3		3		6	5	2		1					43					
GRAND TOTAL			23	27	22	13	10	7	9	23	19	6		1	4	2	1		167	102	14	44	7	

	unaer	18 Yea	rs or age	=										
					AC	3E						RACE		
CLASSIFICATIONS OF OFFENSES	UCR	SEX	Under 10	10-12	13-14	15	16	17	тот	WHT	BLK	IND	ASN	PAC
MURDER/NONNEG MANSLAUGHTER	01A	М												
		F												
MANSLAUGHTER BY NEGLIGENCE	01B	М												
		F												
RAPE BY FORCE	02	М												
		F												
ROBBERY	03	М												
		F												
AGGRAVATED ASSAULT	04	М												
		F												
BURGLARY	05	M												
		F												
LARCENY	06	М												
		F												
MOTOR VEHICLE THEFT	07	M												
	"	F												
OTHER ASSAULTS	08	M												
o metrossise is		F												
ARSON	09	M												
		F												
FORGERY	10	M												
		F												
FRAUD	11	M												
		F												
EMBEZZLEMENT	12	M												
		F												
STOLEN PROPERTY	13	M												
		F												
VANDALISM	14	М												
	'	F												
WEAPONS	15	M												
WEN SHO		F												
PROSTITUTION	16	M												
TROSTITOTION	10	F												
PROCEITITION	40:													
PROSTITUTION	16a	M												
		F												L

	unaer	18 Year	s or age)										
					AC	3E						RACE		
CLASSIFICATIONS OF OFFENSES	UCR	SEX	Under 10	10-12	13-14	15	16	17	тот	WHT	BLK	IND	ASN	PAC
ASSISTING OR PROMOTING PROSTITUTION	16b	М												
		F												
PURCHASING PROSTITUTION	16c	М												
		F												
SEX OFFENSES	17	М												
		F												
DRUG/SALE/MAN	180	М												
		F												
NARCOTICS	180a	M												
IVINCE NO.	1000	F												
MARIJUANA	180b	М												
WALIGOARA	1000	F												
SYNTHETIC NARC	180c	М												
STATILLIC NANC	1000	F												
OTHER/NON-NARC	180d	М												
OTHER/NON-NARC	1800	F												
DRILO/ROSSESSION	405													
DRUG/POSSESSION	185	M												
MDOGTICO	1.05	F												
NARCOTICS	185e	M												
		F												
MARIJUANA	185f	M												
		F												
SYNTHETIC NARC	185g													
		F												
OTHER/NON-NARC	185h													
		F												
GAMBLING	19	М												
		F												
BOOKMAKING	19a	М												
		F												
NUMBERS	19b	М												
		F												
OTHER GAMBLING	19c	М												
		F												
FAMILY/CHILD	20	М												
		F												

	under				AC	3E						RACE		
CLASSIFICATIONS OF OFFENSES	UCR	SEX	Under 10	10-12	13-14	15	16	17	тот	WHT	BLK	IND	ASN	PAC
DRIVING INFLUENCE	21	М												
		F												
LIQUOR LAWS	22	М								1				
		F				1			1					
DRUNKENNESS	23	М												
		F												
DISORDERLY CONDUCT	24	М												
		F												
VAGRANCY	25	М												
		F												
ALL OTHER	26	М			1				1		1			
		F												
SUSPICION	27	М												
		F												
CURFEW	28	М												
		F												
RUN-AWAYS	29	М												
		F												
HUMAN TRAFFICKING/COMMERCIAL SEX ACTS	30	М												
		F												
HUMAN TRAFFICKING/INVOLUNTARY SERVITUDE	31	М												
		F												
TOTAL BY SEX		M			1				1	1	1			
		F				1			1					
											_			
GRAND TOTAL		<u> </u>			1	1			2	1	1			<u> </u>

RETURN A - MONTHLY RETURN OF OFFENSES KNOWN TO POLICE

(1)	(2)	(3)	(4)	(5)	(6)
Classification of Offense	Offenses Reported	Unfounded Offenses	Actual Offenses	Offenses Cleared	Juveniles Only
CRIMINAL HOMICIDE					
MURDER/NONNEG MANSLAUGHTER					
MANSLAUGHTER BY NEGLIGENCE					
TOTAL					
FORCIBLE RAPE					
RAPE					
ATTEMPTS TO COMMIT RAPE					
TOTAL					
ROBBERY					
FIREARM		<u> </u>			1
KNIFE/CUTTING INSTRUMENT					
OTHER DANGEROUS WEAPON					
STRONG-ARM (HANDS, FISTS)					
TOTAL					1
ASSAULT					
FIREARM					
KNIFE OR CUTTING INSTRUMENT	2		2	2	
OTHER DANGEROUS WEAPON	5		5	4	
HANDS, FIST, FEET, AGGRAVATED	10	1	9	5	1
OTHER ASSAULTS - SIMPLE	49	4	45	35	1
TOTAL	66	5	61	46	1
BURGLARY					
FORCIBLE ENTRY	12	2	10		
UNLAWFUL ENTRY - NO FORCE					1
ATTEMPTED FORCIBLE ENTRY	1		1		
TOTAL	13	2	11		
LARCENY-THEFT					
THEFT (EX MOTOR VEHICLE)	89	7	82	12	1
TOTAL	89	7	82	12	
MOTOR VEHICLE THEFT					1
AUTOS	5	2	3	2	1
TRUCKS AND BUSES	1		1		+
OTHER VEHICLES					1
TOTAL	6	2	4	2	1
GRAND TOTAL	174	16	158	60	1

PROPERTY STOLEN BY CLASSIFICATION

CLASSIFICATION OF OFFENSES	NUMBER ACTUAL OFFENSES	VALUE OF PROPERTY STOLEN
MURDER/NONNEG MANSLAUGHTER		
FORCIBLE RAPE		
ROBBERY		
HIGHWAY (STREET, ALLEYS, ETC.)		
COMMERCIAL HOUSE		
GAS OR SERVICE STATION		
CONVENIENCE STORE		
RESIDENCE		
BANK		
MISCELLANEOUS		
TOTAL ROBBERY		
BURGLARY		
RESIDENCE (DWELLING)		
NIGHT (6PM-6AM)	4	\$ 16,995
DAY (6AM-6PM)	4	\$ 16,199
UNKNOWN		. ,
NON-RESIDENCE (STORE ETC.)		
NIGHT (6PM-6AM)	2	\$ 2,100
DAY (6AM-6PM)	1	\$ 180
UNKNOWN		·
TOTAL BURGLARY	11	\$ 35,474
LARCENY-THEFT		,,
\$200 AND OVER	36	\$ 31,614
\$50 TO \$200	23	\$ 2,418
UNDER \$50	23	\$ 164
TOTAL	82	\$ 34,196
6X. NATURE OF LARCENIES UNDER ITEM 6		, , , , , ,
POCKET-PICKING		
PURSE-SNATCHING		
SHOPLIFTING	4	\$ 274
FROM MOTOR VEHICLE	3	
MOTOR VEHICLE PARTS & ACCESSORIES		,
BICYCLES	7	\$ 1,700
FROM BUILDING(EX C&H)		, ,,,,,,,,
FROM COIN-OP MACHINES		
ALL OTHER	68	\$ 31,814
TOTAL LARCENY	82	\$ 34,196
MOTOR VEHICLE THEFT	4	
STOLEN & RECOVERED LOCALLY	4	¥ 20,000
STOLEN LOCALLY & RECOVERED OTHER		
TOTAL STOLEN OTHER & RECOVERED LOCAL	4	
STOLEN IN OTHER JURIS & RECOVERED LOCALLY		
TOTAL MOTOR VEHICLE THEFT	4	\$ 20,000
GRAND TOTAL	97	\$ 89,670
GRAND TOTAL	97	\$ 69,670

PROPERTY BY TYPE AND VALUE

Type of Property	Monetary Value of Property	Stolen in Your Jurisdiction
(1)	STOLEN (2)	RECOVERED (3)
CURRENCY, NOTES, ETC.	\$ 19,857	\$ 1,100
JEWELRY & PRECIOUS METALS	\$ 20,045	
CLOTHING AND FURS	\$ 50	
LOCALLY STOLEN MOTOR VEHICLE	\$ 22,000	\$ 20,000
OFFICE EQUIPMENT	\$ 460	\$ 25
TV, RADIOS, CAMERAS, ETC.	\$ 200	
FIREARMS	\$ 500	
HOUSEHOLD GOODS	\$ 2,595	\$ 500
CONSUMABLE GOODS	\$ 1,398	\$ 136
LIVESTOCK		
MISCELLANEOUS	\$ 22,545	\$ 1,866
GRAND TOTAL	\$ 89,650	\$ 23,627

ELASSIMULTION OF THE PROPERTY		SPENSES UCK X 18 19 20 21 22 23 24 29 34 39 44 49 54 59 64 OV TOT WHT BLK IND IND																							
MANSLAUGHTER MAY 18 18 18 18 18 18 18 18 18 18 18 18 18	CLASSIFICATIONS OF		SE									_	35	40	45	50	55	60	65				RACE		
MANSALAGHTER OTA MANSALAGHTER OTA MANSALAGHTER OTA RAPE BY FORCE OTA RAPE BY F	OFFENSES	UCR		18	19	20	21	22	23	24	29	34			49	54	59			тот	WHT	BLK	IND	ASN	PAC
MANSALAGHER BY REGLIGENCE OB RAPE BY FORCE OB RAPE BY FORC OB RAPE BY FORCE OB R	MANSLAUGHTER	01A	М																						
NEGLIGENCE OF F OR M OF F			F																						
RAPE BY FORCE 02	NEGLIGENCE	01B	М																						
ROBBERY 03 M F 04 M F 05 M M F 06 M M M M M M M M M M M M M			F																						
ROBBERY OB F OB M OB F OB OB OB OB OB OB OB OB	RAPE BY FORCE	02	М																						
AGGRAVATED ASSAULT O4 F			F																						
AGGRAVATED ASSAULT 04 M	ROBBERY	03	М																						
BURGLARY OF M OF F OF THE PROPERTY OF M OF F OF THE PROPERTY OF M OF F OF THE PROPERTY			F																						
BURGLARY 05	AGGRAVATED ASSAULT	04	М				1				2	3	3							9	8			2	
EMBEZZLEMENT 10 M M M M M M M M M M M M M			F											1						1					
LARCENY 06	BURGLARY	05	М								1									1	1				
F 1			F																						
MOTOR VEHICLE THEFT O7 M B B COTHER ASSAULTS O8 M O1 O1 O1 O1 O1 O1 O1 O1 O1	LARCENY	06	М						2		3	3	1	3		1				13	13		2		
OTHER ASSAULTS 08			F				1		1											2					
OTHER ASSAULTS 08	MOTOR VEHICLE THEFT	07	М					1			1									2			2		
FORGERY 10 M			F																						
ARSON 09 M	OTHER ASSAULTS	08	М	1	1		1	1			1	1	4	2	2	2	1	2		19	22		5		
FORGERY 10 M F			F								2	3	1	2						8					
FORGERY 10 M F F F F F F F F F F F F F F F F F F	ARSON	09	М																						
FRAUD 11			F																						
FRAUD 11	FORGERY	10	М																						
F			F																						
EMBEZZLEMENT 12 M Image: square s	FRAUD	11	М																						
F			F																						
STOLEN PROPERTY 13 M	EMBEZZLEMENT	12	М																						
VANDALISM 14 M 1 4 1 6 5 1 1 WEAPONS 15 M 1			F																						
VANDALISM 14 M 1 4 1 6 5 1 1 WEAPONS 15 M 1 1 1 1 2 1 PROSTITUTION 16 M 16a M 1 <t< td=""><td>STOLEN PROPERTY</td><td>13</td><td>М</td><td></td><td></td><td></td><td></td><td></td><td></td><td></td><td></td><td></td><td></td><td></td><td></td><td></td><td></td><td></td><td></td><td></td><td></td><td></td><td></td><td></td><td></td></t<>	STOLEN PROPERTY	13	М																						
F			F																						
WEAPONS 15 M 1 1 1 2 1 1 2 1 1 1 2 1 1 1 1 2 1 1 1 1 2 1 1 1 1 2 1 1 1 1 2 1 1 1 2 1 1 1 2 1 1 1 2 1 1 1 2 1 1 1 2 1 1 1 2 1 1 1 2 1 1 1 2 1 1 1 2 1 1 1 2 1 1 1 2 1 1 1 1 1 2 1 1 1 1 2 1 1 1 1 1 2 1 1 1 1 2 1 1 1 2 1 1 1<	VANDALISM	14	М					1			4	1								6	5		1	1	
PROSTITUTION 16a M			F										1							1					
PROSTITUTION 16 M F Image: Control of the control	WEAPONS	15	М								1									1	2		1		
PROSTITUTION 16a M			F												1			1		2					
PROSTITUTION 16a M 16a M	PROSTITUTION	16																							
PROSTITUTION 16a M 16a M			F																						
	PROSTITUTION	16a																							
			F																						

								18	Years	s of ag	e and	over												
											GE											RACE		
CLASSIFICATIONS OF OFFENSES	UCR	SE X	18	19	20	21	22	23	24	25 29	30 34	35 39	40 44	45 49	50 54	55 59	60 64	65 OV	тот	WHT	BLK	IND	ASN	PAC
ASSISTING OR PROMOTING PROSTITUTION	16b	М																						
		F																						
PURCHASING PROSTITUTION	16c	М																						
		F																						
SEX OFFENSES	17	М																						
		F																						
DRUG/SALE/MAN	180	М							1										1	2		1		
		F								2									2					
NARCOTICS	180a	М							1										1	1		1		
		F								1									1					
MARIJUANA	180b	М																						
		F																						
SYNTHETIC NARC	180c	М																						
		F																						
OTHER/NON-NARC	180d	М																		1				
		F								1									1					
DRUG/POSSESSION	185	М								4	1	1		1	1				8	8				
		F																						
NARCOTICS	185e	М																						
		F																						
MARIJUANA	185f	М																						
		F																						
SYNTHETIC NARC	185g	М								1		1							2	2				
		F																						
OTHER/NON-NARC	185h	М								3	1			1	1				6	6				
		F																						
GAMBLING	19	М																						
		F																						
BOOKMAKING	19a	М																						
		F																						
NUMBERS	19b	М																						
		F																						
OTHER GAMBLING	19c	М																						
		F																						
FAMILY/CHILD	20	М									1		1						2	2		1		
		F									1								1					

											GE											RACE		
CLASSIFICATIONS OF OFFENSES	UCR	SE X	18	19	20	21	22	23	24	25 29	30 34	35 39	40 44	45 49	50 54	55 59	60 64	65 OV	тот	WHT	BLK	IND	ASN	PAC
DRIVING INFLUENCE	21	М	1			2	1	1	1	5	5		2	3	5	3			29	37				
		F	1					1		1	1	1	1		2				8					
LIQUOR LAWS	22	М	4	5	2	1													12	15	1	3		
		F	4	2		1													7					
DRUNKENNESS	23	М																						
		F																						
DISORDERLY CONDUCT	24	М								3	2	1	1	1				1	9	12		1		
		F								3						1			4					
VAGRANCY	25	М																						
		F																						
ALL OTHER	26	М	1	4	2	5	1	2	3	20	12	7	6	3	3	1			70	70	1	9	3	
		F		1			1	2		3	2	3	1						13					
SUSPICION	27	М																						
		F																						
HUMAN TRAFFICKING/COMMERCI AL SEX ACTS	30	М																						
		F																						
HUMAN TRAFFICKING/INVOLUNTA RY SERVITUDE	31	М																						
		F																						
TOTAL BY SEX		М	7	10	4	10	5	5	5	45	29	17	15	10	12	5	2	1	182	197	2	26	6	
		F	5	3		2	1	4		11	7	6	5	1	2	1	1		49					
GRAND TOTAL			12	13	4	12	6	9	5	56	36	23	20	11	14	6	3	1	231	197	2	26	6	

	under	18 Year	rs or age	=										
					AC	3E						RACE		
CLASSIFICATIONS OF OFFENSES	UCR	SEX	Under 10	10-12	13-14	15	16	17	тот	WHT	BLK	IND	ASN	PAC
MURDER/NONNEG MANSLAUGHTER	01A	М												
		F												
MANSLAUGHTER BY NEGLIGENCE	01B	М												
		F												
RAPE BY FORCE	02	М												
		F												
ROBBERY	03	М												
		F												
AGGRAVATED ASSAULT	04	М												
		F												
BURGLARY	05	M												
		F												
LARCENY	06	M												
		F												
MOTOR VEHICLE THEFT	07	М												
IMOTOR VEHICLE THEFT	"	F												
OTHER ASSAULTS	08	M								1				
OTTEN ASSAULTS	00	F						1	1	'				
ARSON	09	M						'	-					
	03	F												
FORGERY	10	M												
I OKGENT	10	F												
FRAUD	11	M												
ITRAOD	''	F												
EMBEZZLEMENT	12	M												
LINELZZELINENT	12	F												
CTOLEN PROPERTY	13													
STOLEN PROPERTY	13	M F												
VANDALIOM	11													
VANDALISM	14	M												
WEADONG	+	F												
WEAPONS	15	M			1				1	1				
	+	F												
PROSTITUTION	16	M _												
	+	F												
PROSTITUTION	16a	M												
		F												<u> </u>

	unaer	18 Year	s or age)										
					AC	3E						RACE		
CLASSIFICATIONS OF OFFENSES	UCR	SEX	Under 10	10-12	13-14	15	16	17	тот	WHT	BLK	IND	ASN	PAC
ASSISTING OR PROMOTING PROSTITUTION	16b	М												
		F												
PURCHASING PROSTITUTION	16c	М												
		F												
SEX OFFENSES	17	М												
		F												
DRUG/SALE/MAN	180	М												
		F												
NARCOTICS	180a	M												
IVINGENIGE	1000	F												
MARIJUANA	180b	М												
WALIGOARA	1000	F												
SYNTHETIC NARC	180c	М												
STATILLIC NANC	1000	F												
OTHER/NON-NARC	180d	М												
OTHER/NON-NARC	1800	F												
DRILO/ROSSESSION	405													
DRUG/POSSESSION	185	M												
MDOGTICO	1.05	F												
NARCOTICS	185e	M												
		F												
MARIJUANA	185f	M												
		F												
SYNTHETIC NARC	185g													
		F												
OTHER/NON-NARC	185h													
		F												
GAMBLING	19	М												
		F												
BOOKMAKING	19a	М												
		F												
NUMBERS	19b	М												
		F												
OTHER GAMBLING	19c	М												
		F												
FAMILY/CHILD	20	М												
		F												

			s or age		AC	3F						RACE		
CLASSIFICATIONS OF OFFENSES	UCR	SEX	Under 10	10-12	13-14	15	16	17	тот	WHT	BLK	IND	ASN	PAC
DRIVING INFLUENCE	21	M	10	10-12	13-14	13	10	- ''	101	Will	DLK	IND	AOIN	TAC
DRIVING INI EGENGE	21	F												
LIQUOR LAWS	22	М			1			2	3	6				
ERGON LAWS	22	F			'	1	1	1	3	U				
DRUNKENNESS	23	М												
		F												
DISORDERLY CONDUCT	24	М												
		F												
VAGRANCY	25	М												
		F												
ALL OTHER	26	М					2		2	2				
		F												
SUSPICION	27	М												
		F												
CURFEW	28	М												
		F												
RUN-AWAYS	29	М												
LUMAN TRAFFICKING/COMMERCIAL OFF ACTO	20	F												
HUMAN TRAFFICKING/COMMERCIAL SEX ACTS	30	M F												
HUMAN TRAFFICKING/INVOLUNTARY SERVITUDE	31	М												
	"	F												
TOTAL BY SEX		М			2		2	2	6	10				
		F				1	1	2	4					
GRAND TOTAL					2	1	3	4	10	10				

RETURN A - MONTHLY RETURN OF OFFENSES KNOWN TO POLICE

(1)	(2)	(3)	(4)	(5)	(6)
Classification of Offense	Offenses Reported	Unfounded Offenses	Actual Offenses	Offenses Cleared	Juveniles Only
CRIMINAL HOMICIDE					
MURDER/NONNEG MANSLAUGHTER	1		1	1	
MANSLAUGHTER BY NEGLIGENCE					
TOTAL	1		1	1	
FORCIBLE RAPE					
RAPE	4		4		
ATTEMPTS TO COMMIT RAPE					
TOTAL	4		4		
ROBBERY					
FIREARM	2		2		
KNIFE/CUTTING INSTRUMENT	2	1	1		
OTHER DANGEROUS WEAPON	2		2	1	
STRONG-ARM (HANDS, FISTS)	1		1		
TOTAL	7	1	6	1	
ASSAULT					
FIREARM	6		6	1	1
KNIFE OR CUTTING INSTRUMENT	5		5	2	
OTHER DANGEROUS WEAPON	14		14	7	1
HANDS, FIST, FEET, AGGRAVATED	6		6	1	
OTHER ASSAULTS - SIMPLE	78	1	77	35	4
TOTAL	109	1	108	46	6
BURGLARY					
FORCIBLE ENTRY	40		40	3	
UNLAWFUL ENTRY - NO FORCE	24		24		
ATTEMPTED FORCIBLE ENTRY					
TOTAL	64		64	3	
LARCENY-THEFT					
THEFT (EX MOTOR VEHICLE)	520		520	103	29
TOTAL	520		520	103	29
MOTOR VEHICLE THEFT					1
AUTOS	24	5	19		
TRUCKS AND BUSES	13	1	12	1	
OTHER VEHICLES	12	<u> </u>	12	1	
TOTAL	49	6	43	2	
GRAND TOTAL	754	8	746	156	35
GIVAID IOINE	134		7-40	130	1 33

PROPERTY STOLEN BY CLASSIFICATION

CLASSIFICATION OF OFFENSES	NUMBER ACTUAL OFFENSES	VALUE OF PROPERTY STOLEN
MURDER/NONNEG MANSLAUGHTER	1	
FORCIBLE RAPE	4	
ROBBERY		
HIGHWAY (STREET, ALLEYS, ETC.)		
COMMERCIAL HOUSE		
GAS OR SERVICE STATION	1	
CONVENIENCE STORE		
RESIDENCE	1	\$ 100
BANK	1	
MISCELLANEOUS	3	\$ 140
TOTAL ROBBERY	6	\$ 240
BURGLARY		
RESIDENCE (DWELLING)		
NIGHT (6PM-6AM)	8	\$ 34,200
DAY (6AM-6PM)	19	\$ 30,758
UNKNOWN	5	\$ 1,125
NON-RESIDENCE (STORE ETC.)		
NIGHT (6PM-6AM)	9	\$ 11,152
DAY (6AM-6PM)	23	\$ 35,824
UNKNOWN		
TOTAL BURGLARY	64	\$ 113,059
LARCENY-THEFT		
\$200 AND OVER	223	\$ 200,695
\$50 TO \$200	129	\$ 14,173
UNDER \$50	168	\$ 2,135
TOTAL	520	\$ 217,003
6X. NATURE OF LARCENIES UNDER ITEM 6		
POCKET-PICKING		
PURSE-SNATCHING	1	
SHOPLIFTING	282	\$ 61,990
FROM MOTOR VEHICLE	85	\$ 47,351
MOTOR VEHICLE PARTS & ACCESSORIES	5	\$ 4,379
BICYCLES	11	\$ 3,469
FROM BUILDING(EX C&H)	69	\$ 37,542
FROM COIN-OP MACHINES		
ALL OTHER	67	\$ 62,272
TOTAL LARCENY	520	\$ 217,003
MOTOR VEHICLE THEFT	43	\$ 494,004
STOLEN & RECOVERED LOCALLY	14	
STOLEN LOCALLY & RECOVERED OTHER	5	
TOTAL STOLEN OTHER & RECOVERED LOCAL	19	
STOLEN IN OTHER JURIS & RECOVERED LOCALLY	5	
TOTAL MOTOR VEHICLE THEFT	43	\$ 494,004
GRAND TOTAL	638	\$ 824,306

PROPERTY BY TYPE AND VALUE

Type of Property	Monetary Value of Property	Stolen in Your Jurisdiction
(1)	STOLEN (2)	RECOVERED (3)
CURRENCY, NOTES, ETC.	\$ 38,136	\$ 585
JEWELRY & PRECIOUS METALS	\$ 25,522	\$ 1,452
CLOTHING AND FURS	\$ 16,197	\$ 8,809
LOCALLY STOLEN MOTOR VEHICLE	\$ 508,602	\$ 381,302
OFFICE EQUIPMENT	\$ 7,385	\$ 95
TV, RADIOS, CAMERAS, ETC.	\$ 53,595	\$ 11,750
FIREARMS	\$ 10,250	\$ 1,900
HOUSEHOLD GOODS	\$ 4,292	\$ 483
CONSUMABLE GOODS	\$ 5,713	\$ 4,569
LIVESTOCK		
MISCELLANEOUS	\$ 154,614	\$ 38,744
GRAND TOTAL	\$ 824,306	\$ 449,689

LAW ENFORCEMENT OFFICERS KILLED OR ASSAULTED

		Ту	pe of V	Veapon				Туре	of Assig	nment			
	Total	_	Knife or other	Other .	Hands, fists,	Two-	One-o		Detect special		Otl	her	Officer
	assaults by weapon	Firearm	cutting instru- ment	danger -ous weapon	feet, etc.	officer vehicle	Alone	Asst	Alone	Ast	Alone	Asst	assaults cleared
Type of activity	А	В	С	D	Е	F	G	Η	1	J	K	L	М
Responding to disturbance calls (family quarrels, person with firearm, etc.													
2. Burglaries in progress or pursuing burglary suspects													
3. Robberies in progress or pursuing robbery suspects													
4. Attempting other arrests	3				3			2				1	2
5. Civil disorder (riot, mass disobedience, etc.)													
6. Handling, transporting, custody of prisoners													
7. Investigating suspicious persons or circumstances	1			1			1						1
8. Ambush – no warning													
9. Mentally deranged	1			1				1					
10. Traffic pursuits and stops													
11. All other													
12. TOTAL (1-11)	5			2	3		1	3				1	3
13. Number with person injury	2				2								
14. Number without personal injury	3			2	1	1							

15. Time of assaults	12 AM	2 AM	4 AM	6 AM	8 AM	10 AM	NOON	2 PM	4 PM	6 PM	8 PM	10 PM	UNK
	1	1	1	1								1	

								18	Year	s of aç	e and	over												
											GE											RACE		
CLASSIFICATIONS OF OFFENSES	UCR	SE X	18	19	20	21	22	23	24	25 29	30 34	35 39	40 44	45 49	50 54	55 59	60 64	65 OV	тот	WHT	BLK	IND	ASN	PAC
MURDER/NONNEG MANSLAUGHTER	01A	М												1					1	1				
		F																						
MANSLAUGHTER BY NEGLIGENCE	01B	М																						
		F																						
RAPE BY FORCE	02	М																						
		F																						
ROBBERY	03	М											1						1	1				
		F																						
AGGRAVATED ASSAULT	04	М				3					1								4	4		1		
		F						1											1					
BURGLARY	05	М	1	1	1														3	2	1			
		F																						
LARCENY	06	М	6	3	5	7	2	5	1	9	9	4	5	2		2			60	85	1	4	2	
		F	1		3		1	4		8	7	3	1	2		1	1		32					
MOTOR VEHICLE THEFT	07	М								2			1						3	3				
		F																						
OTHER ASSAULTS	08	М	1	3	2	1	1	1		1	3	1	1		1				16	23	1	3	1	
		F		2		1			2	1	2	1			2	1			12					
ARSON	09	М																						
		F																						
FORGERY	10	М								1				1					2	5				
		F									1	1		1					3					
FRAUD	11	М																						
		F																						
EMBEZZLEMENT	12	М																						
		F																						
STOLEN PROPERTY	13	М																						
		F																						
VANDALISM	14	М								1									1	1				
		F																						
WEAPONS	15	М								1			1						2	2				
		F																						
PROSTITUTION	16	М																						
		F																						
PROSTITUTION	16a	М																						
		F																						

								18	Years	s of ag	e and	over												
										_	GE											RACE		
CLASSIFICATIONS OF OFFENSES	UCR	SE X	18	19	20	21	22	23	24	25 29	30 34	35 39	40 44	45 49	50 54	55 59	60 64	65 OV	тот	WHT	BLK	IND	ASN	PAC
ASSISTING OR PROMOTING PROSTITUTION	16b	M																						
		F																						
PURCHASING PROSTITUTION	16c	М																						
		F																						
SEX OFFENSES	17	М								2									2	2				
		F																						
DRUG/SALE/MAN	180	М						1			1								2	2		1		
		F									1								1					
NARCOTICS	180a	М									1								1	1				
		F																						
MARIJUANA	180b	М						1											1			1		
		F																						
SYNTHETIC NARC	180c	М																						
		F																						
OTHER/NON-NARC	180d	М																		1				
		F									1								1					
DRUG/POSSESSION	185	М		3	1	2	4	3		1	4	3							21	24		1		
		F		1			1				2								4					
NARCOTICS	185e	М			1	2		1		1	3								8	10		1		
		F		1			1				1								3					
MARIJUANA	185f	М		1			2	2			1	2							8	8				
		F																						
SYNTHETIC NARC	185g	М																						
		F																						
OTHER/NON-NARC	185h	М		2			2					1							5	6				
		F									1								1					
GAMBLING	19	М																						
		F																						
BOOKMAKING	19a	М																						
		F																						
NUMBERS	19b	М																						
		F																						
OTHER GAMBLING	19c	М																						
		F																						
FAMILY/CHILD	20	М																						
		F																						

										Α	GE											RACE		
CLASSIFICATIONS OF OFFENSES	UCR	SE X	18	19	20	21	22	23	24	25 29	30 34	35 39	40 44	45 49	50 54	55 59	60 64	65 OV	тот	WHT	BLK	IND	ASN	PAC
DRIVING INFLUENCE	21	М		1	2	3	4	6	3	17	17	3	5	7	8	5	2	2	85	99	2	13	4	
		F				2	1	2	1	3	6	4	4	5	4	1			33					
LIQUOR LAWS	22	М	2	1							1								4	6				
		F			1								1						2					
DRUNKENNESS	23	М																						
		F																						
DISORDERLY CONDUCT	24	М	1							1	2	3			1				8	12			1	
		F		1					1				2			1			5					
VAGRANCY	25	М		1	3	3	1			4	5	1	1						19	23	3	2	1	
		F			1		1		3		2		3						10					
ALL OTHER	26	М	5	12	18	19	11	18	10	58	43	24	18	13	7	5	2	1	264	332	9	28	3	1
		F	4	2	7	4	7	7	2	32	13	8	8	6	4	3	2		109					
SUSPICION	27	М																						
		F																						
HUMAN TRAFFICKING/COMMERCI AL SEX ACTS	30	M																						
		F																						
HUMAN TRAFFICKING/INVOLUNTA RY SERVITUDE	31	М																						
		F																						
TOTAL BY SEX		М	16	25	32	38	23	34	14	98	86	39	33	24	17	12	4	3	498	627	17	53	12	1
		F	5	6	12	7	11	14	9	44	34	17	19	14	10	7	3		212					
GRAND TOTAL			21	31	44	45	34	48	23	142	120	56	52	38	27	19	7	3	710	627	17	53	12	1

	under	10 Teal	s or age	,										
					AC	3E						RACE		
CLASSIFICATIONS OF OFFENSES	UCR	SEX	Under 10	10-12	13-14	15	16	17	тот	WHT	BLK	IND	ASN	PAC
MURDER/NONNEG MANSLAUGHTER	01A	М												
		F												
MANSLAUGHTER BY NEGLIGENCE	01B	М												
		F												
RAPE BY FORCE	02	M												
I STATE OF THE STA		F												
ROBBERY	03	M												
, cosservi		F												
AGGRAVATED ASSAULT	04	M			1		1		2	2				
A CONTRACTOR AND A CONT		F												
BURGLARY	05	M												
		F												
LARCENY	06	М		2	6	3	8	6	25	33		5		
		F			5	2	2	4	13	- 00		0		
MOTOR VEHICLE THEFT	07	M			Ü				10					
	"	F												
OTHER ASSAULTS	08	М			1	1	1		3	3				
one Notice		F			'	•	'		J					
ARSON	09	М												
7.105.1		F												
FORGERY	10	M												
5.052.0		F												
FRAUD	11	M												
	''	F												
EMBEZZLEMENT	12	М												
LWSLZZZZWINI	'2	F												
STOLEN PROPERTY	13	M												
orozen norezna		F												
VANDALISM	14	M			1				1	1				
	''	F							•					
WEAPONS	15	М												
		F												
PROSTITUTION	16	М												
		F												
PROSTITUTION	16a	М												
	100	F												
	L						l							<u> </u>

	under	is real	s of age	3										
					AC	3E						RACE		
CLASSIFICATIONS OF OFFENSES	UCR	SEX	Under 10	10-12	13-14	15	16	17	тот	WHT	BLK	IND	ASN	PAC
ASSISTING OR PROMOTING PROSTITUTION	16b	М												
		F												
PURCHASING PROSTITUTION	16c	М												
		F												
SEX OFFENSES	17	М			1				1	1				
		F												
DRUG/SALE/MAN	180	М												
		F												
NARCOTICS	180a	M												
IVINOS NOS	1000	F												
MARIJUANA	180b	М												
IVIAINOAIVA	1005	F												
SYNTHETIC NARC	180c	М												
STATILLIO NAICO	1000	F												
OTHER/NON-NARC	180d	М												
OTTENNONNARO	1800	F												
DRUG/POSSESSION	185	М			2			1	3	3				
DRUGIFUSSESSION	165	F			2				3	3				
NARCOTICS	185e	М												
NARCOTICS	1656	F												
MARIJUANA	185f	М			2			1	3	3				
IVIARIJUAIVA	1631	F			2				3	3				
SYNTHETIC NARC	1950													
STATILLIC NAICE	185g	F												
OTHER/NON-NARC	185h	М												
OTTENNONNANO	10011	F												
GAMBLING	19	М												
GAMBLING	19	F												
BOOKMAKING	100	М												
BOOKMAKING	19a													
NUMBERO	405	F												
NUMBERS	19b	М												
OTHER CAMPING	10	F												
OTHER GAMBLING	19c	M												
		F												
FAMILY/CHILD	20	М												
		F												<u> </u>

		To real			AC	3E						RACE		
CLASSIFICATIONS OF OFFENSES	UCR	SEX	Under 10	10-12	13-14	15	16	17	тот	WHT	BLK	IND	ASN	PAC
DRIVING INFLUENCE	21	М						1	1	2				
		F						1	1					
LIQUOR LAWS	22	М						1	1	1				
		F												
DRUNKENNESS	23	М												
		F												
DISORDERLY CONDUCT	24	М												
		F												
VAGRANCY	25	М												
		F												
ALL OTHER	26	М		1	1	2	4	3	11	12	1	1	1	
		F				2		2	4					
SUSPICION	27	М												
		F												
CURFEW	28	М												
		F												
RUN-AWAYS	29	М												
		F												
HUMAN TRAFFICKING/COMMERCIAL SEX ACTS	30	M												
LUMAN TRAFFICIONO CONTRA DE CONTRA D	0.4	F												
HUMAN TRAFFICKING/INVOLUNTARY SERVITUDE	31	M F												
		-												
TOTAL BY SEX		М		3	13	6	14	12	48	58	1	6	1	
TOTAL DI SEA		F			5	4	2	7	18	- 50				
		 			J	-7		<u>'</u>	10					
GRAND TOTAL				3	18	10	16	19	66	58	1	6	1	
OTHER TOTAL			<u> </u>		.0		<u></u>	15	- 00		<u> </u>	<u> </u>		

MONTHLY RETURN OF ARSON OFFENSES KNOWN TO LAW ENFORCEMENT

1	2	3	4	5	6	7	8
PROPERTY CLASSIFICATION	Offenses Reported or Known to Police (Include Unfounded and attempts)	Unfounded, i.e. False or Baseless Complaints	Number of Actual Offenses (Column 2 Minus Column 3) (Include Attempts)	Total Offenses Cleared by Arrest or Exceptional Means (Include Column 6)	Number of Clearances Involving Only Persons Under 18 Years of Age	Offenses Where Structures Uninhabited, Abandoned, or not Normally in Use	Estimated Value of Property Damage
STRUCTURAL							
A. Single Occupancy Residential: Houses, Townhouses, Duplexes, etc.							
B. Other Residential: Apartments, Tenements, Flats, Hotels, Motels, Inns, Dormitories, Boarding Houses, etc.							
C. Storage: Barns, Garages, Warehouses, etc.							
D. Industrial/Manufacturing:							
E. Other Commercial: Stores, Restaurants, Offices, etc.							
F. Community/Public: Churches, Jails, Schools, Colleges, Hosptials, etc.							
G. All Other Structure: Out Buildings, Monuments, Buildings Under Constructions, etc.							
TOTAL STRUCTURAL							
MOBILE							
H. Motor Vehicles: Automoblies, Trucks, Buses, Motorcycles, etc. UCR Definition	1		1			1	
I. Other Mobile Property: Trailers, Recreational Vehicles, Airplanes, Boats, etc.							
TOTAL MOBILE	1		1			1	
OTHER							
J. TOTAL OTHER Crops, Timber, Fences, Signs, etc.							
TOTAL OTHER							
GRAND TOTAL	1		1			1	

RETURN A - MONTHLY RETURN OF OFFENSES KNOWN TO POLICE

(1)	(2)	(3)	(4)	(5)	(6)
Classification of Offense	Offenses Reported	Unfounded Offenses	Actual Offenses	Offenses Cleared	Juveniles Only
CRIMINAL HOMICIDE					
MURDER/NONNEG MANSLAUGHTER					
MANSLAUGHTER BY NEGLIGENCE					
TOTAL					
FORCIBLE RAPE					
RAPE					
ATTEMPTS TO COMMIT RAPE					
TOTAL					
ROBBERY					
FIREARM					
KNIFE/CUTTING INSTRUMENT					
OTHER DANGEROUS WEAPON					
STRONG-ARM (HANDS, FISTS)					
TOTAL					
ASSAULT					
FIREARM					
KNIFE OR CUTTING INSTRUMENT					
OTHER DANGEROUS WEAPON					
HANDS, FIST, FEET, AGGRAVATED	7	1	6	6	1
OTHER ASSAULTS - SIMPLE	9	2	7	7	1
TOTAL	16	3	13	13	2
BURGLARY					
FORCIBLE ENTRY	5		5	2	
UNLAWFUL ENTRY - NO FORCE	1		1		
ATTEMPTED FORCIBLE ENTRY					
TOTAL	6		6	2	
LARCENY-THEFT					
THEFT (EX MOTOR VEHICLE)	17	1	16	3	1
TOTAL	17	1	16	3	1
MOTOR VEHICLE THEFT					
AUTOS	1		1	1	
TRUCKS AND BUSES					
OTHER VEHICLES					
TOTAL	1		1	1	
GRAND TOTAL	40	4	36	19	3

PROPERTY STOLEN BY CLASSIFICATION

CLASSIFICATION OF OFFENSES	NUMBER ACTUAL OFFENSES	VALUE OF PROPERTY STOLEN
MURDER/NONNEG MANSLAUGHTER		
FORCIBLE RAPE		
ROBBERY		
HIGHWAY (STREET, ALLEYS, ETC.)		
COMMERCIAL HOUSE		
GAS OR SERVICE STATION		
CONVENIENCE STORE		
RESIDENCE		
BANK		
MISCELLANEOUS		
TOTAL ROBBERY		
BURGLARY		
RESIDENCE (DWELLING)		
NIGHT (6PM-6AM)		
DAY (6AM-6PM)		
UNKNOWN	5	\$ 630
NON-RESIDENCE (STORE ETC.)		·
NIGHT (6PM-6AM)	1	
DAY (6AM-6PM)		
UNKNOWN		
TOTAL BURGLARY	6	\$ 630
LARCENY-THEFT		,
\$200 AND OVER	8	\$ 8,870
\$50 TO \$200	6	\$ 507
UNDER \$50	2	\$ 83
TOTAL	16	\$ 9,460
6X. NATURE OF LARCENIES UNDER ITEM 6		, , , , ,
POCKET-PICKING		
PURSE-SNATCHING		
SHOPLIFTING	1	\$ 52
FROM MOTOR VEHICLE	2	\$ 700
MOTOR VEHICLE PARTS & ACCESSORIES		*
BICYCLES		
FROM BUILDING(EX C&H)	9	\$ 7,770
FROM COIN-OP MACHINES		, , -
ALL OTHER	4	\$ 938
TOTAL LARCENY	16	\$ 9,460
MOTOR VEHICLE THEFT	1	ψ 0,400
STOLEN & RECOVERED LOCALLY	<u>'</u>	
STOLEN LOCALLY & RECOVERED OTHER		
TOTAL STOLEN OTHER & RECOVERED LOCAL		
STOLEN IN OTHER JURIS & RECOVERED LOCALLY		
TOTAL MOTOR VEHICLE THEFT	1	
GRAND TOTAL	23	\$ 10,090
ONARD TOTAL	23	φ 10,090

PROPERTY BY TYPE AND VALUE

Type of Property	Monetary Value of Property	Stolen in Your Jurisdiction
(1)	STOLEN (2)	RECOVERED (3)
CURRENCY, NOTES, ETC.	\$ 2,550	
JEWELRY & PRECIOUS METALS		
CLOTHING AND FURS	\$ 52	
LOCALLY STOLEN MOTOR VEHICLE		
OFFICE EQUIPMENT		
TV, RADIOS, CAMERAS, ETC.	\$ 480	\$ 160
FIREARMS	\$ 1,300	
HOUSEHOLD GOODS		
CONSUMABLE GOODS	\$ 613	
LIVESTOCK		
MISCELLANEOUS	\$ 5,095	\$ 250
GRAND TOTAL	\$ 10,090	\$ 410

								18	Years	s of ag	e and	over												
								1	<u> </u>		GE			1								RACE		
CLASSIFICATIONS OF OFFENSES	UCR	SE X	18	19	20	21	22	23	24	25 29	30 34	35 39	40 44	45 49	50 54	55 59	60 64	65 OV	тот	WHT	BLK	IND	ASN	PAC
MURDER/NONNEG MANSLAUGHTER	01A	М																						
		F																						
MANSLAUGHTER BY NEGLIGENCE	01B	М																						
		F																						
RAPE BY FORCE	02	М																						
		F																						
ROBBERY	03	М																						
		F																						
AGGRAVATED ASSAULT	04	М			1	1				1	1		1			1			6	3		3		
		F																						
BURGLARY	05	М										1	1	2					4	1		3		
		F																						
LARCENY	06	М	1		1									1					3	1		2		
		F																						
MOTOR VEHICLE THEFT	07	М																						
		F																						
OTHER ASSAULTS	08	М						1		1			2	2	1				7	4		4		
		F										1							1					
ARSON	09	М																						
		F																						
FORGERY	10	M																						
FRAUD	11	F																						
	11	M F																						
EMBEZZLEMENT	l																							
	12	M F																						
STOLEN PROPERTY	13	М																						
		F																						
VANDALISM	14	М									1								1	1				
		F																						
WEAPONS	15	М																						
		F																						
PROOSTITUTION AND COMMERCIALIZED VICE	16	М																						
		F																						
PROSTITUTION	16a	М																						
		F																						
		L '	l				<u> </u>		I	<u> </u>		<u> </u>								<u> </u>	l			لــــــا

								10	rear	s or aç	ge and	over												
											GE											RACE		
CLASSIFICATIONS OF OFFENSES	UCR	SE X	18	19	20	21	22	23	24	25 29	30 34	35 39	40 44	45 49	50 54	55 59	60 64	65 OV	тот	WHT	BLK	IND	ASN	PAC
ASSISTING OR PROMOTING PROSTITUTION	16b	М																						
		F																						
PURCHASING PROSTITUTION	16c	М																						
	_	F																						
SEX OFFENSES	17	М								2									2	1		1		
		F																						
DRUG/SALE/MAN	180	М																						
NARCOTICS	180a	F M																						
	100a	F																						
MARIJUANA	180b	М																						
		F																						
SYNTHETIC NARC	180c	М																						
		F																						
OTHER/NON-NARC	180d	М																						
		F																						
DRUG/POSSESSION	185	М																						
	_	F																						
NARCOTICS	185e																							
MARIJUANA		F																						
IMARIJUANA	185f	M F																						
SYNTHETIC NARC	185g																							
	1009	F																						
OTHER/NON-NARC	185h																							
		F																						
GAMBLING	19	М																						
		F																						
BOOKMAKING	19a	М																						
		F																						
NUMBERS	19b	М																						
		F																						
OTHER GAMBLING	19c	М																						
		F																						
FAMILY/CHILD	20	М																						
		F																						

			AGE										RACE											
CLASSIFICATIONS OF OFFENSES	UCR	SE X	18	19	20	21	22	23	24	25 29	30 34	35 39	40 44	45 49	50 54	55 59	60 64	65 OV	тот	WHT	BLK	IND	ASN	PAC
DRIVING INFLUENCE	21	М									1			1		5	1		8	11		1		
		F				1											2	1	4					
LIQUOR LAWS	22	М																						
		F																						
DRUNKENNESS	23	М																						
		F																						
DISORDERLY CONDUCT	24	М																						
		F																						
VAGRANCY	25	М																						
		F																						
ALL OTHER	26	М	1	1				1	1	6	1			1		2			14	8	2	5		
		F															1		1					
SUSPICION	27	М																						
		F																						
HUMAN TRAFFICKING/COMMERCI AL SEX ACTS	30	М																						
		F																						
HUMAN TRAFFICKING/INVOLUNTA RY SERVITUDE	31	М																						
		F																						
TOTAL BY SEX		М	2	1	2	1		2	1	10	4	1	4	7	1	8	1		45	30	2	19		
		F				1						1					3	1	6					
GRAND TOTAL			2	1	2	2		2	1	10	4	2	4	7	1	8	4	1	51	30	2	19		

	under	18 Year	rs of age	=											
					AC	3E				RACE					
CLASSIFICATIONS OF OFFENSES	UCR	SEX	Under 10	10-12	13-14	15	16	17	тот	WHT	BLK	IND	ASN	PAC	
MURDER/NONNEG MANSLAUGHTER	01A	М													
		F													
MANSLAUGHTER BY NEGLIGENCE	01B	М													
		F													
RAPE BY FORCE	02	М													
		F													
ROBBERY	03	М													
		F													
AGGRAVATED ASSAULT	04	М					2		2			2			
		F													
BURGLARY	05	M													
		F													
LARCENY	06	М				1			1	1		2			
		F			2	·			2			1			
MOTOR VEHICLE THEFT	07	M			_				_						
		F													
OTHER ASSAULTS	08	M			1				1	1					
		F			·										
ARSON	09	M													
		F													
FORGERY	10	M													
		F													
FRAUD	11	M													
		F													
EMBEZZLEMENT	12	M													
	12	F													
STOLEN PROPERTY	13	M													
		F													
VANDALISM	14	М													
		F													
WEAPONS	15	М													
		F													
PROSTITUTION	16	M													
		F													
PROSTITUTION	16a	М													
T. ACCITION	100	F													
		L -												Щ	

	unaer	18 Yea	rs or age	3												
			AGE							RACE						
CLASSIFICATIONS OF OFFENSES	UCR	SEX	Under 10	10-12	13-14	15	16	17	тот	WHT	BLK	IND	ASN	PAC		
ASSISTING OR PROMOTING PROSTITUTION	16b	М														
		F														
PURCHASING PROSTITUTION	16c	М														
		F														
SEX OFFENSES	17	М														
		F														
DRUG/SALE/MAN	180	М														
		F														
NARCOTICS	180a	M														
TWINGE HGC	1000	F														
MARIJUANA	180b	М														
WALIGOAIVA	1000	F														
SYNTHETIC NARC	180c	М														
STATILLIO NAICO	1000	F														
OTHER/NON-NARC	180d	М														
OTTENNON-NARC	1800	F														
DRUG/POSSESSION	185	М														
DRUGIFUSSESSION	100	F														
NADOGTICO	405-															
NARCOTICS	185e	M F														
MARIHIANA	185f															
MARIJUANA	1651	M F														
SYNTHETIC NADO	1950															
SYNTHETIC NARC	185g	M F														
OTHER/NON-NARC	185h															
OTTENNON-NARC	10311	F														
GAMBLING	19	М														
GAMBLING	19	F														
DOGWAAWING	40-															
BOOKMAKING	19a	M														
NUMBERG		F														
NUMBERS	19b	M														
OTUED CAMPUNO		F														
OTHER GAMBLING	19c	M														
		F														
FAMILY/CHILD	20	M														
		F														

			AGE								RACE					
CLASSIFICATIONS OF OFFENSES	UCR	SEX	Under 10	10-12	13-14	15	16	17	тот	WHT	BLK	IND	ASN	PAC		
DRIVING INFLUENCE	21	М														
		F														
LIQUOR LAWS	22	М														
		F														
DRUNKENNESS	23	М														
		F														
DISORDERLY CONDUCT	24	М														
		F														
VAGRANCY	25	М														
		F														
ALL OTHER	26	М														
		F														
SUSPICION	27	М														
		F														
CURFEW	28	М														
		F														
RUN-AWAYS	29	М														
		F														
HUMAN TRAFFICKING/COMMERCIAL SEX ACTS	30	М														
		F														
HUMAN TRAFFICKING/INVOLUNTARY SERVITUDE	31	M														
		F														
TOTAL BY SEV		N4			1	4	2		4	0		4				
TOTAL BY SEX		M F			2	1	2		2	2		4				
		 							2							
GRAND TOTAL					3	1	2		6	2		4				
GRAND TOTAL	!	<u> </u>	<u> </u>		<u> </u>				0			4		<u> </u>		

OFFENSES IN UNIFORM CRIME REPORTING8

The Uniform Crime Reporting (UCR) Program divides offenses into two groups, Part I and Part II crimes. Each month, participating law enforcement agencies submit information on the number of Part I offenses known to them; those offenses cleared by arrest or exceptional means; and the age, sex, and race of persons arrested for each of the offenses. Contributors provide only arrest data for Part II offenses.

The UCR Program collects data about Part I offenses in order to measure the level and scope of crime occurring throughout the Nation. The Program's founders chose these offenses because they are serious crimes, they occur with regularity in all areas of the country, and they are likely to be reported to police.

The Part I offenses are:

Criminal homicide – a.) Murder and nonnegligent manslaughter: the willful (nonnegligent) killing of one human being by another. Deaths caused by negligence, attempts to kill, assaults to kill, suicides, and accidental deaths are excluded. The Program classifies justifiable homicides separately and limits the definition to: (1) the killing of a felon by a law enforcement officer in the line of duty; or (2) the killing of a felon, during the commission of a felony, by a private citizen. b.) Manslaughter by negligence: the killing of another person through gross negligence. Deaths of persons due to their own negligence, accidental deaths not resulting from gross negligence, and traffic fatalities are not included in the category Manslaughter by Negligence.

Rape (2013) – Penetration, no matter how slight, of the vagina or anus with any body part or object, or oral penetration by a sex organ or another person, without consent of the victim. This definition includes either gender of victim or offender. This definition also includes instances in which the victim is incapable of giving consent because of temporary or permanent mental or physical incapacity (including due to the influence of

drugs or alcohol) or because of age. Physical resistance is not required on the part of the victim to demonstrate lack of consent. Statutory offenses (no force used – victim under age of consent) are excluded.

Robbery – The taking or attempting to take anything of value from the care, custody, or control of a person or persons by force or threat of force or violence and/or by putting the victim in fear.

Aggravated assault – An unlawful attack by one person upon another for the purpose of inflicting severe or aggravated bodily injury. This type of assault usually is accompanied by the use of a weapon or by means likely to produce death or great bodily harm. Simple assaults are excluded.

Burglary (breaking or entering) – The unlawful entry of a structure to commit a felony or a theft. Attempted forcible entry is included.

Larceny-theft (except motor vehicle theft) – The unlawful taking, carrying, leading, or riding away of property from the possession or constructive possession of another. Examples are thefts of bicycles, motor vehicle parts and accessories, shoplifting, pocket-picking, or the stealing of any property or article that is not taken by force and violence or by fraud. Attempted larcenies are included. Embezzlement, confidence games, forgery, check fraud, etc., are excluded.

Motor vehicle theft – The theft or attempted theft of a motor vehicle. A motor vehicle is self-propelled and runs on land surface and not on rails. Motorboats, construction equipment, airplanes, and farming equipment are specifically excluded from this category.

Arson – Any willful or malicious burning or attempt to burn, with or without intent to defraud, a dwelling house, public building, motor vehicle or aircraft, personal property of another, etc.

⁸ Crime in the United States 2013, http://www.fbi.gov/about-us/cjis/ucr/crime-in-the-u.s/2013/crime-in-the-u.s.-2013/offense-definitions

Human Trafficking – Commercial Sex Acts (2013) – Inducing a person by force, fraud, or coercion to participate in commercial sex acts, or in which the person induced to perform such act(s) has not attained 18 years of age.

Human trafficking – involuntary servitude (2013) – The obtaining of a person(s) through recruitment, harboring, transportation, or provision, and subjecting such persons by force, fraud, or coercion into involuntary servitude, peonage, debt bondage, or slavery (not to include commercial sex acts).

The Part II offenses, for which only arrest data are collected, are:

Other assaults (simple) – Assaults and attempted assaults which are not of an aggravated nature and do not result in serious injury to the victim. Stalking, intimidation, coercion, and hazing are included.

Forgery and counterfeiting – The altering, copying or imitating of something, without authority or right, with the intent to deceive or defraud by passing the copy or thing altered or imitated as that which is the original or genuine; or the selling, buying, or possession of an altered, copied, or imitated thing with the intent to deceive or defraud. Attempts are included.

Fraud – The intentional perversion of the truth for the purpose or including another person or other entity in reliance upon it to part with something of value or to surrender a legal right. Fraudulent conversion and obtaining money or property by false pretenses. Confidence games and bad checks, except forgeries and counterfeiting, are included.

Embezzlement – The unlawful misappropriation or misapplication by an offender to his/her own use or purpose of money, property, or some other thing of value entrusted to his/her care, custody, or control.

Stolen property; buying, receiving, possessing, possessing, possessing,

selling, concealing, or transporting any property with the knowledge that it has been unlawfully taken, as by burglary, embezzlement, fraud, larceny, robbery, etc. Attempts are included.

Vandalism – To willfully or maliciously destroy, injure, disfigure, or deface any public or private property, real or personal, without the consent of the owner or person having custody or control by cutting, tearing, breaking, marking, painting, drawing, covering with filth, or any other such means as may be specified by local law. Attempts are included.

Weapons: carrying, possessing, etc. – The violation of laws or ordinances prohibiting the manufacture, sale purchase, transportation, possession, concealment, or use of firearms, cutting instruments, explosives, incendiary devices, or other deadly weapons. Attempts are included.

Prostitution and commercialized vice – The unlawful promotion of or participation in sexual activities for profit, including attempts.

Assisting and promoting prostitution (2013) – Soliciting customers or transporting person for prostitution purposes, to own, manage, or operate a dwelling for the purpose of providing a place where prostitution is performed, or to otherwise assist or promote prostitution.

Purchasing prostitution (2013) – Purchasing or trading anything of value for commercial sex acts.

Sex offenses (except rape, prostitution, and commercialized vice) - Offenses against chastity, common decency, morals, and the like. Incest, indecent exposure, and statutory rape are included. Attempts are included.

Drug abuse violation – The violation of laws prohibiting the production, distribution, and/or use of certain controlled substances. The unlawful cultivation, manufacture, distribution, sale, purchase, use, possession, transportation, or importation of any controlled drug or narcotic substance. Arrests

for violations of state and local laws, specifically those relating to the unlawful possession, sale, use, growing, manufacturing and making of narcotic drugs. The following drug categories are specified: opium or cocaine and their derivatives (morphine, heroin, codeine); marijuana; synthetic narcotics – manufactured narcotics that can cause true addiction (demerol, methadone); and dangerous non-narcotic drugs (barbiturates, benzedrine).

Gambling – To unlawfully bet or wager money or something else of value; assist, promote, or operate a game of chance for money or some other stake; possess or transmit wagering information; manufacture, sell, purchase, possess, or transport gambling equipment, devices, or goods; or tamper with the outcome of a sporting event or contest to gain a gambling advantage.

Offenses against family and children – Unlawful nonviolent acts by a family member (or legal guardian) that threaten the physical, mental, or economic well-being or morals or another family member and are not classifiable as other offenses, such as Assault or Sex Offenses. Attempts are included.

Driving under the influence – Driving or operating a motor vehicle or common carrier while mentally or physically impaired as the result of consuming an alcoholic beverage or using a drug or narcotic.

Liquor laws – The violation of state or local laws or ordinances prohibiting the

manufacture, sale, purchase, transportation, possession, or use of alcoholic beverages, not including driving under the influence and drunkenness. Federal violations are excluded.

Drunkenness – To drink alcoholic beverages to the extent that one's mental faculties and physical coordination are substantially impaired. Driving under the influence in excluded.

Disorderly conduct – Any behavior that tends to disturb the public peace or decorum, scandalize the community, or shock the public sense of morality.

Vagrancy – The violation of a court order, regulation, ordinance, or law requiring the withdrawal of persons from the streets or other specified areas; prohibiting persons from remaining in an area or place in an idle or aimless manner; or prohibiting persons from going from place to place without visible means of support.

All other offenses – All violations of state or local laws not specifically identified as Part I or Part II offenses, except traffic violations.

Suspicion – Arrested for no specific offense and released without formal charges being placed.

Curfew and loitering laws (persons under age 18) – Violations by juveniles of local curfew or loitering ordinances.

Runaways (persons under age 18) – Limited to juveniles taken into protective custody under the provisions of local statutes.

Crime in Alaska 2013 is an on-line publication of the Alaska Department of Public Safety's Division of Statewide Services. It is intended to inform Alaskans about the type and frequency of crime reported in Alaska during 2013.